

▶ 800m

▶ 800m

▶ 1500m

1500m

Steeple

▶ 10,000m

4x100

4x400

▶ PV

▶ PV

LJ

LJ

▶ TJ

▶ TJ

13

29

10

32

29

8

45

13

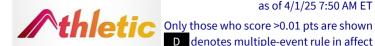
49

14

16

USTFCCCA NCAA Division I Outdoor Track & Field

National TFRI Team Summary



as of 4/1/25 7:50 AM ET denotes multiple-event rule in affect

MEN - 2025 Checkpoint #1, April 1

Sam WHITMARSH

Cooper CAWTHRA

Luca SANTORUM

Jack JOHNSTON

Ernest Campbell, Mason

Mangum, Isaiah Teer, Blake

DeMarco Escobar, Hossam

Hatib, Musa Isah, Bryce McCray

Victor KIBIEGO

Holland

Jack MANN III

Aleksandr SOLOVEV

Ryley KLEFSTAD

Khybah DAWSON

Mason MANGUM

Gavin CHAMP

Jaydon SHIELD

Caden NORRIS

4

Southern California Big Ten

		Big Ten						LW	<i>l</i> : 3
Event	NQR	Athlete	Yr	Seasor	n Qual. Best	Date	Pl. Pts.	Bonus	TOTAL
Scored b	ests con	ne from CURRENT qualifying se	aso	n					
▶ 100m	1	Eddie NKETIA	SO	10.01w	(2.1)	3/29/25	30	2.67	32.67
▶ 100m	23	Taylor BANKS	SR	10.29w	(2.9)	3/29/25	1.5	0.35	1.85
▶ 100m	31	Chrstyn John (JC) STEVENSON	JR	10.31w	(2.1)	3/29/25	0.65	0.28	0.93
▶ 100m	39	Travis WILLIAMS	SR	10.34w	(2.1)	3/29/25	0.275	0.18	0.45
▶ 200m	1	Garrett KAALUND	JR	20.05	(1.4)	3/29/25	30	3.87	33.87
▶ 200m	35	Jazonte LEVAN	FR	20.87	(0.7)	3/22/25	0.45	0.23	0.68
▶ 200m	43	Eddie NKETIA	SO	20.92	(1.4)	3/22/25	0.175	0.15	0.33
▶ 200m	49	Jaelen KNOX	JR	20.96	(1.4)	3/22/25	0.025	0.09	0.12
▶ 400m	14	William JONES	JR	46.28		3/29/25	7	0.69	7.69
▶ 400H	6	Yougendy MAURICETTE	SO	50.64		3/22/25	20	1.66	21.66
▶ 800m	2	Nathan CUMBERBATCH	SO	1:47.70		3/29/25	28	1.65	29.65
4x100	2	Travis Williams, Garrett Kaalund, Chrstyn John (JC) Stevenson, Eddie Nketia		38.60		3/29/25	28	3.31	31.31
HJ	1	Elias GERALD	JR	2.23m	7-3¾	3/29/25	30	3.70	33.70
▶ LJ	24	Jaren HOLMES	SR	7.53mw	24-8½ (2.4)	3/29/25	1	0.28	1.28
▶ TJ	3	Jaren HOLMES	SR	16.18m	53-1 (0.0)	3/22/25	26	2.43	28.43
▶ SP	42	Shaiquan DUNN	FR	17.87m	58-71/2	3/22/25	0.2	0.00	0.20
DISC	3	Racquil BRODERICK	SO	63.09m	207-0	3/22/25	26	3.28	29.28
		SOUTHERN	I CA	LIFORI	VIA TFRI 1	Team Tot	al	25	4.09

1		Texas A&M							4
	•	SEC						LW	: 5
Event	NQR	Athlete	Yr	Seaso	n Qual. Best	Date	Pl. Pts.	Bonus	TOTAL
Scored b	ests co	me from CURRENT qualifyin	g seasoi	า					
100m	22	Ernest CAMPBELL	FR	10.28w	(3.2)	3/22/25	2	0.38	2.38
100m	39	Isaiah TEER	SR	10.34w	(3.2)	3/22/25	0.275	0.18	0.45
200m	7	Auhmad ROBINSON	SR	20.60	(1.4)	3/29/25	18	1.22	19.22
▶ 200m	21	Blake HOLLAND	FR	20.80w	(2.7)	3/22/25	2.5	0.35	2.85
200m	40	Omarion FERGUSON	so	20.91w	(2.7)	3/22/25	0.25	0.17	0.42
▶ 400m	2	Antonie NORTJE	SR	45.41		3/29/25	28	2.49	30.49
▶ 400m	4	Kimar FARQUHARSON	SR	45.78		3/29/25	24	1.58	25.58
▶ 400m	5	Hossam HATIB	SR	45.82		3/29/25	22	1.48	23.48
▶ 400m	11	Cutler ZAMZOW	SR	46.17		3/29/25	10	0.87	10.87
▶ 400m	20	Eric HEMPHILL III	JR	46.51		3/29/25	3	0.43	3.43
▶ 400m	24	DeMarco ESCOBAR	JR	46.59		3/29/25	1	0.37	1.37
▶ 400m	37	Musa ISAH	FR	46.82		3/29/25	0.35	0.19	0.54
▶ 400H	5	Bryce MCCRAY	SR	50.61		3/29/25	22	1.72	23.72

SR 1:48.41

SR 1:49.04

SR 3:36.79

SO 3:39.58

SR 8:39.45

SO 28:47.17

39.92

3:08.99

17-81/2

17-81/2

16-103/4

24-21/4 (1.0)

TEXAS A&M TFRI Team Total

JR **5.40m**

JR 5.40m

SO 5.15m

SR 7.37m

JR 7.62mw 25-0 (2.3)

JR 15.59m 51-1¾ (2.0)

FR 15.56mw 51-3/4 (2.9)

3/29/25

3/29/25

3/29/25

3/29/25

3/29/25

3/29/25

3/29/25

3/22/25

3/29/25

3/29/25

3/29/25

3/29/25

3/29/25

3/29/25

3/22/25

8 0.96

0.75 0.38

0.75 0.12

0.125

0.025

8 0.62 8.96

1.13

0.30

0.69

0.87

17.34

0.13

8.62

0.03

7.56

5.51

273.86

20 1.70 **21.70**

12 0.76 **12.76**

16 1.34 **17.34**

0.00

0.00

0.56

5 0.51

2.13

0.00

0.6 0.09

16 1.34



National TFRI Team Summary



as of 4/1/25 7:50 AM ET

MEN - 2025 Checkpoint #1, April 1

Minnesota 3 **Big Ten**

34

Texas Tech 4

		oig i eii						LVV:	. 31
Event	NQR	Athlete	Yr	Seasor	Qual. Best	Date	Pl. Pts.	Bonus	TOTAL
Scored be	sts com	e from CURRENT qualifying se	aso	n					
100m	19	Devin AUGUSTINE	SR	10.27w	(2.9)	3/22/25	3.5	0.41	3.91
100m	23	Kion BENJAMIN	SR	10.29w	(2.9)	3/22/25	1.5	0.35	1.85
▶ 100m	53	Zion CAMPBELL	JR	10.37	(1.6)	3/8/25	0	0.08	0.08
110H	11	Christian MARTIN	SR	13.67	(0.8)	3/8/25	10	0.82	10.82
▶ 110H	18	Michael BUCHANAN	SR	13.77	(0.0)	3/22/25	4	0.48	4.48
110H	26	Spencer BROWN	SR	13.86	(0.8)	3/8/25	0.9	0.27	1.17
▶ 200m	10	Aaron CHARLES	JR	20.66	(0.3)	3/8/25	12	0.93	12.93
200m	16	Devin AUGUSTINE	SR	20.74	(0.3)	3/8/25	5	0.56	5.56
200m	54	Kion BENJAMIN	SR	20.99	(1.9)	3/22/25	0	0.05	0.05
▶ 400m	25	Dwyne SMITH JR.	FR	46.61		3/22/25	0.95	0.35	1.30
400m	42	Frankie GREY	SR	46.91		3/22/25	0.2	0.12	0.32
▶ 400H	15	Frankie GREY	SR	51.16		3/22/25	6	0.65	6.65
▶ 400H	44	Ahmed KHADAR	SO	52.05		3/22/25	0.15	0.01	0.16
Steeple	18	Emmett GERRES	FR	8:50.59		3/29/25	4	0.48	4.48
▶ 5000m	26	Aidan JONES	FR	13:48.88		3/29/25	0.9	0.31	1.21
4x100	3	Zion Campbell, Kion Benjamin, Aaron Charles, Devin Augustine		38.78		3/8/25	26	2.72	28.72
4x400	21	Dwyne Smith Jr., Frankie Grey, Ahmed Khadar, Devin Augustine		3:08.19		3/22/25	2.5	0.40	2.90
HJ	34	Sam SNITKER	FR	2.10m	6-10¾	3/22/25	0.5	0.02	0.52
PV	5	Jak URLACHER	SR	5.43m	17-9¾	3/8/25	22	1.86	23.86
LJ	1	Charles GODFRED	SO	8.01m	26-3½ (1.8)	3/22/25	30	4.20	34.20
LJ	13	Michael BUCHANAN	SR	7.62m	25-0 (-0.9)	3/8/25	8	0.62	8.62
LJ	18	Precious OPINION	FR	7.59mw	24-11 (2.7)	3/22/25	4	0.51	4.51
▶ TJ	29	Hakeem FORD	SO	15.34m	50-4 (0.6)	3/22/25	0.75	0.14	0.89
T J	37	Precious OPINION	FR	15.26m	50-¾ (0.3)	3/8/25	0.35	0.01	0.36
▶ SP	2	Isaiah SCHAFER	SR	19.53m	64-1	3/22/25	28	3.45	31.45
► HT	2	Kostas ZALTOS	SR	76.85m	252-2	3/22/25	28	4.76	32.76
▶ нт	5	Angelos MANTZOURANIS	so	72.44m	237-8	3/22/25	22	2.40	24.40
			МІ	NNESO	TA TERI	Team Tot	al	24	8.15

		Big 12						LW:	13
Event	NQR	Athlete	Yr	Seasor	Qual. Best	Date	Pl. Pts.	Bonus	TOTAL
Scored be	sts co	me from CURRENT qualifying se	asoı	n					
100m	25	Kimarlie STEWART	JR	10.30	(1.5)	3/29/25	0.95	0.31	1.26
▶ 110H	2	Antoine ANDREWS	JR	13.28w	(2.3)	3/29/25	28	3.42	31.42
▶ 110H	4	Sincere RHEA	SR	13.48w	(2.3)	3/29/25	24	1.97	25.97
▶ 110H	38	Samuel BENNETT	SR	13.94	(1.0)	3/29/25	0.3	0.09	0.39
▶ 110H	43	Mario PAUL	JR	13.99w	(3.3)	3/22/25	0.175	0.00	0.18
200m	25	Carl HICKS JR.	SR	20.82w	(2.9)	3/22/25	0.95	0.31	1.26
▶ 200m	38	Aidan MCDUFFIE	JR	20.90w	(2.9)	3/22/25	0.3	0.18	0.48
▶ 400H	2	Mario PAUL	JR	50.40		3/29/25	28	2.17	30.17
Steeple	16	Titus KIMARU	FR	8:49.80		3/29/25	5	0.53	5.53
▶ 4x100	6	Jonathan Crawford, Antoine Andrews, Josh Bour, Kimarlie Stewart		39.21		3/29/25	20	1.38	21.38
4x400	2	Carl Hicks Jr., DeSean Boyce, George Garcia, Shaemar Uter		3:04.52		3/29/25	28	3.21	31.21
▶ SP	6	Trey WILSON	SO	18.98m	62-31/4	3/29/25	20	1.68	21.68
DISC	10	Oscar RODRIGUEZ	SR	59.11m	193-11	3/22/25	12	0.92	12.92
► HT	42	Konner WOOD	SR	63.23m	207-6	3/22/25	0.2	0.00	0.20
JAV	37	Adam DUBOIS	JR	64.99m	213-3	3/29/25	0.35	0.00	0.35
			ΤE	XAS TE	CH TFRI 1	eam Tot	al	184	4.38



HJ

HJ

▶ PV

▶ LJ

LJ

▶ SP

20

29

11

13

31

18

USTFCCCA NCAA Division I Outdoor Track & Field

National TFRI Team Summary



as of 4/1/25 7:50 AM ET

MEN - 2025 Checkpoint #1, April 1

5	5	Texas SEC					LW:	7
Event	NQR	Athlete	Yr Se	ason Qual. Best	Date	Pl. Pts.	Bonus	TOTAL
cored b	ests cor	ne from CURRENT qualifyin	g season					
100m	25	Xavier BUTLER	SO 10.3	Ow (2.1)	3/29/25	0.95	0.31	1.26
110H	1	Kendrick SMALLWOOD	JR 13.0	7w (2.3)	3/29/25	30	4.99	34.99
			10	(0.0)				

▶ 100m	25	Xavier BUTLER	50	10.30W	(2.1)	3/29/25	0.95	0.31	1.26
▶ 110H	1	Kendrick SMALLWOOD	JR	13.07w	(2.3)	3/29/25	30	4.99	34.99
▶ 200m	12	Logan POPELKA	JR	20.72	(0.9)	3/29/25	9	0.65	9.65
▶ 400H	1	Kody BLACKWOOD	JR	49.98		3/29/25	30	3.07	33.07
▶ 400H	22	Chris BRINKLEY	JR	51.46		3/29/25	2	0.41	2.41
▶ 5000m	49	Isaac ALONZO	SR	13:57.98		3/29/25	0.025	0.00	0.03
4x100	11	Kendrick Smallwood, Logan Popelka, Xavier Butler, Almond Small		39.44		3/29/25	10	0.89	10.89
▶ 4x400	8	Kody Blackwood, Logan Popelka, Kendrick Smallwood, Chris Brinkley		3:06.53		3/29/25	16	1.54	17.54

SO 2.17m

JR **2.12m**

FR 5.22m

SR **7.67m**

SO 7.62m

SR 7.48m

SO 18.47m 60-71/4

7-11/2

6-111/2

17-11/2

25-2 (1.3)

25-0 (1.3)

24-61/2 (0.9)

TEXAS TFRI Team Total

3/29/25

3/29/25

3/20/25

3/29/25

3/29/25

3/29/25

3/29/25

20 1.45 **21.45**

10 0.99 **10.99**

0.75

8.62

0.75

4.50

160.18

0.30

0.75 0.00

0.65 0.10

4 0.50

8 0.62

Osawese AGBONKONKON

Solomon WASHINGTON

Dylan LINEBERGER

Brennen MCHENRY

Michael PINONES

Kelsey DANIEL

Sam ABATI

6	Houston	unc
•	Big 12	LW: 6

NQR	Athlete	Yr	Seasor	n Qual. Best	Date	Pl. Pts.	Bonus	TOTAL
ests com	e from CURRENT qualifying se	easoı	n					
10	Cayden BROADNAX	SO	10.21	(1.6)	3/20/25	12	0.79	12.79
42	Brice CHABOT	SR	10.35	(1.6)	3/20/25	0.2	0.15	0.35
3	John ADESOLA	SR	13.45w	(2.3)	3/29/25	26	2.18	28.18
9	Jamar MARSHALL JR.	SR	13.63w	(2.3)	3/29/25	14	1.01	15.01
15	Anthony TRUCKS	JR	13.76	(0.5)	3/29/25	6	0.50	6.50
45	Jairius BURTON	SO	14.01	(0.4)	3/29/25	0.125	0.00	0.13
24	Nakoah WITT	SR	51.54		3/20/25	1	0.35	1.35
37	Tyler GRAVES	SR	51.92		3/29/25	0.35	0.10	0.45
53	Adam MASON	SR	1:49.82		3/20/25	0	0.05	0.05
13	Ryan Mulholland, Cayden Broadnax, Brice Chabot, Germain Smith-Mata		39.49		3/20/25	8	0.78	8.78
10	Prentice Sanders, Sahfi Reed, King Taylor, Anthony East III		3:07.07		3/29/25	12	1.09	13.09
2	Antrea MITA	SO	2.21m	7-3	3/29/25	28	2.87	30.87
8	My'Kell BECK	SR	2.16m	7-1	3/20/25	16	1.17	17.17
17	Kevin SNYDER	JR	7.60m	24-11¼ (-0.3)	3/29/25	4.5	0.55	5.05
47	Caleb MALBROUGH	SR	7.38m	24-2½ (1.8)	3/20/25	0.075	0.00	0.08
40	Kevin SNYDER	JR	15.21m	49-11 (-0.3)	3/29/25	0.25	0.00	0.25
28	Cordell NWOKEJI	SO	18.19m	59-81/4	3/29/25	0.8	0.11	0.91
33	Kaden EDWARDS	SO	18.00m	59-¾	3/29/25	0.55	0.00	0.55
18	Kevin GRUBBS	JR	57.29m	188-0	3/20/25	4	0.28	4.28
			HOUST	ON TERIT	eam Tota	n/	14	5.83
	ests come 10 42 3 9 15 45 24 37 53 13 10 2 8 17 47 40 28 33	ests come from CURRENT qualifying so 10 Cayden BROADNAX 42 Brice CHABOT 3 John ADESOLA 9 Jamar MARSHALL JR. 15 Anthony TRUCKS 45 Jairius BURTON 24 Nakoah WITT 37 Tyler GRAVES 53 Adam MASON 13 Ryan Mulholland, Cayden Broadnax, Brice Chabot, Germain Smith-Mata 10 Prentice Sanders, Sahfi Reed, King Taylor, Anthony East III 2 Antrea MITA 8 My'Kell BECK 17 Kevin SNYDER 47 Caleb MALBROUGH 40 Kevin SNYDER 28 Cordell NWOKEJI 33 Kaden EDWARDS	ests come from CURRENT qualifying seasou 10 Cayden BROADNAX SO 42 Brice CHABOT SR 3 John ADESOLA SR 9 Jamar MARSHALL JR. SR 15 Anthony TRUCKS JR 45 Jairius BURTON SO 24 Nakoah WITT SR 37 Tyler GRAVES SR 53 Adam MASON SR 13 Ryan Mulholland, Cayden Broadnax, Brice Chabot, Germain Smith-Mata 10 Prentice Sanders, Sahfi Reed, King Taylor, Anthony East III 2 Antrea MITA SO 8 My'Kell BECK SR 17 Kevin SNYDER JR 40 Kevin SNYDER JR 40 Kevin SNYDER JR 28 Cordell NWOKEJI SO 33 Kaden EDWARDS SO 18 Kevin GRUBBS JR	### ### ### ### ### ### ### ### ### ##	### ### ### ### ### ### ### ### ### ##	### ### ##############################	### ### ##############################	### ### ##############################



National TFRI Team Summary



as of 4/1/25 7:50 AM ET

MEN - 2025 Checkpoint #1, April 1

25

LW: 32

7	•	Oklahoma sec				,	
vont	NOP	Athlete	Vr	Spason Oual Rost	Date	DI Dtc	R

Event	NQR	Athlete	Yr	Season	Qual. Best	Date	Pl. Pts.	Bonus	TOTAL
Scored be	ests com	e from CURRENT qualifying s	easo	n					
▶ 110H	36	Austin KISER	SO	13.93w	(2.3)	3/22/25	0.4	0.11	0.51
▶ 400m	34	Samuel TOILI	FR	46.79		3/22/25	0.5	0.21	0.71
▶ 5000m	31	Evans BIWOTT	FR	13:50.42		3/29/25	0.65	0.24	0.89
▶ 5000m	33	Ronald NGETICH	FR	13:50.57		3/29/25	0.55	0.24	0.79
4x400	43	Gage Hensey, Samuel Toili, Carlos Tello, Braden Parris		3:10.48		3/29/25	0.175	0.00	0.18
HJ	8	Kyren WASHINGTON	SO	2.16m	7-1	3/29/25	16	1.17	17.17
HJ	12	Julian MCCULLOUGH	FR	2.15m	7-1/2	3/22/25	9	0.89	9.89
▶ PV	16	Hilton GREEN	SO	5.30m	17-41/2	3/22/25	5	0.42	5.42
LJ	28	Anthony RILEY	SR	7.51mw	24-7¾ (2.5)	3/22/25	0.8	0.21	1.01
▶ TJ	1	Brandon GREEN	JR	16.92mw	55-61/4 (2.3)	3/29/25	30	6.05	36.05
▶ TJ	19	Awakhiwe NDLOVU	JR	15.48mw	50-9½ (3.4)	3/22/25	3.5	0.37	3.87
▶ SP	4	Tucker SMITH	JR	19.12m	62-8¾	3/29/25	24	2.06	26.06
SP	30	Will DIBO	JR	18.09m	59-41/4	3/22/25	0.7	0.00	0.70
DISC	1	Ralford MULLINGS	JR	69.13m	226-10	3/29/25	30	8.15	38.15
▶ HT	36	Brendon SEE	so	63.60m	208-8	3/22/25	0.4	0.00	0.40
JAV	43	Henry MARTIN	FR	64.22m	210-9	3/29/25	0.175	0.00	0.18
			0	KLAHOI	MA TFRI 1	eam Tot	al	14	1.96

8	Tennessee
•	SEC

Event	NOD	Athlete	Yr	C	- Overl Deet	Date	Pl. Pts.	D = = =	TOTAL
	NQR				n Qual. Best	Date	Pl. Pls.	Bonus	TOTAL
		e from CURRENT qualifying se			(a =1				
110H	32	Kalib BRANCH		13.89	(0.7)	3/22/25	0.6	0.20	0.80
▶ 200m	40	Deron DUDLEY	SR	20.91w	(2.6)	3/22/25	0.25	0.17	0.42
400m	7	Jevon WILLIAMS	SR	45.90		3/22/25	18	1.30	19.30
▶ 400m	11	Christian PARKER	SO	46.17		3/29/25	10	0.87	10.87
▶ 400m	17	Saad HINTI	FR	46.40		3/22/25	4.5	0.52	5.02
▶ 400m	19	Harry BARTON	SR	46.47		3/22/25	3.5	0.47	3.97
▶ 400m	29	Andrew BROWN	JR	46.74		3/22/25	0.75	0.25	1.00
▶ 400m	50	Shamar HEARD	FR	46.97		3/22/25	0.01	0.07	0.08
▶ 1500m	35	Gavin GENISIO	FR	3:43.74		3/29/25	0.45	0.05	0.50
Steeple	10	Zach JAEGER	SR	8:44.52		3/29/25	12	1.18	13.18
Steeple	47	Brody CHAPMAN	SO	9:01.57		3/29/25	0.075	0.00	0.08
4x400	15	Christian Parker, Andrew Brown, Saad Hinti, Harry Barton		3:07.42		3/22/25	6	0.82	6.82
PV	6	Evan PUCKETT	JR	5.41m	17-9	3/22/25	20	1.51	21.51
▶ PV	6	Cade GRAY	SR	5.41m	17-9	3/22/25	20	1.51	21.51
▶ PV	40	Paul MIGAS	FR	5.16m	16-11	3/22/25	0.25	0.00	0.25
▶ PV	40	Blake SIFFERLIN	FR	5.16m	16-11	3/22/25	0.25	0.00	0.25
DISC	5	Aron ALVAREZ ARANDA	SO	60.23m	197-7	3/29/25	22	1.54	23.54
▶ HT	40	Aidan IFKOVITS	FR	63.33m	207-10	3/22/25	0.25	0.00	0.25
JAV	13	Nick REYNOLDS	FR	69.86m	229-3	3/22/25	8	0.80	8.80
JAV	31	Kevin BURR	SO	65.59m	215-2	3/22/25	0.65	0.00	0.65
			ΤE	INNESS	SEE TFRI T	eam Tot	al	13	8.79

National TFRI Team Summary



as of 4/1/25 7:50 AM ET

MEN - 2025 Checkpoint #1, April 1

16

9		Alabama				•		5	
		SEC					LW	<i>l</i> : 4	
rent	NQR	Athlete	Yr	Season Qual. Best	Date	Pl. Pts.	Bonus	TOTAL	

Event	NQR	Athlete	Yr	Seasoi	n Qual. Best	Date	Pl. Pts.	Bonus	TOTAL
Scored	bests com	ne from CURRENT qualifying s	easo	n					
▶ 100m	25	Jekovan RHETTA	SR	10.30w	(2.1)	3/29/25	0.95	0.31	1.26
▶ 200m	56	Jekovan RHETTA	SR	21.00	(0.9)	3/22/25	0	0.03	0.03
▶ 800m	1	Oussama EL BOUCHAYBY	JR	1:47.48		3/22/25	30	1.86	31.86
▶PV	31	Cross DERRISO	SR	5.20m	17-¾	3/22/25	0.65	0.00	0.65
▶ SP	1	Trevor GUNZELL	JR	19.80m	64-111/2	3/22/25	30	4.52	34.52
▶ SP	5	Christopher CRAWFORD	JR	19.07m	62-6¾	3/29/25	22	1.92	23.92
▶ SP	11	Christopher YOUNG	JR	18.70m	61-41/4	3/29/25	10	0.92	10.92
DISC	8	Trevor GUNZELL	JR	59.25m	194-5	3/22/25	16	0.99	16.99
DISC	19	Christopher YOUNG	JR	57.26m	187-11	3/22/25	3.5	0.27	3.77
► HT	29	Robert DECKER	SR	63.96m	209-10	3/29/25	0.75	0.00	0.75
DEC	11	John LANDERS	JR	7,186		3/29/25	10	1.24	11.24

ALABAMA TFRI Team Total 135.93

South Florida 10 **American** LW: 26

Event	NQR	Athlete	Yr	Seasor	Qual. Best	Date	Pl. Pts.	Bonus	TOTAL
Scored b	ests com	e from CURRENT qualifying s	easo	n					
▶ 100m	3	Jaleel CROAL	JR	10.05w	(2.9)	3/22/25	26	2.25	28.25
100m	9	Shomari PETTIGREW	JR	10.17w	(2.8)	3/22/25	14	1.07	15.07
▶ 110H	10	Markel JONES	SO	13.66	(0.0)	3/22/25	12	0.87	12.87
▶ 200m	12	Nathan METELUS	JR	20.72w	(2.4)	3/22/25	9	0.65	9.65
400m	40	Alexavier MONFRIES	SR	46.87		3/22/25	0.25	0.15	0.40
▶ 400m	53	Devontie ARCHER	JR	47.02		3/22/25	0	0.03	0.03
▶ 800m	40	Karim BELMAHDI	SR	1:49.43		3/22/25	0.25	0.17	0.42
▶ 4x100	5	Abdul-Rasheed Saminu, Jaleel Croal, Alexavier Monfries, Jermaine Dyges		38.88		3/22/25	22	2.40	24.40
4x400	7	Markel Jones, Nathan Metelus, Alexavier Monfries, Devontie Archer		3:06.45		3/22/25	18	1.60	19.60
DISC	7	Vincent UGWOKE	SR	59.56m	195-5	3/22/25	18	1.17	19.17
		SO	UTH			Team Tota	al	12	9.8

Virginia 11 ACC

LW: 8

Event	NQR	Athlete	Yr	Season	Qual. Best	Date	Pl. Pts.	Bonus	TOTAL
Scored be	sts com	e from CURRENT qualifying se	asoı	n					
▶ 400m	27	Evans WHITE IV	JR	46.67		3/29/25	0.85	0.31	1.16
▶ 400H	4	Alex SHERMAN	SR	50.60		3/29/25	24	1.74	25.74
▶ 400H	49	Gage GOSE	SO	52.19		3/23/25	0.025	0.00	0.03
▶ 1500m	3	Gary MARTIN	JR	3:33.71		3/29/25	26	3.14	29.14
▶ 1500m	40	Scott SIKORSKI	SR	3:43.91		3/29/25	0.25	0.02	0.27
▶ 5000m	7	Justin WACHTEL	SR	13:34.44		3/29/25	18	1.50	19.50
▶ 5000m	14	Will DALEY	JR	13:39.11		3/29/25	7	0.93	7.93
10,000m	12	Andrew JONES	JR	28:20.95		3/29/25	9	0.64	9.64
10,000m	14	Will ANTHONY	SO	28:21.12		3/29/25	7	0.64	7.64
4x400	34	Alex Sherman, Gage Gose, Max Russo, Evans White IV		3:09.46		3/29/25	0.5	0.00	0.50
▶ TJ	48	Caleb HOLMAN	FR	15.10m	49-6½ (-0.3)	3/29/25	0.05	0.00	0.05
► HT	4	Jeremiah NUBBE	JR	73.04m	239-8	3/29/25	24	2.69	26.69
▶ HT	26	John FAY	SR	64.59m	211-11	3/29/25	0.9	0.10	1.00
▶ нт	39	Keyandre DAVIS	JR	63.41m	208-1	3/29/25	0.275	0.00	0.28
				VIRGIN	NIA TFRI T	eam Tot	al	12	9.55

Texas State Sun Belt

Event	NOR	Athlete	Yr	Season	Qual. Best	Date	Pl Pts	Ronus	TOTAL
		e from CURRENT qualifying se		•	Quan Best	2000		Domao	
▶ 100m	12	Drew DONLEY	JR	10.22w	(2.4)	3/29/25	9	0.73	9.73
▶ 110H	15	Daniel HARROLD	SR	13.76	(0.8)	3/29/25	6	0.50	6.50
▶ 200m	6	Drew DONLEY	JR	20.59	(0.9)	3/22/25	20	1.26	21.26
▶ 400H	27	Mihajlo KATANIC	FR	51.62		3/22/25	0.85	0.30	1.15
4x100	20	Shedrack Akpeki, Drew Donley, Daniel Harrold, Daniel Garland		39.66		3/29/25	3	0.42	3.42
HJ	5	Aiden HAYES	JR	2.19m	7-21/4	3/29/25	22	2.03	24.03
HJ	8	Kason O'RILEY	SR	2.16m	7-1	3/29/25	16	1.17	17.17
▶ TJ	5	Chris PREDDIE	JR	16.05mw	52-8 (2.2)	3/29/25	22	1.80	23.80
SP	7	Henry BUCKLES	JR	18.84m	61-9¾	3/29/25	18	1.30	19.30
DISC	23	Edward TA'AMILO	JR	56.96m	186-11	3/22/25	1.5	0.19	1.69
DISC	46	Daniel STROOH	FR	54.67m	179-5	3/22/25	0.1	0.00	0.10
JAV	30	Connor WARZECHA	SO	66.03m	216-8	3/22/25	0.7	0.00	0.70
DEC	31	Ben BLOMQVIST	SO	6,028		3/29/25	0.65	0.00	0.65

TEXAS STATE TFRI Team Total



National TFRI Team Summary



as of 4/1/25 7:50 AM ET Only those who score >0.01 pts are shown denotes multiple-event rule in affect

MEN - 2025 Checkpoint #1, April 1

BYU 13 **Big 12**

LW: 40

15

L ₂ U
SEC

LW: 16

Event	NQR	Athlete	Yr	Season Qual. Bes	t Date	Pl. Pts.	Bonus	TOTAL
Scored be	ests com	e from CURRENT qualifying se	aso	n				
Steeple	8	James CORRIGAN	JR	8:43.57	3/22/25	16	1.31	17.31
Steeple	9	Isaac HEDENGREN	SO	8:44.01	3/22/25	14	1.25	15.25
Steeple	15	Landon HEEMEYER	FR	8:48.92	3/22/25	6	0.59	6.59
Steeple	41	Caleb JOHNSON	JR	9:00.10	3/22/25	0.225	0.00	0.23
10,000m	3	Casey CLINGER	SR	27:11.00	3/29/25	26	3.30	29.30
4x100	37	Logan Hubler, Riley Hunt, Dallin Draper, Trey Jackson		40.12	3/29/25	0.35	0.00	0.35
4x400	6	Trey Jackson, Eli Hazlett, Josh Taylor, Ty Oustrich		3:06.28	3/29/25	20	1.74	21.74
▶ PV	45	Austin COX	SR	5.15m 16-10¾	3/29/25	0.125	0.00	0.13
SP	12	Danny BRYANT	SR	18.69mA 61-4	3/28/25	9	0.89	9.89
DISC	44	Danny BRYANT	SR	54.76mA 179-8	3/28/25	0.15	0.00	0.15
JAV	20	Sam JENNINGS	FR	67.76m 222-4	3/22/25	3	0.31	3.31
JAV	41	Carson RINER	FR	64.36mA 211-2	3/28/25	0.225	0.00	0.23
DEC	8	Jaden ROSKELLEY	SO	7,278	3/29/25	16	1.54	17.54
DEC	18	Kaden PASSEY	FR	6,791	3/29/25	4	0.48	4.48

BYU TFRI Team Total

126.49

Villanova

14

38

DIG EdSt										
Event	NQR	Athlete	Yr	Season	Qual. Best	Date	Pl. Pts.	Bonus	TOTAL	
Scored b	ests con	ne from CURRENT quali	ifying seasor	1						
▶ 1500m	1	Liam MURPHY	SR	3:33.02		3/29/25	30	3.51	33.51	
▶ 1500m	2	Marco LANGON	SO	3:33.38		3/29/25	28	3.32	31.32	
▶ 5000m	2	Bailey HABLER	FR	13:28.55		3/29/25	28	2.25	30.25	
▶ 5000m	9	Devon COMBER	JR	13:36.28		3/29/25	14	1.26	15.26	
▶ 5000m	21	Chris SULLIVAN	FR	13:46.04		3/29/25	2.5	0.43	2.93	
▶ 5000m	35	Charlie MOORE	FR	13:53.17		3/29/25	0.45	0.13	0.58	
LJ	49	Justin MILLER	SR	7.37m	24-21/4 (-0.1)	3/29/25	0.025	0.00	0.03	
VILLANOVA TFRI Team Total										

Event	NQR	Athlete	Yr	Seasor	n Qual. Best	Date	Pl. Pts.	Bonus	TOTAL
Scored b	ests com	e from CURRENT qualifying se	asoı	n					
▶ 100m	1	Jelani WATKINS	FR	10.01w	(2.1)	3/29/25	30	2.67	32.67
100m	5	Jaiden REID	SO	10.13w	(2.9)	3/29/25	22	1.42	23.42
▶ 200m	25	Jayden PHILLIP	JR	20.82w	(2.4)	3/22/25	0.95	0.31	1.26
400m	31	Amal GLASGOW	FR	46.75		3/29/25	0.65	0.24	0.89
4x100	4	Jordan Turner, Jelani Watkins, Myles Thomas, Jaiden Reid		38.81		3/29/25	24	2.62	26.62
4x400	31	Gregory Prince, Amal Glasgow, Jayden Phillip, Jeremiah Walker		3:09.21		3/22/25	0.65	0.07	0.72
HJ	6	Kameron FRANKLIN	FR	2.17m	7-11/2	3/29/25	20	1.45	21.45
HJ	34	Justine JIMOH	SO	2.10m	6-10¾	3/29/25	0.5	0.02	0.52
HJ	34	Isaac ONUOHA	SO	2.10m	6-10¾	3/29/25	0.5	0.02	0.52
PV	45	Kameron AIME	SR	5.15m	16-10¾	3/29/25	0.125	0.00	0.13
DISC	30	Jevan PARARA	SR	56.13m	184-2	3/29/25	0.7	0.00	0.70
DISC	40	Chad HENDRICKS	FR	55.06m	180-8	3/29/25	0.25	0.00	0.25
JAV	23	Paul CATALANATTO JR.	FR	67.29m	220-9	3/29/25	1.5	0.20	1.70

Long Beach State 16

Big West

LW:

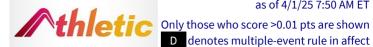
110.83

LSU TFRI Team Total

Event	NQR	Athlete	Yr	Seasor	Qual. Best	Date	Pl. Pts.	Bonus	TOTAL
Scored b	ests com	e from CURRENT qualifying se	asoı	n					
▶ 100m	17	Tristyn FLORES	JR	10.26	(1.1)	3/14/25	4.5	0.46	4.96
200m	52	Tristyn FLORES	JR	20.98	(0.7)	3/14/25	0	0.06	0.06
▶ 400m	33	Vincent JONES	FR	46.78		3/29/25	0.55	0.22	0.77
▶ 400H	31	Omri SHIFF	SR	51.78		3/29/25	0.65	0.19	0.84
4x100	33	Moray Steward, Omri Shiff, Malik Harness, Tristyn Flores		39.93		3/8/25	0.55	0.08	0.63
HJ	2	Kyle JANKANS	SR	2.21m	7-3	3/8/25	28	2.87	30.87
HJ	25	TJ FUNCHES	SR	2.11m	6-11	3/8/25	0.95	0.16	1.11
TJ	35	Novye' JAMES	SR	15.27m	50-11/4 (1.1)	3/8/25	0.45	0.02	0.47
▶ SP	21	Jaylon WELLS	SO	18.39m	60-4	3/22/25	2.5	0.39	2.89
DISC	17	Canaan WHARRY	SR	57.31m	188-0	3/8/25	4.5	0.29	4.79
▶ HT	17	Micah NORFLES	SR	66.16m	217-1	3/8/25	4.5	0.40	4.90
DEC	3	Ryan GREGORY	FR	7,557		3/29/25	26	2.69	28.69
DEC	12	Milo ORONA	JR	7,185		3/29/25	9	1.23	10.23
DEC	17	Aidan TURNER	SO	6,792		3/29/25	4.5	0.48	4.98
		LONG	BEA	CH STA	TE TFRI T	eam Tota	al	9	6.19



National TFRI Team Summary



as of 4/1/25 7:50 AM ET

denotes multiple-event rule in affect

MEN - 2025 Checkpoint #1, April 1

Kansas 17 Big 12

LW: 10

Event	NQR	Athlete	Yr	Seasor	Qual. Best	Date	Pl. Pts.	Bonus	TOTAL
Scored be	ests com	e from CURRENT qualifyi	ng seasoi	n					
▶ 800m	12	TJ ROBINSON	SR	1:48.32		3/29/25	9	1.05	10.05
▶ 800m	46	Grant LOCKWOOD	JR	1:49.56		3/29/25	0.1	0.13	0.23
▶ 1500m	49	Quenton WALION	SR	3:44.46		3/29/25	0.025	0.00	0.03
₽V	8	Bryce BARKDULL	FR	5.40m	17-81/2	3/29/25	16	1.34	17.34
▶ PV	8	Clayton SIMMS	SR	5.40m	17-81/2	3/29/25	16	1.34	17.34
₽V	38	Bradey KOOLEN	SR	5.17m	16-11½	3/23/25	0.3	0.00	0.30
▶ SP	9	Jacob COOKINHAM	FR	18.79m	61-7¾	3/29/25	14	1.16	15.16
DISC	2	Dimitrios PAVLIDIS	SR	63.86m	209-6	3/23/25	28	3.90	31.90
DISC	34	Joseph KIENY	JR	55.83m	183-2	3/23/25	0.5	0.00	0.50
DEC	20	Oliver DUFFY	FR	6,709		3/28/25	3	0.32	3.32

KANSAS TFRI Team Total

96.17

5

New Mexico 18 **Mountain West**



LW: 23

Event	NQR	Athlete	Yr	Season Qual. Best	Date	Pl. Pts.	Bonus	TOTAL
Scored be	ests com	e from CURRENT qualify	ing seasoı	n				
▶ 400H	33	Levente SOOS	SO	51.80	3/29/25	0.55	0.18	0.73
▶ 1500m	9	Mathew KOSGEI	FR	3:39.54c (3:44.68A)	3/30/25	14	0.77	14.77
1500m	19	Iker SANCHEZ LOPEZ	JR	3:41.08c (3:46.25A)	3/30/25	3.5	0.48	3.98
▶ 1500m	21	Matthew ENDRODY	FR	3:41.33c (3:46.51A)	3/30/25	2.5	0.44	2.94
▶ 1500m	34	Lukas KIPROP	FR	3:43.47c (3:48.70A)	3/30/25	0.5	0.09	0.59
1500m	44	Rikus VAN NIEKERK	SR	3:44.28c (3:49.53A)	3/30/25	0.15	0.00	0.15
▶ 10,000m	1	Ishmael KIPKURUI	FR	26:50.21	3/29/25	30	4.40	34.40
10,000m	2	Habtom SAMUEL	SO	26:51.06	3/29/25	28	4.36	32.36
▶PV	40	Arian MILICIJA	FR	5.16mA 16-11	3/30/25	0.25	0.00	0.25
			NE	N MEXICO TFRI 1	eam Tot	al	9	0.17

Connecticut 19

Big East

۱١	۱٨	M	٠
_	v	V	٠

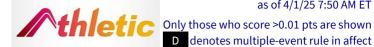
Event	NQR	Athlete	Yr	Seaso	n Qual. Best	Date	Pl. Pts.	Bonus	TOTAL
Scored b	ests com	e from CURRENT qualifying	g seasoi	n					
▶ 110H	13	Terrel WILLIAMS	SR	13.73	(1.4)	3/22/25	8	0.57	8.57
▶ 400m	32	Mekhi STONE	JR	46.76		3/22/25	0.6	0.24	0.84
▶ 5000m	6	Travis MARTIN	SR	13:34.3	6	3/29/25	20	1.51	21.51
HJ	42	Enaji MUHAMMAD	FR	2.09m	6-101/4	3/22/25	0.2	0.00	0.20
LJ	13	Marc MORRISON	SR	7.62m	25-0 (0.5)	3/29/25	8	0.62	8.62
▶ TJ	32	Kyle JOHNSON	SO	15.31m	50-2¾ (1.6)	3/29/25	0.6	0.09	0.69
JAV	40	Connor HAYFORD	JR	64.37m	211-2	3/22/25	0.25	0.00	0.25
DEC	5	Diarmuid O'CONNOR	SR	7,494		3/29/25	22	2.35	24.35
DEC	6	Joshua MOONEY	so	7,401		3/29/25	20	1.99	21.99
								_	

CONNECTICUT TFRI Team Total

lowa 20 **Big Ten**

						1			
Event	NQR	Athlete	Yr	Seasor	n Qual. Best	Date	Pl. Pts.	Bonus	TOTAL
Scored b	ests com	e from CURRENT qualifyi	ng seasor	1					
▶ 110H	6	Kai GRAVES-BLANKS	SO	13.57w	(2.3)	3/29/25	20	1.33	21.33
▶ 400m	52	Terrick JOHNSON	JR	47.00		3/22/25	0	0.05	0.05
HJ	42	Ethan GLYDE	FR	2.09m	6-101/4	3/22/25	0.2	0.00	0.20
DISC	35	Bryce RULAND	FR	55.75m	182-11	3/22/25	0.45	0.00	0.45
▶ HT	6	Ryan JOHNSON	SO	71.87m	235-10	3/29/25	20	2.19	22.19
► HT	19	Sean SMITH	SR	65.52m	215-0	3/29/25	3.5	0.28	3.78
▶ HT	33	Austin BUSCH	so	63.70m	209-0	3/22/25	0.55	0.00	0.55
JAV	1	Mike STEIN	JR	76.69m	251-7	3/29/25	30	4.27	34.27
				10	MA TEDI 3	Toam Tot	~1	0	2 01

National TFRI Team Summary



as of 4/1/25 7:50 AM ET denotes multiple-event rule in affect

MEN - 2025 Checkpoint #1, April 1

Mississippi State 21 SEC

6

1	200		τo	T /
	L	W	: 2	7

Event	NQR	Athlete	Yr	Seasoi	Qual. Best	Date	Pl. Pts.	Bonus	TOTAL
Scored b	ests come	from CURRENT qualifying	seaso	n					
▶ 100m	4	Adekalu FAKOREDE	FR	10.11	(1.5)	3/22/25	24	1.62	25.62
100m	25	Danarrion ARD	JR	10.30	(1.5)	3/22/25	0.95	0.31	1.26
100m	33	Cyrus JACOBS JR	JR	10.32	(1.5)	3/22/25	0.55	0.25	0.80
200m	19	Kennedy STRINGFELLOW	SO	20.77	(1.2)	3/22/25	3.5	0.44	3.94
▶ 200m	28	Cyrus JACOBS JR	JR	20.85	(0.9)	3/22/25	0.8	0.26	1.06
▶ 200m	30	Michael GIZZI	SR	20.86	(0.9)	3/22/25	0.7	0.24	0.94
▶ 200m	30	Sherman HAWKINS	JR	20.86	(1.0)	3/22/25	0.7	0.24	0.94
▶ 400m	45	Alfonso HALE JR.	SR	46.94		3/22/25	0.125	0.09	0.22
▶ 400H	31	Christion BARKER	JR	51.78		3/22/25	0.65	0.19	0.84
▶ 4x100	8	Adekalu Fakorede, Cyrus Jacobs Jr, Michael Gizzi, William Aguessy		39.32		3/22/25	16	1.14	17.14
4x400	45	Ben Murray, Caleb Kaplan, Kennedy Stringfellow, Gram Russell		3:10.61		3/22/25	0.125	0.00	0.13
LJ	7	Kennedy STRINGFELLOW	SO	7.73m	25-4½ (1.0)	3/22/25	18	1.43	19.43
JAV	15	Tuomas NÄRHI	FR	69.03m	226-6	3/22/25	6	0.61	6.61
		MISS	SISSI	PPI STA	TE TFRI	Team Tot	al	7	8.94

California

ACC

LW	: 25

Event	NQR	Athlete	Yr	Seasor	n Qual. Best	Date	Pl. Pts.	Bonus	TOTAL
Scored b	ests com	e from CURRENT qualifying se	easo	n					
▶ 110H	19	Donovan BRADLEY	SO	13.79w	(2.3)	3/29/25	3.5	0.43	3.93
▶ 200m	7	Johnny GOODE	SR	20.60w	(3.0)	3/29/25	18	1.22	19.22
▶ 400m	6	Johnny GOODE	SR	45.86		3/22/25	20	1.38	21.38
▶ 800m	32	Garrett MACQUIDDY	SR	1:49.25		3/22/25	0.6	0.25	0.85
4x400	36	Johnny Goode, Trevor Rogers, Avinash Schwarzkophf, Aiden Lippert		3:09.60		3/29/25	0.4	0.00	0.40
▶ PV	13	Tyler BURNS	JR	5.35m	17-61/2	3/8/25	8	0.74	8.74
▶PV	27	Parker TERRILL	JR	5.25m	17-2¾	3/8/25	0.85	0.13	0.98
₽V	34	Will SIEMENS	SO	5.18m	17-0	3/22/25	0.5	0.00	0.50
LJ	9	Jason PLUMB	JR	7.69m	25-2¾ (0.7)	3/29/25	14	1.13	15.13
LJ	34	Javon HAMPTON	SO	7.44mw	24-5 (2.1)	3/8/25	0.5	0.00	0.50
▶ TJ	50	Jeremiah BOLANOS	SO	15.09m	49-61/4 (1.9)	3/22/25	0.01	0.00	0.01
▶ SP	36	Nicholas GODBEHERE	SO	17.96m	58-111/4	3/22/25	0.4	0.00	0.40
▶ HT	16	Jared FREEMAN	JR	66.45m	218-0	3/22/25	5	0.46	5.46
			CA	LIFORI	NIA TFRI 1	Team Tot	al	7	7.50

Eastern Kentucky 23 **ASUN**

LW: 48

Event NOR Athlete Yr Season Qual. Best Date Pl. Pts. Bonus TOTAL Scored bests come from CURRENT qualifying season ▶ 800m 9 Aniol BORRAS JR 1:48.23 3/29/25 14 1.13 **15.13** ▶ 800m 36 Jan BADIA SR 1:49.35 3/29/25 0.20 0.60 3/29/25 1500m Jan BADIA SR 3:41.78 0.37 1.37 ▶ Steeple Kristian IMROTH SR 8:33.56 3/29/25 3.36 33.36 ▶ 5000m Justine KIPKOECH FR 13:33.87 3/29/25 24 1.57 25.57 ▶ 10,000m 42 Mario PRIEGO JR 28:50.09 3/29/25 0.2 0.00 0.20 EASTERN KENTUCKY TFRI Team Total 76.23



National TFRI Team Summary



as of 4/1/25 7:50 AM ET Only those who score >0.01 pts are shown denotes multiple-event rule in affect

MEN - 2025 Checkpoint #1, April 1

TCU 24 **Big 12**

LW:

Event	NQR	Athlete	Yr	Seasoi	n Qual. Best	Date	Pl. Pts.	Bonus	TOTAL
Scored b	ests com	e from CURRENT qualifying se	aso	n					
▶ 400H	7	Jayden DOUGLAS	SO	50.68		3/29/25	18	1.57	19.57
▶ 800m	7	Lloyd FRILOT	SR	1:48.15		3/29/25	18	1.21	19.21
4x100	31	Finn (Joseph) Dunshee, Kashie Crockett, Jordan Parker, Edwin Nyamutswa		39.90		3/22/25	0.65	0.11	0.76
4x400	24	Lloyd Frilot, Giovouni Henry, Destin Drummond, Kashie Crockett		3:08.68		3/29/25	1	0.21	1.21
₽V	16	Benjamin KIRBO	JR	5.30m	17-41/2	3/22/25	5	0.42	5.42
LJ	31	Coulaj EANS	SO	7.48m	24-6½ (1.6)	3/22/25	0.65	0.10	0.75
JAV	3	Preston KUZNOF	FR	75.10m	246-5	3/22/25	26	3.22	29.22
				7	CU TFRI 1	eam Tot	al	7	6.14

Penn State 25 Big Ten



LW: 32

Front	NOD	Athlete	Yr	Cogcon	Ougl Bost	Data	DI Dto	Donus	TOTAL
Event	NQR	Athlete			Qual. Best	Date	Pl. Pts.	Bonus	IUIAL
Scorea b	ests com	e from CURRENT qualifyin	ıg seasoı	1					
100m	19	Ajani DWYER	FR	10.27w	(2.9)	3/29/25	3.5	0.41	3.91
200m	3	Ajani DWYER	FR	20.55	(0.0)	3/29/25	26	1.45	27.45
▶ 400m	47	Handal ROBAN	JR	46.95		3/29/25	0.075	0.09	0.16
▶ 800m	6	Olivier DESMEULES	SR	1:48.14		3/29/25	20	1.22	21.22
▶ 800m	10	Allon CLAY	JR	1:48.24		3/29/25	12	1.12	13.12
▶ 800m	34	Carter FITZGERALD	JR	1:49.30		3/29/25	0.5	0.22	0.72
▶ 800m	42	David LOCKE	JR	1:49.48		3/29/25	0.2	0.16	0.36
▶ 5000m	27	Nick SLOFF	FR	13:49.03		3/29/25	0.85	0.30	1.15
5000m	44	Jake ALLEN	SR	13:56.70		3/29/25	0.15	0.00	0.15
HJ	34	Isaac OSIFO	SR	2.10m	6-10¾	3/22/25	0.5	0.02	0.52
PV	45	Tristan MCGARRAH	JR	5.15m	16-10¾	3/29/25	0.125	0.00	0.13
▶ TJ	35	Emi EREKOSIMA	JR	15.27mw	50-11/4 (3.3)	3/29/25	0.45	0.02	0.47
► HT	20	Collin BURKHART	SR	65.42m	214-8	3/22/25	3	0.26	3.26
► HT	27	Nathan WILLIAMS	SR	64.05m	210-2	3/22/25	0.85	0.00	0.85
			PE	NN STA	TE TFRI 1	eam Tot	al	7	3.47

Colorado 26

Big 12

LW:

Event	NQR	Athlete	Yr	Season	Qual. Best	Date	Pl. Pts.	Bonus	TOTAL
Scored be	ests com	e from CURRENT qualifying se	aso	n					
▶ 400H	25	Cole ROMIG	JR	51.58c	(51.47A)	3/28/25	0.95	0.33	1.28
Steeple	2	Kole MATHISON	SO	8:37.68		3/29/25	28	2.50	30.50
Steeple	23	Conner WINGFIELD	SO	8:52.25		3/29/25	1.5	0.37	1.87
▶ 5000m	12	Ethan EDGEWORTH	FR	13:38.90		3/29/25	9	0.94	9.94
▶ 5000m	16	Lukas HAUG	JR	13:40.80		3/29/25	5	0.78	5.78
▶ 5000m	18	Christopher CHERRY	SR	13:42.00		3/29/25	4	0.68	4.68
10,000m	11	James OVERBERG	JR	28:20.78		3/29/25	10	0.65	10.65
10,000m	16	Dean CASEY	SO	28:21.32		3/29/25	5	0.63	5.63
▶ 10,000m	32	Jake LIEBERT	FR	28:42.56		3/29/25	0.6	0.05	0.65
10,000m	33	Grady RAUBA	JR	28:42.72		3/29/25	0.55	0.05	0.60
10,000m	41	Wilson GEORGES	SO	28:48.86		3/29/25	0.225	0.00	0.23
HJ	25	Noah BOUCHARD	SR	2.11mA	6-11	3/28/25	0.95	0.16	1.11

COLORADO TFRI Team Total

72.92

Norfolk State 27 MEAC

Event	NQR	Athlete	Yr	Season	Qual. Best	Date	Pl. Pts.	Bonus	TOTAL
Scored b	ests com	e from CURRENT qualifying se	asoı	n					
▶ 200m	17	Kendrick WINFIELD	SR	20.75	(0.4)	3/29/25	4.5	0.52	5.02
▶ 400m	8	Vincent BOND	so	45.91		3/29/25	16	1.29	17.29
▶ 400m	15	Kendrick WINFIELD	SR	46.31		3/29/25	6	0.64	6.64
▶ 400H	9	Premier WYNN	SO	50.70		3/22/25	14	1.53	15.53
▶ 400H	30	Tafari BISHOP	SR	51.75		3/22/25	0.7	0.21	0.91
▶ 4x400	4	Tafari Bishop, Premier Wynn, Kendrick Winfield, Vincent Bond		3:05.67		3/22/25	24	2.25	26.25
NORFOLK STATE TFRI Team Total									1.64



National TFRI Team Summary



as of 4/1/25 7:50 AM ET Only those who score >0.01 pts are shown denotes multiple-event rule in affect

MEN - 2025 Checkpoint #1, April 1

Florida 28 SEC

27

LW: 1

							1	_	
Event	NQR	Athlete	Yr	Seasor	n Qual. Best	Date	Pl. Pts.	Bonus	TOTAL
Scored I	ests com	e from CURRENT qualifying se	aso	n					
▶ 110H	29	Demaris WATERS	JR	13.88	(1.9)	3/28/25	0.75	0.23	0.98
▶ 200m	30	Jaden WILEY	FR	20.86	(1.2)	3/28/25	0.7	0.24	0.94
4x400	1	Reheem Hayles, Justin Braun, Garrett Fox, Nicholas Spikes		3:04.30		3/28/25	30	3.40	33.40
DISC	13	Jacob LEMMON	SR	58.80m	192-11	3/28/25	8	0.75	8.75
JAV	4	Leikel CABRERA GAY	SO	73.97m	242-8	3/28/25	24	2.55	26.55

FLORIDA TFRI Team Total

70.62

North Carolina A&T 29 CAA

LW:

Event	NQR	Athlete	Yr	Seasor	Qual. Best	Date	Pl. Pts.	Bonus	TOTAL
Scored b	ests con	ne from CURRENT qualifying s	easo	n					
▶ 100m	42	Isaiah TAYLOR	SO	10.35w	(2.8)	3/22/25	0.2	0.15	0.35
▶ 110H	6	Jason HOLMES	JR	13.57	(-0.4)	3/29/25	20	1.33	21.33
▶ 110H	20	Isaiah TAYLOR	SO	13.81	(-0.4)	3/29/25	3	0.39	3.39
▶ 110H	42	Thomas SMITH IV	JR	13.98	(-0.4)	3/29/25	0.2	0.00	0.20
▶ 200m	43	Brandon NYA	SR	20.92w	(3.5)	3/29/25	0.175	0.15	0.33
▶ 400m	28	Elijah THOMAS	FR	46.71		3/29/25	0.8	0.27	1.07
4x100	7	Jason Holmes, Jordan Ware, Xzaviah Taylor, Isaiah Taylor		39.24		3/29/25	18	1.31	19.31
4x400	5	Caleb Gurnell, Jordan Ware, Nakhi Benjamin, Isaiah Taylor		3:05.99		3/29/25	22	1.98	23.98
▶ SP	48	Brayden HODGEST	SR	17.82m	58-5¾	3/29/25	0.05	0.00	0.05
		NORTH C	ARC	I INA A	&T TFRI 1	eam Tota	7/	7	0.01

Cincinnati 30

Big 12

LW:

MOUDANI-LIKIBI SR	19.51m					
	19.51m	64-1/4	3/29/25	26	3.37	29.37
n SPENCER SR	54.23m	177-11	3/29/25	0.025	0.00	0.03
RIECKMANN SR	71.02m	233-0	3/29/25	16	1.22	17.22
	RIECKMANN SR	RIECKMANN SR 71.02m	RIECKMANN SR 71.02m 233-0		RIECKMANN SR 71.02m 233-0 3/29/25 16	RIECKMANN SR 71.02m 233-0 3/29/25 16 1.22

Arkansas State 31

Sun Belt

LW:

Event	NQR	Athlete	Yr	Season	Qual. Best	Date	Pl. Pts.	Bonus	TOTAL
Scored be	sts com	e from CURRENT qualifying se	asoı	1					
▶ 100m	42	Javarian OTEY	FR	10.35w	(3.5)	3/29/25	0.2	0.15	0.35
▶ 110H	8	Colby EDDOWES	JR	13.58w	(3.1)	3/22/25	16	1.26	17.26
▶ 5000m	8	Jacob PYEATT	SR	13:35.90		3/29/25	16	1.31	17.31
▶ PV	1	Bradley JELMERT	SR	5.55m	18-21/2	3/29/25	30	3.92	33.92
▶ SP	42	Chris BOYD	SO	17.87m	58-71/2	3/29/25	0.2	0.00	0.20
DISC	35	Menachem CHEN	SO	55.75m	182-11	3/29/25	0.45	0.00	0.45

ARKANSAS STATE TFRI Team Total

69.48

Missouri **32** SEC

16

Event	NOR	Athlete	Yr	Season	Qual. Best	Date	Pl. Pts.	Bonus	TOTAL
		ne from CURRENT qualifying	g seasor	•	-				
▶ 100m	33	Robert HINES	JR	10.32w	(3.5)	3/29/25	0.55	0.25	0.80
▶ 800m	16	Lasse FUNCK	JR	1:48.62		3/29/25	5	0.76	5.76
Steeple	22	Joshua ALLISON	so	8:51.66		3/29/25	2	0.41	2.41
Steeple	27	Elijah LIMO	FR	8:53.32		3/29/25	0.85	0.30	1.15
▶ 10,000m	6	Drew ROGERS	JR	28:14.27		3/29/25	20	0.86	20.86
▶ TJ	10	Sterling SCOTT	so	15.78mw	51-9¼ (2.6)	3/29/25	12	0.88	12.88
▶ SP	25	Skylar COFFEY	SR	18.27m	59-111/4	3/29/25	0.95	0.22	1.17
DISC	22	Skylar COFFEY	SR	57.03m	187-1	3/22/25	2	0.21	2.21
DISC	31	Tarique GEORGE	SR	56.11m	184-1	3/22/25	0.65	0.00	0.65
► HT	8	Sam INNES	JR	68.75m	225-7	3/29/25	16	1.03	17.03
JAV	22	Callan SALDUTTO	SR	67.32m	220-11	3/29/25	2	0.21	2.21
				MISSOL	JRI TFRI T	eam Tot	al	6	7.11



National TFRI Team Summary

Yr Season Oual. Best

OLE MISS TFRI Team Total



as of 4/1/25 7:50 AM ET Only those who score >0.01 pts are shown denotes multiple-event rule in affect

MEN - 2025 Checkpoint #1, April 1

Ole Miss 33 SEC

Athlete

Pl. Pts. Bonus TOTAL

LW: 20

66.62

13

UC	LA
Big	Ten

ACC

Ι'	V	M	٠	
Ь	V	V	۰	

Event	NQR	Athlete	Yr	Seasor	n Qual. Best	Date	Pl. Pts.	Bonus	TOTAL
Scored b	ests com	e from CURRENT qualifying	seasor	1					
▶ 110H	27	Di'Niko BATES	SR	13.87	(0.5)	3/29/25	0.85	0.25	1.10
▶ 400m	29	John ROBINSON IV	JR	46.74		3/22/25	0.75	0.25	1.00
▶ 1500m	39	Michael MIRELES	SR	3:43.79		3/21/25	0.275	0.04	0.31
4x400	12	Gabriel Clement II, Tamaal Myers II, John Robinson IV, Zaire Waring		3:07.27		3/29/25	9	0.93	9.93
▶ PV	24	Hunter O'BRIEN	JR	5.28m	17-3¾	3/8/25	1	0.31	1.31
L J	3	Allan HUNTER	SR	7.90m	25-11 (1.6)	3/29/25	26	2.98	28.98
DISC	14	Michael PINCKNEY	JR	58.26m	191-2	3/29/25	7	0.55	7.55
DISC	24	Jake STAFFORD	SO	56.86m	186-7	3/8/25	1	0.16	1.16
▶ HT	9	Kris EMIG	SR	68.63m	225-2	3/8/25	14	0.98	14.98
▶ HT	44	Michael PINCKNEY	JR	63.15m	207-2	3/8/25	0.15	0.00	0.15
				UC	LA TFRI	Team Tot	al	6	6.48

35

North Carolina



LW: 32

Event NOR Athlete Yr Season Qual. Best Date Pl. Pts. Bonus TOTAL Scored bests come from CURRENT qualifying season ▶ 400H 19 Blaise ATKINSON JR **51.30** 3/29/25 3.5 0.52 ▶ 5000m Patrick ANDERSON SR 13:49.30 3/29/25 0.29 4x400 Nick Steed, Donovan Calhoun, 3:08.07 3/29/25 3.5 0.47 19 3.97 Blaise Atkinson, Killian Fahy DISC Thomas KITCHELL SR 57.32m 188-1 16 3/29/25 0.29 5.29 DISC 43 Matthew APPEL SR 54.80m 179-10 3/29/25 0.00 **DEC** Max STAKUN-PICKERING JR 7,572 3/29/25 28 2.77 **30.77** Sam CORLEY **▶** DEC 7 SR 7,390 3/29/25 18 1.95 **19.95** NORTH CAROLINA TFRI Team Total 65.26

Scored be	ests con	ne from CURRENT qualifying se	easo	n					
▶ 100m	53	Joseph MICHEL	JR	10.37	(0.6)	3/22/25	0	0.08	0.08
▶ 800m	23	Carson TURNER	JR	1:48.88		3/29/25	1.5	0.51	2.01
▶ 800m	27	Jonny STOCK	JR	1:49.03		3/22/25	0.85	0.39	1.24
▶ 800m	49	Landen MCNAIR	JR	1:49.63		3/22/25	0.025	0.11	0.14
▶ 800m	57	Connor HENSON	SO	1:49.92		3/22/25	0	0.02	0.02
▶ 800m	58	Aidan HODGE	SO	1:49.94		3/22/25	0	0.01	0.01
4x100	21	Joseph Michel, Jordan Urrutia, Wesley Todd, Tarique Wright		39.71		3/22/25	2.5	0.32	2.82
▶ 4x400	38	Jordan Urrutia, Cade Flatt, Wesley Todd, Alec Reed		3:09.91		3/22/25	0.3	0.00	0.30
HJ	4	Arvesta TROUPE	JR	2.20m	7-21/2	3/29/25	24	2.45	26.45
▶ PV	16	Drew O'CONNOR	SR	5.30m	17-41/2	3/29/25	5	0.42	5.42
▶ PV	26	John KENDRICKS	SO	5.26m	17-3	3/22/25	0.9	0.19	1.09
PV	45	Logan KELLEY	JR	5.15m	16-10¾	3/29/25	0.125	0.00	0.13
▶ TJ	31	Iangelo ATKINSTALL-DALEY	SR	15.33m	50-3½ (0.8)	3/22/25	0.65	0.12	0.77
SP	16	Mason HICKEL	JR	18.52m	60-91/4	3/29/25	5	0.57	5.57
▶ HT	11	Bryson SMITH	SR	67.79m	222-5	3/29/25	10	0.72	10.72
► HT	12	Jake DALTON	SR	67.62m	221-10	3/22/25	9	0.68	9.68
▶ HT	43	Mason HICKEL	JR	63.17m	207-3	3/29/25	0.175	0.00	0.18



National TFRI Team Summary



as of 4/1/25 7:50 AM ET Only those who score >0.01 pts are shown denotes multiple-event rule in affect

MEN - 2025 Checkpoint #1, April 1

Georgia SEC 36

LW: 9

Event	NQR	Athlete	Yr	Seasor	n Qual. Best	Date	Pl. Pts.	Bonus	TOTAL
Scored b	ests con	ne from CURRENT qualifying se	aso	n					
▶ 200m	24	Micah LARRY	SO	20.81	(-0.8)	3/22/25	1	0.32	1.32
▶ 400m	3	Ervin PEARSON III	FR	45.42		3/22/25	26	2.46	28.46
▶ 400m	9	Xai RICKS	FR	45.99		3/22/25	14	1.16	15.16
▶ 10,000m	28	Ryan OLREE	SO	28:38.98		3/29/25	0.8	0.11	0.91
▶ 4x100	9	Micah Larry, Brody Buffington, Jehlani Gordon, Shemar Chambers		39.33		3/22/25	14	1.12	15.12
• 4x400	32	Shemar Chambers, Micah Larry, Jacob Carruthers, Maximus (Max) Tucker		3:09.36		3/22/25	0.6	0.03	0.63
HJ	42	Eddie KURJAK	SR	2.09m	6-101/4	3/22/25	0.2	0.00	0.20
▶ PV	34	Alon ROGOW	JR	5.18m	17-0	3/22/25	0.5	0.00	0.50
▶ PV	34	Nikolai VAN HUYSSTEEN	JR	5.18m	17-0	3/22/25	0.5	0.00	0.50
▶ TJ	39	Zavien WOLFE	SO	15.23m	49-11¾ (-1.5)	3/22/25	0.275	0.00	0.28

GEORGIA TFRI Team Total

63.07

37

Cal State Fullerton

Big West LW:

Event	NQR	Athlete	Yr	Seasor	Qual. Best	Date	Pl. Pts.	Bonus	TOTAL
Scored b	ests com	ne from CURRENT qualifying se	aso	n					
100m	8	Ian DOSSMAN	SO	10.16w	(3.9)	3/29/25	16	1.14	17.14
▶ 100m	48	John CLIFFORD	SR	10.36	(1.6)	3/8/25	0.05	0.11	0.16
▶ 110H	29	Joshua HORNSBY	SR	13.88	(-1.3)	3/8/25	0.75	0.23	0.98
▶ 200m	4	Ian DOSSMAN	SO	20.56	(0.9)	3/29/25	24	1.40	25.40
▶ 800m	37	Luke HITCHCOCK		1:49.36		3/14/25	0.35	0.20	0.55
1500m	50	Luke HITCHCOCK		3:44.52		3/21/25	0.01	0.00	0.01
▶ 5000m	45	Marco PEREZ	SR	13:56.96		3/8/25	0.125	0.00	0.13
4x100	16	Maleik Pabon, John Clifford, Dominic Gates, Ian Dossman		39.61		3/29/25	5	0.53	5.53
▶ 4x400	14	Christopher Goode, Isaiah Emerson, Rider Cooper, Maleik Pabon		3:07.34		3/29/25	7	0.87	7.87
LJ	19	Rahsaan DOZIER	SR	7.57m	24-10 (1.7)	3/8/25	3.5	0.43	3.93
SP	35	Brayden BITTER	FR	17.97m	58-111/2	3/14/25	0.45	0.00	0.45
SP	49	Hawkin MILLER	SO	17.81m	58-51/4	3/22/25	0.025	0.00	0.03
		CAL STATE	FU	ILLERT	ON TFRI 1	eam Tota	al	6	2.17

Louisiana 38

Sun Belt

1	۱٨	M	٠
느	V	V	٠

Event	NQR	Athlete	Yr	Seaso	n Qual. Best	Date	Pl. Pts.	Bonus	TOTAL
Scored b	ests com	e from CURRENT qualifying so	easo	n					
▶ 100m	48	Mark DALEY	JR	10.36w	(2.6)	3/29/25	0.05	0.11	0.16
▶ 200m	25	Lawson JACOBS	FR	20.82	(0.3)	3/29/25	0.95	0.31	1.26
▶ 200m	37	Mark DALEY	JR	20.89	(0.4)	3/29/25	0.35	0.20	0.55
▶ 800m	4	Joseph PATTERSON	SR	1:47.89		3/29/25	24	1.46	25.46
4x100	12	Chris Gravois, Mark Daley, Caemon Scott, Lawson Jacobs		39.46		3/22/25	9	0.84	9.84
▶ 4x400	20	Jonathan Gammara, Caemon Scott, Camren Hardy, Lawson Jacobs		3:08.09		3/29/25	3	0.46	3.46
₽V	45	Teodor BORGIUS	so	5.15m	16-10¾	3/29/25	0.125	0.00	0.13
▶ TJ	7	Jeremy NELSON	JR	16.01m	N 52-6½ (2.4)	3/29/25	18	1.62	19.62
			7	Alliel/	NA TEDI 1	Toam Tot	ایم	6	0.47

Arizona 39

Big 12

Event	NQR	Athlete	Yr	Seasoi	n Qual. Best	Date	Pl. Pts.	Bonus	TOTAL
Scored b	ests com	e from CURRENT qualifying se	aso	n					
▶ 100m	33	Tyson TIPPETT	SR	10.32	(1.4)	3/22/25	0.55	0.25	0.80
100m	48	Brian LIMAGE	JR	10.36	(1.6)	3/8/25	0.05	0.11	0.16
▶ 110H	5	Zachary EXTINE	SR	13.51	(-0.8)	3/22/25	22	1.75	23.75
200m	56	Brian LIMAGE	JR	21.00	(0.3)	3/8/25	0	0.03	0.03
▶ 400m	26	Issac DAVIS	SR	46.65		3/22/25	0.9	0.32	1.22
▶ 400H	16	Yan VAZQUEZ	JR	51.18		3/22/25	5	0.62	5.62
▶ 4x100	22	Issac Davis, Brian Limage, Diego Marquez, Tyson Tippett		39.72		3/22/25	2	0.30	2.30
▶ SP	14	Zach LANDA	SR	18.56m	60-10¾	3/22/25	7	0.62	7.62
SP	20	Tyler MICHELINI	SO	18.43m	60-5¾	3/22/25	3	0.44	3.44
SP	32	Youssef KOUDSSI	SR	18.06m	59-3	3/22/25	0.6	0.00	0.60
SP	49	Sam HALA'UFIA	JR	17.81m	58-51/4	3/22/25	0.025	0.00	0.03
DISC	20	Youssef KOUDSSI	SR	57.18m	187-7	3/22/25	3	0.25	3.25
DISC	25	Zach LANDA	SR	56.54m	185-6	3/22/25	0.95	0.07	1.02
DISC	41	Sam HALA'UFIA	JR	55.02m	180-6	3/8/25	0.225	0.00	0.23
Н Т	38	Michael OGBEIWI	SO	63.48m	208-3	3/22/25	0.3	0.00	0.30
JAV	12	Jesse AVINA	SR	70.04m	229-10	3/8/25	9	0.84	9.84
				ADIZO	NA TEDI 1	Form Tot	al	G	0.21



National TFRI Team Summary



as of 4/1/25 7:50 AM ET

denotes multiple-event rule in affect

MEN - 2025 Checkpoint #1, April 1

40	UT Arlington
- •	WAC

LW: 52

12

Event	NQR	Athlete	Yr	Seasor	n Qual. Best	Date	Pl. Pts.	Bonus	TOTAL
Scored b	ests com	ne from CURRENT qua	alifying seasor	1					
▶ 800m	3	Alex KALMAR	JR	1:47.86		3/29/25	26	1.49	27.49
▶ 800m	18	Kash POWELL	SR	1:48.70		3/29/25	4	0.68	4.68
▶ PV	16	Randon GRAY	SR	5.30m	17-41/2	3/29/25	5	0.42	5.42
DEC	9	Luke BONTKE	JR	7,232		3/29/25	14	1.37	15.37
DEC	16	Levi BONTKE	JR	6,852		3/29/25	5	0.60	5.60

UT ARLINGTON TFRI Team Total

58.56

Akron 41 **Mid-American**

LW:

Event	NQR	Athlete	Yr	Seasor	n Qual. Best	Date	Pl. Pts.	Bonus	TOTAL
Scored b	ests con	ne from CURRENT qualifying se	aso	n					
▶ 200m	40	AJ JORDAN	SO	20.91w	(2.3)	3/22/25	0.25	0.17	0.42
▶ Steeple	3	Bismack KIPCHIRCHIR	FR	8:37.85		3/29/25	26	2.46	28.46
• 4x100	41	Rennie Gittens JR, AJ Jordan, Tysean Baronette, Andrew Styles		40.20		3/22/25	0.225	0.00	0.23
▶ 4x400	49	Braylyn Farrington, AJ Jordan, Bram DeRaedt, Andrew Styles		3:10.97		3/22/25	0.025	0.00	0.03
PV	3	Hunter GARRETSON	SR	5.45m	17-101/2	3/29/25	26	2.20	28.20
SP	45	Josiah COX	JR	17.86m	58-71/4	3/29/25	0.125	0.00	0.13
DISC	42	Owen WENDL	JR	54.91m	180-2	3/29/25	0.2	0.00	0.20
				AKR	ON TFRI 1	eam Tota	al	5	7.65

Wake Forest 42

ACC LW:

Event	NQR	Athlete	Yr	Season Qual. Best	Date	Pl. Pts.	Bonus	TOTAL
Scored be	ests con	ne from CURRENT qualifying se	aso	n				
1500m	38	Wes SHIPSEY	FR	3:43.78	3/29/25	0.3	0.04	0.34
▶ 5000m	1	Rocky HANSEN	SO	13:22.06	3/29/25	30	3.09	33.09
▶ 10,000m	7	Joe O'BRIEN	JR	28:15.43	3/29/25	18	0.82	18.82
▶ 10,000m	19	Charlie SPROTT	JR	28:22.92	3/29/25	3.5	0.58	4.08
▶ 10,000m	49	Jackson KEEFER	JR	28:59.71	3/29/25	0.025	0.00	0.03
WAKE FOREST TFRI Team Total							5	6.36

Air Force 43

Mountain West

	Event	NQR	Athlete	Yr	Season	Qual. Best	Date	Pl. Pts.	Bonus	TOTAL
Sc	ored be	ests com	ne from CURRENT qualifying s	easo	n					
•	4x100	44	Javin Bostic, Asher Jenkins, Jett Rose, Jace Martin		40.25c	(40.13A)	3/22/25	0.15	0.00	0.15
> :	SP	23	Texas TANNER	JR	18.29m	60-1/4	3/29/25	1.5	0.25	1.75
•	DISC	6	Texas TANNER	JR	59.59m	195-6	3/29/25	20	1.18	21.18
•	НТ	3	Texas TANNER	JR	73.43mA	240-11	3/22/25	26	2.90	28.90
	НТ	22	Cooper STROKA	SR	65.04m	213-5	3/29/25	2	0.19	2.19

AIR FORCE TFRI Team Total

54.17

LW: 27

LW:

Oklahoma State 44

Big 12



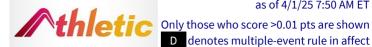
		8						
Event	NQR	Athlete	Yr	Season Qual. Best	Date	Pl. Pts.	Bonus	TOTAL
Scored b	ests com	ne from CURRENT quali	ifying season					
1500m	4	Fouad MESSAOUDI	SR	3:35.55	3/29/25	24	2.18	26.18
10,000m	4	Denis KIPNGETICH	SO	27:20.10	3/29/25	24	2.82	26.82
			OKLAHO	MA STATE TFRI T	eam Tota	ıl	5	3.01

ULM 45 **Sun Belt**

Event	NQR	Athlete	Yr	Season	Qual. Best	Date	Pl. Pts.	Bonus	TOTAL
Scored b	ests com	e from CURRENT qualifying	seasor	1					
▶ 110H	34	Devin BILBO	SR	13.91w	(2.9)	3/29/25	0.5	0.16	0.66
LJ	6	Algirdas STRELCIUNAS	SR	7.74mw	25-4¾ (3.3)	3/29/25	20	1.51	21.51
▶ TJ	2	Stafon ROACH	SO	16.20m	53-1¾ (2.0)	3/29/25	28	2.53	30.53
				11	I M TEDI 1	oam Tot	~I	_	2 70



National TFRI Team Summary



as of 4/1/25 7:50 AM ET

denotes multiple-event rule in affect

MEN - 2025 Checkpoint #1, April 1

Athlete ne from CURRENT qualifying se	Yr	Carrage Overl Bank				
o from CUDDENT qualifying co		Season Qual. Best	Date	Pl. Pts.	Bonus	TOTAL
ie iroiii Cokkenti qualitying se	asoı	n				
Jayden DAVIS	SO	45.23	3/29/25	30	2.93	32.93
Mateo MEDINA	FR	46.79	3/29/25	0.5	0.21	0.71
Nicholas RAMEY	SR	46.92	3/22/25	0.175	0.11	0.28
Nicholas Ramey, Mateo Medina, Trevin Moyer, Josiah Anderson		3:08.87	3/22/25	0.9	0.16	1.06
Brandon LLOYD	SR	18.81m 61-8½	3/22/25	16	1.22	17.22
AR	IZO	NA STATE TFRI 1	eam Tota	al	5	2.20
	Mateo MEDINA Nicholas RAMEY Nicholas Ramey, Mateo Medina, Trevin Moyer, Josiah Anderson Brandon LLOYD	Mateo MEDINA FR Nicholas RAMEY SR Nicholas Ramey, Mateo Medina, Trevin Moyer, Josiah Anderson Brandon LLOYD SR	Mateo MEDINA Nicholas RAMEY Nicholas Ramey, Mateo Medina, Trevin Moyer, Josiah Anderson Brandon LLOYD FR 46.79 3:08.87 3:08.87 FR 46.92 3:08.87 FR 46.92 3:08.87 FR 46.92 3:08.87 FR 46.92	Mateo MEDINA FR 46.79 3/29/25 Nicholas RAMEY SR 46.92 3/22/25 Nicholas Ramey, Mateo Medina, Trevin Moyer, Josiah Anderson 3:08.87 3/22/25 Brandon LLOYD SR 18.81m 61-8½ 3/22/25	Mateo MEDINA FR 46.79 3/29/25 0.5 Nicholas RAMEY SR 46.92 3/22/25 0.175 Nicholas Ramey, Mateo Medina, Trevin Moyer, Josiah Anderson 3:08.87 3/22/25 0.9	Mateo MEDINA FR 46.79 3/29/25 0.5 0.21 Nicholas RAMEY SR 46.92 3/22/25 0.175 0.11 Nicholas Ramey, Mateo Medina, Trevin Moyer, Josiah Anderson 3:08.87 3/22/25 0.9 0.16 Brandon LLOYD SR 18.81m 61-8½ 3/22/25 16 1.22

Notre Dame 47 **ACC**



LW: 52

5

Event	NQR	Athlete	Yr	Season Qual. Best	Date	Pl. Pts.	Bonus	TOTAL
Scored be	ests come	from CURRENT qualifying se	aso	n				
▶ 1500m	11	Daelen ACKLEY	JR	3:39.87	3/29/25	10	0.69	10.69
1500m	13	Michael DANZI	SR	3:40.05	3/29/25	8	0.66	8.66
Steeple	37	Cameron TODD	FR	8:59.32	3/29/25	0.35	0.00	0.35
▶ 5000m	19	Drew GRIFFITH	FR	13:42.37	3/29/25	3.5	0.65	4.15
▶ 5000m	20	CJ SINGLETON	JR	13:42.58	3/29/25	3	0.64	3.64
▶ 10,000m	10	Ethan COLEMAN	JR	28:19.81	3/29/25	12	0.68	12.68
▶ 10,000m	15	Tyler BERG	SR	28:21.29	3/29/25	6	0.63	6.63
▶ 10,000m	24	Izaiah STEURY	SO	28:28.75	3/29/25	1	0.39	1.39
▶ 10,000m	34	Joshua METHNER	SR	28:43.37	3/29/25	0.5	0.04	0.54
▶ 10,000m	40	Cole NASH	SR	28:48.48	3/29/25	0.25	0.00	0.25
▶ 10,000m	47	Robert COZEAN	SR	28:58.22	3/29/25	0.075	0.00	0.08
▶ SP	25	Luke HIMES	FR	18.27m 59-111/4	3/29/25	0.95	0.22	1.17
			NO	TRE DAME TFRI T	eam Tot	al	5	0.22

Miami (Fla.) 48 ACC

	LW: 10

Event	NQR	Athlete	Yr	Seasor	Qual. Best	Date	Pl. Pts.	Bonus	TOTAL
Scored bes	sts com	e from CURRENT qualifying se	asor	1					
▶ 400m	18	Ace MALONE	SO	46.42		3/29/25	4	0.51	4.51
▶ 4x100	24	Carter Cukerstein, Ashton Torns, Lance Ward, Caine Stanley		39.73		3/29/25	1	0.29	1.29
▶ 4x400	40	Ace Malone, Sean Watkins, Robert Joseph, George Franks		3:10.12		3/29/25	0.25	0.00	0.25
HJ	25	Aaron KIM	SR	2.11m	6-11	3/22/25	0.95	0.16	1.11
DISC	11	Desmond COLEMAN	JR	59.07m	193-10	3/29/25	10	0.89	10.89
JAV	2	Devoux DEYSEL	SR	76.52m	251-1	3/22/25	28	4.15	32.15

MIAMI (FLA.) TFRI Team Total

50.20

Florida State 49 ACC

Kyvon TATHAM

LW: 19

30

Event	NQR	Athlete	Yr	Season Qual. Best	Date	Pl. Pts.	Bonus	TOTAL
cored b	ests com	e from CURRENT qualifying se	asor	1				
400m	10	Micahi DANZY	FR	46.03	3/28/25	12	1.09	13.09
4x400	42	Curtis Bain, Amare Williams, Neo Mosebi, Micahi Danzy		3:10.40	3/28/25	0.2	0.00	0.20
LJ	2	Curtis WILLIAMS	JR	7.96m 26-1½ (0.4)	3/28/25	28	3.65	31.65

JR **7.55m** 24-9¼ (-0.2) **3/28/25** FLORIDA STATE TFRI Team Total

47.80 48

Auburn 50 SEC

21

2.5

Event	NQR	Athlete	Yr	Seasor	n Qual. Best	Date	Pl. Pts.	Bonus	TOTAL
Scored b	ests com	e from CURRENT qualifying se	asor	า					
▶ LJ	4	Jay AVERY	SO	7.80m	25-7¼ (0.2)	3/28/25	24	1.95	25.95
LJ	12	Aaron DAVIS II	SO	7.65m	25-11/4 (0.6)	3/28/25	9	0.84	9.84
▶ SP	27	Matthew RUEFF	JR	18.20m	59-81/2	3/22/25	0.85	0.13	0.98
DISC	12	Seth ALLEN	JR	58.84m	193-1	3/22/25	9	0.77	9.77
▶ HT	41	Kyle BROWN	SR	63.29m	207-8	3/22/25	0.225	0.00	0.23
▶ HT	50	Kyle MOISON	SR	62.51m	205-1	3/22/25	0.01	0.00	0.01
	AURUPN TERI Toam Total					oam Tot	αl	4	6 77



National TFRI Team Summary



as of 4/1/25 7:50 AM ET Only those who score >0.01 pts are shown denotes multiple-event rule in affect

MEN - 2025 Checkpoint #1, April 1

55

Virginia Tech 51 ACC

LW: 47

Event	NQR	Athlete	Yr	Season	Qual. Best	Date	Pl. Pts.	Bonus	TOTAL
Scored be	sts com	e from CURRENT qualifying se	asoı	n					
▶ 200m	11	Ali DIABY	SR	20.71	(0.8)	3/29/25	10	0.70	10.70
10,000m	18	Nicholas KIPCHIRCHIR	FR	28:22.51		3/29/25	4	0.59	4.59
PV	3	Ben CONACHER	SR	5.45m	17-101/2	3/29/25	26	2.20	28.20
DISC	37	Uladzislau PUCHKO	SO	55.73m	182-10	3/22/25	0.35	0.00	0.35
▶ HT	28	Lukas BAROKE	SO	64.02m	210-1	3/22/25	0.8	0.00	0.80

VIRGINIA TECH TFRI Team Total

44.64

Duke 52 ACC



LW: 46

6

Event	NQR	Athlete	Yr	Seasor	Qual. Best	Date	Pl. Pts.	Bonus	TOTAL
Scored be	ests com	e from CURRENT qualifying se	aso	n					
▶ 110H	49	Michael SCHERK	SO	14.03	(-0.4)	3/29/25	0.025	0.00	0.03
▶ 200m	45	Jeremiah LAUZON	SR	20.93w	(2.5)	3/29/25	0.125	0.14	0.26
▶ 400H	45	Andres LANGSTON	FR	52.10		3/29/25	0.125	0.00	0.13
▶ 800m	50	Will ATKINS	SR	1:49.69		3/29/25	0.01	0.09	0.10
▶ 4x100	34	Liam O'Hara, Andrew Robinson, Jeremiah Lauzon, Joseph Taylor		40.00		3/29/25	0.5	0.01	0.51
LJ	5	Maxwell FORTE	JR	7.77m	25-6 (0.5)	3/29/25	22	1.73	23.73
SP	36	Phillips MOORE	FR	17.96m	58-111/4	3/29/25	0.4	0.00	0.40
► HT	7	Christian TORO	SO	69.47m	227-11	3/29/25	18	1.29	19.29
				DU	KE TFRI 1	eam Tot	al	4	4.45

Cornell **53**

Ivy League

LW:

Event	NQR	Athlete	Yr	Season Qual. Best	Date	Pl. Pts.	Bonus	TOTAL
Scored be	sts com	e from CURRENT qualifying se	asoı	n				
▶ 400H	43	Ryder KING	JR	51.99	3/22/25	0.175	0.05	0.22
1500m	5	Damian HACKETT	SR	3:36.78	3/29/25	22	1.71	23.71
1500m	7	Pierre ATTIOGBE	SO	3:37.13	3/29/25	18	1.59	19.59
Steeple	32	Derek AMICON	SR	8:55.17	3/29/25	0.6	0.17	0.77
				CORNELL TFRIT	eam Tota	al	4	4.29

Washington 54 Big Ten

39

LW: 15

		0							
Event	NQR	Athlete	Yr	Seaso	n Qual. Best	Date	Pl. Pts.	Bonus	TOTAL
Scored b	ests com	ne from CURRENT qualifying se	asoı	1					
▶ 400H	46	Ambodai LIGONS	FR	52.11		3/29/25	0.1	0.00	0.10
▶ PV	1	Scott TONEY	SR	5.55m	18-21/2	3/29/25	30	3.92	33.92
PV	13	Mathis BRESKO	SR	5.35m	17-61/2	3/29/25	8	0.74	8.74
	WASHINGTON TFRI Team Total 42.7							2.76	

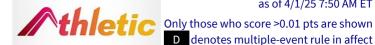
Ohio State Rig Ten

I \//•

		DIG TEIL						LV	۷.
Event	NQR	Athlete	Yr	Season	Qual. Best	Date	Pl. Pts.	Bonus	TOTAL
Scored be	sts com	e from CURRENT qualifying se	asoı	n					
▶ 100m	7	Nazzio JOHN	SR	10.14w	(3.9)	3/29/25	18	1.31	19.31
▶ 100m	37	Nick BIEGA	SO	10.33w	(2.8)	3/22/25	0.35	0.21	0.56
▶ 110H	23	Braxton BRANN	SO	13.84	(0.0)	3/22/25	1.5	0.32	1.82
▶ 10,000m	43	Weston DAY	FR	28:52.56		3/29/25	0.175	0.00	0.18
4x100	14	Dominic Calhoun, Nazzio John, Nick Biega, Denzell Feagin		39.56		3/22/25	7	0.63	7.63
▶ 4x400	16	Noah Carmichael, Edidiong Udo, Denzell Feagin, Nick Biega		3:07.56		3/29/25	5	0.74	5.74
▶ LJ	26	DJ FILLMORE	SO	7.52mw	24-81/4 (2.4)	3/22/25	0.9	0.25	1.15
DISC	15	Tanner WATSON	SR	57.57m	188-11	3/29/25	6	0.36	6.36
			OF	HO STA	TE TFRI T	eam Tot	al	4	2.75



National TFRI Team Summary



as of 4/1/25 7:50 AM ET denotes multiple-event rule in affect

38

MEN - 2025 Checkpoint #1, April 1

Michigan **56**

Big Ten LW:

Event	NQR	Athlete	Yr	Season	Qual. Best	Date	Pl. Pts.	Bonus	TOTAL
Scored be	sts com	e from CURRENT qualifying se	aso	n					
▶ 400m	48	Miles BROWN	SR	46.96		3/22/25	0.05	0.08	0.13
▶ 800m	15	Trent MCFARLAND	SO	1:48.59		3/29/25	6	0.78	6.78
▶ 800m	19	Miles BROWN	SR	1:48.73		3/29/25	3.5	0.65	4.15
▶ 800m	22	Camden LAW	SO	1:48.86		3/29/25	2	0.53	2.53
▶ 800m	31	Brendan HERGER	FR	1:49.13		3/29/25	0.65	0.32	0.97
1500m	48	Camden LAW	SO	3:44.43		3/29/25	0.05	0.00	0.05
Steeple	6	Caleb JAREMA	JR	8:41.61		3/29/25	20	1.68	21.68
▶ 5000m	32	Nathan LOPEZ	SO	13:50.49		3/29/25	0.6	0.24	0.84
5000m	48	William BEARDSLEY	FR	13:57.47		3/29/25	0.05	0.00	0.05
▶ 10,000m	31	Luke VENHUIZEN	JR	28:42.22		3/29/25	0.65	0.06	0.71
10,000m	45	Owen MACKENZIE	SR	28:55.43		3/29/25	0.125	0.00	0.13
▶ 4x100	37	Jaden Simmons, Jack Juds, Jacob Koerner, Corey Royster		40.12		3/22/25	0.35	0.00	0.35
LJ	26	John MCNEIL	SR	7.52m	24-81/4 (1.2)	3/22/25	0.9	0.25	1.15
LJ	30	Jake WALL	JR	7.49m	24-7 (0.6)	3/22/25	0.7	0.13	0.83
SP	42	Josh HUISMAN	FR	17.87m	58-71/2	3/29/25	0.2	0.00	0.20
DISC	28	Zane FORIST	JR	56.36m	184-11	3/22/25	0.8	0.02	0.82
▶ HT	30	Eli WINTER	SR	63.89m	209-8	3/22/25	0.7	0.00	0.70

MICHIGAN TFRI Team Total

42.07

17

South Carolina 57

1 W- 40

		JLC						LVV.	. 40
Event	NQR	Athlete	Yr	Seasor	Qual. Best	Date	Pl. Pts.	Bonus	TOTAL
Scored be	cored bests come from CURRENT qualifying season								
▶ 110H	45	David WARMINGTON	JR	14.01	(1.6)	3/22/25	0.125	0.00	0.13
1500m	22	Jaouad KHCHINA	SO	3:41.43		3/29/25	2	0.43	2.43
10,000m	20	Rogerio AMARAL	SR	28:23.41		3/29/25	3	0.56	3.56
▶ 4x400	46	Josiah Wrice, Josue Richardson Salazar, Bryson Miller, Devan Crumpton		3:10.66		3/22/25	0.1	0.00	0.10
HJ	8	Nathanil FIGGERS	SO	2.16m	7-1	3/22/25	16	1.17	17.17
HJ	25	Channing FERGUSON	SR	2.11m	6-11	3/22/25	0.95	0.16	1.11
LJ	9	Channing FERGUSON	SR	7.69m	25-2¾ (0.7)	3/22/25	14	1.13	15.13
▶ TJ	43	Aaron EISON	SO	15.15m	49-8½ (-1.5)	3/22/25	0.175	0.00	0.18
		SOU	TH (CAROLI	NA TFRI T	eam Tot	al	3	9.80

Kentucky 58 SEC

LW: 20

Event	NQR	Athlete	Yr	Seasor	n Qual. Best	Date	Pl. Pts.	Bonus	TOTAL
Scored b	ests con	ne from CURRENT qualifying se	asoı	1					
▶ 100m	61	Miles JONES	SO	10.39	(-0.5)	3/22/25	0	0.01	0.01
▶ 200m	45	Miles JONES	SO	20.93	(-0.8)	3/22/25	0.125	0.14	0.26
▶ 800m	27	Alex JUSTUS	SR	1:49.03		3/22/25	0.85	0.39	1.24
▶ 800m	47	Patrick FAUST	JR	1:49.60		3/22/25	0.075	0.12	0.19
▶ 1500m	30	Edward BIRD	SO	3:42.85		3/22/25	0.7	0.19	0.89
4x100	1	Shavique Bascus, Clinton Muunga, Miles Jones, Carli(Tapiwe) Makarawu		38.43		3/29/25	30	3.87	33.87
• 4x400	23	Brandon Nyandoro, Miles Jones, Carli(Tapiwe) Makarawu, Patrick Faust		3:08.47		3/22/25	1.5	0.27	1.77
PV	24	Shane RACEY	SR	5.28m	17-3¾	3/22/25	1	0.31	1.31
▶ HT	46	Logan COLES	SR	63.07m	206-11	3/29/25	0.1	0.00	0.10
			K	ENTUC	KY TFRI 1	eam Tota	al	3	9.65

KENTUCKY TFRI Team Total


Boston University 59

Patriot LW:

Event	NQR	Athlete	Yr	Season	Qual. Best	Date	Pl. Pts.	Bonus	TOTAL
Scored b	ests com	e from CURRENT qւ	ıalifying seasor	1					
▶ 800m	8	Karsen VESTY	SO	1:48.21		3/29/25	16	1.15	17.15
▶ 800m	16	Thomas COWAN	FR	1:48.62		3/29/25	5	0.76	5.76
1500m	15	Karsen VESTY	SO	3:40.21		3/29/25	6	0.63	6.63
1500m	20	Parker SCHNEIDER	JR	3:41.14		3/29/25	3	0.47	3.47
▶ 5000m	17	Freddy COLLINS	JR	13:41.32		3/29/25	4.5	0.74	5.24
JAV	27	Owen FAULHA	JR	66.55m	218-4	3/22/25	0.85	0.03	0.88
DEC	34	Steven FRANCO	SR	5,762		3/29/25	0.5	0.00	0.50
			BOSTON UN	BOSTON UNIVERSITY TFRI Team Total					



National TFRI Team Summary



as of 4/1/25 7:50 AM ET

denotes multiple-event rule in affect

MEN - 2025 Checkpoint #1, April 1

60	Pittsburgh
V	100

LW: ACC

Event	NQR	Athlete	Yr	Seasor	n Qual. Best	Date	Pl. Pts.	Bonus	TOTAL
Scored b	ests com	e from CURRENT qualifying se	easo	n					
▶ 100m	17	Nigel HUSSEY	SR	10.26w	(2.9)	3/22/25	4.5	0.46	4.96
▶ 400m	55	Malik RICKETTS	SR	47.03		3/29/25	0	0.02	0.02
▶ 400H	3	Devin NUGENT	JR	50.54		3/22/25	26	1.87	27.87
4x100	26	Darren McQueen, Nigel Hussey, Malik Ricketts, Stephon Brown		39.74		3/22/25	0.9	0.28	1.18
▶ 4x400	17	Malik Ricketts, Nigel Hussey, Stephon Brown, Devin Nugent		3:07.79		3/22/25	4.5	0.62	5.12
▶ HT	35	Daniel AMAYA	SR	63.63m	208-9	3/29/25	0.45	0.00	0.45

PITTSBURGH TFRI Team Total 39.60

CSUN 61 **Big West**



LW: 56

Event	NQR	Athlete	Yr	Seasor	Qual. Best	Date	Pl. Pts.	Bonus	TOTAL
Scored b	ests com	ne from CURRENT qualifying	seasor	1					
▶ 400m	21	Tibyasa MATOVU	SO	46.55		3/22/25	2.5	0.40	2.90
L J	24	Joey NATIONS	JR	7.53m	24-8½ (0.0)	3/22/25	1	0.28	1.28
▶ TJ	48	Jay LOUISON-ROE	JR	15.10m	49-6½ (1.7)	3/22/25	0.05	0.00	0.05
▶ HT	1	Trey KNIGHT	SR	77.91m	255-8	3/22/25	30	5.33	35.33
				CS	UN TFRI T	eam Tota	al	3	9.57

Lipscomb 62

ASUN LW:

Event	NQR	Athlete	Yr	Season Qual. Best	Date	Pl. Pts.	Bonus	TOTAL				
Scored bests come from CURRENT qualifying season												
▶ 800m	5	Levi STREEVAL	JR	1:48.09	3/29/25	22	1.27	23.27				
▶ 1500m	18	James SCHMIDT	SR	3:41.06	3/29/25	4	0.49	4.49				
▶ 1500m	43	Levi STREEVAL	JR	3:44.26	3/29/25	0.175	0.00	0.18				
Steeple	43	Brady YINGST	JR	9:01.00	3/29/25	0.175	0.00	0.18				
▶ 5000m	11	Braedon PALMER	SR	13:38.07	3/29/25	10	1.04	11.04				
	LIPSCOMB TFRI Team Total											

Princeton 63

Ivy League

LW:

			PF	RINCET	ON TFRI 1	eam Tota	al	3	8.83
DISC	4	Casey HELM	JR	61.67m	202-4	3/29/25	24	2.33	26.33
▶ SP	29	Casey HELM	JR	18.17m	59-71/2	3/22/25	0.75	0.09	0.84
HJ	12	Seb CLATWORTHY	SR	2.15m	7-1/2	3/29/25	9	0.89	9.89
▶ 110H	36	Gregory FOSTER JR.	JR	13.93	(1.5)	3/29/25	0.4	0.11	0.51
▶ 100m	25	Jadon SPAIN	FR	10.30	(1.3)	3/29/25	0.95	0.31	1.26
Scored b	ests com	e from CURRENT qualifying se	asoı	n					
Event	NQR	Athlete	Yr	Seasor	n Qual. Best	Date	Pl. Pts.	Bonus	TOTAL

North Dakota State 64

Summit League

LW:

Event	NQR	Athlete	Yr	Seasoi	n Qual. Best	Date	Pl. Pts.	Bonus	TOTAL
Scored b	ests com	e from CURRENT qualifying se	asoı	1					
▶ 110H	38	Brooks TURNER	FR	13.94w	(3.3)	3/22/25	0.3	0.09	0.39
HJ	20	Zach MCGLYNN	JR	2.12m	6-11½	3/29/25	3	0.30	3.30
DEC	1	Zach MCGLYNN	JR	7,697		3/29/25	30	3.43	33.43
DEC	23	Bryce ENERSON	SR	6,609		3/29/25	1.5	0.13	1.63
		NORTH D	AKO	TA STA	TE TERIT	eam Tota	al	3	8.75

Purdue 65

Big Ten

Event	NQR	Athlete	Yr	Season	Qual. Best	Date	Pl. Pts.	Bonus	TOTAL
Scored be	ests com	e from CURRENT qualifying se	aso	n					
▶ 100m	5	Antoine SPENCER	SO	10.13w	(2.8)	3/22/25	22	1.42	23.42
▶ 100m	42	Connor CZAJKOWSKI	JR	10.35w	(2.8)	3/22/25	0.2	0.15	0.35
▶ 100m	58	Nolan MACKLIN	JR	10.38w	(2.9)	3/22/25	0	0.05	0.05
Steeple	13	Caleb WILLIAMS	SR	8:46.61		3/29/25	8	0.90	8.90
▶ Steeple	21	Kiefer BELL	JR	8:51.49		3/29/25	2.5	0.42	2.92
▶ 5000m	40	Douglas BUCKERIDGE	SO	13:56.33		3/29/25	0.25	0.00	0.25
• 4x100	27	Adebisi Musibau Ola, Nolan Macklin, Connor Czajkowski, Jasiah Rogers		39.76		3/22/25	0.85	0.26	1.11
₽V	40	Grant GOGEL	SR	5.16m	16-11	3/22/25	0.25	0.00	0.25
				PURD	UE TFRI 1	eam Tot	al	3	7.24



National TFRI Team Summary



as of 4/1/25 7:50 AM ET

denotes multiple-event rule in affect

MEN - 2025 Checkpoint #1, April 1

Mid-American LW:

Event	NQR	Athlete	Yr	Seasor	Qual. Best	Date	Pl. Pts.	Bonus	TOTAL
Scored b	ests com	e from CURRENT qualifying se	asoı	n					
▶ 100m	12	Jaheim JONES	SR	10.22w	(3.9)	3/29/25	9	0.73	9.73
▶ 110H	44	Ayden BATH	JR	14.00w	(2.9)	3/29/25	0.15	0.00	0.15
▶ 200m	12	Jaheim JONES	SR	20.72w	(3.0)	3/29/25	9	0.65	9.65
TJ	8	Alexandre MALANDA	SR	15.95m	52-4 (1.8)	3/29/25	16	1.42	17.42
			-	NI-0-1					

KENT STATE TFRI Team Total

Butler 67 Big East

LW: 66

Event	NQR	Athlete	Yr	Season Qual. Best	Date	Pl. Pts.	Bonus	TOTAL			
Scored be	ests con	ne from CURRENT qualifyi	ing seasor	1							
▶ 5000m	3	Matthew FORRESTER	JR	13:30.40	3/29/25	26	2.01	28.01			
▶ 5000m	15	Jesse HAMLIN	SR	13:40.71	3/29/25	6	0.79	6.79			
▶ 5000m	34	Austin GABAY	JR	13:52.19	3/29/25	0.5	0.17	0.67			
▶ 10,000m	27	Jack MCMAHON	SR	28:36.07	3/29/25	0.85	0.16	1.01			
				BUTLER TFRI Team Total 36							

Cal Poly 68

Big West LW:

Event	NQR	Athlete	Yr	Seasor	Qual. Best	Date	Pl. Pts.	Bonus	TOTAL
Scored b	ests com	e from CURRENT qualifying s	easo	n					
• 4x100	44	Noah Bustos, MacGregor TeSelle, Vincent Atilano, Ryan Teeple		40.25		3/22/25	0.15	0.00	0.15
▶ SP	23	Corban PAYNE	SR	18.29m	60-1/4	3/22/25	1.5	0.25	1.75
▶ HT	10	Rory DEVANEY	SO	67.97m	223-0	3/8/25	12	0.75	12.75
▶ HT	13	Travis MARTIN	JR	67.23m	220-7	3/8/25	8	0.61	8.61
JAV	10	Colby NERON	SR	70.38m	230-11	3/8/25	12	0.93	12.93
				CAL PO	LY TFRI	Team Tota	al	3	6.19

Grand Canyon 69 WAC

LW: 48

Event	NQR	Athlete	Yr	Seasor	n Qual. Best	Date	Pl. Pts.	Bonus	TOTAL
Scored b	ests com	e from CURRENT qualifying se	aso	n					
100m	61	Miguel ROSARIO	JR	10.39	(1.4)	3/22/25	0	0.01	0.01
▶ 110H	49	Daviciea MCCARTNEY	SR	14.03	(-0.8)	3/22/25	0.025	0.00	0.03
▶ 200m	28	Miguel ROSARIO	JR	20.85	(0.8)	3/22/25	0.8	0.26	1.06
▶ 400H	8	Daviciea MCCARTNEY	SR	50.69		3/22/25	16	1.55	17.55
▶ 400H	41	Cameron WILMINGTON	SR	51.97		3/22/25	0.225	0.06	0.29
▶ 800m	52	Germain LEMAITRE	JR	1:49.79		3/22/25	0	0.06	0.06
4x100	27	Joseph Harding, Miguel Rosario, Jacob Holguin, Conner Kittleson		39.76		3/22/25	0.85	0.26	1.11
• 4x400	9	Ben Stratman, Cameron Wilmington, Miguel Rosario, Joshua Gittens		3:06.73		3/29/25	14	1.37	15.37
JAV	38	Jacob NASH	JR	64.87m	212-10	3/8/25	0.3	0.00	0.30
		GR	ANI	D CANY	ON TFRI	Team Tota	al	3	5.78

GRAND CANYON TFRI Team Total

Yale **70**

Ivy League

LW:

Event	NQR	Athlete	Yr	Seaso	n Qual. Best	Date	Pl. Pts.	Bonus	TOTAL
Scored be	sts com	e from CURRENT qualifying se	asoı	1					
▶ 800m	11	Owen KARAS	JR	1:48.30		3/22/25	10	1.06	11.06
▶ 1500m	8	Owen KARAS	JR	3:37.52		3/29/25	16	1.45	17.45
Steeple	19	Winslow ATKESON	SR	8:51.15		3/29/25	3.5	0.44	3.94
▶ 5000m	30	Leo BREWER	JR	13:50.23	3	3/29/25	0.7	0.25	0.95
LJ	38	Isiah UDOFIA	JR	7.42m	24-41/4 (0.5)	3/22/25	0.3	0.00	0.30
▶ TJ	43	Brian DI BASSINGA	JR	15.15m	49-8½ (0.5)	3/22/25	0.175	0.00	0.18
				Y	ALE TFRI T	Team Tot	al	3	3.89

East Texas A&M

Southland

Event	NQR	Athlete	Yr	Seasor	n Qual. Best	Date	Pl. Pts.	Bonus	TOTAL
Scored b	ests con	ne from CURRENT qualifying s	easo	n					
▶ 200m	2	Ibrahim FUSEINI	JR	20.09w	(3.0)	3/29/25	28	3.67	31.67
• 4x400	37	Philip Krenek, Myles Redding, Armani Modeste, Jedadiah Stockton		3:09.77		3/29/25	0.35	0.00	0.35
EAST TEXAS A&M TFRI Team Total 32.02									2.02



National TFRI Team Summary



as of 4/1/25 7:50 AM ET Only those who score >0.01 pts are shown denotes multiple-event rule in affect

MEN - 2025 Checkpoint #1, April 1

Kennesaw State 72

Conference USA

LW:

Event	NQR	Athlete	Yr	Seasor	n Qual. Best	Date	Pl. Pts.	Bonus	TOTAL
Scored b	ests com	e from CURRENT qualifying s	easo	n					
▶ 110H	14	Jeremiah SIMS	SR	13.74	(1.4)	3/22/25	7	0.55	7.55
▶ 200m	5	Chance CROSS	JR	20.58w	(2.4)	3/29/25	22	1.31	23.31
LJ	34	Kaelen MITCHELL	SR	7.44m	24-5 (1.9)	3/29/25	0.5	0.00	0.50
TJ	42	Lloyd HILL JR.	SR	15.16m	49-9 (0.7)	3/29/25	0.2	0.00	0.20
				AUA 6 = 4	TE TENI				

KENNESAW STATE TFRI Team Total

Harvard 73 Ivy League

57 LW: 16

Event	NQR	Athlete	Yr	Season Qual. Best	Date	Pl. Pts.	Bonus	TOTAL
Scored be	ests com	e from CURRENT qualifying se	asoı	n				
1500m	12	Joe EWING	SR	3:39.99	3/29/25	9	0.67	9.67
▶ 1500m	14	Noah WARD	SR	3:40.09	3/29/25	7	0.65	7.65
1500m	29	Ferenc KOVACS	SO	3:42.84	3/29/25	0.75	0.19	0.94
▶ 10,000m	13	Shane BROSNAN	JR	28:20.98	3/29/25	8	0.64	8.64
10,000m	21	Charlie ORTMANS	SO	28:23.50	3/29/25	2.5	0.56	3.06
▶ 10,000m	37	Sam BURGESS	FR	28:46.97	3/29/25	0.35	0.00	0.35
4x100	49	Harlow Tong, Jonas Clarke,		40.35	3/22/25	0.025	0.00	0.03

ŕ

30.33

18

Howard 74 MEAC



LW: 56

Event	NQR	Athlete	Yr	Seasor	Qual. Best	Date	Pl. Pts.	Bonus	TOTAL
Scored b	ests com	e from CURRENT qualifying s	easo	n					
▶ 100m	61	Goba DAN-PRINCEWILL	SR	10.39w	(2.1)	3/29/25	0	0.01	0.01
▶ 400H	34	Noah LANGFORD	SR	51.81		3/22/25	0.5	0.17	0.67
4x400	3	Cameron Brazell, Noah Langford, Emerson McKindra, Elijah Grant		3:05.49		3/29/25	26	2.40	28.40
LJ	45	Kyle FISHER	SR	7.39m	24-3 (1.6)	3/22/25	0.125	0.00	0.13
▶ TJ	32	Chase DREWERY	SR	15.31m	50-2¾ (-0.7)	3/29/25	0.6	0.09	0.69
▶ TJ	43	Kyle FISHER	SR	15.15m	49-81/2 (-0.3)	3/29/25	0.175	0.00	0.18
	HOWARD TFRI Team Total							3	0.07

UC Santa Barbara 75

Big West

		Big West						LV	V:
Event	NQR	Athlete	Yr	Seasoi	n Qual. Best	Date	Pl. Pts.	Bonus	TOTAL
Scored	bests com	e from CURRENT qualifying se	asoı	n					
▶ 100m	58	Curtis BORDEN III	SR	10.38	(1.7)	3/29/25	0	0.05	0.05
▶ 4x400	44	Ethan Avalos, Finn Andrews, Justin Steele, Denny Dong		3:10.58		3/29/25	0.15	0.00	0.15
▶ PV	45	Eitan GOORE	SR	5.15m	16-10¾	3/29/25	0.125	0.00	0.13
► HT	48	Andy BUTTRELL	SR	62.78m	206-0	3/14/25	0.05	0.00	0.05
▶ DEC	4	Brad THOMAS	SR	7,538		3/29/25	24	2.58	26.58
DEC	22	Hudson SHAVER	FR	6,615		3/6/25	2	0.14	2.14
DEC	29	Braylon NOBLE	FR	6,157		3/6/25	0.75	0.00	0.75

UC SANTA BARBARA TFRI Team Total

29.85

Memphis 76

American

Event	NQR	Athlete	Yr	Seasoi	n Qual. Best	Date	Pl. Pts.	Bonus	TOTAL
Scored be	ests com	e from CURRENT qualifying s	easo	n					
▶ 400m	53	Courtland NOBLE	SO	47.02		3/29/25	0	0.03	0.03
4x400	18	Prior Ochonogor, Jacari Simpson, Kouto Anyika, Courtland Noble		3:07.92		3/29/25	4	0.55	4.55
▶ SP	13	Sascha SCHMIDT	JR	18.67m	61-3	3/29/25	8	0.84	8.84
DISC	48	Jamal MITCHELL	JR	54.59m	179-1	3/22/25	0.05	0.00	0.05
JAV	9	Gabriel KOLETSI	JR	70.74m	232-1	3/22/25	14	1.10	15.10
				MEMD	HIS TEDI 1	Toam Tot	al	2	2 56



National TFRI Team Summary



as of 4/1/25 7:50 AM ET Only those who score >0.01 pts are shown denotes multiple-event rule in affect

LW:

LW:

LW:

MEN - 2025 Checkpoint #1, April 1

Indiana 77

Big Ten LW:

Event	NQR	Athlete	Yr	Seasor	n Qual. Best	Date	Pl. Pts.	Bonus	TOTAL
Scored b	ests com	ne from CURRENT qualifying se	aso	n					
▶ 100m	10	Trelee BANKS	SR	10.21	(1.8)	3/29/25	12	0.79	12.79
▶ 200m	21	Trelee BANKS	SR	20.80	(0.0)	3/29/25	2.5	0.35	2.85
▶ 1500m	42	Martin SEGUROLA	JR	3:44.16		3/29/25	0.2	0.00	0.20
Steeple	33	Nolan SATTERFIELD	SO	8:55.94		3/29/25	0.55	0.12	0.67
▶ 5000m	22	Abe ECKMAN	JR	13:46.51	•	3/29/25	2	0.41	2.41
• 4x100	18	Novo Onovwerosuoke, Tameer Saleh, Otto De St Jeor, Trelee Banks		39.63		3/29/25	4	0.49	4.49
▶ LJ	47	Vince DAVERO	FR	7.38m	24-2½ (1.3)	3/29/25	0.075	0.00	0.08
► HT	18	Sean MOCKLER	SR	65.65m	215-5	3/29/25	4	0.30	4.30

INDIANA TFRI Team Total 27.79

Tarleton State 78

WAC LW:

Event	NQR	Athlete	Yr	Seaso	n Qual. Best	Date	Pl. Pts.	Bonus	TOTAL	
Scored bests come from CURRENT qualifying season										
L J	29	Lokesh SATHYANATHAN	JR	7.50m	24-7¼ (1.2)	3/29/25	0.75	0.17	0.92	
▶ TJ	4	Gabriele TOSTI	JR	16.13m	N 52-11 (2.5)	3/29/25	24	2.19	26.19	
	TARLETON STATE TFRI Team Total									

Michigan State 79

Big Ten LW:

Event	NQR	Athlete	Yr	Season Qual. Best	Date	Pl. Pts.	Bonus	TOTAL	
Scored be	Scored bests come from CURRENT qualifying season								
Steeple	20	Tyler PRITCHETT	SR	8:51.42	3/29/25	3	0.42	3.42	
▶ 5000m	13	Riley HOUGH	SO	13:38.96	3/29/25	8	0.94	8.94	
▶ 5000m	39	Andrew NOLAN	SR	13:54.55	3/29/25	0.275	0.08	0.35	
▶ SP	10	Dillon MORLOCK	FR	18.73m 61-5½	3/22/25	12	1.00	13.00	
MICHIGAN STATE TFRI Team Total									

California Baptist 80

WAC

Event	NQR	Athlete	Yr	Season Qual. Best	Date	Pl. Pts.	Bonus	TOTAL
Scored be	ests com	e from CURRENT qualifyin	g season	1				
1500m	32	Pedro MARIN	SO	3:43.37	3/21/25	0.6	0.11	0.71
1500m	36	Daniel ABDALA	SR	3:43.75	3/21/25	0.4	0.04	0.44
▶ 5000m	41	Pedro MARIN	SO	13:56.40	3/8/25	0.225	0.00	0.23
▶ 5000m	43	Daniel ABDALA	SR	13:56.59	3/8/25	0.175	0.00	0.18
10,000m	5	Valentin SOCA	SR	27:37.65	3/29/25	22	2.09	24.09
CALIFORNIA BAPTIST TFRI Team Total							2	5.64

Middle Tennessee 81

Conference USA

Event	NQR	Athlete	Yr	Season	Qual. Best	Date	Pl. Pts.	Bonus	TOTAL	
Scored bests come from CURRENT qualifying season										
Steeple	5	Allan KIPLAGAT	SO	8:39.52		3/29/25	22	2.11	24.11	
Steeple	31	Carmelo CANNIZZARO	SR	8:54.29		3/29/25	0.65	0.23	0.88	
▶ TJ	43	Joel IHEAKOLAM	FR	15.15m	49-8½ (1.5)	3/22/25	0.175	0.00	0.18	
MIDDLE TENNESSEE TFRI Team Total										

UMass Lowell


America East

82

Event	NQR	Athlete	Yr	Season Qual. Best	Date	Pl. Pts.	Bonus	TOTAL
Scored be	sts con	ne from CURRENT qualifying	seasor	1				
▶ 800m	43	Graham STEDFAST	SR	1:49.52	3/29/25	0.175	0.15	0.32
10,000m	36	Jan wouter VAN DEN AKKER	SR	28:46.34	3/29/25	0.4	0.00	0.40
JAV	5	James KOTOWSKI	SR	73.28m 240-5	3/29/25	22	2.24	24.24
UMASS LOWELL TFRI Team Total							2	4.96



National TFRI Team Summary



as of 4/1/25 7:50 AM ET

denotes multiple-event rule in affect

MEN - 2025 Checkpoint #1, April 1

110 **▶** 10,0 HJ **▶** JAV **JAV**

83	Hi	gh	Po	oint
	- •		- 1	

LW: **Big South**

Event	NQR	Athlete	Yr	Seaso	n Qual. Best	Date	Pl. Pts.	Bonus	TOTAL
Scored b	ests con	ne from CURRENT qualifyi	ng seaso	า					
▶ 400m	38	Tim BROWN	FR	46.84		3/22/25	0.3	0.17	0.47
HJ	12	Shaun THOMAS	SO	2.15m	7-1/2	3/29/25	9	0.89	9.89
HJ	12	Alex CONSTANTINOU	JR	2.15m	7-1/2	3/29/25	9	0.89	9.89
LJ	21	Justin SLUIJTER	SO	7.55m	24-91/4 (-0.1)	3/22/25	2.5	0.36	2.86
DEC	27	David CAIVANO	JR	6,399		3/22/25	0.85	0.00	0.85
									1

HIGH POINT TFRI Team Total

23.95

Toledo 84 Independent

LW:

Event	NQR	Athlete	Yr	Season Qual. Best	Date	Pl. Pts.	Bonus	TOTAL
Scored be	ests cor	ne from CURRENT qu	ualifying seasor	1				
▶ 5000m	5	Dominic SEREM	so	13:33.98	3/29/25	22	1.55	23.55
				TOLEDO TFRI Team Total				

Rutgers 85

Big Ten LW:

Event	NQR	Athlete	Yr	Seasor	n Qual. Best	Date	Pl. Pts.	Bonus	TOTAL
Scored b	ests com	ne from CURRENT qualifying se	asoı	n					
▶ 400H	18	Bryce TUCKER	SO	51.25		3/22/25	4	0.56	4.56
▶ PV	12	Brian O'SULLIVAN	SO	5.38m	17-7¾	3/29/25	9	1.08	10.08
PV	15	Nico MORALES	SR	5.31m	17-5	3/22/25	6	0.48	6.48
▶ PV	30	Kevin O'SULLIVAN	SO	5.21m	17-1	3/22/25	0.7	0.00	0.70
JAV	25	Steven COPONI	SR	66.58m	218-5	3/22/25	0.95	0.04	0.99
RUTGERS TFRI Team Total								2	2.81

South Alabama 86 **Sun Belt**

Jackson LAUGHLIN

0.2 0.00

LW: 31

Event	NQR	Athlete	Yr	Season	Qual. Best	Date	Pl. Pts.	Bonus	TOTAL
Scored be	sts con	ne from CURRENT qualifying se	asor	1					
▶ 110H	45	Jadon THOMASON	FR	14.01w	(2.9)	3/15/25	0.125	0.00	0.13
▶ 10,000m	48	Sacha PERRIER	SR	28:59.11		3/29/25	0.05	0.00	0.05
HJ	42	Kosta ZOGRAFOS	FR	2.09m	6-101/4	3/15/25	0.2	0.00	0.20
▶ JAV	6	Reuben BOOYSEN	SO	72.45m	237-9	3/22/25	20	1.87	21.87

FR 64.24m 210-9

SOUTH ALABAMA TFRI Team Total

3/29/25

22.44

0.20

UTSA American

42

LW:

Event	NQR	Athlete	Yr	Seasor	n Qual. Best	Date	Pl. Pts.	Bonus	TOTAL
Scored b	ests com	e from CURRENT qualifying s	easo	n					
▶ 100m	53	Will HENDERSON II	FR	10.37w	(3.2)	3/22/25	0	0.08	0.08
▶ 110H	22	Charlie STADDON	FR	13.83w	(3.3)	3/22/25	2	0.34	2.34
▶ 400H	13	Hugo MENIN	SR	51.07		3/29/25	8	0.77	8.77
▶ 4x400	11	Michael Roth, Martin Kouyoumdjian, Hugo Menin, Matthew Mills		3:07.25		3/29/25	10	0.94	10.94
				UTSA TFRI Team Total					2.14

Penn 88 **Ivy League**



27 LW: 61

Event NQR Athlete Yr Season Qual. Best Pl. Pts. Bonus TOTAL Scored bests come from CURRENT qualifying season Nayyir NEWASH-CAMPBELL ▶ 400m 16 SO 46.37 3/29/25 0.55 5.55 ▶ 400H 12 Ryan MATULONIS SO 51.06 3/29/25 0.79 9.79 ▶ 800m **Edwin KLANKE** SR 1:49.12 3/29/25 0.7 0.33 1.03 ▶ 800m Liam GOING JR 1:49.89 3/29/25 0.03 0.03 ▶ 800m Kyle MILLER SR 1:49.91 3/29/25 0.02 56 0.02 ▶ 5000m 24 Luke JOHNSON SR 13:48.03 3/29/25 0.34 1.34 10,000m 23 Dylan THROOP SR 28:27.40 3/29/25 1.5 0.43 Benedikt SACHTA SR 5.25m 17-23/4 3/29/25 0.85 0.13 ▶ PV 27 0.98 **PENN TFRI Team Total** 20.67



National TFRI Team Summary



as of 4/1/25 7:50 AM ET Only those who score >0.01 pts are shown denotes multiple-event rule in affect

I \//·

19.86

Pl. Pts. Bonus TOTAL

18 1.38 **19.38**

19.38

MEN - 2025 Checkpoint #1, April 1

Liberty 89

Conference USA

LW:

Event	NQR	Athlete	Yr	Seasor	n Qual. Best	Date	Pl. Pts.	Bonus	TOTAL
Scored b	ests com	e from CURRENT qualifying se	aso	n					
▶ 100m	15	Omari LEWIS	SR	10.24	(1.0)	3/29/25	6	0.59	6.59
▶ 100m	42	Troy MCKNIGHT	SR	10.35w	(2.1)	3/29/25	0.2	0.15	0.35
▶ 4x100	10	Eddy Vu, Troy McKnight, Revell Webster, Omari Lewis		39.42		3/29/25	12	0.93	12.93
DISC	29	Christian HICKS	JR	56.28m	184-8	3/22/25	0.75	0.00	0.75
DISC	49	Beau BACKES	SR	54.23m	177-11	3/22/25	0.025	0.00	0.03

LIBERTY TFRI Team Total

20.64

UC Irvine 90

91

Big West LW:

Event	NQR	Athlete	Yr	Seasor	Qual. Best	Date	Pl. Pts.	Bonus	TOTAL
Scored b	ests com	e from CURRENT qualifying	g seasor	1					
▶ 800m	23	Angel CORDERO	FR	1:48.88		3/14/25	1.5	0.51	2.01
Steeple	29	Joshua SCHULD	JR	8:54.14		3/8/25	0.75	0.24	0.99
▶ TJ	9	Kenechukwu OKONKWO	JR	15.83m	51-11¼ (1.6)	3/14/25	14	1.02	15.02
SP	47	Jacob HAWKINS	SR	17.84m	58-61/2	3/8/25	0.075	0.00	0.08
DISC	32	Jacob HAWKINS	SR	56.00m	183-9	3/22/25	0.6	0.00	0.60
JAV	24	Liam MIKSIC	SR	67.09m	220-2	3/8/25	1	0.16	1.16
JAV	35	Logan PEYTON	SR	65.16m	213-10	3/22/25	0.45	0.00	0.45
			l	JC IRVI	NE TFRI T	eam Tot	al	2	0.30

Bethune-Cookman

SWAC LW:

Event	NQR	Athlete	Yr	Seaso	n Qual. Best	Date	Pl. Pts.	Bonus	TOTAL		
Scored bests come from CURRENT qualifying season											
▶ 200m	21	Shanard WALKER	JR	20.80	(0.2)	3/29/25	2.5	0.35	2.85		
LJ	8	Xavier BOGAN	FR	7.70m	25-31/4 (1.2)	3/29/25	16	1.21	17.21		
BETHUNE-COOKMAN TFRI Team Total								2	0.06		

Stephen F. Austin 92 Southland

		Journana						L V	V .
Event	NQR	Athlete	Yr	Seasor	n Qual. Best	Date	Pl. Pts.	Bonus	TOTAL
Scored bests come from CURRENT qualifying season									
▶ 400H	14	Jarvis ANDERSON	SO	51.13		3/29/25	7	0.69	7.69
▶ 5000m	47	Elkana KIPRUTO	FR	13:57.44	ļ.	3/29/25	0.075	0.00	0.08
HJ	25	Nicholas GRULLON	JR	2.11m	6-11	3/22/25	0.95	0.16	1.11
▶ TJ	13	Bryson WILLIAMS	JR	15.65m	51-41/4 (0.0)	3/29/25	8	0.66	8.66
TJ	22	Jarvis ANDERSON	SO	15.45m	50-81/4 (1.5)	3/29/25	2	0.32	2.32

Xavier 93

Event NQR

▶ JAV

Big East LW: Yr Season Qual. Best

STEPHEN F. AUSTIN TFRI Team Total

Scored be	sts co	me from CURRENT quali	ifying season				
Steeple	7	Trevor NOLAN	SR 8:42.25	3/29/25	18	1.55	19.55
			VAVIED TEDI	Toam Total		10	0 EE

Central Connecticut State 94

Northeast LW: Pl. Pts. Bonus TOTAL Athlete Yr Season Qual. Best

SR 71.36m 234-2

3/29/25

Scored bests come from CURRENT qualifying season

CENTRAL CONNECTICUT STATE TFRI Team Total

Montana State 95

Colin WINKLER

Big Sky LW:

Event	NQR	Athlete	Yr	Season	Qual. Best	Date	Pl. Pts.	Bonus	TOTAL
Scored be	ests com	e from CURRENT qualifying se	asoı	1					
Steeple	11	Rob MCMANUS	JR	8:44.71c	(8:51.05A)	3/29/25	10	1.16	11.16
Steeple	25	Owen SMITH	SR	8:52.90c	(8:59.34A)	3/29/25	0.95	0.32	1.27
Steeple	45	Will KELLY	SR	9:01.24c	(9:07.78A)	3/29/25	0.125	0.00	0.13
PV	16	Colby WILSON	SR	5.30m	17-41/2	3/29/25	5	0.42	5.42
		МОІ	VTA	NA STA	TE TFRI T	eam Tota	al	1	7.98



98

USTFCCCA NCAA Division I Outdoor Track & Field

National TFRI Team Summary



as of 4/1/25 7:50 AM ET

denotes multiple-event rule in affect

MEN - 2025 Checkpoint #1, April 1

North Florida 96

Coppin State

ASUN LW:

		ne from CURRENT qualify	U					
1500n	1 28	Robert PEDROZA	SR	3:42.32	3/22/25	0.8	0.28	1.08
10,000)m 8	Aidan O'GORMAN	SR	28:18.59	3/29/25	16	0.72	16.72
			NODTH	EI ODINA TEDI T	oam Tota	al	1	7 90

Oregon 97

MEAC

70

Big Ten LW: 27

Event	NQR	Athlete	Yr	Seasor	Qual. Best	Date	Pl. Pts.	Bonus	TOTAL
Scored be	ests com	ne from CURRENT qualifying se	asoı	1					
₽V	16	Kyle GIBBS	SR	5.30m	17-41/2	3/22/25	5	0.42	5.42
SP	15	Kobe LAWRENCE	FR	18.53m	60-91/2	3/22/25	6	0.58	6.58
DISC	21	Aidan ELBETTAR	SR	57.04m	187-2	3/22/25	2.5	0.21	2.71
JAV	21	Pat VIALVA	JR	67.57m	221-8	3/22/25	2.5	0.27	2.77
				OREG	ON TFRI T	eam Tota	ıl	1	7.48

LW:

Event	NQR	Athlete	Yr	Season	Qual. Best	Date	Pl. Pts.	Bonus	TOTAL
Scored b	ests com	ne from CURRENT qualifying	g seasoi	n					
100m	39	Solomon HAMMOND	SR	10.34	(0.7)	3/22/25	0.275	0.18	0.45
▶ 200m	15	Carl DRAKES	SR	20.73w	(2.5)	3/29/25	6	0.61	6.61
▶ 400H	35	Jarrett GENTLES	SR	51.85		3/29/25	0.45	0.14	0.59
4x100	30	Carl Drakes, Solomon Hammond, Noxroy Wright, Christopher Adekoya		39.82		3/29/25	0.7	0.20	0.90
4x400	13	Jarrett Gentles, Carl Drakes, Daniel Cunningham, Jayeed Norbal		3:07.32		3/29/25	8	0.89	8.89
			COPF	PIN STA	TE TFRI T	eam Tot	al	1	7.44

99

Navy Patriot

LW:

Event	NQR	Athlete	Yr	Season Qual. Best	Date	Pl. Pts.	Bonus	TOTAL
Scored be	sts com	e from CURRENT qualifying se	asor	1				
▶ 400H	10	Jacques GUILLAUME	SR	50.76	3/29/25	12	1.41	13.41
10,000m	22	Murphy SMITH	SR	28:23.81	3/29/25	2	0.55	2.55
4x100	29	Marcel Jackson, Nathan Kent, Jonah Johnson, William Yurich		39.77	3/15/25	0.75	0.25	1.00

16.95

NC State

LW:

NAVY TFRI Team Total

Event	NQR	Athlete	Yr	Season Qual. Best	Date	Pl. Pts.	Bonus	IOIAL
Scored b	ests come	from CURRENT qualifyi	ng season	1				
▶ 400m	13	Elijah DAWES	SO	46.21	3/29/25	8	0.80	8.80
▶ 400H	17	Xavier BRANKER	SO	51.21	3/29/25	4.5	0.58	5.08
1500m	27	Brett GARDNER	JR	3:42.18	3/29/25	0.85	0.30	1.15
▶ 5000m	46	Matthew BOGDAN	JR	13:57.16	3/29/25	0.1	0.00	0.10
JAV	25	Luke THIERFELDER	JR	66.58m 218-5	3/29/25	0.95	0.04	0.99

NC STATE TFRI Team Total

Sam Houston State 101

Conference USA

LW:

16.12

Event	NQR	Athlete	Yr	Season	Qual. Best	Date	Pl. Pts.	Bonus	TOTAL
Scored b	ests com	e from CURRENT qualifying se	asoı	n					
▶ 100m	14	Jayden JONES	SO	10.23w	(3.5)	3/29/25	7	0.66	7.66
▶ 100m	19	Tyriq BRUNN	JR	10.27	(1.8)	3/22/25	3.5	0.41	3.91
▶ 100m	31	Xzamion PARKER	FR	10.31w	(2.4)	3/29/25	0.65	0.28	0.93
▶ 200m	30	Jayden JONES	SO	20.86w	(3.2)	3/22/25	0.7	0.24	0.94
▶ 200m	60	Tyriq BRUNN	JR	21.01	(-0.1)	3/29/25	0	0.02	0.02
4x100	22	Xzamion Parker, Javain Johnson, Jayden Jones, Tyriq Brunn		39.72		3/29/25	2	0.30	2.30
		SAM HO	UST	ON STA	TE TFRI 1	eam Tota	al	1	5.76



National TFRI Team Summary



as of 4/1/25 7:50 AM ET Only those who score >0.01 pts are shown denotes multiple-event rule in affect

MEN - 2025 Checkpoint #1, April 1

DISC

▶ JAV

DEC

10	7	Wichita State	9				,		36
TO	_	American						LW	: 66
Event	NQR	Athlete	Yr	Season	Qual. Best	Date	Pl. Pts.	Bonus	TOTAL
Scored be	sts co	me from CURRENT qualifying s	seasor	1					
100m	16	Jaleel MONTGOMERY	SR	10.25w	(3.6)	3/28/25	5	0.52	5.52
110H	15	Josh PARRISH	SO	13.76	(1.6)	3/28/25	6	0.50	6.50
400H	21	Jason PARRISH	SO	51.41		3/28/25	2.5	0.44	2.94
5000m	38	Adrian DIAZ-LOPEZ	SR	13:54.25		3/29/25	0.3	0.09	0.39
4x100	43	Joakim Genereux, Jason Parrish, Josh Parrish, Jaleel Montgomery		40.21		3/28/25	0.175	0.00	0.18
10	2	Georgetown					•		71
10	3	Georgetown					•		
10	3	Georgetown Big East					•	LW	71
	3		Yr	Season	n Qual. Best	Date	Pl. Pts.		: 32
Event	NQR	Big East		•	o Qual. Best	Date	Pl. Pts.		: 32
Event Scored be	NQR	Big East Athlete	seasor	•	o Qual. Best	Date 3/29/25	Pl. Pts.		: 32
Event Scored be 400H Steeple	NQR ests co	Athlete me from CURRENT qualifying s	seasor SO	1	o Qual. Best	3/29/25 3/29/25	•	Bonus	: 32 TOTAL 0.35
Event Scored be 400H Steeple Steeple	NQR ests co	Athlete me from CURRENT qualifying s Roberto TERRELL JR. Luke ONDRACEK Colin KIRKPATRICK	seasor SO SO	1 51.95	o Qual. Best	3/29/25 3/29/25 3/29/25	0.275	Bonus 0.07	: 32 TOTAL 0.35
Event Scored be 400H Steeple	NQR ests co 39 42	Athlete me from CURRENT qualifying s Roberto TERRELL JR. Luke ONDRACEK Colin KIRKPATRICK Birhanu HARRIMAN	Seasor SO SO SR FR	51.95 9:00.35 9:01.14 28:19.75		3/29/25 3/29/25 3/29/25 3/29/25	0.275 0.2 0.15 14	0.07 0.00	: 32 TOTAL 0.35 0.20
Event Scored be 400H Steeple Steeple	NQR ests co 39 42 44	Athlete me from CURRENT qualifying s Roberto TERRELL JR. Luke ONDRACEK Colin KIRKPATRICK Birhanu HARRIMAN	Seasor SO SO SR FR	51.95 9:00.35 9:01.14 28:19.75		3/29/25 3/29/25 3/29/25 3/29/25	0.275 0.2 0.15 14	0.07 0.00 0.00 0.68	. 32 TOTAL 0.35 0.20 0.15
Event Scored be 400H Steeple Steeple	NQR ests co 39 42 44	Athlete me from CURRENT qualifying s Roberto TERRELL JR. Luke ONDRACEK Colin KIRKPATRICK Birhanu HARRIMAN	Seasor SO SO SR FR	51.95 9:00.35 9:01.14 28:19.75		3/29/25 3/29/25 3/29/25 3/29/25	0.275 0.2 0.15 14	0.07 0.00 0.00 0.68	: 32 TOTAL 0.35 0.20 0.15 14.68
Event Scored be 400H Steeple Steeple 10,000m	NQR ests co 39 42 44 9	Athlete me from CURRENT qualifying s Roberto TERRELL JR. Luke ONDRACEK Colin KIRKPATRICK Birhanu HARRIMAN	SO SO SR FR	51.95 9:00.35 9:01.14 28:19.75		3/29/25 3/29/25 3/29/25 3/29/25	0.275 0.2 0.15 14	0.07 0.00 0.00 0.68	. 32 TOTAL 0.35 0.20 0.15 14.68 5.38
Event Scored be 400H Steeple Steeple	NQR ests co 39 42 44 9	Athlete me from CURRENT qualifying s Roberto TERRELL JR. Luke ONDRACEK Colin KIRKPATRICK Birhanu HARRIMAN San Jose Star	SO SO SR FR	51.95 9:00.35 9:01.14 28:19.75		3/29/25 3/29/25 3/29/25 3/29/25	0.275 0.2 0.15 14	0.07 0.00 0.00 0.68	. 32 TOTAL 0.35 0.20 0.15 14.68 5.38
Event Scored be 400H Steeple Steeple 10,000m	NQR ests co 39 42 44 9	Athlete me from CURRENT qualifying s Roberto TERRELL JR. Luke ONDRACEK Colin KIRKPATRICK Birhanu HARRIMAN	SO SO SR FR	51.95 9:00.35 9:01.14 28:19.75		3/29/25 3/29/25 3/29/25 3/29/25	0.275 0.2 0.15 14	0.07 0.00 0.00 0.68	0.35 0.20 0.15 14.68 5.38
Event Scored be 400H Steeple Steeple 10,000m	NQR ests co 39 42 44 9	Athlete me from CURRENT qualifying s Roberto TERRELL JR. Luke ONDRACEK Colin KIRKPATRICK Birhanu HARRIMAN San Jose Star	SO SO SR FR	51.95 9:00.35 9:01.14 28:19.75		3/29/25 3/29/25 3/29/25 3/29/25	0.275 0.2 0.15 14	0.07 0.00 0.00 0.68 1	. 32 TOTAL 0.35 0.20 0.15 14.68 5.38
Event Scored be 400H Steeple Steeple 10,000m	NQR ests co 39 42 44 9	Roberto TERRELL JR. Luke ONDRACEK Colin KIRKPATRICK Birhanu HARRIMAN San Jose Star Mountain West	seasor SO SO SR FR GEOR	51.95 9:00.35 9:01.14 28:19.75 RGETO	WN TFRI 1	3/29/25 3/29/25 3/29/25 3/29/25 Feam Total	0.275 0.2 0.15 14	0.07 0.00 0.00 0.68 1	. 32 TOTAL 0.35 0.20 0.15 14.68 5.38 5.38

40.13

SAN JOSE STATE TFRI Team Total

3/22/25

0.25

15.23

0.25 0.00

Cameron Tarver, Aiden

Stalnecker, Christian Hauge, **Christopher Coats**

4x100

105	UMBC
105	America East

		America East					LV	V:
Event	NQR	Athlete	Yr	Season Qual. Best	Date	Pl. Pts.	Bonus	TOTAL
Scored b	ests con	ne from CURRENT qualifying se	asor	1				
▶ 4x400	39	Jaeden Burke, Alpha Balde, Alin Raji, Marquis Miller		3:10.10	3/22/25	0.275	0.00	0.28
DISC	9	losif PAPA	JR	59.12m 194-0	3/29/25	14	0.92	14.92
				UMBC TFRI	Team Tot	al	1	5.20

106 Washington State Independent

Kai TWADDLE-DUNHAM

Erik LARRIPA TAXELL

Blake STURGIS

LW: 62

0.87

0.13

3.93

Event	NQR	Athlete	Yr	Seasoi	n Qual. Best	Date	Pl. Pts.	Bonus	TOTAL
Scored b	ests com	e from CURRENT qualifying se	asoı	า					
▶ 100m	33	Mason LAWYER	JR	10.32	(0.8)	3/29/25	0.55	0.25	0.80
▶ 110H	25	Parker DUSKIN	JR	13.85	(0.2)	3/22/25	0.95	0.29	1.24
▶ 4x100	15	Keenan Kuntz, Mason Lawyer, Bryson Stubblefield, Parker Duskin		39.59		3/29/25	6	0.57	6.57
▶ TJ	24	Eli LAWRENCE	SO	15.41m	50-6¾ (2.0)	3/29/25	1	0.26	1.26

FR 6,764

FR **56.37m** 184-11

JR 64.00m 210-0

WASHINGTON STATE TFRI Team Total	14.79
WASIIING FON STATE IT KI TEUIH TOLUL	17.13

3/22/25

3/22/25

3/29/25

0.85 0.02

0.125

3.5 0.43

0.00

LW:

Syracuse

27

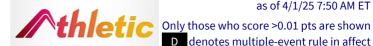
45

19

Event	NQR	Athlete	Yr	Season Qual. Best	Date	Pl. Pts.	Bonus	TOTAL
Scored be	sts com	ne from CURRENT qualifying se	asor	1				
▶ 400H	23	Xayvion PERKINS	SR	51.47	3/22/25	1.5	0.40	1.90
Steeple	14	Julian FRANJIEH	SO	8:47.74	3/29/25	7	0.75	7.75
Steeple	17	Solomon HOLDEN-BETTS	FR	8:50.08	3/29/25	4.5	0.51	5.01
	SYRACUSE TFRI Team Total							



National TFRI Team Summary



as of 4/1/25 7:50 AM ET

denotes multiple-event rule in affect

MEN - 2025 Checkpoint #1, April 1

HJ

▶ TJ

42

21

108	Lamar
T 00	Southland

LW: Southland

	Event	NQR	Athlete	Yr	Seasor	n Qual. Best	Date	Pl. Pts.	Bonus	TOTAL
	Scored b	ests con	ne from CURRENT qualifying se	asor	1					
	400H	49	Ethan ELLIS	JR	52.19		3/29/25	0.025	0.00	0.03
	HJ	20	Elijah JACKSON	SR	2.12m	6-111/2	3/29/25	3	0.30	3.30
	JAV	11	Thomas KNOOP	SR	70.15m	230-2	3/15/25	10	0.87	10.87
- 1								_		

LAMAR TFRI Team Total 14.19

Iona 109 **Metro Atlantic** **57**

LW: 52

Event	NQR	Athlete	Yr	Season Qual. Best	Date	Pl. Pts.	Bonus	TOTAL
Scored b	ests con	ne from CURRENT qualifying se	asor	1				
Steeple	40	Billy COOGAN	FR	8:59.83	3/29/25	0.25	0.00	0.25
▶ 5000m	10	Bradley GIBLIN	SO	13:37.79	3/29/25	12	1.07	13.07
▶ 10,000m	30	Tadhg DONNELLY	JR	28:40.89	3/29/25	0.7	0.08	0.78

IONA TFRI Team Total 14.10

110 Louisville

54 LW: 56

Event	NQR	Athlete	Yr	Seasor	n Qual. Best	Date	Pl. Pts.	Bonus	TOTAL
Scored b	Scored bests come from CURRENT qualifying season								
PV	16	Ty MCPHAIL	SR	5.30m	17-41/2	3/29/25	5	0.42	5.42
₽V	45	Cade DEWITT	FR	5.15m	16-10¾	3/29/25	0.125	0.00	0.13
PV	45	Lucas COURON	JR	5.15m	16-10¾	3/29/25	0.125	0.00	0.13
▶ TJ	14	Roman KULESHOV	SR	15.59m	51-1¾ (1.5)	3/29/25	7	0.56	7.56
▶ TJ	38	Miller JONES	SO	15.24m	50-0 (0.9)	3/29/25	0.3	0.00	0.30
			LC	UISVII	LE TFRI T	eam Tot	al	1	3.53

Clemson ACC

0.20

2.86

LW: 37

Event	NQR	Athlete	Yr	Seaso	on Qual. Best	Date	Pl. Pts.	Bonus	TOTAL
Scored b	ests com	ne from CURRENT qualifying se	asor	1					
▶ 100m	48	lan JOHNSON	FR	10.36	(0.9)	3/29/25	0.05	0.11	0.16
▶ 200m	19	Jalen JOHNSON	FR	20.77	(-0.9)	3/22/25	3.5	0.44	3.94
▶ 200m	56	lan JOHNSON	FR	21.00	(-0.5)	3/22/25	0	0.03	0.03
▶ 4x100	17	Kevin Collins, Jalen Johnson, Ayomide Oyetunji, Ian Johnson		39.62		3/22/25	4.5	0.51	5.01
4x400	25	Tahj Hamm, Daniel Kidd,		3:08.84		3/22/25	0.95	0.17	1.12

JR 2.09m 6-101/4

JR **15.47m** 50-91/4 (0.4)

CLEMCON TERLES	- 4 - 1 - 4 - 2 - 2 - 2
CLEMSON TFRI Team To	otal 13.32
CEEMSON II KI IEUIII I	<i>J</i> (U(13.32

3/22/25

3/29/25

Rhode Island

Atlantic 10

Ryan JOHN

Jayden Brown, Blaik Slavinski

Shyhiem SCOTLAND

LW:

0.2 0.00

2.5 0.36

				•				
DEC	10	Ryan TONA	SR	7,189	3/29/25	12	1.24	13.24
Scored best	ts com	e from CURRENT qualifying se	asoı	1				
Event I	NQR	Athlete	Yr	Season Qual. Best	Date	Pl. Pts.	Bonus	TOTAL

North Texas

American

Event	NQR	Athlete	Yr	Seasor	n Qual. Best	Date	Pl. Pts.	Bonus	TOTAL
Scored b	ests com	e from CURRENT qualifying	seasoi	n					
▶ 400m	43	Chris JOHNSON	JR	46.92		3/29/25	0.175	0.11	0.28
▶ 400H	36	Clarence MCGILL	JR	51.91		3/29/25	0.4	0.10	0.50
▶ 800m	20	Chase LEHR	so	1:48.80		3/29/25	3	0.58	3.58
▶ 4x400	28	Makenden Brown, Chris Johnson, Derrick Warren, Clarence McGill		3:08.97		3/29/25	0.8	0.13	0.93
▶ HT	14	Jake PARCHMAN	FR	67.16m	220-4	3/29/25	7	0.59	7.59
▶ JAV	44	Akeel HANCHARD	SR	64.11m	210-4	3/29/25	0.15	0.00	0.15
			NOR	TH TEX	(AS TERI 1	Feam Tot	al	1	3.04



National TFRI Team Summary



as of 4/1/25 7:50 AM ET

denotes multiple-event rule in affect

MEN - 2025 Checkpoint #1, April 1

114	George	Mason
	Atlantia 10	

LW: Atlantic 10

NQR	Athlete	Yr	Seasor	ı Qual. Best	Date	Pl. Pts.	Bonus	TOTAL
sts com	e from CURRENT qualify	ing seaso	n					
26	Joziah JOHNSON	so	51.60		3/29/25	0.9	0.31	1.21
38	Wesley BOND	SR	8:59.42		3/21/25	0.3	0.00	0.30
46	Wesley BOND	SR	28:57.47		3/29/25	0.1	0.00	0.10
34	Walter BANNERMAN	JR	5.18m	17-0	3/22/25	0.5	0.00	0.50
11	Geni ROBERTS	SR	15.75m	51-81/4 (-0.4)	3/22/25	10	0.83	10.83
	sts com 26 38 46 34	sts come from CURRENT qualify 26 Joziah JOHNSON 38 Wesley BOND 46 Wesley BOND 34 Walter BANNERMAN	sts come from CURRENT qualifying season 26 Joziah JOHNSON SO 38 Wesley BOND SR 46 Wesley BOND SR 34 Walter BANNERMAN JR	sts come from CURRENT qualifying season 26 Joziah JOHNSON SO 51.60 38 Wesley BOND SR 8:59.42 46 Wesley BOND SR 28:57.47 34 Walter BANNERMAN JR 5.18m	sts come from CURRENT qualifying season 26 Joziah JOHNSON SO 51.60 38 Wesley BOND SR 8:59.42 46 Wesley BOND SR 28:57.47 34 Walter BANNERMAN JR 5.18m 17-0	sts come from CURRENT qualifying season 26 Joziah JOHNSON SO 51.60 3/29/25 38 Wesley BOND SR 8:59.42 3/21/25 46 Wesley BOND SR 28:57.47 3/29/25 34 Walter BANNERMAN JR 5.18m 17-0 3/22/25	sts come from CURRENT qualifying season 26 Joziah JOHNSON SO 51.60 3/29/25 0.9 38 Wesley BOND SR 8:59.42 3/21/25 0.3 46 Wesley BOND SR 28:57.47 3/29/25 0.1 34 Walter BANNERMAN JR 5.18m 17-0 3/22/25 0.5	sts come from CURRENT qualifying season 26 Joziah JOHNSON SO 51.60 3/29/25 0.9 0.31 38 Wesley BOND SR 8:59.42 3/21/25 0.3 0.00 46 Wesley BOND SR 28:57.47 3/29/25 0.1 0.00 34 Walter BANNERMAN JR 5.18m 17-0 3/22/25 0.5 0.00

GEORGE MASON TFRI Team Total 12.94

Little Rock OVC

Event	NQR	Athlete	Yr	Season Qual. Best	Date	Pl. Pts.	Bonus	TOTAL
Scored be	ests com	ne from CURRENT qualifying se	asoı	n				
▶ 400H	11	Tyler MOORE	JR	50.82	3/29/25	10	1.28	11.28
▶ 800m	33	Nick NEWBY	SR	1:49.26	3/29/25	0.55	0.24	0.79
LITTLE ROCK TFRI Team Total							1	2.07

Wisconsin

96

11.62

LW:

		Big Ten						LW:	20
Event	NQR	Athlete	Yr	Seasoi	n Qual. Best	Date	Pl. Pts.	Bonus	TOTAL
Scored bests come from CURRENT qualifying season									
▶ 110H	11	Giovanni WEARING	JR	13.67	(0.9)	3/29/25	10	0.82	10.82
JAV	28	Jacob ZEDNIK	SR	66.34m	217-8	3/28/25	0.8	0.00	0.80

WISCONSIN TFRI Team Total

Utah State

Mountain West LW:

Event	NQR	Athlete	Yr	Seasor	n Qual. Best	Date	Pl. Pts.	Bonus	TOTAL
Scored bests come from CURRENT qualifying season									
▶ PV	16	Javin RICHARDS	SO	5.30m	17-41/2	3/29/25	5	0.42	5.42
▶ PV	45	Marshall RASMUSSEN	SR	5.15m	16-10¾	3/29/25	0.125	0.00	0.13
JAV	17	Walker DEEDE	SO	68.63m	225-2	3/29/25	4.5	0.51	5.01
UTAH STATE TFRI Team Total							1	0.56	

118 Arkansas-Pine Bluff

1 \//. 12

	4	SVAC					LVV	, 42
Event	NQR	Athlete	Yr	Season Qual. Best	Date	Pl. Pts.	Bonus	TOTAL
Scored bests come from CURRENT qualifying season								
▶ 4x100	24	Ross Walrond, Jared Sylvester, Avindale Smith, Dwight Henry		39.73	3/29/25	1	0.29	1.29
▶ 4x400	30	Ross Walrond, Jared Sylvester, Mohamed Soumare, Jordan Pierre		3:09.17	3/29/25	0.7	0.08	0.78
DEC	14	Che ROCHFORD	SR	6,994	3/29/25	7	0.87	7.87

ARKANSAS-PINE BLUFF TFRI Team Total

UMass Atlantic 10

LW:

LW:

Event	NQR	Athlete	Yr	Season Qual. Best	Date	Pl. Pts.	Bonus	TOTAL
Scored be	sts con	ne from CURRENT qualifying s	seaso	n				
Steeple	12	Michael NORBERG	SR	8:46.39	3/29/25	9	0.93	9.93
				UMASS TFRI	Team Tot	al		9.93

Southeastern Louisiana 120

Southland

	Event	NQR	Athlete	Yr	Yr Season Qual. Best D		Date	Pl. Pts.	Bonus	TOTAL
Scored bests come from CURRENT qualifying season										
1	HJ	17	Donald BUTLER	JR	2.13m	6-11¾	11/22/24	4.5	0.44	4.94
1	HJ	17	Alden DUPREE	FR	2.13m	6-11¾	11/22/24	4.5	0.44	4.94
	SOUTHEASTERN LOUISIANA TFRI Team Total									9.88


Georgia Tech

					LV	V:
hloto	Vr	Soason Oual Post	Data	DI Dtc	Ponus	TO

Event	NQR	Athlete	Yr	Season Qual. Best	Date	Pl. Pts.	Bonus	TOTAL			
Scored bests come from CURRENT qualifying season											
Steeple	48	Tristan AUTRY	SR S	9:01.63	3/29/25	0.05	0.00	0.05			
▶ 10,000m	50	Devin WADE	SR 2	28:59.83	3/29/25	0.01	0.00	0.01			
▶ TJ	12	John WATKINS	SR 1	15.67m 51-5 (0.5)	3/22/25	9	0.69	9.69			
GEORGIA TECH TFRI Team Total								9.75			



National TFRI Team Summary



as of 4/1/25 7:50 AM ET

LW:

8.17

LW:

denotes multiple-event rule in affect

MEN - 2025 Checkpoint #1, April 1

Event NO Scored bests ▶ HT

122	Rice
	Americ

American LW:

Event	NQR	Athlete	Yr	Season Qual. Best	Date	Pl. Pts.	Bonus	TOTAL		
Scored bests come from CURRENT qualifying season										
Steeple	34	Andrew MURRAY	SR	8:57.95	3/29/25	0.5	0.00	0.50		
Steeple	36	Gus GANNON	JR	8:58.30	3/29/25	0.4	0.00	0.40		
DISC	26	Juan MARAIS	FR	56.47m 185-3	3/29/25	0.9	0.05	0.95		
JAV	14	Aryan PADARUTH	SO	69.63m 228-6	3/29/25	7	0.74	7.74		
				2105 5501						

123 American

Patriot LW:

Εν	rent	NQR	Athlete	Yr	Season Qual. Best	Date	Pl. Pts.	Bonus	TOTAL
Sco	red b	ests con	ne from CURRENT qualifying se	asoı	n				
▶ 80	0m	14	Carver MORGAN	JR	1:48.45	3/29/25	7	0.92	7.92
1 5	00m	26	Kaden KLUTH	JR	3:41.90	3/29/25	0.9	0.35	1.25
				A	MERICAN TFRI 1	eam Tota	al		9.17

AMERICAN TFRI Team Total

124 St. Thomas (Minn.)

Summit League LW:

Event	NQR	Athlete	Yr	Season Qual. Best	Date	Pl. Pts.	Bonus	TOTAL		
Scored bests come from CURRENT qualifying season										
DEC	13	Jack ROSNER	SR	7,089	3/29/25	8	1.05	9.05		
		ST. TH	OMA	S (MINN.) TFRI	Team Tot	al		9.05		

Charlotte

American LW:

Event	NQR	Athlete	Yr	Seasor	า Qual. Best	Date	Pl. Pts.	Bonus	TOTAL
Scored b	ests com	e from CURRENT qualifying	seaso	n					
▶ 800m	41	Andrew MALLO	JR	1:49.45		3/29/25	0.225	0.17	0.39
▶ 4x100	41	Jaylin Milton-Hall, James Harris, Tajauni Elliott, Ben Montgomery		40.20		3/22/25	0.225	0.00	0.23
▶ HJ	25	Gianni VINES	FR	2.11m	6-11	3/22/25	0.95	0.16	1.11
▶TJ	16	Mikai HUNT	SR	15.56m	51-¾ (0.3)	3/29/25	5	0.51	5.51
DEC	25	Connor WETHERINGTON	JR	6,513		3/22/25	0.95	0.00	0.95
DEC	30	Joshua HORSTMANN	FR	6,109		3/22/25	0.7	0.00	0.70
			CH	IARLO1	TE TFRI	Team Tot	al	8	3.88

Manhattan

Metro Atlantic

NQR	Athlete	Yr	Season Qual. Best	Date	Pl. Pts.	Bonus	TOTAL
sts con	ne from CURRENT qualifying	g season					
15	Alexander KRISTELLER	SR	66.82m 219-3	3/29/25	6	0.53	6.53
23	Paul BRENNAN	SR	64.79m 212-7	3/29/25	1.5	0.14	1.64

MANHATTAN TFRI Team Total

Atlantic 10

Event	NQR	Athlete	Yr	Seasor	Qual. Best	Date	Pl. Pts.	Bonus	TOTAL
Scored bests come from CURRENT qualifying season									
HJ	42	Jaiden OGLESBY	SO	2.09m	6-101/4	3/22/25	0.2	0.00	0.20
▶ TJ	18	Philip DANIEL	JR	15.54m	51-0 (1.4)	3/22/25	4	0.48	4.48
▶ TJ	22	Isaiah-taji KARGBO-OWENS	SO	15.45m	50-81/4 (0.6)	3/22/25	2	0.32	2.32
▶ TJ	27	David COLES	SR	15.39m	50-6 (-0.7)	3/29/25	0.85	0.22	1.07
				ν	CU TFRI 1	eam Tota	al		8.07

128 Southeast Missouri

LW: 66

Event	NQR	Atmete	YI	Season	i Qual. Best	Date	Pl. PlS.	sonus I	UIAL
Scored b	ests come	e from CURRENT qualifying s	easor	1					
HJ	16	Donald HATFIELD JACKSON	SR	2.14m	7-1/4	3/29/25	5	0.60	5.60
LJ	40	Donald HATFIELD JACKSON	SR	7.41m	24-3¾ (1.1)	3/22/25	0.25	0.00	0.25
TJ	47	Kenyon JOHNSON	SR	15.12m	49-7¼ (1.3)	3/22/25	0.075	0.00	0.08
▶ HT	25	Paden LEWIS	SR	64.64m	212-1	3/29/25	0.95	0.11	1.06
		SOUTHE	ACT	MICCOL	IDI TEDI T	oam Tot	al.	6	90

Abilene Christian

LW: Athlete Yr Season Qual. Best Pl. Pts. Bonus TOTAL Scored bests come from CURRENT qualifying season **DEC** Canaan FAIRLEY JR **6,910** 3/29/25 6 0.71 **6.71**

ABILENE CHRISTIAN TFRI Team Total

6.71



National TFRI Team Summary



as of 4/1/25 7:50 AM ET denotes multiple-event rule in affect

LW:

5.67

5.61

| \//·

MEN - 2025 Checkpoint #1, April 1

13	80	Baylor Big 12				103 LW: 27		
Event	NQR	Athlete	Yr	Season Qual. Best	Date	Pl. Pts. Bonus TOTAL		
Scored bests come from CURRENT qualifying season								

Event	NQR	Athlete	Yr	Seaso	n Qual. Best	Date	Pl. Pts.	Bonus	TOTAL
Scored bests come from CURRENT qualifying season									
▶ 100m	61	De'montray CALLIS	SR	10.39	(1.8)	3/22/25	0	0.01	0.01
▶ 200m	38	Abbas ALI	FR	20.90w	(3.2)	3/22/25	0.3	0.18	0.48
▶ 400m	48	Tyler HONEYMAN	FR	46.96		3/22/25	0.05	0.08	0.13
▶ 800m	20	Amon MALAKWEN	FR	1:48.80		3/29/25	3	0.58	3.58
4x400	22	Aren Spencer, Abbas Ali, Ricquan Graham, Tyler Honeyman		3:08.25		3/22/25	2	0.37	2.37
► HT	47	Igor OLARU	FR	62.98m	206-8	3/22/25	0.075	0.00	0.08
				DAVI	OD TEDI 1	Toam Total	~!		6 6E

BAYLOR TFRI Team Total

LW:

5.96

Utah Valley 131

LW:

Event	NQR	Athlete	Yr	Season	Qual. Best	Date	Pl. Pts.	Bonus	TOTAL
Scored b	ests com	e from CURRENT qualifying s	easo	n					
▶ 200m	52	Cameron FRANKLIN	SR	20.98w	(2.1)	3/22/25	0	0.06	0.06
▶ 400m	23	Cameron FRANKLIN	SR	46.57c	(46.46A)	3/28/25	1.5	0.39	1.89
1500m	47	Alex HARTSHORN	FR	3:44.42c	(4:07.34A)	3/28/25	0.075	0.00	0.08
▶ 4x100	18	Gabe Remy, Kade Thompson, Gavin Stafford, Cameron Franklin		39.63c	(39.51A)	3/28/25	4	0.49	4.49
			UTA	H VALL	EY TFRI 1	eam Tot	al		6.51

Wyoming 132 **Mountain West**

Event	NQR	Athlete	Yr	Season Qual. Best	Date	Pl. Pts.	Bonus	TOTAL
Scored be	ests con	ne from CURRENT qualify	ing season	1				
1500m	37	Mason NORMAN	SR	3:43.76c (3:48.93A)	3/29/25	0.35	0.04	0.39
SP	16	Cameron BURKETT	JR	18.52mA 60-91/4	3/29/25	5	0.57	5.57

WYOMING TFRI Team Total

Dartmouth Ivv League

			,							
	Event	NQR	Athlete	Yr	Season	Qual. Best	Date	Pl. Pts.	Bonus	TOTAL
9	Scored bests come from CURRENT qualifying season									
	100m	37	Bryce THOMAS	SO	10.33	(0.8)	3/29/25	0.35	0.21	0.56
•	400m	22	Liam MURRAY	JR	46.56		3/29/25	2	0.39	2.39
	800m	47	J'Voughnn BLAKE	JR	1:49.60		3/29/25	0.075	0.12	0.19
)	5000m	25	Albert VELIKONJA	JR	13:48.62		3/29/25	0.95	0.32	1.27
	4x400	27	Bryce Thomas, Liam Murray, Mason Childers, Winston Morgan		3:08.89		3/29/25	0.85	0.15	1.00
•	SP	40	Max KLEIN	JR	17.89m	58-81/2	3/29/25	0.25	0.00	0.25

Columbia

Ivy League LW:

DARTMOUTH TFRI Team Total

COLUMBIA TFRI Team Total

Event	NQR	Athlete	Yr	Season Qual. Best	Date	Pl. Pts.	Bonus	TOTAL
Scored bests come from CURRENT qualifying season								
1500m	16	Matt GATUNE	JR	3:40.34	3/29/25	5	0.61	5.61

Mount St. Mary's

Metro Atlantic LW: Event NOR Pl. Pts. Bonus TOTAL Yr Season Qual. Best

Scored be	sts con	ne from CURRENT qualifyin	g seasor	1					
.IAV	16	Brandon FAI CONER	FR	69.02m	226-6	3/22/25	5	0.60	5.6

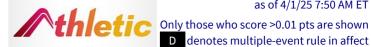
MOUNT ST. MARY'S TFRI Team Total 5.60

Furman 136

Event	NQR	Athlete	Yr	Season Qual. Best	Date	Pl. Pts.	Bonus	TOTAL
Scored be	sts cor	ne from CURRENT qualifying s	easo	n				
▶ 1500m	17	Matthew SMITH	so	3:40.54	3/29/25	4.5	0.57	5.07
10,000m	44	Luke TAYLOR	JR	28:53.36	3/29/25	0.15	0.00	0.15
				FURMAN TFRI 1	Team Tot	al		5.22



National TFRI Team Summary



as of 4/1/25 7:50 AM ET

LW:

LW:

denotes multiple-event rule in affect

MEN - 2025 Checkpoint #1, April 1

LW:

137	La Salle
1 31	Atlantic 10

Atlantic 10

Event NQ	R Athlete	Yr	Season Qual. Best	Date	Pl. Pts. Bonus	TOTAL
Scored bests	come from CURRENT qualify	ing seasor	n			
▶ 10,000m 17	MacCallum (Mac) ROWE	SR	28:21.64	3/29/25	4.5 0.62	5.12
			LA SALLE TFRI	Team Tot	al :	5.12
400	Southern					

T38

SWAC LW:

Event	NQR	Athlete	Yr	Season	<u>ı Qual. Best</u>	Date	Pl. Pts. E	3onus	TOTAL
Scored b	ests com	e from CURRENT qualifyi	ng season	1					
▶ 110H	45	Christion WASHINGTON	SO	14.01w	(2.9)	3/29/25	0.125	0.00	0.13
HJ	17	Roman SMITH	JR	2.13m	6-11¾	11/22/24	4.5	0.44	4.94
			sc	UTHE	RN TFRI	Team Tota	ıl	ļ	5.07

139 Southern Miss

Sun Belt LW:

Event	NQR	Atniete	Yr	Seasor	n Qual. Best	Date	Pl. Pts.	Bonus	IOIAL
Scored b	ests com	e from CURRENT quali	fying seaso	n					
▶ 400H	39	Javel FULLERTON	JR	51.95		3/29/25	0.275	0.07	0.35
HJ	48	Tyler NICHOLS	SO	2.08m	6-9¾	3/22/25	0.05	0.00	0.05
HJ	48	Maxiumus LITTLETON	SO	2.08m	6-9¾	3/29/25	0.05	0.00	0.05
LJ	37	Tyler NICHOLS	SO	7.43mw	24-4½ (2.1)	3/29/25	0.35	0.00	0.35
▶ SP	19	Piers CAMERON	JR	18.45m	60-61/2	3/29/25	3.5	0.47	3.97
DISC	45	Conner MOZEE	SO	54.74m	179-7	3/29/25	0.125	0.00	0.13
			SOUTH	ERN M	ISS TFRI 1	eam Tot	al	4	4.90

Tulane 140

American LW:

Event	NQR	Athlete	Yr	Season Qual. Best	Date	Pl. Pts.	Bonus	TOTAL
Scored be	sts con	ne from CURRENT qualifying se	asor	n				
▶ 800m	26	Zander DUNBAR	JR	1:49.02	3/29/25	0.9	0.39	1.29
▶ 5000m	29	Silas KIPTANUI	SO	13:49.44	3/29/25	0.75	0.29	1.04
▶ 5000m	42	Illia KUNIN	SR	13:56.51	3/29/25	0.2	0.00	0.20
10,000m	25	Bernard CHERUIYOT	FR	28:31.83	3/29/25	0.95	0.29	1.24
10,000m	26	Jack JENNINGS	SR	28:35.10	3/29/25	0.9	0.18	1.08
				TULANE TFRI 1	eam Tot	al		4.85

Eastern Michigan 141

Mid-American

LW:

Event	NQR	Athlete	Yr	Season Qual. Best	Date	Pl. Pts.	Bonus	TOTAL
Scored b	ests com	e from CURRENT qualifying se	aso	n				
▶ 400m	39	Bamidele AJAYI	SO	46.85	3/29/25	0.275	0.16	0.44
▶ 400H	20	Gabriel SINGH	SR	51.35	3/29/25	3	0.49	3.49
▶ 800m	55	Carson MCCOY	JR	1:49.90	3/29/25	0	0.03	0.03
▶ 1500m	33	Kian WILES	SO	3:43.43	3/29/25	0.55	0.10	0.65
4x400	41	Tajay Roberts, Gabriel Singh, Olawole Olanrewaju, Bamidele Ajayi		3:10.21	3/29/25	0.225	0.00	0.23

EASTERN MICHIGAN TFRI Team Total	4.82

Gardner-Webb

Big South LW:

Event	NQR	Athlete	Yr	Season	Qual. Best	Date	Pl. Pts.	Bonus	TOTAL
Scored b	ests con	ne from CURRENT qualifying se	asor	1					
SP	38	Quentin PETERSON	JR	17.94m	58-101/4	3/15/25	0.3	0.00	0.30
JAV	18	Calvin FERNANDEZ	SR	68.48m	224-8	3/22/25	4	0.48	4.48
		GAR	RDN	ER-WE	BB TFRI 1	eam Tota	al		4.78

UTRGV 143

Southland

Event	NQR	Athlete	Yr	Seasor	Qual. Best	Date	Pl. Pts.	Bonus	TOTAL
Scored be	ests con	ne from CURRENT qualifying se	asor	1					
200m	48	Jamari HARTS	JR	20.95	(0.9)	3/22/25	0.05	0.11	0.16
400m	36	Jamari HARTS	JR	46.81		3/22/25	0.4	0.20	0.60
400m	51	Alejandro ARELLANO	JR	46.99		3/29/25	0	0.06	0.06
TJ	19	Aaron COOPER	JR	15.48m	50-9½ (0.0)	3/22/25	3.5	0.37	3.87
				UTR	GV TFRI 1	eam Tota	al		4.68

144 Campbell

Event	NQR	Athlete	Yr	Season Qual. Best	Date	Pl. Pts.	Bonus	TOTAL
Scored by	ests con	ne from CHDDENT qualifying se	acon					

			,						
200m	18	Mehki DUPREE	FR 20	0.76	(1.6)	3/29/25	4	0.47	4.47

CAMPBELL TFRI Team Total 4.47



National TFRI Team Summary



as of 4/1/25 7:50 AM ET

14	ŀ	Sacramento S							
		Big Sky						LV	V:
Event	NQR	Athlete	Yr S	Season	Qual. Best	Date	Pl. Pts.	Bonus	TOTAL
Scored b	ests cor	ne from CURRENT qualifying s	eason						
HJ	20	Miles GRANT	SR 2.1	L2m	6-11½	3/22/25	3	0.30	3.30
TJ	28	Kellan QUINLEY	JR 15.	.36m	50-4¾ (0.0)	3/22/25	0.8	0.17	0.97
		SACRAI	MENTO	STA	TE TFRI T	eam Tot	al		4.27
14	16	Montana							
		Big Sky						LV	V:
Event	NQR	Athlete	Yr S	Season	Qual. Best	Date	Pl. Pts.	Bonus	TOTAL
cored b	ests cor	ne from CURRENT qualifying s	eason						
JAV	19	Matthew HOCKETT	SR 68.	.02m	223-2	3/29/25	3.5	0.37	3.87
			MO		NA TEDIT	eam Tot	al		3.87
14	17	Northeastern		ONTA	NA IFRI I	eum ro	\ \	V	
14	17	Northeastern CAA		ONTA	NA IFRI I	eum rot	,	LW:	81
14	. 7		1		Qual. Best	Date	Pl. Pts.	LW:	81
Event	NQR	CAA	Yr S				,	LW:	81
Event Scored b	NQR	CAA Athlete	Yr S	<u>Season</u>			,	LW:	8 1
Event Scored be	NQR ests cor	Athlete ne from CURRENT qualifying s	Yr S eason	Season	Qual. Best	Date	Pl. Pts.	LW:	81 66 TOTAL
Event Scored be	NQR ests cor 20	Athlete me from CURRENT qualifying s Ethan EXILHOMME Tristen Howard, Brunner Williams, Noah Sweeney, Ethan Exilhomme	Yr S eason SR 13. 40.	.81 .33	<u>Qual. Best</u> (0.5)	Date 3/29/25 3/22/25	Pl. Pts. 3 0.05	LW: Bonus 0.39 0.00	81
Event Scored be	NQR ests cor 20	Athlete me from CURRENT qualifying s Ethan EXILHOMME Tristen Howard, Brunner Williams, Noah Sweeney, Ethan Exilhomme	Yr S eason SR 13. 40.	.81 .33	Qual. Best	Date 3/29/25 3/22/25	Pl. Pts. 3 0.05	LW: Bonus 0.39 0.00	81 707AL 3.39 0.05
Event Scored be 110H 4x100	NOR ests cor 20 48	Athlete me from CURRENT qualifying s Ethan EXILHOMME Tristen Howard, Brunner Williams, Noah Sweeney, Ethan Exilhomme NO	yr season SR 13. 40.	.81 .33	<u>Qual. Best</u> (0.5)	Date 3/29/25 3/22/25	Pl. Pts. 3 0.05	LW: Bonus 0.39 0.00	81 707AL 3.39 0.05
Event Scored be	NOR ests cor 20 48	Athlete me from CURRENT qualifying s Ethan EXILHOMME Tristen Howard, Brunner Williams, Noah Sweeney, Ethan Exilhomme NO West Georgia	yr season SR 13. 40.	.81 .33	<u>Qual. Best</u> (0.5)	Date 3/29/25 3/22/25	Pl. Pts. 3 0.05	LW: <u>Bonus</u> 0.39 0.00	81 3.39 0.09
Event Scored be 110H 4x100	NOR ests cor 20 48	Athlete me from CURRENT qualifying s Ethan EXILHOMME Tristen Howard, Brunner Williams, Noah Sweeney, Ethan Exilhomme NO	yr season SR 13. 40.	.81 .33	<u>Qual. Best</u> (0.5)	Date 3/29/25 3/22/25	Pl. Pts. 3 0.05	LW: Bonus 0.39 0.00	81 707AL 3.39 0.05
Event Scored be > 110H > 4x100	NOR ests cor 20 48	Athlete me from CURRENT qualifying s Ethan EXILHOMME Tristen Howard, Brunner Williams, Noah Sweeney, Ethan Exilhomme NO West Georgia	Yr Season SR 13.	.81 .33	<u>Qual. Best</u> (0.5)	Date 3/29/25 3/22/25	Pl. Pts. 3 0.05	LW: <u>Bonus</u> 0.39 0.00	81 707AL 3.39 0.09
Event 110H 110H 4x100	NOR ests cor 20 48	Athlete me from CURRENT qualifying s Ethan EXILHOMME Tristen Howard, Brunner Williams, Noah Sweeney, Ethan Exilhomme NO West Georgia ASUN	Yr Season SR 13. 40.	.81 .33	Qual. Best (0.5) RN TFRI T	Date 3/29/25 3/22/25 Seam Tot	91. Pts. 3 0.05	LW: Bonus 0.39 0.00	81 707AL 3.39 0.09
Event 110H 110H 2 4x100	NOR ests cor 20 48	Athlete me from CURRENT qualifying s Ethan EXILHOMME Tristen Howard, Brunner Williams, Noah Sweeney, Ethan Exilhomme NO West Georgia ASUN Athlete	Yr Season SR 13. 40.	.81 .33 ASTEL	Qual. Best (0.5) RN TFRI T	Date 3/29/25 3/22/25 Seam Tot	91. Pts. 3 0.05	LW: Bonus 0.39 0.00	81 707AL 3.39 0.09
Event Scored be 110H 4x100	NOR ests cor 20 48 NOR ests cor	Athlete me from CURRENT qualifying s Ethan EXILHOMME Tristen Howard, Brunner Williams, Noah Sweeney, Ethan Exilhomme NO West Georgia ASUN Athlete me from CURRENT qualifying s	Yr S eason SR 13. 40.	.81 .33 .3STEL	Qual. Best (0.5) RN TFRI T	Date 3/29/25 3/22/25 seam Total	Pl. Pts. 3 0.05	LW: Bonus 0.39 0.00	81 3.39 0.09

14	9	Nebraska Big Ten						LW:	136 13
Event	NQR	Athlete	Yr	Seasoi	n Qual. Best	Date	Pl. Pts.	Bonus	TOTAL
	ests co	me from CURRENT qualifying s							
HJ	20	Desire TONYE-NYEMECK		2.12m	6-11½	3/28/25	3	0.30	3.30
			N	EBRAS	KA TFRI T	eam Tot	al		3.30
15	0	UNC-Wilming	gto	n					
		CAA						LW	! :
Event	NQR	Athlete	Yr	Seasoi	n Qual. Best	Date	Pl. Pts.	Bonus	TOTAL
Scored be	ests co	me from CURRENT qualifying s	eason	1					
▶ 110H	23	JT ALLEN		13.84	(1.3)	3/8/25	1.5	0.32	1.82
JAV	32	Miles HIGGINS		65.52m	215-0	3/8/25	0.6	0.00	0.60
DEC	33	Ryan HUNT		5,766		3/22/25	0.55	0.00	0.55
	39	Ivan POAG	JR	5,042		3/22/25	0.275	0.00	0.28
15	1	McNeese Stat		MINGT	ON TFRI T	eam Tot	al	3	3.24
15		McNeese State	te					LW	! :
15 Event	NQR	McNeese Stat	te Yr	Seasoi	n Qual. Best	eam Tot Date	Pl. Pts.	LW	! :
15 Event Scored be	NQR	McNeese States	yr eason	Seasoi				LW	: TOTAL
Event Scored be	NQR ests co	McNeese States Southland Athlete me from CURRENT qualifying s	yr eason SR	Seasoi		Date	Pl. Pts.	LW Bonus :	: TOTAL 0.08
25 Event Scored be 400H 4x100	NQR ests co	McNeese State Southland Athlete me from CURRENT qualifying s Jaden POWELL Kalen Beavers, Koen Beavers,	yr eason SR	Season 1 52.14 40.05		Date 3/29/25	<i>Pl. Pts.</i> 0.075	LW Bonus 1	0.08 0.45
### 15 Event Scored be 400H 4x100 TJ	NQR ests co 47 35	McNeese States Southland Athlete me from CURRENT qualifying s Jaden POWELL Kalen Beavers, Koen Beavers, Jaden Powell, Amari Godette Amire LEDET Marcus FRANCIS	yr eason SR	Season 52.14 40.05 15.20m 18.30m	49-10½ (1.7) 60-½	Date 3/29/25 3/22/25 3/15/25 3/29/25	0.075 0.45 0.225	LW 8000 0.00 0.00	0.08 0.45
15 Event	NQR ests co 47 35	McNeese States Southland Athlete me from CURRENT qualifying s Jaden POWELL Kalen Beavers, Koen Beavers, Jaden Powell, Amari Godette Amire LEDET Marcus FRANCIS	yr eason SR	Season 52.14 40.05 15.20m 18.30m	n Qual. Best 49-10½ (1.7)	Date 3/29/25 3/22/25 3/15/25 3/29/25	0.075 0.45 0.225	LW 0.00 0.00 0.00 0.00	0.08 0.45
Event Scored be 400H 4x100 TJ SP	NQR ests co 47 35 41 22	McNeese States Southland Athlete me from CURRENT qualifying s Jaden POWELL Kalen Beavers, Koen Beavers, Jaden Powell, Amari Godette Amire LEDET Marcus FRANCIS	Yr eason SR SO SR	Season 52.14 40.05 15.20m 18.30m SE STA	49-10½ (1.7) 60-½	Date 3/29/25 3/22/25 3/15/25 3/29/25	0.075 0.45 0.225	0.00 0.00 0.00 0.27	0.08 0.45 0.23 2.27
### 15 Event Scored be 400H 4x100 TJ	NQR ests co 47 35 41 22	McNeese State Southland Athlete me from CURRENT qualifying st Jaden POWELL Kalen Beavers, Koen Beavers, Jaden Powell, Amari Godette Amire LEDET Marcus FRANCIS	Yr eason SR SO SR	Season 52.14 40.05 15.20m 18.30m SE STA	49-10½ (1.7) 60-½	Date 3/29/25 3/22/25 3/15/25 3/29/25	0.075 0.45 0.225	0.00 0.00 0.00 0.27	0.08 0.45 0.23 2.27 3.02
Event Scored be 400H 4x100 TJ SP	NQR ests con 47 35 41 22	McNeese State Southland Athlete me from CURRENT qualifying s Jaden POWELL Kalen Beavers, Koen Beavers, Jaden Powell, Amari Godette Amire LEDET Marcus FRANCIS Northern Ariz Big Sky Athlete	yr yr season SR SO SR SO SR Yr Yr	Season 52.14 40.05 15.20m 18.30m SE ST/2	49-10½ (1.7) 60-½	Date 3/29/25 3/22/25 3/15/25 3/29/25	0.075 0.45 0.225	0.00 0.00 0.00 0.27	0.08 0.45 0.23 2.27 3.02
Event Scored be 400H 4x100 TJ SP Event Scored be	NQR ests co. 47 35 41 22 NQR ests co.	McNeese State Southland Athlete me from CURRENT qualifying s Jaden POWELL Kalen Beavers, Koen Beavers, Jaden Powell, Amari Godette Amire LEDET Marcus FRANCIS Northern Ariz Big Sky Athlete me from CURRENT qualifying s	so so sr	Season 52.14 40.05 15.20m 18.30m SE STA	49-10½ (1.7) 60-½	Date 3/29/25 3/22/25 3/15/25 3/29/25 eam Tot	0.075 0.45 0.225 2	0.00 0.00 0.00 0.27	0.08 0.45 0.23 2.27 3.02
Event Scored be 400H 4x100 TJ SP Event Scored be 400H	NQR ests co 47 35 41 22 NOR ests co 29	McNeese State Southland Athlete me from CURRENT qualifying s Jaden POWELL Kalen Beavers, Koen Beavers, Jaden Powell, Amari Godette Amire LEDET Marcus FRANCIS Northern Ariz Big Sky Athlete me from CURRENT qualifying s Josiah JOHNSON	so sr so sr	Season 52.14 40.05 15.20m 18.30m SE STA	49-10½ (1.7) 60-½	Date 3/29/25 3/22/25 3/15/25 3/29/25 eam Tot Date 3/22/25	0.075 0.45 0.225 2 cal	0.00 0.00 0.00 0.27 1 LW:	0.08 0.45 0.23 2.27 3.02
Event Scored be 400H 4x100 TJ SP Event Scored be 400H Steeple	NQR ests co 47 35 41 22 NOR ests co 29 39	McNeese State Southland Athlete me from CURRENT qualifying s Jaden POWELL Kalen Beavers, Koen Beavers, Jaden Powell, Amari Godette Amire LEDET Marcus FRANCIS Northern Ariz Big Sky Athlete me from CURRENT qualifying s Josiah JOHNSON Jeret GILLINGHAM	so sr so sr	Season 52.14 40.05 15.20m 18.30m SE STA 51.70 8:59.81	49-10½ (1.7) 60-½ ATE TFRI T	Date 3/29/25 3/22/25 3/15/25 3/29/25 eam Tot Date 3/22/25 3/22/25	0.075 0.45 0.225 2 cal	0.00 0.00 0.00 0.27 1 LW: Bonus 0.24 0.00	0.08 0.45 0.23 2.27 3.02 23 707AL 0.99 0.28
Event Scored be 400H 4x100 TJ SP Event Scored be 400H Steeple DISC	NQR ests co 47 35 41 22 NQR ests co 29 39 38	McNeese State Southland Athlete me from CURRENT qualifying s Jaden POWELL Kalen Beavers, Koen Beavers, Jaden Powell, Amari Godette Amire LEDET Marcus FRANCIS Northern Ariz Big Sky Athlete me from CURRENT qualifying s Josiah JOHNSON Jeret GILLINGHAM Desmond LOTT	so sr score free soon free sr	Season 52.14 40.05 15.20m 18.30m SE STA 51.70 8:59.81 55.56m	49-10½ (1.7) 60-½ ATE TFRI T	Date 3/29/25 3/22/25 3/15/25 3/29/25 eam Tot Date 3/22/25 3/22/25 3/22/25 3/22/25	0.075 0.45 0.225 2 cal	0.00 0.00 0.00 0.27 LW: Bonus 1	0.08 0.45 0.23 2.27 3.02 23 707AL 0.99 0.28
Event Scored be 400H 4x100 TJ SP Event Scored be	NQR ests co 47 35 41 22 NOR ests co 29 39	McNeese State Southland Athlete me from CURRENT qualifying s Jaden POWELL Kalen Beavers, Koen Beavers, Jaden Powell, Amari Godette Amire LEDET Marcus FRANCIS Northern Ariz Big Sky Athlete me from CURRENT qualifying s Josiah JOHNSON Jeret GILLINGHAM	so sr sr season FR sr	Season 52.14 40.05 15.20m 18.30m SE STA 51.70 8:59.81	49-10½ (1.7) 60-½ ATE TFRI T In Qual. Best	Date 3/29/25 3/22/25 3/15/25 3/29/25 eam Tot Date 3/22/25 3/22/25	0.075 0.45 0.225 2 cal	0.00 0.00 0.00 0.27 1 LW: Bonus 0.24 0.00	0.08 0.45 0.23 2.27 3.02 23 707AL 0.99 0.28



National TFRI Team Summary



as of 4/1/25 7:50 AM ET

15	3	Marshall Sun Belt			LW:	15	7	Boston College	ge			LW	V:
Event			Yr Season Qual. Best	Date	Pl. Pts. Bonus TOTAL	Event	NQR		Yr Season Qual. Best	Date	Pl. Pts.	Bonus	тота
ored be	ests co	me from CURRENT qualifying	•			Scored b	ests co	me from CURRENT qualifying s	eason				
J	21	Addison PAINTER	SR 7.55mw 24-91/4 (2.7)	3/22/25	2.5 0.36 2.86	1500m	23	Patrick MULRYAN	SO 3:41.47	3/29/25	1.5		
			MARSHALL TFRI	Team To	tal 2.86	10,000m	39	Will PURNELL	SR 28:48.35	3/29/25	0.275	0.00	0.2
15	4	Buffalo				4.5	. 0	Northwester	n State	Team To	tal		2.19 9
	_	Mid-American			LW:	15	8		II State			•	J
vent	NQR	Athlete	Yr Season Qual. Best	Date	Pl. Pts. Bonus TOTAL			Southland				LW:	. 66
ored be	ests co	me from CURRENT qualifying	season			Event	NQR	Athlete	Yr Season Qual. Best	Date	Pl. Pts.	Bonus	TOTA
teeple	49	Luke STOEFFLER	SO 9:02.16	3/29/25	0.025 0.00 0.03	Scored b	ests co	me from CURRENT qualifying s	eason				
EC	21	Kevin GABALSKI	SR 6,697	3/29/25	2.5 0.30 2.80	▶ 100m	53	Tavis WILSON	SR 10.37w (2.4)	3/29/25	0	0.08	0.
			BUFFALO TFRI	Team To	tal 2.82	▶ 400m	45	Galen LOYD	SR 46.94	3/22/25	0.125	0.09	0.
15	5	Binghamton	1			• 4x100	37	Tajae Francis, Mikkel Johansson, Elijah Rowe, Tavis Wilson	40.12	3/22/25	0.35		0.3
10	J	America East			LW:	▶ 4x400	50	Vincente Graiani, Kason Jones, William Achee, Galen Loyd	3:11.02	3/29/25	0.01	0.00	0.0
vent	NQR	Athlete	Yr Season Qual. Best	Date	Pl. Pts. Bonus TOTAL	HJ	25	Randy KELLY	JR 2.11m 6-11	3/29/25	0.95	0.16	1,:
ored be	ests co	me from CURRENT qualifying	gseason			LJ	40	Elijah ROWE	JR 7.41m 24-3¾ (2.0)	3/29/25	0.25	0.00	0.2
Т	21	Brian LUCIANO	SR 65.06m 213-6	3/29/25	2.5 0.19 2.69			NORTHWE	STERN STATE TFRI	Team Tot	tal		2.02
15	6	Youngstown Horizon	State	eam To	2.69 LW:	15		UTEP Conference USA				LW	
						Event	NQR	Athlete me from CURRENT qualifying s	Yr Season Qual. Best	Date	Pl. Pts.	Bonus	TOTA
	NQR	Athlete me from CURRENT qualifying	Yr Season Qual. Best	Date	Pl. Pts. Bonus TOTAL	110H	22 ests	Amir WILLIAMS	SO 13.89 (0.5)	3/29/25	0.6	0.20	0.8
000m	23	Hunter CHRISTOPHER	SR 13:47.10	3/29/25	1.5 0.38 1.88	HJ	25	Jakub BELIK	SR 2.11m 6-11	3/29/25			
000m	36	Ryan MEADOWS	SR 13:53.64	3/29/25	0.4 0.11 0.51	7 113	2.5	SURAD DELIN	UTEP TFRI				
		•	GSTOWN STATE TFRI						UTEP IFRI	reum 10	.ul		1.9



National TFRI Team Summary



as of 4/1/25 7:50 AM ET Only those who score >0.01 pts are shown denotes multiple-event rule in affect

LW:

LW:

1.46

LW:

MEN - 2025 Checkpoint #1, April 1

160	Illinois State
- 00	Miccouri Valley

Missouri Valley LW:

Event	NQR	Athlete	Yr	Season Qual. Best	Date	Pl. Pts.	Bonus	TOTAL
Scored b	ests com	e from CURRENT qualifying se	asor	1				
▶ 4x400	35	Jake Welch, Zach Paul, Enyinnaya Nwagwu, Cade Ward		3:09.56	3/29/25	0.45	0.00	0.45
DISC	39	Garrett TAYLOR	SO	55.21m 181-2	3/29/25	0.275	0.00	0.28
DEC	24	Ryan SCHAEFER	SO	6,607	3/29/25	1	0.13	1.13

ILLINOIS STATE TFRI Team Total 1.85

Bradley 161

Missouri Valley LW:

Event	NQR	Athlete	Yr	Season Qual. Best	Date	Pl. Pts.	Bonus	TOTAL
Scored be	ests con	ne from CURRENT qualifying se	asoı	1				
▶ 800m	25	Jaxson COPELIN	SO	1:48.99	3/28/25	0.95	0.41	1.36
▶ 800m	39	Jack CRULL	SR	1:49.38	3/28/25	0.275	0.19	0.46
				BRADLEY TFRI T	eam Tot	al		1.83

UC Riverside 162

Big West LW:

Event	NQR	Athlete	Yr	Seasor	ı Qual. Best	Date	Pl. Pts. E	Bonus	TOTAL
Scored I	bests com	e from CURRENT quali	ifying seasor	1					
▶ LJ	33	Aaron FRUGE	SO	7.46m	24-5¾ (0.0)	3/29/25	0.55	0.02	0.57
▶ TJ	26	Kyan THOMAS	JR	15.40m	50-61/4 (0.8)	3/22/25	0.9	0.24	1.14
			UC R	IVERSI	DE TFRI 1	eam Tot	al	1	.71

Houston Christian 163

Southland LW:

Event	NQR	Athlete	Yr	Season Qual. Best	Date	Pl. Pts.	Bonus	TOTAL
Scored b	ests con	ne from CURRENT qualifying se	asoı	1				
▶ 400H	38	Denzel HINDS	SR	51.93	3/29/25	0.3	0.09	0.39
▶ TJ	24	Dadrian CALHOUN	SO	15.41m 50-6¾ (0.4)	3/29/25	1	0.26	1.26
		HOUSTO	N C	HRISTIAN TFRI 1	eam Tota	al		1.65

Charleston Southern

Big South

Event	NQR	Athlete	Yr	Season	Qual. Best	Date	Pl. Pts.	Bonus	TOTAL
Scored be	ests con	ne from CURRENT qualifying se	asoı	1					
▶ 10,000m	29	Jaden KINGSLEY	SR	28:40.56		3/29/25	0.75	0.09	0.84
▶ SP	41	Michael CALHOUN	SR	17.88m	58-8	3/22/25	0.225	0.00	0.23
JAV	36	Aaron PIERCE	SR	65.04m	213-5	3/22/25	0.4	0.00	0.40
		CHARLESTOI	V S	OUTHE	RN TFRI 1	eam Tota	al		1.46

165 Coastal Carolina

Sun Belt

Event	NQR	Athlete	Yr	Season Qual. Best	Date	Pl. Pts.	Bonus	TOTAL
Scored b	ests com	ne from CURRENT qualifying se	asoı	1				
▶ 800m	50	Trey KRAIMER	SR	1:49.69	3/29/25	0.01	0.09	0.10
▶ 4x400	33	Jordan Reece, Isaiah Thomas, Robert Johnson, Garrett Wilkins		3:09.42	3/29/25	0.55	0.01	0.56
DEC	28	Josh ROBERTS	SO	6,159	3/22/25	0.8	0.00	0.80

Central Arkansas 166

LW:

COASTAL CAROLINA TFRI Team Total

Event	NQR	Athlete	Yr	Season Qual. Best	Date	Pl. Pts.	Bonus	TOTAL
Scored be	ests com	e from CURRENT qualifying s	eason					
Steeple	28	Pete JOHNSON	SR	8:54.11	3/29/25	0.8	0.24	1.04
▶ HT	37	Jaden SCHNEEBERGER	SR	63.58m 208-7	3/29/25	0.35	0.00	0.35
		CENTE	2ΔΙ ΔΙ	RKANSAS TERI 1	Team Tot	al		39

Indiana State 167

Missouri Valley

Event	NQR	Athlete	Yr	Seasor	Qual. Best	Date	Pl. Pts.	Bonus	TOTAL
Scored b	ests com	e from CURRENT qualifying se	asoı	1					
▶ 200m	49	Casey HOOD, JR	SO	20.96w	(3.0)	3/29/25	0.025	0.09	0.12
SP ■	31	Wyatt PUFF	SR	18.07m	59-31/2	3/29/25	0.65	0.00	0.65
DISC	32	Noah BOLT	SR	56.00m	183-9	3/29/25	0.6	0.00	0.60
		IN	DIA	NA STA	TE TFRI 1	eam Tot	al		1.37



National TFRI Team Summary



as of 4/1/25 7:50 AM ET Only those who score >0.01 pts are shown denotes multiple-event rule in affect

3/29/25

3/29/25

PROVIDENCE TFRI Team Total

0.9 0.31

0.01 0.00

1.21

0.01

1.22

LW:

LW:

MEN - 2025 Checkpoint #1, April 1

Steeple

▶ 5000m

1.31

26

10	J	Miami (Ohio) Mid-American						LV	V:
Event	NQR	Athlete	Yr	Seaso	n Qual. Best	Date	Pl. Pts.	Bonus	TOTAL
Scored b	ests co	ome from CURRENT qualifying se	aso	n					
Steeple	24	Conall MCGINNESS	SR	8:52.43		3/29/25	1	0.36	1.36
			MIA	мі (он	IO) TFRI 1	Team Tot	al		1.36
16	20	UC San Diego							
TO	J	Big West						LV	۸/۰
		5							
Event Scored by	NQR	Athlete ome from CURRENT qualifying se	Yr		n Qual. Best	Date	Pl. Pts.	Bonus	TOTAL
200m	54	Anthony FLOWERS		20.99	(1.7)	3/8/25	0	0.05	0.05
4x100	47	Brycen Tablit, Anthony Flowers,	30	40.32	(1.7)	3/22/25	0.075	0.00	0.08
		Kian Maher, Brandon Orlow				-, , -			
HJ	25	Miles BENNETT	SR	2.11m	6-11	3/8/25	0.95	0.16	1.11
DISC	47	Zachary LEWIS		54.66m	179-4	3/22/25	0.075	0.00	0.08
JAV	49	Kyle WOOD	FR	63.63m	208-9	3/8/25	0.025	0.00	0.03
		ι	IC S	AN DIE	GO TFRI T	Team Tot	:al		1.33
		5					•		
17	'n	Portland					,	V .	114
	U	Independent						LW	: 56
Event	NOR	-	Yr	Sagso	n Qual. Best	Date	Pl. Pts.	Ronus	TOTAL
		ome from CURRENT qualifying se			T Quul. Dest	Dute	11.113.	Donas	TOTAL
800m	37	Mark MILNER	JR	1:49.36		3/22/25	0.35	0.20	0.55
1500m	31	Jonas GERTSEN	SR	3:43.27		3/8/25	0.65	0.12	0.77
			P	ORTLA	ND TFRI	Team Tot	al		1.32
17	1	Loyola-Chica	90						
T /	T	Atlantic 10	9						Α./
								LV	
Event	NQR		Yr		n Qual. Best	Date	Pl. Pts.	Bonus	TOTAL
		ome from CURRENT qualifying se							
1500m	25	Samuel FIELD	SR	3:41.82		3/29/25	0.95	0.36	1.31

LOYOLA-CHICAGO TFRI Team Total

172 Appalachian State

		Sun Belt						LV	V:
Event	NQR	Athlete	Yr	Seaso	n Qual. Best	Date	Pl. Pts.	Bonus	TOTAL
Scored b	ests cor	ne from CURRENT qualifying se	asor	1					
PV	31	Matthew GRAY	SO	5.20m	17-¾	3/15/25	0.65	0.00	0.65
▶ PV	31	Patrick FREEMAN	SR	5.20m	17-¾	3/15/25	0.65	0.00	0.65
		APPALA	CHI	AN STA	ATE TFRI 1	eam Tota	al		1.30
17	'3	Providence							
		Big East						LV	V:
Event	NQR	Athlete	Yr	Seaso	n Qual. Best	Date	Pl. Pts.	Bonus	TOTAL
Scored b	ests cor	ne from CURRENT qualifying se	asor	1					

SR 8:53.05

FR 13:57.99

Idaho State Big Sky

Patrick THYGESEN

Cormac DIXON

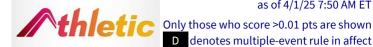
			IDA	HO STATE TEDI 1	Toam Tota	. <i>I</i>		1 20
DEC	38	Adam JONES	JR	5,144	3/21/25	0.3	0.00	0.30
DEC	26	Tom STOELKEN	FR	6,508	3/21/25	0.9	0.00	0.90
Scored b	ests con	ne from CURRENT qualifying se	asor	1				
Event	NQR	Athlete	Yr	Season Qual. Best	Date	Pl. Pts.	Bonus	TOTAL

Maryland **175**

Event	NQR	Athlete	Yr	Season Qual. Best	Date	Pl. Pts.	Bonus	TOTAL
Scored b	ests con	ne from CURRENT qualifying so	easo	n				
▶ 400H	28	Isaiah CHAPMAN	SR	51.64	3/22/25	0.8	0.29	1.09
4x100	46	Joshua Goffe, Tanner Leach, Roman Spikes, Mykel Morman		40.30	3/29/25	0.1	0.00	0.10
			Μ	ARYLAND TERI	eam Tot	al		1.19



National TFRI Team Summary



as of 4/1/25 7:50 AM ET denotes multiple-event rule in affect

LW:

1.05

LW:

MEN - 2025 Checkpoint #1, April 1

Davidson 176 **Atlantic 10** LW: Season Oual, Best Pl. Pts. Bonus TOTAL Scored bests come from CURRENT qualifying season ▶ 110H Jayden SMITH SR 13.87 (0.4) 3/29/25 0.85 0.25 **1.10 DAVIDSON TFRI Team Total** 1.10 Florida A&M **SWAC** LW: Yr Season Qual. Best Pl. Pts. Bonus TOTAL Athlete Date Scored bests come from CURRENT qualifying season ▶ 400H Norman MUKWADA SR 52.15 3/28/25 0.05 0.00 HJ Paul ROWDEN JR 2.10m 6-103/4 3/28/25 0.5 0.02 **▶** HJ Randell POMPEY 3/28/25 0.5 0.02 34 FR 2.10m 6-103/4 0.52 FLORIDA A&M TFRI Team Total 1.08 Milwaukee Horizon LW:

Event	NQR	Athlete	Yr	Season	Qual. Best	Date	Pl. Pts.	Bonus	TOTAL
Scored b	ests con	ne from CURRENT qualifying se	asoı	n					
LJ	40	Anthony CAMPBELL	SR	7.41m	24-3¾ (-0.2)	3/29/25	0.25	0.00	0.25
LJ	40	Anthony BUFORD	FR	7.41mw	24-3¾ (2.2)	3/29/25	0.25	0.00	0.25
▶ TJ	34	Divine ANIAMAKA	SO	15.30m	50-2½ (0.7)	3/29/25	0.5	0.07	0.57
			МІ	ΙΜΔΙΙΚ	FF TERIT	eam Tota	al		1 07

179 UNC Asheville

Big South LW:

Event	NQR	Athlete	Yr	Season	Qual. Best	Date	Pl. Pts.	Bonus	TOTAL
Scored be	ests con	ne from CURRENT qualifying se	aso	n					
▶ 200m	36	DaMarr HARVEY	SR	20.88	(1.2)	3/22/25	0.4	0.21	0.61
Steeple	35	Jan MALEK	JR	8:58.03		3/29/25	0.45	0.00	0.45
		UN	IC A	SHEVIL	LE TFRI T	eam Tot	al		1.06

Louisiana Tech Conference USA

Event	NQR	Athlete	Yr	Seasor	n Qual. Best	Date	Pl. Pts.	Bonus	TOTAL
Scored b	ests con	ne from CURRENT qualifying	g seasor	1					
200m	30	Abdulraof RASHID	JR	20.86w	(3.2)	3/22/25	0.7	0.24	0.94
▶ 200m	56	Frank BRADLEY-REED	JR	21.00w	(2.4)	3/22/25	0	0.03	0.03
JAV	47	Zachary DRAKE	FR	63.75m	209-2	3/22/25	0.075	0.00	0.08

Texas A&M-Corpus Christi

Southland LW: Yr Season Qual, Best Pl. Pts. Bonus TOTAL Scored bests come from CURRENT qualifying season

VAL • 33 Alex DEL POPOLO SO 65.36m 214-5 3/29/25 0.55 0.00 0.55 **▶** JAV Izac CANCHOLA SR 65.24m 214-1 3/29/25 0.5 0.00 0.50 TEXAS A&M-CORPUS CHRISTI TFRI Team Total 1.05

Chicago State

Northeast LW:

LOUISIANA TECH TFRI Team Total

Event NOR Pl. Pts. Bonus TOTAL Yr Season Qual. Best Athlete Scored bests come from CURRENT qualifying season Raymond ORIAKHI 0.75 0.23 **0.98** CHICAGO STATE TFRI Team Total 0.98

ETSU SoCon

Athlete Yr Season Qual, Best Scored bests come from CURRENT qualifying season

DEC 32 **Ethan FULFORD** JR 5,948 3/22/25 0.00 0.60 **DEC** Gavin DEERY FR 5,168 3/22/25 0.35 0.00 37 0.35 ETSU TFRI Team Total 0.95



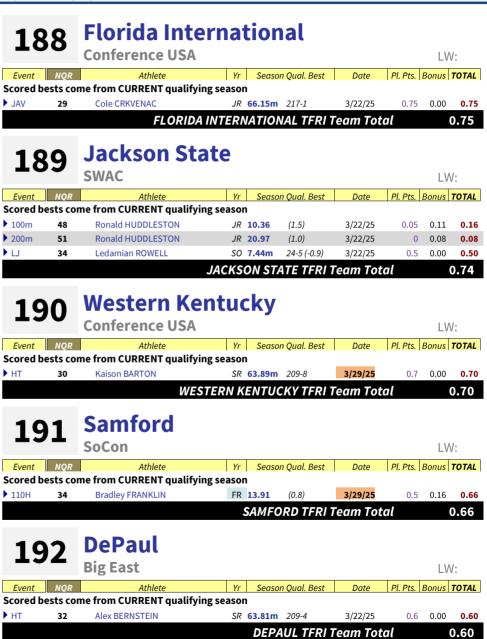
National TFRI Team Summary



as of 4/1/25 7:50 AM ET

denotes multiple-event rule in affect

10	Л	Alabama Sta	te			7 1	L22
TO	4	SWAC				LW:	62
Event	NQR	Athlete	Yr Season Qual. Best	Date	Pl. Pts.	Bonus	TOTAL
cored b	ests co	me from CURRENT qualifying	season				
4x400	48	Nickory Richards, Chad Gaffney, Khabeeba Mills, DeMarco Thompson	3:10.95	3/22/25	0.05	0.00	0.05
TJ	29	Seth STOCKTON	SO 15.34m 50-4 (-0.8)	3/22/25	0.75	0.14	0.89
		Al	LABAMA STATE TFRI	Team Tot	tal		0.94
18	5	Delaware Sta	ate			LW	/:
Event	NQR	Athlete	Yr Season Qual. Best	Date	Pl. Pts.	Bonus	TOTAL
Scored b	ests co	me from CURRENT qualifying	season				
		Marian DRAZAN	SO 8:54.22	3/29/25	0.7	0.24	0.94
Steeple 18	30	Colorado Sta	LAWARE STATE TFRI				.94
18	86	Colorado Sta Mountain West	LAWARE STATE TFRI	Team Tot	tal	LW	/:
18 Event	8 6	Colorado Sta Mountain West	LAWARE STATE TFRI			LW	/:
18 Event Scored be	8 6	Colorado Sta Mountain West	LAWARE STATE TFRI	Team Tot	tal	LW	/:
Event Scored be	NQR ests co	Colorado Sta Mountain West Athlete me from CURRENT qualifying	Yr Season Qual. Best season	Team Tot	Pl. Pts.	LW Bonus	/: TOTAL
Event Scored be 400m 4x100	NOR ests co	Colorado Sta Mountain West Athlete me from CURRENT qualifying Travis TURNER Cole Nordman, Jack Cauble,	Yr Season Qual. Best season FR 46.87c (46.76A)	Date 3/29/25	Pl. Pts. 0.25	LW Bonus	/: TOTAL 0.40
18 Event Scored be 400m 4x100	NQR ests co 40 36	Colorado Sta Mountain West Athlete me from CURRENT qualifying Travis TURNER Cole Nordman, Jack Cauble, Tyler Colwell, Kyle Dempsey	Yr Season Qual. Best season FR 46.87c (46.76A) 40.06c (39.94A)	Date 3/29/25 3/29/25	Pl. Pts. 0.25 0.4	LW Bonus 0.15 0.00	/: TOTAL 0.40 0.40
18 Event Scored be 400m 4x100	NQR ests co 40 36 48	Colorado Sta Mountain West Athlete me from CURRENT qualifying Travis TURNER Cole Nordman, Jack Cauble, Tyler Colwell, Kyle Dempsey Ndayiragije SHUKURANI Adam HELLBOM Cameron KALAF	Yr Season Qual. Best season FR 46.87c (46.76A) 40.06c (39.94A) FR 2.08mA 6-934 FR 62.54mA 205-2 JR 63.74mA 209-2	Date 3/29/25 3/29/25 3/29/25 3/29/25 3/29/25	Pl. Pts. 0.25 0.4 0.05 0.025 0.025	LW Bonus 0.15 0.00 0.00	/: TOTAL 0.40 0.40 0.05
18 Event Scored be 400m 4x100	NQR ests co 40 36 48 49	Colorado Sta Mountain West Athlete me from CURRENT qualifying Travis TURNER Cole Nordman, Jack Cauble, Tyler Colwell, Kyle Dempsey Ndayiragije SHUKURANI Adam HELLBOM Cameron KALAF	Yr Season Qual. Best season FR 46.87c (46.76A) 40.06c (39.94A) FR 2.08mA 6-934 FR 62.54mA 205-2	Date 3/29/25 3/29/25 3/29/25 3/29/25 3/29/25	Pl. Pts. 0.25 0.4 0.05 0.025 0.025	0.15 0.00 0.00 0.00 0.00	/: TOTAL 0.40 0.40 0.05 0.03
Event Scored be 400m 4x100 HJ HT JAV	NQR ests co 40 36 48 49 48	Colorado Sta Mountain West Athlete me from CURRENT qualifying Travis TURNER Cole Nordman, Jack Cauble, Tyler Colwell, Kyle Dempsey Ndayiragije SHUKURANI Adam HELLBOM Cameron KALAF	Yr Season Qual. Best season FR 46.87c (46.76A) 40.06c (39.94A) FR 2.08mA 6-934 FR 62.54mA 205-2 JR 63.74mA 209-2	Date 3/29/25 3/29/25 3/29/25 3/29/25 3/29/25	Pl. Pts. 0.25 0.4 0.05 0.025 0.025	0.15 0.00 0.00 0.00 0.00	0.40 0.40 0.05 0.03
Event Scored be 400m 4x100 HJ HT JAV	NQR ests co 40 36 48 49 48	Colorado Sta Mountain West Athlete me from CURRENT qualifying Travis TURNER Cole Nordman, Jack Cauble, Tyler Colwell, Kyle Dempsey Ndayiragije SHUKURANI Adam HELLBOM Cameron KALAF	Yr Season Qual. Best season FR 46.87c (46.76A) 40.06c (39.94A) FR 2.08mA 6-934 FR 62.54mA 205-2 JR 63.74mA 209-2	Date 3/29/25 3/29/25 3/29/25 3/29/25 3/29/25	Pl. Pts. 0.25 0.4 0.05 0.025 0.025	0.15 0.00 0.00 0.00 0.00	0.40 0.40 0.05 0.03 0.05
Event Scored by 400m 4x100 PHJ PHT PJAV	NQR ests co 40 36 48 49 48	Colorado Sta Mountain West Athlete Ime from CURRENT qualifying Travis TURNER Cole Nordman, Jack Cauble, Tyler Colwell, Kyle Dempsey Ndayiragije SHUKURANI Adam HELLBOM Cameron KALAF COL Albany America East	Yr Season Qual. Best season FR 46.87c (46.76A) 40.06c (39.94A) FR 2.08mA 6-934 FR 62.54mA 205-2 JR 63.74mA 209-2	Date 3/29/25 3/29/25 3/29/25 3/29/25 3/29/25	Pl. Pts. 0.25 0.4 0.05 0.025 0.025	LW Bonus 0.15 0.00 0.00 0.00 0.00	0.40 0.40 0.05 0.03 0.05
Event Scored by 400m 4x100 HJ HT JAV	NQR ests co 40 36 48 49 48	Colorado Sta Mountain West Athlete Ime from CURRENT qualifying Travis TURNER Cole Nordman, Jack Cauble, Tyler Colwell, Kyle Dempsey Ndayiragije SHUKURANI Adam HELLBOM Cameron KALAF COL Albany America East	Yr Season Qual. Best Season FR 46.87c (46.76A) 40.06c (39.94A) FR 2.08mA 6-934 FR 62.54mA 205-2 JR 63.74mA 209-2 ORADO STATE TERI	Date 3/29/25 3/29/25 3/29/25 3/29/25 3/29/25 7/29/25	Pl. Pts. 0.25 0.4 0.05 0.025 0.05	LW Bonus 0.15 0.00 0.00 0.00 0.00	0.40 0.40 0.05 0.03 0.05
Event Scored by 400m 4x100 HJ HT JAV	NQR ests co 40 36 48 49 48	Colorado Sta Mountain West Athlete Ime from CURRENT qualifying Travis TURNER Cole Nordman, Jack Cauble, Tyler Colwell, Kyle Dempsey Ndayiragije SHUKURANI Adam HELLBOM Cameron KALAF COL Albany America East Athlete	Yr Season Qual. Best Season FR 46.87c (46.76A) 40.06c (39.94A) FR 2.08mA 6-934 FR 62.54mA 205-2 JR 63.74mA 209-2 ORADO STATE TERI	Date 3/29/25 3/29/25 3/29/25 3/29/25 3/29/25 7/29/25	Pl. Pts. 0.25 0.4 0.05 0.025 0.05	LW Bonus 0.15 0.00 0.00 0.00 0.00	0.40 0.40 0.05 0.03 0.05

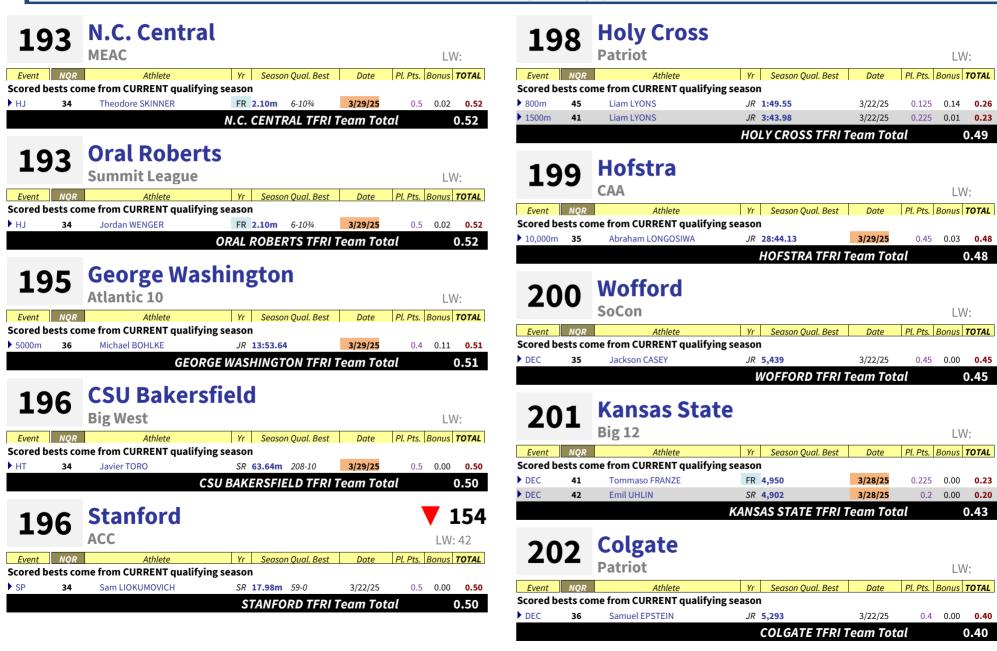




National TFRI Team Summary



as of 4/1/25 7:50 AM ET Thetic Only those who score >0.01 pts are shown denotes multiple-event rule in affect





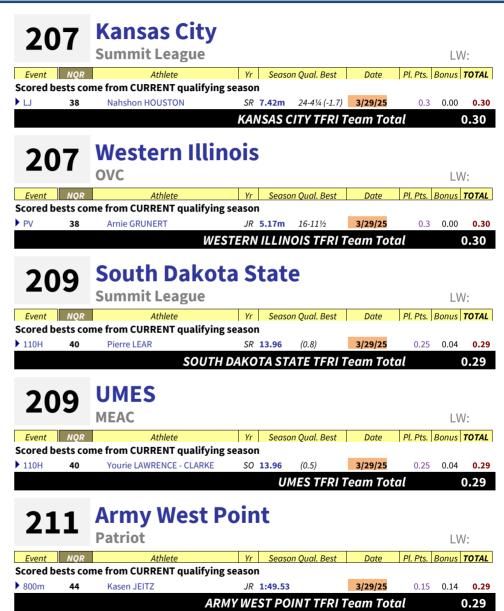
National TFRI Team Summary



as of 4/1/25 7:50 AM ET

denotes multiple-event rule in affect

20		Big South					LV	V:
Event	NQR	Athlete	Yr	Season Qual. Best	Date	Pl. Pts.	Bonus	тот
cored b	ests co	me from CURRENT qualifyi	ng seasor	1		•		
DEC	40	Andrew AUN	SR	5,005	3/22/25	0.25	0.00	0
DEC	44	Cam PHILLIPS	SR	3,456	3/22/25	0.15	0.00	C
			USC	UPSTATE TFRI 1	Team Tot	al		0.4
20)4	Troy						
		Sun Belt					LV	V:
Event	NQR	Athlete	Yr	Season Qual. Best	Date	Pl. Pts.	Bonus	то
cored b	ests co	me from CURRENT qualifyi	ng seasor	n				
100m	53	Tydreke THOMAS	JR	10.37w (2.9)	3/22/25	0	0.08	(
		Altwayne BEDWARD	IR	17.93m 58-10	3/29/25	0.275	0.00	(
	39)5	Saint Franc		roy tfri i				
20		Saint France					LV	
20		Saint Franc Northeast		'a.)	Feam Tot	al	LV	V:
20 Event) 5	Saint Franc Northeast	is (P	Season Qual. Best			LV	V:
20 Event cored b) 5	Saint Franc Northeast	is (P	Season Qual. Best	Feam Tot	al	LV	V: TO
20 Event cored b	NQR eests co	Saint Franc Northeast Athlete ome from CURRENT qualifying Julian SAUNDERS	is (P	Season Qual. Best 10.35w (3.7)	Date 3/29/25	Pl. Pts.	LV Bonus 0.15	V: TO
20 Event cored b	NQR eests co	Saint Franc Northeast Athlete ome from CURRENT qualifying Julian SAUNDERS	is (P	Season Qual. Best	Date 3/29/25	Pl. Pts.	LV Bonus 0.15	V: TO
Event cored b	NQR neests co	Saint Franc Northeast Athlete ome from CURRENT qualifyi Julian SAUNDERS SAII	is (P	Season Qual. Best 10.35w (3.7)	Date 3/29/25	Pl. Pts.	LV Bonus 0.15	V: <u>70</u>
20 Event	NQR neests co	Saint France Northeast Athlete Ome from CURRENT qualifying Julian SAUNDERS SAII Illinois	is (P	Season Qual. Best 10.35w (3.7)	Date 3/29/25	Pl. Pts.	LV Bonus 0.15	V: 70
Event cored b	NQR Dests co 42	Saint France Northeast Athlete Ome from CURRENT qualifying Julian SAUNDERS SAII Illinois Big Ten	is (P	Season Qual. Best 10.35w (3.7)	Date 3/29/25	Pl. Pts. 0.2	LW:	V: TO O L (: 4:
Event cored b 100m	NQR Dests co 42	Saint France Northeast Athlete Ome from CURRENT qualifying Julian SAUNDERS SAII Illinois Big Ten Athlete	IS (P Yr ng season SR NT FRAN	Season Qual. Best 10.35w (3.7) NCIS (PA.) TFRI 1	Date 3/29/25	Pl. Pts.	LW:	V: TO 1 1 1 1 1 1 1 1 1 1
Event cored b 100m	NQR Dests co 42	Saint France Northeast Athlete Ome from CURRENT qualifying Julian SAUNDERS SAII Illinois Big Ten Athlete Ome from CURRENT qualifying	yr rng season SR NT FRAM	Season Qual. Best 10.35w (3.7) NCIS (PA.) TFRI 1	Date 3/29/25 Feam Tot	Pl. Pts. 0.2 al	Bonus 0.15 LW: Bonus	V: 70 0.
Event cored b 100m	NOR Dests co 42	Saint France Northeast Athlete Ome from CURRENT qualifying Julian SAUNDERS SAII Illinois Big Ten Athlete Ome from CURRENT qualifying William MERRICK	yr rng season SR NT FRAM	Season Qual. Best 10.35w (3.7) NCIS (PA.) TFRI 1 Season Qual. Best 10.3:44.30	Date 3/29/25 Feam Tot Date 3/22/25	Pl. Pts. 0.2 al Pl. Pts. 0.125	LW: Bonus 0.15 LW: Bonus 0.00	το 0.: 1. (1) το
Event cored b 100m	NQR Dests co 42	Saint France Northeast Athlete Ome from CURRENT qualifying Julian SAUNDERS SAII Illinois Big Ten Athlete Ome from CURRENT qualifying	yr rng season SR NT FRAM	Season Qual. Best 10.35w (3.7) NCIS (PA.) TFRI 1	Date 3/29/25 Feam Tot	Pl. Pts. 0.2 al	Bonus 0.15 LW: Bonus	V: 70





Jyierre EDWARDS

JR 4,430

SOUTH CAROLINA STATE TFRI Team Total

DEC

USTFCCCA NCAA Division I Outdoor Track & Field

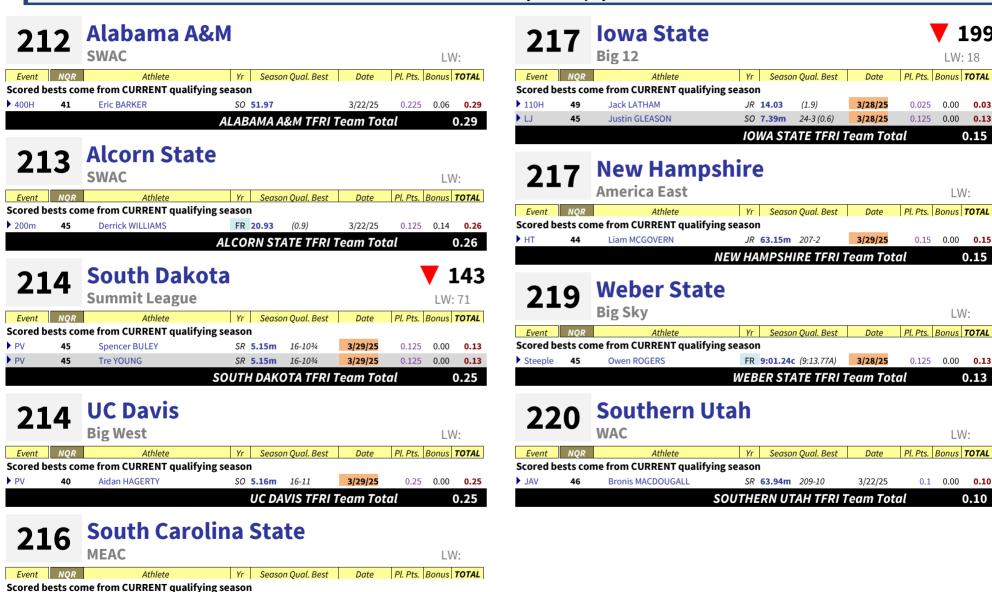
National TFRI Team Summary



as of 4/1/25 7:50 AM ET

denotes multiple-event rule in affect

MEN - 2025 Checkpoint #1, April 1



0.175 0.00 **0.18**

0.18

3/29/25



National TFRI Team Summary



as of 4/1/25 7:50 AM ET

22	21	Hampton CAA					LW	<i> </i> •
Front	NOR		Yr	Season Qual. Best	Date	DI Dto	Bonus	
		me from CURRENT qualifying se			Date	Pl. PlS.	DOITUS	1017
4x400	47	Justin Anderson, Chadison Cowan, Daniel Danner, Mohammed Al-YaFee		3:10.69	3/29/25	0.075	0.00	0.0
			Н	IAMPTON TFRI	Team Tot	al	(0.08
22	22	New Orleans Southland					LW	<i>l</i> :
Event	NQR	Athlete	Yr	Season Qual. Best	Date	Pl. Pts.	Bonus	TOTA
	ests co	me from CURRENT qualifying se	eason	1				
100m	58	Madonna FAVOUR	SO	10.38 (-0.3)	3/22/25	0	0.05	0.0
		N	EW	ORLEANS TFRI	Team Tot	al		0.0
22	3	Belmont						
		Missouri Valley					LW	/:
Event	NOR	Athlete	Yr	Season Qual. Best	Date	Pl. Pts.	Bonus	тот
		me from CURRENT qualifying se	eason					
Steeple	50	Kevin VANDERKOLK	SR	9:02.88	3/29/25	0.01	0.00	0.
			E	BELMONT TFRI	Team Tot	al	(0.0
22	23	Lehigh Patriot					LW	<i>l</i> :
Event	NOR	Athlete	Yr	Season Qual. Best	Date	Pl. Pts.	Bonus	τοτ
Scored b	ests co	me from CURRENT qualifying se	eason	-			,	
JAV	50	Wil JAQUES	JR	63.61m 208-9	3/14/25	0.01	0.00	0.0
				LEHIGH TFRI	Team Tot	al	(0.0
						,		
22	2	Northern Col	ora	ado			7 1	L6
		Big Sky					LW:	62
Event	NOR		Yr	Season Qual. Best	Date	DI Dtc	Bonus	
		me from CURRENT qualifying se			Dute	FI.FIS.	Donus	1017
4x100	50	Zander Cruzan, Johnny Fisher, Edgar Garcia, Gavin Vinton		40.36c (40.24A)	3/29/25	0.01	0.00	0.0
		NORTHER	N CC	DLORADO TFRI	Team Tot	al		0.0