

# **National TFRI Team Summary**



as of 4/22/25 12:01 AM ET Only those who score >0.01 pts are shown denotes multiple-event rule in affect

### MEN - 2025 Checkpoint #4, April 22

**Big Ten** 

## **Southern California**

**Texas A&M** 

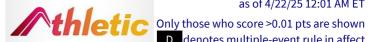
LW: 2

| Event      | NQR        | Athlete   | Yr  | Season  | Qual. Best  | Date     | Pl. Pts. | Bonus | TOTAL |
|------------|------------|---|-----|---------|-------------|----------|----------|-------|-------|
| Scored     | bests come | from CURRENT qualifying se                                    | aso | n       |             |          |          |       |       |
| ▶ 100m     | 2          | Max THOMAS  | JR  | 9.92w   | (2.4)       | 4/12/25  | 28       | 2.26  | 30.26 |
| ▶ 100m     | 3          | Garrett KAALUND   | JR  | 9.93w   | (2.4)       | 4/12/25  | 26       | 2.15  | 28.15 |
| ▶ 100m     | 4          | Eddie NKETIA  | SO  | 9.96w   | (2.4)       | 4/12/25  | 24       | 1.83  | 25.83 |
| ▶ 100m     | 16         | Travis WILLIAMS   | SR  | 10.07w  | (2.4)       | 4/12/25  | 5        | 0.79  | 5.79  |
| ▶ 100m     | 21         | Chrstyn John (JC) STEVENSON                                   | JR  | 10.13w  | (2.4)       | 4/12/25  | 2.5      | 0.36  | 2.86  |
| ▶ 100m     | 28         | Taylor BANKS  | SR  | 10.15   | (0.7)       | 4/12/25  | 0.8      | 0.29  | 1.09  |
| ▶ 110H     | 37         | Brithton SENIOR   | SR  | 13.69w  | (3.4)       | 4/4/25   | 0.35     | 0.16  | 0.51  |
| ▶ 200m     | 2          | Garrett KAALUND   | JR  | 20.05   | (1.4)       | 3/29/25  | 28       | 2.48  | 30.48 |
| 200m       | 18         | Jazonte LEVAN   | FR  | 20.56   | (1.2)       | 4/19/25  | 4        | 0.48  | 4.48  |
| ▶ 400m     | 4          | William JONES   | JR  | 45.09   |             | 4/12/25  | 24       | 1.77  | 25.77 |
| ▶ 400m     | 31         | Jacob ANDREWS   | SO  | 45.96   |             | 4/12/25  | 0.65     | 0.26  | 0.91  |
| ▶ 400H     | 15         | Yougendy MAURICETTE   | SO  | 50.35   |             | 4/4/25   | 6        | 0.55  | 6.55  |
| ▶ 800m     | 41         | Nathan CUMBERBATCH  | SO  | 1:47.70 |             | 3/29/25  | 0.225    | 0.20  | 0.42  |
| ▶ 4x100    | 2          | Travis Williams, Max Thomas,<br>Garrett Kaalund, Eddie Nketia |     | 38.41   |             | 4/12/25  | 28       | 3.07  | 31.07 |
| HJ         | 3          | Elias GERALD  | JR  | 2.23m   | 7-3¾        | 3/29/25  | 26       | 2.43  | 28.43 |
| <b>L</b> J | 2          | Chrstyn John (JC) STEVENSON                                   | JR  | 8.02m   | 26-3¾ (1.8) | 4/19/25  | 28       | 2.88  | 30.88 |
| TJ         | 5          | Jaren HOLMES  | SR  | 16.18m  | 53-1 (0.0)  | 3/21/25  | 22       | 1.66  | 23.66 |
| ▶ SP       | 47         | Shaiquan DUNN   | FR  | 18.34m  | 60-2        | 4/4/25   | 0.075    | 0.00  | 0.08  |
| DISC       | 7          | Racquil BRODERICK   | SO  | 63.09m  | 207-0       | 3/22/25  | 18       | 1.35  | 19.35 |
| DISC       | 50         | Shaiquan DUNN   | FR  | 56.17m  | 184-4       | 4/4/25   | 0.01     | 0.00  | 0.01  |
|            |            | SOUTHERN  | CA  | LIFORN  | IIA TFRI 1  | eam Tota | ıl       | 29    | 6.59  |

|             |         | SEC   |     |         |               |         |          | LW    | /: 1  |
|-------------|---------|---|-----|---------|---------------|---------|----------|-------|-------|
| Event       | NQR     | Athlete   | Yr  | Season  | Qual. Best    | Date    | Pl. Pts. | Bonus | TOTAL |
| Scored be   | sts con | ne from CURRENT qualifying se   | aso | n       |               |         |          |       |       |
| ▶ 110H      | 4       | Ja'Qualon SCOTT   | JR  | 13.30   | (1.2)         | 4/19/25 | 24       | 2.18  | 26.18 |
| ▶ 200m      | 4       | Auhmad ROBINSON   | SR  | 20.21w  | (2.4)         | 4/12/25 | 24       | 1.71  | 25.71 |
| ▶ 200m      | 48      | Cutler ZAMZOW   | SR  | 20.73w  | (2.3)         | 4/12/25 | 0.05     | 0.10  | 0.15  |
| ▶ 400m      | 1       | Auhmad ROBINSON   | SR  | 44.61   |               | 4/5/25  | 30       | 2.94  | 32.94 |
| ▶ 400m      | 6       | Cutler ZAMZOW   | SR  | 45.30   |               | 4/5/25  | 20       | 1.26  | 21.26 |
| ▶ 400m      | 9       | Antonie NORTJE  | SR  | 45.41   |               | 4/5/25  | 14       | 1.02  | 15.02 |
| ▶ 400m      | 20      | Kimar FARQUHARSON   | SR  | 45.78   |               | 3/29/25 | 3        | 0.44  | 3.44  |
| ▶ 400m      | 22      | Hossam HATIB  | SR  | 45.82   |               | 3/29/25 | 2        | 0.37  | 2.37  |
| ▶ 400m      | 49      | Eric HEMPHILL III   | JR  | 46.17   |               | 4/19/25 | 0.025    | 0.09  | 0.12  |
| ▶ 400H      | 5       | Ja'Qualon SCOTT   | JR  | 49.37   |               | 4/5/25  | 22       | 1.92  | 23.92 |
| ▶ 400H      | 16      | Bryce MCCRAY  | SR  | 50.37   |               | 4/5/25  | 5        | 0.53  | 5.53  |
| ▶ 800m      | 6       | Kimar FARQUHARSON   | SR  | 1:45.99 |               | 4/5/25  | 20       | 1.32  | 21.32 |
| ▶ 800m      | 15      | Sam WHITMARSH   | SR  | 1:46.76 |               | 4/5/25  | 6        | 0.66  | 6.66  |
| ▶ 800m      | 23      | Luca SANTORUM   | SO  | 1:47.19 |               | 4/12/25 | 1.5      | 0.39  | 1.89  |
| ▶ 800m      | 31      | Caden NORRIS  | SR  | 1:47.48 |               | 4/19/25 | 0.65     | 0.27  | 0.92  |
| ▶ 800m      | 46      | Cooper CAWTHRA  | SR  | 1:47.87 |               | 4/12/25 | 0.1      | 0.14  | 0.24  |
| ▶ 1500m     | 9       | Cooper CAWTHRA  | SR  | 3:36.79 |               | 3/29/25 | 14       | 1.02  | 15.02 |
| 1500m       | 29      | Luca SANTORUM   | SO  | 3:38.91 |               | 4/19/25 | 0.75     | 0.33  | 1.08  |
| Steeple     | 23      | Victor KIBIEGO  | SR  | 8:39.45 |               | 3/29/25 | 1.5      | 0.31  | 1.81  |
| ▶ 4x100     | 27      | Ernest Campbell, Mason<br>Mangum, Blake Holland,<br>Ja'Qualon Scott     |     | 39.54   |               | 4/5/25  | 0.85     | 0.20  | 1.05  |
| ▶ 4x400     | 5       | Antonie Nortje, Cutler Zamzow,<br>Kimar Farquharson, Auhmad<br>Robinson |     | 3:02.15 |               | 4/5/25  | 22       | 2.62  | 24.62 |
| ₽V          | 3       | Aleksandr SOLOVEV   | JR  | 5.56m   | 18-2¾         | 4/19/25 | 26       | 2.17  | 28.17 |
| <b>▶</b> PV | 19      | Jack MANN III   | JR  | 5.40m   | 17-81/2       | 3/29/25 | 3.5      | 0.41  | 3.91  |
| LJ          | 21      | Mason MANGUM  | SR  | 7.72m   | 25-4 (1.1)    | 4/19/25 | 2.5      | 0.39  | 2.89  |
| LJ          | 24      | Khybah DAWSON   | JR  | 7.70m   | 25-31/4 (0.3) | 4/11/25 | 1        | 0.31  | 1.31  |
| <b>T</b> J  | 24      | Gavin CHAMP   | JR  | 15.59m  | 51-1¾ (2.0)   | 3/29/25 | 1        | 0.24  | 1.24  |
| <b>▶</b> TJ | 26      | Jaydon SHIELD   | FR  | 15.56mv | v 51-¾ (2.9)  | 3/22/25 | 0.9      | 0.20  | 1.10  |
|             |         |   | T   | EXAS A  | &M TFRI T     | eam Tot | al       | 26    | 9.89  |



# **National TFRI Team Summary**



as of 4/22/25 12:01 AM ET

denotes multiple-event rule in affect

### MEN - 2025 Checkpoint #4, April 22

**Tennessee** 3

Georgia

unch

1 \*\*/· *\*/

|            |        | SEC   |     |         |            |          |          | LW    | : 5   |
|------------|--------|---|-----|---------|------------|----------|----------|-------|-------|
| Event      | NQR    | Athlete   | Yr  | Seasor  | Qual. Best | Date     | Pl. Pts. | Bonus | TOTAL |
| Scored be  | sts co | me from CURRENT qualifying se                                 | aso | n       |            |          |          |       |       |
| 100m       | 9      | TMars MCCALLUM  | JR  | 10.04   | (1.9)      | 4/19/25  | 14       | 1.00  | 15.00 |
| ▶ 100m     | 14     | Deron DUDLEY  | SR  | 10.06w  | (2.6)      | 4/5/25   | 7        | 0.86  | 7.86  |
| 100m       | 26     | Davonte HOWELL  | SO  | 10.14w  | (2.6)      | 4/5/25   | 0.9      | 0.32  | 1.22  |
| ▶ 110H     | 14     | Kalib BRANCH  | SO  | 13.53w  | (3.1)      | 4/5/25   | 7        | 0.72  | 7.72  |
| 200m       | 4      | TMars MCCALLUM  | JR  | 20.21   | (-0.8)     | 4/19/25  | 24       | 1.71  | 25.71 |
| ▶ 400m     | 26     | Jevon WILLIAMS  | SR  | 45.90   |            | 3/22/25  | 0.9      | 0.31  | 1.21  |
| ▶ 400m     | 49     | Christian PARKER  | SO  | 46.17   |            | 3/29/25  | 0.025    | 0.09  | 0.12  |
| ▶ 400H     | 1      | Jevon WILLIAMS  | SR  | 48.77   |            | 4/19/25  | 30       | 3.15  | 33.15 |
| ▶ 400H     | 4      | Saad HINTI  | FR  | 49.25   |            | 4/19/25  | 24       | 2.17  | 26.17 |
| ▶ 400H     | 10     | Harry BARTON  | SR  | 50.15   |            | 4/19/25  | 12       | 0.80  | 12.80 |
| Steeple    | 44     | Zach JAEGER   | SR  | 8:44.52 |            | 3/29/25  | 0.15     | 0.01  | 0.16  |
| ▶ 4x100    | 6      | Deron Dudley, Davonte Howell,<br>Kalib Branch, TMars McCallum |     | 38.76   |            | 4/19/25  | 20       | 1.84  | 21.84 |
| 4x400      | 38     | Christian Parker, Andrew<br>Brown, Saad Hinti, Harry Barton   |     | 3:07.42 |            | 3/22/25  | 0.3      | 0.00  | 0.30  |
| HJ         | 6      | Grant CAMPBELL  | SO  | 2.20m   | 7-21/2     | 4/5/25   | 20       | 1.30  | 21.30 |
| PV         | 6      | Evan PUCKETT  | JR  | 5.51m   | 18-1       | 4/5/25   | 20       | 1.35  | 21.35 |
| PV         | 10     | Cade GRAY   | SR  | 5.50m   | 18-1/2     | 4/19/25  | 12       | 1.21  | 13.21 |
| PV         | 26     | Blake SIFFERLIN   | FR  | 5.36m   | 17-7       | 4/5/25   | 0.9      | 0.19  | 1.09  |
| ▶ PV       | 34     | Paul MIGAS  | FR  | 5.30m   | 17-41/2    | 4/19/25  | 0.5      | 0.00  | 0.50  |
| SP         | 50     | John BRUDER   | JR  | 18.30m  | 60-1/2     | 4/5/25   | 0.01     | 0.00  | 0.01  |
| DISC       | 13     | Aron ALVAREZ ARANDA   | SO  | 60.23m  | 197-7      | 3/29/25  | 8        | 0.48  | 8.48  |
| JAV        | 8      | Nick REYNOLDS   | FR  | 75.58m  | 248-0      | 4/5/25   | 16       | 1.54  | 17.54 |
| <b>JAV</b> | 11     | Kevin BURR  | SO  | 73.17m  | 240-1      | 4/5/25   | 10       | 0.85  | 10.85 |
|            |        |   | TE  | NNESS   | EE TFRI    | Team Tot | al       | 24    | 7.59  |

|             |          | SEC  |     |         |            |          |          | LVV   | : 4   |
|-------------|----------|--|-----|---------|------------|----------|----------|-------|-------|
| Event       | NQR      | Athlete  | Yr  | Season  | Qual. Best | Date     | Pl. Pts. | Bonus | TOTAL |
| Scored b    | ests com | e from CURRENT qualifying se                                 | aso | n       |            |          |          |       |       |
| ▶ 100m      | 20       | Jehlani GORDON   | SO  | 10.12w  | (2.2)      | 4/5/25   | 3        | 0.43  | 3.43  |
| ▶ 100m      | 35       | Micah LARRY  | SO  | 10.18w  | (2.2)      | 4/5/25   | 0.45     | 0.18  | 0.63  |
| ▶ 110H      | 32       | Jayden KEYS  | FR  | 13.67   | (0.1)      | 4/19/25  | 0.6      | 0.21  | 0.81  |
| ▶ 200m      | 6        | Brody BUFFINGTON   | SO  | 20.33   | (1.1)      | 4/19/25  | 20       | 1.20  | 21.20 |
| ▶ 200m      | 44       | Will FLOYD   | SO  | 20.72   | (1.8)      | 4/5/25   | 0.15     | 0.12  | 0.27  |
| ▶ 200m      | 48       | Jehlani GORDON   | SO  | 20.73   | (1.8)      | 4/5/25   | 0.05     | 0.10  | 0.15  |
| ▶ 400m      | 3        | Will FLOYD   | SO  | 44.93   |            | 4/19/25  | 26       | 2.15  | 28.15 |
| ▶ 400m      | 10       | Shemar CHAMBERS  | SR  | 45.42   |            | 4/19/25  | 12       | 1.01  | 13.01 |
| ▶ 400m      | 10       | Ervin PEARSON III  | FR  | 45.42   |            | 3/22/25  | 12       | 1.01  | 13.01 |
| ▶ 400m      | 15       | Xai RICKS  | FR  | 45.63   |            | 4/19/25  | 6        | 0.67  | 6.67  |
| ▶ 4x100     | 9        | Micah Larry, Brody Buffington,<br>Jehlani Gordon, Will Floyd |     | 39.00   |            | 4/5/25   | 14       | 1.22  | 15.22 |
| ▶ 4x400     | 6        | Xai Ricks, Will Floyd, Shemar<br>Chambers, Ervin Pearson III |     | 3:02.79 |            | 4/5/25   | 20       | 2.04  | 22.04 |
| HJ          | 6        | Riyon RANKIN   | SO  | 2.20m   | 7-21/2     | 4/5/25   | 20       | 1.30  | 21.30 |
| ₽V          | 34       | Nikolai VAN HUYSSTEEN  | JR  | 5.30m   | 17-41/2    | 4/5/25   | 0.5      | 0.00  | 0.50  |
| <b>▶</b> LJ | 34       | Micah LARRY  | SO  | 7.63m   | 25-½ (1.4) | 4/5/25   | 0.5      | 0.03  | 0.53  |
| <b>▶</b> SP | 8        | Alexander KOLESNIKOFF  | SR  | 19.77m  | 64-101/2   | 4/19/25  | 16       | 1.39  | 17.39 |
| <b>JAV</b>  | 1        | Moustafa ALSHERIF  | SR  | 80.52m  | 264-2      | 4/19/25  | 30       | 4.25  | 34.25 |
| <b>DEC</b>  | 12       | Jordan FICK  | SR  | 7,598   |            | 4/12/25  | 9        | 0.92  | 9.92  |
|             |          |  |     | GEORG   | GIA TFRI 1 | eam Tota | al       | 20    | 8.49  |



Event

32

10

29

38

41

46

4

46

16

3

34

45

2

32

5

3

▶ 100m

▶ 110H

▶ 110H

▶ 200m

▶ 200m

▶ 400H

4x100

4x400

▶ PV

LJ

LJ

LJ

**▶** TJ

**▶** TJ

▶ SP

▶ HT

▶ HT

#### **USTFCCCA NCAA Division I Outdoor Track & Field**

# **National TFRI Team Summary**

Season Oual, Best

(0.7)

(3.1)

(0.3)

(-0.2)

17-93/4

FR 7.59mw 24-11 (2.7)

SO 16.54m 54-31/4 (1.5)

SR 19.87m 65-21/4

SR 77.91m 255-8

SO 77.43m 254-1

FR 15.53mw 50-11½ (2.1)

26-31/2 (1.8)

25-1/2 (0.4)

MINNESOTA TFRI Team Total

SR 10.16w (2.2)

SR 13.49

JR 20.66

SR 20.71

SR 51.13

3:08.19

SR 5.43m

SO 8.01m

SR 7.63m

SR 13.65w

Date

4/5/25

4/5/25

4/5/25

3/8/25

4/5/25

4/5/25

4/5/25

3/22/25

3/8/25

3/22/25

4/5/25

3/21/25

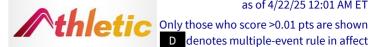
4/4/25

4/4/25

4/5/25

4/5/25

4/5/25



as of 4/22/25 12:01 AM ET

denotes multiple-event rule in affect

#### MEN - 2025 Checkpoint #4, April 22

| 5 | Minnesota |
|---|-----------|
|   | Rig Ten   |

Scored bests come from CURRENT qualifying season

**Devin AUGUSTINE** 

**Christian MARTIN** 

Aaron CHARLES

Frankie GREY

Jak URLACHER

Charles GODFRED

Michael BUCHANAN

**Precious OPINION** 

**Precious OPINION** 

Isaiah SCHAFER

Kostas ZALTOS

Angelos MANTZOURANIS

Hakeem FORD

Devin AUGUSTINE

Michael BUCHANAN

Athlete

Zion Campbell, Kion Benjamin,

Aaron Charles, Devin Augustine

Dwyne Smith Jr., Frankie Grey,

Ahmed Khadar, Devin Augustine

0.125 0.00

0.6 0.15

22 1.60

28 3.28 **31.28** 

30 3.83 33.83

26 3.56 **29.56** 

196.09

0.13

0.75

**New Mexico** 6 **Mountain West** 

Vincent CHIRCHIR

0.225

4/5/25

NEW MEXICO TFRI Team Total

0.04

0.27

185.41

LW: 10

LW:

|         | <i>l</i> : 3 | LW    |          |  |
|---------|--------------|-------|----------|--|
| Even    | TOTAL        | Bonus | Pl. Pts. |  |
| Score   |              |       |          |  |
| ▶ 400m  | 0.85         | 0.25  | 0.6      |  |
| ▶ 1500r | 12.92        | 0.92  | 12       |  |
| ▶ 1500r | 1.01         | 0.26  | 0.75     |  |
| Steep   | 0.51         | 0.21  | 0.3      |  |
| ▶ 5000r | 0.36         | 0.13  | 0.225    |  |
| ▶ 5000r | 0.14         | 0.04  | 0.1      |  |
| ▶ 5000r | 26.19        | 2.19  | 24       |  |
| ▶ 5000r |              |       |          |  |
| ▶ 5000r | 0.10         | 0.00  | 0.1      |  |
| ▶ 5000r |              |       |          |  |
| ▶ 5000r | 5.58         | 0.58  | 5        |  |
| ▶ 5000r | 28.76        |       |          |  |
| 10,00   |              | 0.03  | 0.5      |  |
| 10.00   | 0.55         | 0.03  | 0.5      |  |

10,000m **41** 

| _         |          |                           |           |                            | _       | 1        | _     |       |
|-----------|----------|---------------------------|-----------|----------------------------|---------|----------|-------|-------|
|           | NQR      | Athlete                   | Yr        | Season Qual. Best          | Date    | Pl. Pts. | Bonus | TOTAL |
| Scored be | ests com | ne from CURRENT qualifyin | ıg seasor | n                          |         |          |       |       |
| ▶ 400m    | 15       | Brodie YOUNG              | JR        | 45.63                      | 4/19/25 | 6        | 0.67  | 6.67  |
| ▶ 1500m   | 23       | Habtom SAMUEL             | SO        | 3:38.60                    | 4/18/25 | 1.5      | 0.43  | 1.93  |
| ▶ 1500m   | 34       | Mathew KOSGEI             | FR        | <b>3:39.54c</b> (3:44.68A) | 3/30/25 | 0.5      | 0.21  | 0.71  |
| ▶ Steeple | 2        | Mathew KOSGEI             | FR        | 8:22.13                    | 4/5/25  | 28       | 2.56  | 30.56 |
| ▶ 5000m   | 1        | Habtom SAMUEL             | SO        | 13:05.87                   | 4/18/25 | 30       | 3.15  | 33.15 |
| ▶ 5000m   | 2        | Ishmael KIPKURUI          | FR        | 13:09.24                   | 4/18/25 | 28       | 2.71  | 30.71 |
| ▶ 5000m   | 10       | Collins KIPROTICH         | FR        | 13:25.06                   | 4/5/25  | 12       | 0.87  | 12.87 |
| ▶ 5000m   | 37       | Evans KIPLAGAT            | SO        | 13:35.76                   | 4/18/25 | 0.35     | 0.13  | 0.48  |
| ▶ 5000m   | 41       | Vincent CHIRCHIR          | SO        | 13:36.11                   | 4/18/25 | 0.225    | 0.12  | 0.34  |
| ▶ 5000m   | 47       | Mathew KOSGEI             | FR        | 13:37.11                   | 4/18/25 | 0.075    | 0.08  | 0.15  |
| ▶ 5000m   | 58       | Iker SANCHEZ LOPEZ        | JR        | 13:37.88                   | 4/18/25 | 0        | 0.05  | 0.05  |
| ▶ 5000m   | 64       | Rikus VAN NIEKERK         | SR        | 13:38.58                   | 4/18/25 | 0        | 0.02  | 0.02  |
| ▶ 10,000m | 1        | Ishmael KIPKURUI          | FR        | 26:50.21                   | 3/29/25 | 30       | 3.86  | 33.86 |
| ▶ 10,000m | 2        | Habtom SAMUEL             | SO        | 26:51.06                   | 3/29/25 | 28       | 3.81  | 31.81 |
| ▶ 10,000m | 23       | Evans KIPLAGAT            | SO        | 28:05.98                   | 4/5/25  | 1.5      | 0.32  | 1.82  |

SO 28:21.08



# **National TFRI Team Summary**



as of 4/22/25 12:01 AM ET

### MEN — 2025 Checkpoint #4, April 22

| 7 | Arkansas |
|---|----------|
|   | SEC      |

**27** 

| 8 | <b>South Florida</b> |
|---|----------------------|
| 0 | American             |



LW: 7

| Event                                | NQR      | Athlete  | Yr   | Season  | Qual. Best    | Date    | Pl. Pts. | Bonus | TOTAL |
|--------------------------------------|----------|--|------|---------|---------------|---------|----------|-------|-------|
| Scored b                             | ests com | e from CURRENT qualifying s  | easo | n       |               |         |          |       |       |
| ▶ 100m                               | 1        | Abdul-Rasheed SAMINU   | JR   | 9.87w   | (2.2)         | 4/5/25  | 30       | 2.81  | 32.81 |
| ▶ 100m                               | 10       | Jaleel CROAL   | JR   | 10.05w  | (2.9)         | 3/22/25 | 12       | 0.93  | 12.93 |
| 100m                                 | 34       | Shomari PETTIGREW  | JR   | 10.17w  | (2.8)         | 3/22/25 | 0.5      | 0.22  | 0.72  |
| 110H                                 | 30       | Markel JONES   | so   | 13.66   | (0.0)         | 3/22/25 | 0.7      | 0.24  | 0.94  |
| 200m                                 | 25       | Jaleel CROAL   | JR   | 20.60   | (-0.2)        | 4/5/25  | 0.95     | 0.36  | 1.31  |
| 200m                                 | 25       | Nathan METELUS   | JR   | 20.60   | (-0.2)        | 4/5/25  | 0.95     | 0.36  | 1.31  |
| 200m                                 | 25       | Alexavier MONFRIES   | SR   | 20.60w  | (3.2)         | 4/12/25 | 0.95     | 0.36  | 1.31  |
| 400m                                 | 7        | Gabriel MORONTA JR   | SR   | 45.31   |               | 4/5/25  | 18       | 1.24  | 19.24 |
| ▶ 400H                               | 12       | Devontie ARCHER  | JR   | 50.25   |               | 4/19/25 | 9        | 0.67  | 9.67  |
| 4x100                                | 4        | Abdul-Rasheed Saminu, Jaleel<br>Croal, Alexavier Monfries,<br>Nathan Metelus |      | 38.66   |               | 4/5/25  | 24       | 2.19  | 26.19 |
| 4x400                                | 4        | Devontie Archer, Michael<br>Bourne III, Antonio Hanson,<br>Markel Jones      |      | 3:02.13 |               | 4/19/25 | 24       | 2.64  | 26.64 |
| <b>T</b> J                           | 47       | Javon BROWN  | SR   | 15.42mv | v 50-7¼ (2.3) | 4/11/25 | 0.075    | 0.00  | 0.08  |
| DISC                                 | 8        | Vincent UGWOKE   | SR   | 62.72m  | 205-9         | 4/12/25 | 16       | 1.19  | 17.19 |
| SOUTH FLORIDA TFRI Team Total 150.33 |          |  |      |         |               |         |          |       |       |

| •         |         | SEC   |      |          |             |         |          | LW:   | 34    |
|-----------|---------|---|------|----------|-------------|---------|----------|-------|-------|
| Event     | NQR     | Athlete   | Yr   | Season   | Qual. Best  | Date    | Pl. Pts. | Bonus | TOTAL |
| Scored be | sts com | e from CURRENT qualifying se  | easo | n        |             |         |          |       |       |
| ▶ 100m    | 6       | Jordan ANTHONY  | SO   | 9.98     | (1.2)       | 4/19/25 | 20       | 1.61  | 21.61 |
| ▶ 110H    | 19      | TJ CALDWELL   | JR   | 13.58    | (1.6)       | 4/19/25 | 3.5      | 0.48  | 3.98  |
| ▶ 200m    | 25      | Jordan ANTHONY  | SO   | 20.60    | (0.7)       | 4/19/25 | 0.95     | 0.36  | 1.31  |
| ▶ 200m    | 25      | Connor WASHINGTON   | SR   | 20.60w   | (2.9)       | 4/19/25 | 0.95     | 0.36  | 1.31  |
| ▶ 400m    | 13      | Steven MCELROY  | JR   | 45.59    |             | 4/19/25 | 8        | 0.74  | 8.74  |
| ▶ 400m    | 17      | Jaden SMITH   | JR   | 45.71    |             | 4/19/25 | 4.5      | 0.55  | 5.05  |
| ▶ 400m    | 21      | TJ TOMLYANOVICH   | JR   | 45.81    |             | 4/19/25 | 2.5      | 0.39  | 2.89  |
| ▶ 400m    | 25      | Brandon BATTLE  | SR   | 45.85    |             | 4/19/25 | 0.95     | 0.34  | 1.29  |
| ▶ 800m    | 4       | Rivaldo MARSHALL  | SR   | 1:45.59  |             | 4/19/25 | 24       | 1.71  | 25.71 |
| ▶ 800m    | 5       | Tyrice TAYLOR   | JR   | 1:45.81  |             | 4/19/25 | 22       | 1.50  | 23.50 |
| 1500m     | 27      | Reuben REINA  | SO   | 3:38.83  |             | 4/18/25 | 0.85     | 0.35  | 1.20  |
| ▶ 1500m   | 28      | Ben SHEARER   | JR   | 3:38.89  |             | 4/18/25 | 0.8      | 0.33  | 1.13  |
| 1500m     | 58      | Davis HELMERICH   | SR   | 3:40.70  |             | 4/18/25 | 0        | 0.03  | 0.03  |
| ▶ 5000m   | 9       | Ben SHEARER   | JR   | 13:24.74 |             | 4/5/25  | 14       | 0.90  | 14.90 |
| 10,000m   | 17      | Timothy CHESONDIN   | SO   | 27:55.10 |             | 4/5/25  | 4.5      | 0.65  | 5.15  |
| 4x100     | 12      | Jordan Anthony, Connor<br>Washington, Tevijon Williams,<br>Steven McElroy |      | 39.15    |             | 4/19/25 | 9        | 0.87  | 9.87  |
| 4x400     | 2       | Brandon Battle, Steven<br>McElroy, Jaden Smith, TJ<br>Tomlyanovich        |      | 3:01.82  |             | 4/19/25 | 28       | 2.93  | 30.93 |
| HJ        | 36      | Scottie VINES   | FR   | 2.13m    | 6-11¾       | 4/12/25 | 0.4      | 0.02  | 0.42  |
| LJ        | 13      | Henry KINER   | SR   | 7.77m    | 25-6 (0.6)  | 4/12/25 | 8        | 0.60  | 8.60  |
| LJ        | 31      | Juriad HUGHES JR.   | FR   | 7.65m    | 25-1¼ (0.0) | 4/19/25 | 0.65     | 0.11  | 0.76  |
| LJ        | 45      | Uroy RYAN   | FR   | 7.59m    | 24-11 (0.3) | 4/19/25 | 0.125    | 0.00  | 0.13  |
|           |         |   | Α    | RKANS    | AS TFRI T   | eam Tot | al       | 16    | 8.50  |



# **National TFRI Team Summary**



as of 4/22/25 12:01 AM ET

### MEN - 2025 Checkpoint #4, April 22

| 9 | Nebraska |
|---|----------|
|   | Die Ton  |

**Texas Tech** 

Big Ten

LW: 11

| 1 | .0 |
|---|----|
|   |    |

Big 12

LW: 6

|            |          | oig reii                  |       |         |              |           |          | LVV   | , 11  |
|------------|----------|---------------------------|-------|---------|--------------|-----------|----------|-------|-------|
| Event      | NQR      | Athlete                   | Yr    | Seasor  | n Qual. Best | Date      | Pl. Pts. | Bonus | TOTAL |
| Scored b   | ests com | e from CURRENT qualifying | seaso | n       |              |           |          |       |       |
| 100m       | 37       | Kavian KERR               | JR    | 10.19w  | (2.8)        | 4/12/25   | 0.35     | 0.15  | 0.50  |
| ▶ 800m     | 28       | Niko SCHULTZ              | JR    | 1:47.39 |              | 4/18/25   | 0.8      | 0.30  | 1.10  |
| ▶ 800m     | 35       | Pradeep SENTHILKUMAR      | FR    | 1:47.59 |              | 4/5/25    | 0.45     | 0.23  | 0.68  |
| HJ         | 1        | Tyus WILSON               | SR    | 2.25m   | 7-41/2       | 4/19/25   | 30       | 3.25  | 33.25 |
| HJ         | 14       | Reid NELSON               | SR    | 2.17m   | 7-11/2       | 4/19/25   | 7        | 0.58  | 7.58  |
| HJ         | 19       | Mason KOOI                | SO    | 2.16m   | 7-1          | 4/5/25    | 3.5      | 0.44  | 3.94  |
| HJ         | 42       | Desire TONYE-NYEMECK      | FR    | 2.12m   | 6-111/2      | 3/28/25   | 0.2      | 0.00  | 0.20  |
| PV         | 32       | Dyson WICKER              | FR    | 5.33m   | 17-5¾        | 4/12/25   | 0.6      | 0.02  | 0.62  |
| SP         | 9        | Cade MORAN                | SO    | 19.58m  | 64-3         | 4/12/25   | 14       | 1.01  | 15.01 |
| <b>SP</b>  | 27       | Maxwell OTTERDAHL         | SR    | 18.75m  | 61-61/4      | 4/19/25   | 0.85     | 0.13  | 0.98  |
| DISC       | 34       | Cade MORAN                | SO    | 57.31m  | 188-0        | 4/12/25   | 0.5      | 0.00  | 0.50  |
| ▶ HT       | 32       | Henry ZIMMERMAN           | SR    | 65.95m  | 216-5        | 4/12/25   | 0.6      | 0.00  | 0.60  |
| JAV        | 2        | Keyshawn STRACHAN         | JR    | 80.00m  | 262-6        | 4/12/25   | 28       | 3.93  | 31.93 |
| <b>JAV</b> | 3        | Dash SIRMON               | JR    | 78.26m  | 256-9        | 4/5/25    | 26       | 2.84  | 28.84 |
| JAV        | 6        | Arthur PETERSEN           | SR    | 76.57m  | 251-3        | 4/5/25    | 20       | 1.96  | 21.96 |
| <b>JAV</b> | 23       | Hayden GOROVITZ           | FR    | 70.09m  | 230-0        | 4/5/25    | 1.5      | 0.17  | 1.67  |
| DEC        | 42       | Brayden BERGKAMP          | JR    | 7,121   |              | 4/12/25   | 0.2      | 0.00  | 0.20  |
| DEC        | 46       | Adria NAVAJON             | SR    | 7,084   |              | 4/12/25   | 0.1      | 0.00  | 0.10  |
|            |          |                           | N     | EBRAS   | KA TFRL      | Team Tota | al       | 14    | 9.65  |
|            |          |                           |       |         |              |           |          |       |       |

|             |         | 2.8   |      |          |                |         |          | L V 1 | v. 0  |
|-------------|---------|---|------|----------|----------------|---------|----------|-------|-------|
| Event       | NQR     | Athlete   | Yr   | Season   | Qual. Best     | Date    | Pl. Pts. | Bonus | TOTAL |
| Scored be   | sts com | e from CURRENT qualifying se  | easo | n        |                |         |          |       |       |
| 100m        | 28      | Kimarlie STEWART  | JR   | 10.15w   | (2.8)          | 4/12/25 | 0.8      | 0.29  | 1.09  |
| ▶ 110H      | 3       | Antoine ANDREWS   | JR   | 13.28w   | (2.3)          | 3/29/25 | 26       | 2.33  | 28.33 |
| ▶ 110H      | 9       | Sincere RHEA  | SR   | 13.48w   | (2.3)          | 3/29/25 | 14       | 0.97  | 14.97 |
| 200m        | 52      | Antoine ANDREWS   | JR   | 20.74    | (0.8)          | 4/12/25 | 0        | 0.09  | 0.09  |
| ▶ 400m      | 24      | Shaemar UTER  | JR   | 45.83    |                | 4/12/25 | 1        | 0.36  | 1.36  |
| ▶ 400H      | 11      | Oskar EDLUND  | SR   | 50.18    |                | 4/12/25 | 10       | 0.76  | 10.76 |
| ▶ 400H      | 14      | Mario PAUL  | JR   | 50.31    |                | 4/12/25 | 7        | 0.59  | 7.59  |
| Steeple     | 22      | Titus KIMARU  | FR   | 8:38.91  |                | 4/18/25 | 2        | 0.35  | 2.35  |
| 10,000m     | 8       | Ernest CHERUIYOT  | SO   | 27:45.65 |                | 4/18/25 | 16       | 1.01  | 17.01 |
| 4x100       | 13      | Jonathan Crawford, Antoine<br>Andrews, Josh Bour, Kimarlie<br>Stewart |      | 39.21    |                | 3/29/25 | 8        | 0.74  | 8.74  |
| 4x400       | 15      | Carl Hicks Jr., DeSean Boyce,<br>George Garcia, Shaemar Uter          |      | 3:04.52  |                | 3/29/25 | 6        | 0.72  | 6.72  |
| HJ          | 6       | Bradford (BJ) JENNINGS  | SO   | 2.20m    | 7-21/2         | 4/19/25 | 20       | 1.30  | 21.30 |
| HJ          | 36      | Aleksandr GERASIMOV   | so   | 2.13m    | 6-11¾          | 4/12/25 | 0.4      | 0.02  | 0.42  |
| PV          | 12      | Sean GRIBBLE  | SO   | 5.48m    | 17-11¾         | 4/12/25 | 9        | 0.99  | 9.99  |
| <b>▶</b> TJ | 49      | Garison BREEDING  | SR   | 15.40m   | 50-61/4 (-1.7) | 4/19/25 | 0.025    | 0.00  | 0.03  |
| <b>S</b> P  | 21      | David (Trey) WILSON   | SO   | 18.98m   | 62-31/4        | 3/29/25 | 2.5      | 0.37  | 2.87  |
| DISC        | 18      | Oscar RODRIGUEZ   | SR   | 59.11m   | 193-11         | 3/22/25 | 4        | 0.22  | 4.22  |
| <b>JAV</b>  | 16      | Adam DUBOIS   | JR   | 72.03m   | 236-4          | 4/12/25 | 5        | 0.60  | 5.60  |
|             |         |   | ΤE   | XAS TE   | CH TFRI T      | eam Tot | al       | 14    | 3.43  |



# **National TFRI Team Summary**



as of 4/22/25 12:01 AM ET

### MEN - 2025 Checkpoint #4, April 22

**Florida** 11

3

**Auburn** SEC

| - 1 | 1   | Μ | ۰ | 29 |  |
|-----|-----|---|---|----|--|
| - 1 | _ v | v | ٠ | 23 |  |

| _          |          | SEC  |      |         |            |          |          | LW    | : 8   |
|------------|----------|--|------|---------|------------|----------|----------|-------|-------|
| Event      | NQR      | Athlete  | Yr   | Seasor  | Qual. Best | Date     | Pl. Pts. | Bonus | TOTAL |
| Scored b   | ests com | ne from CURRENT qualifying s                                       | easo | n       |            |          |          |       |       |
| ▶ 100m     | 21       | Jaden WILEY  | FR   | 10.13w  | (2.6)      | 4/19/25  | 2.5      | 0.36  | 2.86  |
| ▶ 110H     | 2        | Demaris WATERS   | JR   | 13.21   | (0.7)      | 4/5/25   | 28       | 2.87  | 30.87 |
| ▶ 200m     | 34       | Justin BRAUN   | JR   | 20.65   | (0.4)      | 4/5/25   | 0.5      | 0.23  | 0.73  |
| ▶ 400m     | 8        | Justin BRAUN   | JR   | 45.37   |            | 4/19/25  | 16       | 1.10  | 17.10 |
| ▶ 400m     | 19       | Ashton SCHWARTZMAN   | SR   | 45.76   |            | 4/5/25   | 3.5      | 0.47  | 3.97  |
| ▶ 400m     | 34       | Reheem HAYLES  | SR   | 46.01   |            | 4/5/25   | 0.5      | 0.22  | 0.72  |
| ▶ 400m     | 39       | Rios PRUDE   | SO   | 46.07   |            | 4/19/25  | 0.275    | 0.17  | 0.45  |
| ▶ 400m     | 54       | Malique SMITH-BAND   | SO   | 46.24   |            | 4/19/25  | 0        | 0.04  | 0.04  |
| ▶ 800m     | 15       | Ryan MASEMAN   | SR   | 1:46.76 |            | 4/5/25   | 6        | 0.66  | 6.66  |
| ▶ 800m     | 26       | Joe WESTER   | SR   | 1:47.34 |            | 4/5/25   | 0.9      | 0.31  | 1.21  |
| ▶ 800m     | 53       | Gavin NELSON   | SO   | 1:47.98 |            | 4/19/25  | 0        | 0.11  | 0.11  |
| ▶ 800m     | 58       | Miguel PANTOJAS  | SO   | 1:48.11 |            | 4/19/25  | 0        | 0.06  | 0.06  |
| 4x100      | 11       | Justin Braun, Garrett Fox,<br>Malique Smith-Band, Jaden<br>Wiley   |      | 39.12   |            | 4/19/25  | 10       | 0.94  | 10.94 |
| 4x400      | 1        | Ashton Schwartzman, Justin<br>Braun, Rios Prude, Jenoah<br>McKiver |      | 3:01.52 |            | 4/19/25  | 30       | 3.21  | 33.21 |
| ▶ TJ       | 29       | Jaden LIPPETT  | FR   | 15.54m  | 51-0 (0.8) | 3/27/25  | 0.75     | 0.17  | 0.92  |
| DISC       | 23       | Jacob LEMMON   | SR   | 58.80m  | 192-11     | 3/28/25  | 1.5      | 0.15  | 1.65  |
| <b>JAV</b> | 4        | Leikel CABRERA GAY   | SO   | 77.84m  | 255-5      | 4/19/25  | 24       | 2.58  | 26.58 |
|            |          |  |      | FLORI   | DA TFRI    | Team Tot | al       | 13    | 8.07  |

| Event       | NQR      | Athlete   | Yr  | Seasor | n Qual. Best | Date    | Pl. Pts. | Bonus | TOTAL |
|-------------|----------|---|-----|--------|--------------|---------|----------|-------|-------|
| Scored b    | ests com | e from CURRENT qualifying se  | aso | n      |              |         |          |       |       |
| 100m        | 4        | Kanyinsola AJAYI  | SO  | 9.96   | (1.9)        | 4/19/25 | 24       | 1.83  | 25.83 |
| 100m        | 16       | Israel OKON   | FR  | 10.07  | (-0.6)       | 4/19/25 | 5        | 0.79  | 5.79  |
| 100m        | 43       | Ian MYERS   | JR  | 10.22w | (4.0)        | 4/19/25 | 0.175    | 0.04  | 0.22  |
| 200m        | 1        | Makanakaishe CHARAMBA   | SR  | 19.99  | (-0.8)       | 4/19/25 | 30       | 2.78  | 32.78 |
| 200m        | 10       | Dario MATAU   | SR  | 20.45  | (-0.8)       | 4/19/25 | 12       | 0.83  | 12.83 |
| 200m        | 63       | Azeem FAHMI   | JR  | 20.79  | (0.1)        | 4/5/25  | 0        | 0.01  | 0.01  |
| 4x100       | 1        | Azeem Fahmi, Kanyinsola Ajayi,<br>Dario Matau, Makanakaishe<br>Charamba |     | 38.39  |              | 4/19/25 | 30       | 3.14  | 33.14 |
| LJ          | 12       | Jay AVERY   | SO  | 7.80m  | 25-7¼ (0.2)  | 3/27/25 | 9        | 0.76  | 9.76  |
| <b>▶</b> LJ | 21       | Aaron DAVIS II  | SO  | 7.72m  | 25-4 (-0.6)  | 4/11/25 | 2.5      | 0.39  | 2.89  |
| <b>S</b> P  | 24       | Matthew RUEFF   | JR  | 18.81m | 61-81/2      | 4/19/25 | 1        | 0.20  | 1.20  |
| DISC        | 16       | Seth ALLEN  | JR  | 59.30m | 194-7        | 4/5/25  | 5        | 0.26  | 5.26  |
| НТ          | 19       | Kyle BROWN  | SR  | 67.40m | 221-2        | 4/19/25 | 3.5      | 0.25  | 3.75  |
| <b>▶</b> HT | 46       | Kyle MOISON   | SR  | 64.53m | 211-9        | 4/5/25  | 0.1      | 0.00  | 0.10  |



**JAV** 

**▶** DEC

40

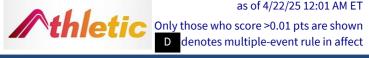
29

Sam JENNINGS

Jaden ROSKELLEY

### **USTFCCCA NCAA Division I Outdoor Track & Field**

# **National TFRI Team Summary**



as of 4/22/25 12:01 AM ET

### MEN - 2025 Checkpoint #4, April 22

**BYU 13 Big 12** 

LW: 9

**LSU** SEC

LW: 16

| Event     | NQR     | Athlete  | Yr   | Seasor   | Qual. Best    | Date    | Pl. Pts. | Bonus | TOTAL |
|-----------|---------|--|------|----------|---------------|---------|----------|-------|-------|
| Scored be | sts com | e from CURRENT qualifying s                              | easo | n        |               |         |          |       |       |
| ▶ 400m    | 58      | Trey JACKSON   | SR   | 46.27    |               | 4/19/25 | 0        | 0.02  | 0.02  |
| ▶ 800m    | 8       | Tyler MATHEWS  | FR   | 1:46.20  |               | 4/18/25 | 16       | 1.11  | 17.11 |
| ▶ 800m    | 17      | Sebastian FERNANDEZ                                      | SR   | 1:46.79  |               | 4/18/25 | 4.5      | 0.64  | 5.14  |
| 1500m     | 31      | Carter CUTTING   | SO   | 3:39.09  |               | 4/18/25 | 0.65     | 0.29  | 0.94  |
| Steeple   | 12      | Isaac HEDENGREN  | SO   | 8:32.86  |               | 4/5/25  | 9        | 0.89  | 9.89  |
| Steeple   | 14      | Landon HEEMEYER  | FR   | 8:34.51  |               | 4/5/25  | 7        | 0.69  | 7.69  |
| Steeple   | 41      | James CORRIGAN   | JR   | 8:43.57  |               | 3/22/25 | 0.225    | 0.07  | 0.30  |
| ▶ 5000m   | 13      | James CORRIGAN   | JR   | 13:27.39 | )             | 4/5/25  | 8        | 0.68  | 8.6   |
| ▶ 5000m   | 14      | Joey NOKES   | SR   | 13:27.89 |               | 4/5/25  | 7        | 0.64  | 7.6   |
| ▶ 5000m   | 20      | Creed THOMPSON   | JR   | 13:29.22 |               | 4/5/25  | 3        | 0.53  | 3.5   |
| ▶ 5000m   | 45      | Luke GRUNDVIG  | JR   | 13:36.55 | i             | 4/5/25  | 0.125    | 0.10  | 0.2   |
| ▶ 10,000m | 3       | Casey CLINGER  | SR   | 27:11.00 | )             | 3/29/25 | 26       | 2.64  | 28.6  |
| 10,000m   | 24      | Joey NOKES   | SR   | 28:06.44 |               | 4/18/25 | 1        | 0.31  | 1.3   |
| ▶ 10,000m | 29      | Creed THOMPSON   | JR   | 28:14.08 | }             | 4/18/25 | 0.75     | 0.17  | 0.92  |
| 4x400     | 7       | Eli Hazlett, Josh Taylor, Jonah<br>Heimuli, Trey Jackson |      | 3:03.05  |               | 4/19/25 | 18       | 1.80  | 19.80 |
| LJ        | 16      | Jaden ROSKELLEY  | SO   | 7.75m    | 25-51/4 (0.5) | 4/19/25 | 5        | 0.52  | 5.52  |
| <b>SP</b> | 13      | Danny BRYANT   | SR   | 19.42m   | 63-8¾         | 4/19/25 | 8        | 0.83  | 8.8   |
| DISC      | 30      | Danny BRYANT   | SR   | 57.61m   | 189-0         | 4/5/25  | 0.7      | 0.00  | 0.70  |

FR 67.76m 222-4

SO 7,278

3/22/25

3/29/25

**BYU TFRI Team Total** 

0.25 0.00

0.75 0.00

0.25

0.75

127.86

| Event        | NQR       | Athlete  | Yr   | Seasor  | n Qual. Best | Date     | Pl. Pts. | Bonus | TOTAL |
|--------------|-----------|--|------|---------|--------------|----------|----------|-------|-------|
| Scored       | bests com | e from CURRENT qualifying se                                       | easo | n       |              |          |          |       |       |
| ▶ 100m       | 7         | Jelani WATKINS   | FR   | 10.01w  | (2.1)        | 3/29/25  | 18       | 1.29  | 19.29 |
| ▶ 100m       | 21        | Jaiden REID  | so   | 10.13w  | (2.9)        | 3/29/25  | 2.5      | 0.36  | 2.86  |
| ▶ 100m       | 21        | Myles THOMAS   | JR   | 10.13   | (1.9)        | 4/19/25  | 2.5      | 0.36  | 2.86  |
| ▶ 110H       | 5         | Jahiem STERN   | JR   | 13.43   | (0.1)        | 4/19/25  | 22       | 1.23  | 23.23 |
| ▶ 110H       | 8         | Matthew SOPHIA   | SR   | 13.46   | (0.1)        | 4/19/25  | 16       | 1.07  | 17.07 |
| ▶ 200m       | 6         | Jaiden REID  | SO   | 20.33w  | (2.2)        | 4/4/25   | 20       | 1.20  | 21.20 |
| ▶ 200m       | 31        | Jelani WATKINS   | FR   | 20.61   | (1.1)        | 4/19/25  | 0.65     | 0.33  | 0.98  |
| ▶ 4x100      | 7         | Jordan Turner, Jelani Watkins,<br>Myles Thomas, Jaiden Reid        |      | 38.77   |              | 4/19/25  | 18       | 1.81  | 19.81 |
| ▶ 4x400      | 12        | Jeremiah Walker, Shakeem<br>McKay, Gregory Prince, Amal<br>Glasgow |      | 3:04.31 |              | 4/19/25  | 9        | 0.84  | 9.84  |
| HJ           | 14        | Kameron FRANKLIN   | FR   | 2.17m   | 7-11/2       | 3/29/25  | 7        | 0.58  | 7.58  |
| DISC         | 25        | Chad HENDRICKS   | FR   | 58.65m  | 192-5        | 4/4/25   | 0.95     | 0.11  | 1.06  |
| <b>▶</b> JAV | 43        | Paul CATALANATTO JR.   | FR   | 67.29m  | 220-9        | 3/29/25  | 0.175    | 0.00  | 0.18  |
|              |           |  |      | 1       | SII TERI T   | Team Tot | al       | 12    | 5 96  |



# **National TFRI Team Summary**



as of 4/22/25 12:01 AM ET

### MEN - 2025 Checkpoint #4, April 22

**Alabama 15** SEC

|  | L | V | V | : | 14 |
|--|---|---|---|---|----|
|--|---|---|---|---|----|

| Event     | NQR      | Athlete   | Yr  | Season   | Qual. Best | Date    | Pl. Pts. | Bonus | TOTAL |
|-----------|----------|---|-----|----------|------------|---------|----------|-------|-------|
| Scored be | sts come | from CURRENT qualifying se  | aso | n        |            |         |          |       |       |
| ▶ 800m    | 31       | Oussama EL BOUCHAYBY  | JR  | 1:47.48  |            | 3/22/25 | 0.65     | 0.27  | 0.92  |
| Steeple   | 47       | Ezekiel PITIRENG  | FR  | 8:44.99  |            | 4/5/25  | 0.075    | 0.00  | 0.08  |
| ▶ 5000m   | 11       | Dismus LOKIRA   | FR  | 13:25.16 |            | 4/5/25  | 10       | 0.86  | 10.86 |
| ▶ 5000m   | 35       | Victor KIPROP   | SR  | 13:34.91 |            | 4/18/25 | 0.45     | 0.17  | 0.62  |
| ▶ 5000m   | 54       | Ahmed IBRAHIM   | SR  | 13:37.58 |            | 4/5/25  | 0        | 0.06  | 0.06  |
| ▶ 5000m   | 61       | Dennis KIPRUTO  | SO  | 13:37.99 |            | 4/18/25 | 0        | 0.04  | 0.04  |
| 10,000m   | 9        | Dismus LOKIRA   | FR  | 27:47.20 |            | 4/18/25 | 14       | 0.95  | 14.95 |
| ▶ 10,000m | 20       | Dennis KIPRUTO  | SO  | 27:58.10 |            | 4/5/25  | 3        | 0.54  | 3.54  |
| 4x400     | 10       | Donald Chiyangwa, Samuel<br>Ogazi, Oussama El Bouchayby,<br>Peter Diebold |     | 3:03.32  |            | 4/19/25 | 12       | 1.55  | 13.55 |
| ▶ SP      | 7        | Trevor GUNZELL  | JR  | 19.80m   | 64-111/2   | 3/22/25 | 18       | 1.45  | 19.45 |
| SP        | 17       | Christopher YOUNG   | JR  | 19.27m   | 63-2¾      | 4/19/25 | 4.5      | 0.68  | 5.18  |
| SP        | 19       | Christopher CRAWFORD  | JR  | 19.07m   | 62-6¾      | 3/29/25 | 3.5      | 0.47  | 3.97  |
| DISC      | 3        | Trevor GUNZELL  | JR  | 63.88m   | 209-7      | 4/19/25 | 26       | 1.84  | 27.84 |
| DISC      | 11       | Christopher YOUNG   | JR  | 61.36m   | 201-4      | 4/19/25 | 10       | 0.74  | 10.74 |
| DISC      | 14       | Christopher CRAWFORD  | JR  | 60.06m   | 197-1      | 4/19/25 | 7        | 0.44  | 7.44  |
| ► HT      | 30       | Robert DECKER   | SR  | 66.34m   | 217-8      | 4/12/25 | 0.7      | 0.04  | 0.74  |
| ► HT      | 41       | Ruben BANKS   | SR  | 64.87m   | 212-10     | 4/19/25 | 0.225    | 0.00  | 0.23  |
| DEC       | 38       | John LANDERS  | JR  | 7,186    |            | 3/29/25 | 0.3      | 0.00  | 0.30  |

| <b>L6</b> | Oklahoma |
|-----------|----------|
|           | SEC      |

|  |  | LW | : 17 |
|--|--|----|------|
|  |  |    |      |

| Event       | NQR       | Athlete                     | Yr   | Season   | Qual. Best    | Date    | Pl. Pts. | Bonus | TOTAL |
|-------------|-----------|-----------------------------|------|----------|---------------|---------|----------|-------|-------|
| Scored b    | ests come | e from CURRENT qualifying s | easo | n        |               |         |          |       |       |
| ▶ 400m      | 48        | Samuel TOILI                | FR   | 46.16    |               | 4/19/25 | 0.05     | 0.10  | 0.15  |
| ▶ 5000m     | 65        | Ronald NGETICH              | FR   | 13:38.67 |               | 4/18/25 | 0        | 0.01  | 0.01  |
| HJ          | 14        | Kyren WASHINGTON            | SO   | 2.17m    | 7-11/2        | 4/4/25  | 7        | 0.58  | 7.58  |
| HJ          | 24        | Julian MCCULLOUGH           | FR   | 2.15m    | 7-1/2         | 3/22/25 | 1        | 0.30  | 1.30  |
| HJ          | 36        | Tyson RITZ                  | SO   | 2.13m    | 6-11¾         | 4/19/25 | 0.4      | 0.02  | 0.42  |
| ▶ PV        | 34        | Hilton GREEN                | SO   | 5.30m    | 17-41/2       | 3/22/25 | 0.5      | 0.00  | 0.50  |
| ▶ PV        | 34        | Colton RHODES               | JR   | 5.30m    | 17-41/2       | 4/4/25  | 0.5      | 0.00  | 0.50  |
| <b>▶</b> LJ | 13        | Anthony RILEY               | SR   | 7.77mw   | 25-6 (3.4)    | 4/19/25 | 8        | 0.60  | 8.60  |
| LJ          | 24        | Niqualas CHEW               | FR   | 7.70m    | 25-31/4 (1.4) | 4/19/25 | 1        | 0.31  | 1.31  |
| <b>▶</b> TJ | 1         | Brandon GREEN               | JR   | 16.92mw  | 55-61/4 (2.3) | 3/26/25 | 30       | 5.02  | 35.02 |
| <b>▶</b> TJ | 36        | Awakhiwe NDLOVU             | JR   | 15.48mw  | 50-9½ (3.4)   | 3/21/25 | 0.4      | 0.07  | 0.47  |
| ▶ SP        | 10        | Ralford MULLINGS            | JR   | 19.56m   | 64-21/4       | 4/19/25 | 12       | 0.98  | 12.98 |
| ▶ SP        | 12        | Tucker SMITH                | JR   | 19.46m   | 63-101/4      | 4/19/25 | 9        | 0.87  | 9.87  |
| ▶ SP        | 31        | Will DIBO                   | JR   | 18.69m   | 61-4          | 4/19/25 | 0.65     | 0.07  | 0.72  |
| DISC        | 2         | Ralford MULLINGS            | JR   | 69.13m   | 226-10        | 3/29/25 | 28       | 5.31  | 33.31 |
| DISC        | 44        | Brendon SEE                 | SO   | 56.76m   | 186-3         | 4/19/25 | 0.15     | 0.00  | 0.15  |
| DISC        | 46        | Will DIBO                   | JR   | 56.57m   | 185-7         | 4/19/25 | 0.1      | 0.00  | 0.10  |
| ▶ JAV       | 29        | Daniel DOHENY               | SR   | 69.12m   | 226-9         | 4/19/25 | 0.75     | 0.00  | 0.75  |
| <b>JAV</b>  | 46        | Henry MARTIN                | FR   | 66.86m   | 219-4         | 4/4/25  | 0.1      | 0.00  | 0.10  |
|             |           |                             | 0    | KLAHOL   | MA TEDIT      | oam Tot | al       | 111   | 3 86  |



# **National TFRI Team Summary**



as of 4/22/25 12:01 AM ET

### MEN — 2025 Checkpoint #4, April 22

Ole Miss

11

18

## **Mississippi State**



LW: 12

SEC

| Event        | NQR      | Athlete  | Yr  | Seasor  | Qual. Best  | Date    | Pl. Pts. | Bonus | TOTAL |  |  |
|--------------|----------|--|-----|---------|-------------|---------|----------|-------|-------|--|--|
| Scored b     | ests con | ne from CURRENT qualifying se  | aso | n       |             |         |          |       |       |  |  |
| ▶ 100m       | 19       | Adekalu FAKOREDE   | FR  | 10.11   | (1.5)       | 3/22/25 | 3.5      | 0.50  | 4.00  |  |  |
| ▶ 200m       | 60       | Kennedy STRINGFELLOW   | SO  | 20.77   | (1.2)       | 3/22/25 | 0        | 0.04  | 0.04  |  |  |
| ▶ 400H       | 9        | Alfonso HALE JR.   | SR  | 50.13   |             | 4/5/25  | 14       | 0.83  | 14.83 |  |  |
| ▶ 400H       | 18       | Christion BARKER   | JR  | 50.42   |             | 4/5/25  | 4        | 0.50  | 4.50  |  |  |
| ▶ 800m       | 3        | Abdullahi HASSAN   | SR  | 1:45.39 |             | 4/19/25 | 26       | 1.91  | 27.91 |  |  |
| ▶ 800m       | 38       | Louis VERCUEIL   | SR  | 1:47.65 |             | 4/19/25 | 0.3      | 0.21  | 0.51  |  |  |
| 4x100        | 16       | Adekalu Fakorede, Cyrus<br>Jacobs Jr, Michael Gizzi,<br>William Aguessy  |     | 39.32   |             | 3/22/25 | 5        | 0.49  | 5.49  |  |  |
| 4x400        | 25       | Sherman Hawkins, Cooper<br>Rodgers, Abdullahi Hassan,<br>Cyrus Jacobs Jr |     | 3:06.84 |             | 4/19/25 | 0.95     | 0.00  | 0.95  |  |  |
| <b>▶</b> LJ  | 19       | Kennedy STRINGFELLOW   | SO  | 7.73m   | 25-4½ (1.0) | 3/20/25 | 3.5      | 0.44  | 3.94  |  |  |
| ▶ JAV        | 15       | Remi ROUGETET  | SR  | 72.37m  | 237-5       | 4/12/25 | 6        | 0.67  | 6.67  |  |  |
| <b>▶</b> JAV | 25       | Tuomas NARHI   | FR  | 69.67m  | 228-7       | 4/12/25 | 0.95     | 0.07  | 1.02  |  |  |
| <b>DEC</b>   | 1        | Peyton BAIR  | JR  | 8,111   |             | 4/12/25 | 30       | 5.27  | 35.27 |  |  |
|              |          | MISSISSIPPI STATE TFRI Team Total 105.14                                 |     |         |             |         |          |       |       |  |  |

|             |         | SEC   |     |          |            |         |          | LW    | : 28  |
|-------------|---------|---|-----|----------|------------|---------|----------|-------|-------|
| Event       | NQR     | Athlete   | Yr  | Season   | Qual. Best | Date    | Pl. Pts. | Bonus | TOTAL |
| Scored be   | sts cor | ne from CURRENT qualifying se                                 | aso | n        |            |         |          |       |       |
| ▶ 100m      | 18      | Joseph MICHEL   | JR  | 10.10w   | (2.6)      | 4/19/25 | 4        | 0.57  | 4.57  |
| ▶ 800m      | 39      | Max ARMSTRONG   | FR  | 1:47.68  |            | 4/19/25 | 0.275    | 0.20  | 0.48  |
| ▶ 800m      | 40      | Carson TURNER   | JR  | 1:47.69  |            | 4/19/25 | 0.25     | 0.20  | 0.45  |
| ▶ 5000m     | 12      | Toby GILLEN   | SR  | 13:26.92 |            | 4/5/25  | 9        | 0.72  | 9.72  |
| ▶ 5000m     | 50      | Kidus MISGINA   | SR  | 13:37.29 |            | 4/19/25 | 0.01     | 0.07  | 0.08  |
| ▶ 5000m     | 63      | Evan THORNTON-SHERMAN   | JR  | 13:38.09 |            | 4/5/25  | 0        | 0.04  | 0.04  |
| ▶ 10,000m   | 36      | Kidus MISGINA   | SR  | 28:20.19 |            | 4/5/25  | 0.4      | 0.06  | 0.46  |
| 4x100       | 39      | Joseph Michel, Jordan Urrutia,<br>Wesley Todd, Tarique Wright |     | 39.71    |            | 3/22/25 | 0.275    | 0.01  | 0.28  |
| 4x400       | 44      | Wesley Todd, Max Armstrong,<br>Carson Turner, Jordan Urrutia  |     | 3:07.91  |            | 4/5/25  | 0.15     | 0.00  | 0.15  |
| HJ          | 6       | Arvesta TROUPE  | JR  | 2.20m    | 7-21/2     | 3/29/25 | 20       | 1.30  | 21.30 |
| PV          | 34      | John KENDRICKS  | SO  | 5.30m    | 17-41/2    | 4/19/25 | 0.5      | 0.00  | 0.50  |
| ▶ PV        | 34      | Drew O'CONNOR   | SR  | 5.30m    | 17-41/2    | 3/29/25 | 0.5      | 0.00  | 0.50  |
| PV          | 47      | Logan KELLEY  | JR  | 5.28m    | 17-3¾      | 4/5/25  | 0.075    | 0.00  | 0.08  |
| ▶ SP        | 1       | Tarik O'HAGAN   | JR  | 20.75m   | 68-1       | 4/19/25 | 30       | 4.09  | 34.09 |
| <b>SP</b>   | 38      | Mason HICKEL  | JR  | 18.52m   | 60-91/4    | 3/29/25 | 0.3      | 0.00  | 0.30  |
| ► HT        | 6       | Tarik O'HAGAN   | JR  | 74.54m   | 244-7      | 4/19/25 | 20       | 2.28  | 22.28 |
| ▶ HT        | 11      | Jake DALTON   | SR  | 69.72m   | 228-9      | 4/19/25 | 10       | 0.73  | 10.73 |
| ► HT        | 14      | Bryson SMITH  | SR  | 69.12m   | 226-9      | 4/5/25  | 7        | 0.60  | 7.60  |
| <b>▶</b> HT | 49      | Mason HICKEL  | JR  | 64.06m   | 210-2      | 4/19/25 | 0.025    | 0.00  | 0.03  |
|             |         |   |     | OLE MI   | SS TFRI T  | eam Tot | al       | 11    | 3.63  |



Event NOR

28

33

44

13

2

48

10

16

14

42

30

36

38

▶ 100m

▶ 110H

▶ 200m

▶ 200m

▶ 400m

▶ 400m

▶ 400H

▶ 400H

4x100

4x400

▶ HJ

► HJ

LJ

LJ

**▶** LJ

▶ SP

#### **USTFCCCA NCAA Division I Outdoor Track & Field**

## **National TFRI Team Summary**

SO 10.15

SO 20.64

JR 20.72

JR 45.59

SO 46.14

JR 48.79

JR **51.17** 

39.01

3:04.63

SO 2.17m

JR 2.12m

SR 7.67m

SO 7.62m

SR 7.61m

SO 18.50m 60-81/2

JR 13.07w

Season Oual, Best

(1.9)

(2.3)

(-0.8)

(0.9)

7-11/2

6-111/2

25-2 (1.3)

25-0 (1.3)

24-11¾ (-0.6) **4/19/25** 

TEXAS TFRI Team Total

Date

4/19/25

3/29/25

4/19/25

3/29/25

4/19/25

4/19/25

4/19/25

4/19/25

4/19/25

4/19/25

3/29/25

3/29/25

3/26/25

3/29/25

4/19/25



as of 4/22/25 12:01 AM ET

denotes multiple-event rule in affect

#### MEN - 2025 Checkpoint #4, April 22

20

**Texas** 19 SEC

Athlete

Scored bests come from CURRENT qualifying season

Xavier BUTLER

Xavier BUTLER

Logan POPELKA

Logan POPELKA

Nabil TEZKRATT

Kody BLACKWOOD

Damon FRABOTTA

Kendrick Smallwood, Logan

Popelka, Xavier Butler, Almond

Nabil Tezkratt, Logan Popelka,

Kody Blackwood, Xavier Butler

Osawese AGBONKONKON

Solomon WASHINGTON

Dylan LINEBERGER

**Brennen MCHENRY** 

Michael PINONES

Kelsey DANIEL

Kendrick SMALLWOOD

0.8 0.29

0.55 0.24

0.15 0.12

0.05 0.01

5 0.65

7 0.58

0.2 0.00

0.7 0.19

0.4 0.00

0.25 0.00

0.3 0.00

3.11

12 1.20 **13.20** 

30 3.98

0.15 0.12

> 8 0.74

1.09

33.98

0.79

0.27

8.74

0.27

0.06

5.65

7.58

0.20

0.89

0.40

0.30

0.25

104.77

31.11

|          | LW    | :20   |
|----------|-------|-------|
| Pl. Pts. | Bonus | TOTAL |

## Washington

**Big Ten** 

LW: 51

| Event       | NQR                              | Athlete                      | Yr   | Season   | Season Qual. Best |         | Pl. Pts. | Bonus | TOTAL |  |  |
|-------------|----------------------------------|------------------------------|------|----------|-------------------|---------|----------|-------|-------|--|--|
| Scored be   | ests con                         | ne from CURRENT qualifying s | easo | n        |                   |         |          |       |       |  |  |
| ▶ 400H      | 43                               | Ambodai LIGONS               | FR   | 51.10    |                   | 4/19/25 | 0.175    | 0.06  | 0.23  |  |  |
| ▶ 800m      | 7                                | Kyle REINHEIMER              | SR   | 1:46.09  |                   | 4/18/25 | 18       | 1.22  | 19.22 |  |  |
| ▶ 1500m     | 4                                | Nathan GREEN                 | SR   | 3:35.52  |                   | 4/18/25 | 24       | 1.50  | 25.50 |  |  |
| ▶ 1500m     | 17                               | Ronan MCMAHON-STAGGS         | SR   | 3:38.23  |                   | 4/18/25 | 4.5      | 0.55  | 5.05  |  |  |
| ▶ 1500m     | 18                               | Rhys HAMMOND                 | SR   | 3:38.24  |                   | 4/18/25 | 4        | 0.54  | 4.54  |  |  |
| ▶ 1500m     | 36                               | Martin BARCO                 | FR   | 3:39.72  |                   | 4/18/25 | 0.4      | 0.18  | 0.58  |  |  |
| ▶ Steeple   | 39                               | Isaac BRIGGS                 | SO   | 8:43.26  |                   | 4/19/25 | 0.275    | 0.09  | 0.36  |  |  |
| ▶ 5000m     | 28                               | Acer IVERSON                 | SR   | 13:33.67 |                   | 4/18/25 | 0.8      | 0.22  | 1.02  |  |  |
| ▶ 5000m     | 36                               | Evan JENKINS                 | SO   | 13:35.03 |                   | 4/18/25 | 0.4      | 0.16  | 0.56  |  |  |
| ▶ 5000m     | 51                               | Jamar DISTEL                 | SO   | 13:37.54 |                   | 4/18/25 | 0        | 0.06  | 0.06  |  |  |
| ▶ 10,000m   | 27                               | Evan JENKINS                 | SO   | 28:11.13 |                   | 4/5/25  | 0.85     | 0.22  | 1.07  |  |  |
| ▶ PV        | 4                                | Scott TONEY                  | SR   | 5.55m    | 18-21/2           | 3/29/25 | 24       | 2.01  | 26.01 |  |  |
| ▶ PV        | 27                               | Mathis BRESKO                | SR   | 5.35m    | 17-61/2           | 3/29/25 | 0.85     | 0.13  | 0.98  |  |  |
| <b>▶</b> LJ | 38                               | Prestin ARTIS                | JR   | 7.61m    | 24-11¾ (0.5)      | 4/4/25  | 0.3      | 0.00  | 0.30  |  |  |
| <b>DEC</b>  | 16                               | Jami SCHLUETER               | SR   | 7,562    |                   | 4/19/25 | 5        | 0.76  | 5.76  |  |  |
|             | WASHINGTON TFRI Team Total 91.25 |                              |      |          |                   |         |          |       |       |  |  |

21

### Florida State **ACC**



LW: 13

| Event                         | NQR      | Athlete   | Yr   | Seasor | Qual. Best  | Date    | Pl. Pts. | Bonus | TOTAL |
|-------------------------------|----------|---|------|--------|-------------|---------|----------|-------|-------|
| Scored b                      | ests com | e from CURRENT qualifying so                                | easo | n      |             |         |          |       |       |
| ▶ 100m                        | 8        | Neo MOSEBI  | SO   | 10.03w | (2.2)       | 4/5/25  | 16       | 1.07  | 17.07 |
| ▶ 110H                        | 13       | Andre KORBMACHER  | SO   | 13.52  | (0.7)       | 4/5/25  | 8        | 0.77  | 8.77  |
| ▶ 400m                        | 37       | Micahi DANZY  | FR   | 46.03  |             | 3/28/25 | 0.35     | 0.20  | 0.55  |
| ▶ 4x100                       | 15       | Jaiden Rollins, Neo Mosebi,<br>Micahi Danzy, Amare Williams |      | 39.23  |             | 4/5/25  | 6        | 0.69  | 6.69  |
| <b>▶</b> LJ                   | 4        | Curtis WILLIAMS   | JR   | 7.96m  | 26-1½ (0.4) | 3/28/25 | 24       | 2.16  | 26.16 |
| <b>▶</b> TJ                   | 3        | Kyvon TATHAM  | JR   | 16.37m | 53-8½ (1.6) | 4/4/25  | 26       | 2.49  | 28.49 |
| FLORIDA STATE TFRI Team Total |          |   |      |        |             |         |          | 8     | 7.75  |



▶ HT

**▶** JAV

**DEC** 

26

34

Austin BUSCH

Mike STEIN

Sal CAPALDO

#### **USTFCCCA NCAA Division I Outdoor Track & Field**

# **National TFRI Team Summary**



as of 4/22/25 12:01 AM ET

### MEN - 2025 Checkpoint #4, April 22

**▶** LJ

▶ LJ

**▶** TJ

1

5

Lokesh SATHYANATHAN

Sir Jonathan SIMS

Gabriele TOSTI

| 22  |  | Arizona State  |   |  |            |   | 4                     | LW:                                  | <b>47</b><br>: 69                     |
|---|--|--|---|--|------------|---|-----------------------|--------------------------------------|---------------------------------------|
|   | NQR                                    | Athlete  | Yr  | •  | Qual. Best | Date                                      | Pl. Pts.              | Bonus                                | TOTAL                                 |
| Scored be                                 | ests co                                | me from CURRENT qualifying s   | easo                                      | n  |            |   |                       |                                      |                                       |
| 400m                                      | 2                                      | Jayden DAVIS   | SO  | 44.84  |            | 4/19/25                                   | 28                    | 2.37                                 | 30.37                                 |
| 400m                                      | 41                                     | Mateo MEDINA   | FR  | 46.10  |            | 4/19/25                                   | 0.225                 | 0.15                                 | 0.37                                  |
| 4x400                                     | 3                                      | Mateo Medina, Malik Franklin,<br>Nicholas Ramey, Jayden Davis  |   | 3:01.85  |            | 4/19/25                                   | 26                    | 2.90                                 | 28.90                                 |
| SP  | 5                                      | Brandon LLOYD  | SR  | 19.87m   | 65-21/4    | 4/19/25                                   | 22                    | 1.60                                 | 23.60                                 |
|   |  | _  | IZO                                       | NA STA   | I E I F KI | eum rot                                   | ui<br>,               | <u> </u>                             | 3 <b>.</b> 25                         |
| 23  | 3                                      | lowa<br>Big Ten  | 1 <b>Z</b> 0                              | NA STA   | TE TEKT    | eum roc                                   | ui.                   | LW                                   | 4                                     |
|   | 3<br>NQR                               | lowa   | Yr  |  | Qual. Best | Date Date                                 | Pl. Pts.              | LW                                   | <b>4</b><br>: 19                      |
| Event                                     | NQR                                    | lowa<br>Big Ten  | Yr  | Season   |            |   | ,                     | LW                                   | <b>4</b><br>: 19                      |
| Event<br>Scored be                        | NQR                                    | lowa<br>Big Ten  | Yr<br>easoi                               | Season   |            |   | ,                     | LW                                   | <b>4</b><br>: 19                      |
| Event                                     | NQR<br>ests co                         | lowa Big Ten  Athlete me from CURRENT qualifying so  | Yr<br>easoi<br>SR                         | Season<br>n  | Qual. Best | Date                                      | Pl. Pts.              | LW.                                  | 4: 19<br>TOTAL                        |
| Event Scored be                           | NQR<br>ests co                         | lowa Big Ten  Athlete me from CURRENT qualifying so Kalen WALKER   | Yr<br>easoi<br>SR<br>SO                   | Seasor<br>n<br>10.06   | Qual. Best | Date 4/19/25                              | <b>Pl. Pts.</b> 7     | LW: Bonus  0.86                      | 19<br>TOTAL<br>7.86                   |
| Event Scored be 100m 110H 400m            | NQR<br>ests cor<br>14<br>17            | Big Ten  Athlete me from CURRENT qualifying so Kalen WALKER Kai GRAVES-BLANKS                                | Yr<br>easol<br>SR<br>SO<br>SR             | Season<br>n<br>10.06<br>13.57w   | Qual. Best | Date 4/19/25 3/29/25                      | Pl. Pts. 7 4.5        | LW Bonus 0.86 0.53                   | 7.86<br>5.03                          |
| Event Scored be 100m 110H 400m 400H       | NQR<br>ests cor<br>14<br>17<br>34      | Athlete me from CURRENT qualifying so Kalen WALKER Kai GRAVES-BLANKS Zidane BROWN                            | Yr<br>easol<br>SR<br>SO<br>SR             | Seasor<br>n<br>10.06<br>13.57w<br>46.01<br>49.68                       | Qual. Best | Date 4/19/25 3/29/25 4/5/25               | Pl. Pts. 7 4.5 0.5    | LW.  Bonus  0.86  0.53  0.22         | 7.86<br>5.03<br>0.72                  |
| Event  Scored be 100m 110H 400m 400H 800m | NQR<br>ests col<br>14<br>17<br>34<br>6 | Athlete me from CURRENT qualifying so Kalen WALKER Kai GRAVES-BLANKS Zidane BROWN Isaac LEWIS                | Yr<br>easol<br>SR<br>SO<br>SR<br>SO<br>JR | Seasor<br>n<br>10.06<br>13.57w<br>46.01<br>49.68                       | Qual. Best | Date 4/19/25 3/29/25 4/5/25 4/5/25        | Pl. Pts. 7 4.5 0.5 20 | LW.  Bonus  0.86  0.53  0.22  1.43   | 7.86<br>5.03<br>0.72<br>21.43         |
| Event Scored be 100m 110H                 | NQR<br>ests col<br>14<br>17<br>34<br>6 | Athlete me from CURRENT qualifying so Kalen WALKER Kai GRAVES-BLANKS Zidane BROWN Isaac LEWIS Ryan SCHREINER | Yr<br>easol<br>SR<br>SO<br>SR<br>SO<br>JR | Season<br>n<br>10.06<br>13.57w<br>46.01<br>49.68<br>1:48.16<br>8:39.54 | Qual. Best | Date 4/19/25 3/29/25 4/5/25 4/5/25 4/5/25 | Pl. Pts. 7 4.5 0.5 20 | 0.86<br>0.53<br>0.22<br>1.43<br>0.05 | 7.86<br>5.03<br>0.72<br>21.43<br>0.05 |

SO 66.78m 219-1

JR 76.69m 251-7

SO 7,221

4/19/25

3/29/25

4/19/25

**IOWA TFRI Team Total** 

0.9 0.13

22 2.01 **24.01** 

0.00

1.03

0.50

82.04

| 0 / | Athlete<br>rom CURRENT quali<br>Alex SHERMAN     | <i>Yr</i><br>fying seasor   | •   | Qual. Best   | Date   | Pl. Pts.   |  |  |
|-----|--|---|---|--|--|--|--|--|
|     | Nam CHERMAN                                      |   | 1   |  |  |  |  |  |
|     | HEX SHEKMAN                                      | SR  | 50.51   |  | 4/12/25  | 3  | 0.44   | 3.   |
| 5 ( | Gage GOSE  | SO  | 51.12   |  | 4/12/25  | 0.125  | 0.05   | 0.   |
| 3 ( | Gary MARTIN                                      | JR  | 3:33.71   |  | 3/29/25  | 26   | 2.41   | 28.  |
| 6 . | James DONAHUE                                    | SO  | 3:39.72   |  | 4/19/25  | 0.4  | 0.18   | 0.   |
| 5   | Gary MARTIN                                      | JR  | 13:16.82  |  | 4/19/25  | 22   | 1.74   | 23   |
| 3 . | Justin WACHTEL                                   | SR  | 13:34.44  |  | 3/29/25  | 0.55   | 0.19   | 0.   |
| 9   | Andrew JONES                                     | JR  | 28:20.95  |  | 3/29/25  | 0.275  | 0.05   | 0.   |
| 2 ١ | Will ANTHONY                                     | SO  | 28:21.12  |  | 3/29/25  | 0.2  | 0.04   | 0.   |
| 7.  | Jeremiah NUBBE                                   | JR  | 73.04m  | 239-8  | 3/29/25  | 18   | 1.70   | 19   |
| 4 . | John FAY   | SR  | 64.59m  | 211-11   | 3/29/25  | 0.15   | 0.00   | 0  |
| 9 E | Ethan ROBINSON                                   | SR  | 7,531   |  | 4/12/25  | 3.5  | 0.67   | 4.   |
|     |  |   | VIRGIN  | IIA TFRI T   | eam Tot  | al   | 8  | 1.6  |
| Т   | arleton S  | tate  |   |  |  |  |  | 6  |
|     | AC   | tute  |   |  |  | 4  |  | •  |
|     | 66 J<br>66 (66 (76 (76 (76 (76 (76 (76 (76 (76 ( | James DONAHUE GARY MARTIN Justin WACHTEL Andrew JONES Will ANTHONY Jeremiah NUBBE John FAY Ethan ROBINSON | James DONAHUE SO Gary MARTIN JR Justin WACHTEL SR Andrew JONES JR Will ANTHONY SO Jeremiah NUBBE JR John FAY SR | 66 James DONAHUE SO 3:39.72 66 Gary MARTIN JR 13:16.82 67 Justin WACHTEL SR 13:34.44 69 Andrew JONES JR 28:20.95 62 Will ANTHONY SO 28:21.12 63 Justin WACHTEL SR 13:34.44 64 John FAY SR 64.59m 65 JR 75.31 66 JR 75.31 66 JR 75.31 | 66       James DONAHUE       SO 3:39.72         56       Gary MARTIN       JR 13:16.82         33       Justin WACHTEL       SR 13:34.44         99       Andrew JONES       JR 28:20.95         22       Will ANTHONY       SO 28:21.12         Jeremiah NUBBE       JR 73.04m 239-8         John FAY       SR 64.59m 211-11         99       Ethan ROBINSON       SR 7,531         VIRGINIA TFRITA | 66       James DONAHUE       SO 3:39.72       4/19/25         65       Gary MARTIN       JR 13:16.82       4/19/25         33       Justin WACHTEL       SR 13:34.44       3/29/25         9       Andrew JONES       JR 28:20.95       3/29/25         2       Will ANTHONY       SO 28:21.12       3/29/25         3       Jeremiah NUBBE       JR 73.04m 239-8       3/29/25         4       John FAY       SR 64.59m 211-11       3/29/25         9       Ethan ROBINSON       SR 7,531       4/12/25         VIRGINIA TFRI Team Tot | 66       James DONAHUE       SO       3:39.72       4/19/25       0.4         65       Gary MARTIN       JR       13:16.82       4/19/25       22         33       Justin WACHTEL       SR       13:34.44       3/29/25       0.55         9       Andrew JONES       JR       28:20.95       3/29/25       0.275         2       Will ANTHONY       SO       28:21.12       3/29/25       0.2         2       Jeremiah NUBBE       JR       73.04m       239-8       3/29/25       18         4       John FAY       SR       64.59m       211-11       3/29/25       0.15         9       Ethan ROBINSON       SR       7,531       4/12/25       3.5         VIRGINIA TFRI Team Total | 66       James DONAHUE       SO       3:39.72       4/19/25       0.4       0.18         65       Gary MARTIN       JR       13:16.82       4/19/25       22       1.74         33       Justin WACHTEL       SR       13:34.44       3/29/25       0.55       0.19         99       Andrew JONES       JR       28:20.95       3/29/25       0.275       0.05         2       Will ANTHONY       SO       28:21.12       3/29/25       0.2       0.04         4       Jeremiah NUBBE       JR       73.04m       239-8       3/29/25       18       1.70         4       John FAY       SR       64.59m       211-11       3/29/25       0.15       0.00         9       Ethan ROBINSON       SR       7,531       4/12/25       3.5       0.67         VIRGINIA TFRI Team Total       8: |

JR **8.14mw** 26-8½ (2.8)

JR 7.94mw 26-3/4 (3.8)

SR 16.13mw 52-11 (2.5)

TARLETON STATE TFRI Team Total

4/19/25

4/19/25

3/26/25

4.32 **34.32** 

79.74

22 1.92 **23.92** 

20 1.51 21.51



## **National TFRI Team Summary**



as of 4/22/25 12:01 AM ET

### MEN - 2025 Checkpoint #4, April 22

**Texas State** 26

| 28 | Oklanoma | State |
|----|----------|-------|
|    | Big 12   |       |

**Sun Belt** LW: 23

| Event       | NQR      | Athlete   | Yr   | Season  | Qual. Best   | Date    | Pl. Pts. | Bonus | TOTAL |
|-------------|----------|---|------|---------|--------------|---------|----------|-------|-------|
| Scored b    | ests com | e from CURRENT qualifying se                                    | easo | n       |              |         |          |       |       |
| ▶ 100m      | 43       | Drew DONLEY   | JR   | 10.22w  | (2.4)        | 3/29/25 | 0.175    | 0.04  | 0.22  |
| ▶ 110H      | 26       | Daniel HARROLD  | SR   | 13.63   | (1.2)        | 4/19/25 | 0.9      | 0.31  | 1.21  |
| ▶ 200m      | 14       | Drew DONLEY   | JR   | 20.51w  | (2.9)        | 4/19/25 | 7        | 0.64  | 7.64  |
| 4x100       | 36       | Shedrack Akpeki, Drew Donley,<br>Daniel Harrold, Daniel Garland |      | 39.66   |              | 3/29/25 | 0.4      | 0.06  | 0.46  |
| HJ          | 6        | Kason O'RILEY   | SR   | 2.20m   | 7-21/2       | 4/19/25 | 20       | 1.30  | 21.30 |
| HJ          | 12       | Aiden HAYES   | JR   | 2.19m   | 7-21/4       | 3/29/25 | 9        | 1.02  | 10.02 |
| LJ          | 8        | Chris PREDDIE   | JR   | 7.87m   | 25-10 (-0.1) | 4/12/25 | 16       | 1.32  | 17.32 |
| <b>▶</b> TJ | 7        | Chris PREDDIE   | JR   | 16.05mw | 52-8 (2.2)   | 3/27/25 | 18       | 1.26  | 19.26 |
| <b>SP</b>   | 23       | Henry BUCKLES   | JR   | 18.84m  | 61-9¾        | 3/29/25 | 1.5      | 0.23  | 1.73  |
| DISC        | 41       | Edward TA'AMILO   | JR   | 56.96m  | 186-11       | 3/22/25 | 0.225    | 0.00  | 0.23  |
| DEC         | 47       | Easton HAMMOND  | SO   | 7,078   |              | 4/12/25 | 0.075    | 0.00  | 0.08  |

TEXAS STATE TFRI Team Total

79.46

| 2 | Ok  | la | ho | ma | St | tat | te |
|---|-----|----|----|----|----|-----|----|
| , | - 0 |    |    |    |    |     |    |

| L | W: | 2 | 6 |  |
|---|----|---|---|--|
|---|----|---|---|--|

| Event     | NQR     | Athlete  | Yr     | Season Qual. Best | Date    | Pl. Pts. | Bonus | TOTAL |
|-----------|---------|--|--------|-------------------|---------|----------|-------|-------|
| Scored be | sts con | ne from CURRENT qualifying                           | seasor | 1                 |         |          |       |       |
| ▶ 400H    | 27      | Caio ALMEIDA   | SR     | 50.71             | 4/19/25 | 0.85     | 0.31  | 1.16  |
| ▶ 800m    | 24      | Hafez MAHADI   | JR     | 1:47.23           | 4/12/25 | 1        | 0.36  | 1.36  |
| ▶ 800m    | 63      | ту соок  | JR     | 1:48.20           | 4/19/25 | 0        | 0.04  | 0.04  |
| ▶ 1500m   | 5       | Fouad MESSAOUDI                                      | SR     | 3:35.55           | 3/29/25 | 22       | 1.48  | 23.48 |
| ▶ 1500m   | 14      | Alex STITT   | SR     | 3:37.87           | 4/19/25 | 7        | 0.66  | 7.66  |
| ▶ 1500m   | 50      | Laban KIPKEMBOI                                      | SO     | 3:40.37           | 4/19/25 | 0.01     | 0.08  | 0.09  |
| ▶ 5000m   | 16      | Fouad MESSAOUDI                                      | SR     | 13:28.17          | 4/19/25 | 5        | 0.61  | 5.61  |
| ▶ 5000m   | 19      | Ryan SCHOPPE   | SR     | 13:28.88          | 4/19/25 | 3.5      | 0.55  | 4.05  |
| ▶ 10,000m | 4       | Denis KIPNGETICH                                     | SO     | 27:20.10          | 3/29/25 | 24       | 2.11  | 26.11 |
| ▶ 10,000m | 32      | Adisu GUADIA   | SO     | 28:15.80          | 4/5/25  | 0.6      | 0.14  | 0.74  |
| ▶ 4x400   | 20      | Mason Page, Jordon Smith,<br>Blake Wynne, Will Bynum |        | 3:05.65           | 4/5/25  | 3        | 0.25  | 3.25  |

OKLAHOMA STATE TFRI Team Total

73.56

#### **South Carolina 27** SEC



**12** LW: 15

| Event       | NQR                                  | Athlete  | Yr  | Season  | Qual. Best  | Date    | Pl. Pts. | Bonus | TOTAL |
|-------------|--------------------------------------|--|-----|---------|-------------|---------|----------|-------|-------|
| Scored b    | ests com                             | e from CURRENT qualifying se   | aso | n       |             |         |          |       |       |
| ▶ 200m      | 34                                   | Anthony GREENHOW   | SR  | 20.65   | (1.4)       | 4/5/25  | 0.5      | 0.23  | 0.73  |
| ▶ 400m      | 29                                   | Jasauna DENNIS   | SO  | 45.94   |             | 4/12/25 | 0.75     | 0.27  | 1.02  |
| ▶ 400m      | 30                                   | Devan CRUMPTON   | FR  | 45.95   |             | 4/19/25 | 0.7      | 0.27  | 0.97  |
| ▶ 400m      | 33                                   | Josiah WRICE   | FR  | 45.99   |             | 4/19/25 | 0.55     | 0.23  | 0.78  |
| 4x100       | 47                                   | Antwan Hughes Jr., Jasauna<br>Dennis, Josiah Wrice, Anthony<br>Greenhow      |     | 39.83   |             | 4/12/25 | 0.075    | 0.00  | 0.08  |
| ▶ 4x400     | 9                                    | Josiah Wrice, Devan Crumpton,<br>Josue Richardson Salazar,<br>Jasauna Dennis |     | 3:03.26 |             | 4/5/25  | 14       | 1.61  | 15.61 |
| HJ          | 19                                   | Nathanil FIGGERS   | SO  | 2.16m   | 7-1         | 3/22/25 | 3.5      | 0.44  | 3.94  |
| HJ          | 36                                   | Channing FERGUSON  | SR  | 2.13m   | 6-11¾       | 4/19/25 | 0.4      | 0.02  | 0.42  |
| <b>▶</b> LJ | 17                                   | Channing FERGUSON  | SR  | 7.74mw  | 25-4¾ (3.5) | 4/19/25 | 4.5      | 0.48  | 4.98  |
| <b>▶</b> TJ | 9                                    | Theophilus MUDZENGERERE  | JR  | 16.01m  | 52-6½ (1.5) | 4/12/25 | 14       | 1.13  | 15.13 |
| ▶ SP        | 3                                    | Christopher LICATA   | SR  | 20.23m  | 66-41/2     | 4/19/25 | 26       | 2.53  | 28.53 |
| ▶ SP        | 18                                   | Dylan TARGGART   | SR  | 19.22m  | 63-¾        | 4/19/25 | 4        | 0.62  | 4.62  |
|             | SOUTH CAROLINA TFRI Team Total 76.81 |  |     |         |             |         |          |       | 6.81  |



Event NOR

41

58

43

56

12

47

27

51

22

13

15

19

34

6

50

▶ 200m

▶ 200m

▶ 400m

▶ 400m

▶ 400m

▶ 800m

▶ 800m

▶ 800m

Steeple

▶ 10,000m

4x100

4x400

PV

▶ PV

PV

▶ PV

DISC

▶ HT

#### **USTFCCCA NCAA Division I Outdoor Track & Field**

## **National TFRI Team Summary**

SR 20.71

SR 20.76

SR 46.01

SR 46.13

SR 46.26

SR 1:46.36

JR 1:46.66

SO 1:47.89

SR 8:40.22

FR 28:22.51

39.45

3:04.34

SO 63.15m 207-2

SR **5.45m** 

Season Oual, Best

(0.8)

(0.1)

Date

3/29/25

4/12/25

4/18/25

4/12/25

4/12/25

4/18/25

4/18/25

4/18/25

4/18/25

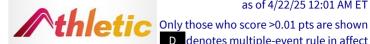
3/29/25

4/12/25

4/12/25

3/29/25

4/5/25



as of 4/22/25 12:01 AM ET

denotes multiple-event rule in affect

#### MEN — 2025 Checkpoint #4, April 22

**Virginia Tech** 29 ACC

Scored bests come from CURRENT qualifying season

Kahleje TILLMON

Samuel HERENTON

Christian JACKSON

Tomas KERSULIS

Nicholas PLANT

Declan RYMER

Lincoln IV

Ben CONACHER

Maddox HAMM

Jacob RICE

Lukas BAROKE

Conner MCCLURE

Uladzislau PUCHKO

Dylan DECAMBRE

Nicholas KIPCHIRCHIR

Ali Diaby, Kahleje Tillmon,

Tomas Kersulis, Kahleje

Tillmon, Ali Diaby, Judson

Tomas Kersulis, Calvin Meyer

Ali DIABY

Ali DIABY

Athlete

Pl. Pts. Bonus TOTAL

0.225 0.13

0.5 0.22

9 0.73

0.27

0.02

2 0.30

8 0.83

6 0.69

0.00

20 1.38

0.075 0.13

0.85

0 0.06

0 0.03

14 0.96

0.175 0.13

0.36

0.06

0.72

0.30

0.03

14.96

0.21

1.12

0.02

2.30

8.83

6.69

3.91

0.50

0.50

0.01

21.38

**Arizona Big 12** 

Pl. Pts. Bonus TOTAL

12 0.92

0.35

0.6 0.06

6

2.5 0.17

0.8 0.00

> 1 0.16

0.67

0.15

0.42

3.76 28

0.36

LW: 21

12.92

9.67

0.50

4.42

31.76

0.66

6.36

2.67

0.80

1.16

LW: 31

| Event       | NQR      | Athlete  | Yr   | Season | Qual. Best | Date    | P   |
|-------------|----------|--|------|--------|------------|---------|-----|
| Scored b    | ests com | e from CURRENT qualifying s                                | easo | n      |            |         |     |
| ▶ 110H      | 10       | Zachary EXTINE   | SR   | 13.49  | (-0.1)     | 4/5/25  |     |
| ▶ 200m      | 12       | Brian LIMAGE   | JR   | 20.50  | (0.4)      | 4/5/25  |     |
| ▶ 400H      | 37       | Yan VAZQUEZ  | JR   | 50.95  |            | 4/5/25  |     |
| 4x100       | 18       | Issac Davis, Brian Limage,<br>Diego Marquez, Tyson Tippett |      | 39.35  |            | 4/5/25  |     |
| <b>▶</b> SP | 2        | Zach LANDA   | SR   | 20.64m | 67-8¾      | 4/19/25 |     |
| ▶ SP        | 32       | Tyler MICHELINI  | SO   | 18.68m | 61-31/2    | 4/19/25 |     |
| DISC        | 15       | Youssef KOUDSSI  | SR   | 59.71m | 195-11     | 4/5/25  |     |
| DISC        | 21       | Zach LANDA   | SR   | 58.89m | 193-3      | 4/19/25 |     |
| DISC        | 28       | Sam HALA'UFIA  | JR   | 58.05m | 190-6      | 4/19/25 |     |
| <b>JAV</b>  | 24       | Jesse AVINA  | SR   | 70.04m | 229-10     | 3/8/25  |     |
|             |          |  |      | ARIZO  | NA TFRI    | Team To | tal |
|             |          |  |      |        |            |         |     |

## Villanova

**Big East** 

70.91

LW: 24

| Event       | NQR      | Athlete                   | Yr        | Season Qual. Best         | Date    | Pl. Pts. | Bonus | TOTAL |
|-------------|----------|---------------------------|-----------|---------------------------|---------|----------|-------|-------|
| Scored b    | ests con | ne from CURRENT qualifyi  | ng seasor | 1                         |         |          |       |       |
| ▶ 800m      | 51       | Dan WATCKE                | SO        | 1:47.95                   | 4/18/25 | 0        | 0.12  | 0.12  |
| ▶ 1500m     | 1        | Liam MURPHY               | SR        | 3:33.02                   | 3/29/25 | 30       | 2.76  | 32.76 |
| ▶ 1500m     | 2        | Marco LANGON              | so        | 3:33.38                   | 3/29/25 | 28       | 2.57  | 30.57 |
| ▶ 1500m     | 35       | Devon COMBER              | JR        | 3:39.70                   | 4/18/25 | 0.45     | 0.19  | 0.64  |
| ▶ 5000m     | 18       | Bailey HABLER             | FR        | 13:28.55                  | 3/29/25 | 4        | 0.58  | 4.58  |
| ▶ 5000m     | 44       | Devon COMBER              | JR        | 13:36.28                  | 3/29/25 | 0.15     | 0.11  | 0.26  |
| <b>▶</b> LJ | 49       | Justin MILLER             | SR        | <b>7.57mw</b> 24-10 (3.4) | 4/19/25 | 0.025    | 0.00  | 0.03  |
|             |          | VILLANOVA TFRI Team Total |           |                           |         |          |       | 8.95  |

SO 5.40m 17-81/2 4/5/25 3.5 0.41 SR **5.30m** 17-41/2 4/5/25 0.5 0.00 SR **5.30m** 17-41/2 4/5/25 0.5

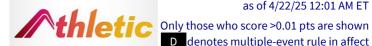
3/22/25 0.01 0.00 SO 64.02m 210-1 VIRGINIA TECH TFRI Team Total

17-101/2

71.61



## **National TFRI Team Summary**



as of 4/22/25 12:01 AM ET

denotes multiple-event rule in affect

#### MEN - 2025 Checkpoint #4, April 22

| 32         |     | Dul | ke      |    |                   |      |          |       | 22    |
|------------|-----|-----|---------|----|-------------------|------|----------|-------|-------|
| <b>J L</b> |     | ACC |         |    |                   |      |          | LW    | : 54  |
| Event      | NQR |     | Athlete | Yr | Season Qual. Best | Date | Pl. Pts. | Bonus | TOTAL |
|            |     |     |         |    |                   |      |          |       |       |

| Event       | NQR      | Athlete  | Yr   | Seasor  | n Qual. Best | Date      | Pl. Pts. | Bonus | TOTAL |
|-------------|----------|--|------|---------|--------------|-----------|----------|-------|-------|
| Scored b    | ests com | e from CURRENT qualifying so                               | easo | n       |              |           |          |       |       |
| ▶ 110H      | 37       | Michael SCHERK   | SO   | 13.69   | (1.8)        | 4/19/25   | 0.35     | 0.16  | 0.51  |
| ▶ 400m      | 42       | Joseph TAYLOR  | FR   | 46.11   |              | 4/19/25   | 0.2      | 0.14  | 0.34  |
| ▶ 400H      | 42       | Andres LANGSTON  | FR   | 51.07   |              | 4/5/25    | 0.2      | 0.08  | 0.28  |
| ▶ 400H      | 48       | Liam O'HARA  | SR   | 51.17   |              | 4/5/25    | 0.05     | 0.01  | 0.06  |
| 4x400       | 17       | Joseph Taylor, TJ Clayton,<br>Andres Langston, Liam O'Hara |      | 3:04.73 |              | 4/19/25   | 4.5      | 0.59  | 5.09  |
| LJ          | 13       | Maxwell FORTE  | JR   | 7.77m   | 25-6 (0.5)   | 3/27/25   | 8        | 0.60  | 8.60  |
| <b>▶</b> HT | 10       | Christian TORO   | SO   | 70.13m  | 230-1        | 4/12/25   | 12       | 0.81  | 12.81 |
| <b>JAV</b>  | 35       | Joseph DIDARIO   | SR   | 68.03m  | 223-3        | 4/5/25    | 0.45     | 0.00  | 0.45  |
| <b>JAV</b>  | 44       | Matt PREBOLA   | SO   | 67.27m  | 220-9        | 4/12/25   | 0.15     | 0.00  | 0.15  |
| <b>DEC</b>  | 2        | Maxwell FORTE  | JR   | 7,853   |              | 4/19/25   | 28       | 2.94  | 30.94 |
| DEC         | 13       | Michael BENNETT  | JR   | 7,586   |              | 4/19/25   | 8        | 0.85  | 8.85  |
| <b>DEC</b>  | 30       | Stuart BLADON  | JR   | 7,242   |              | 4/5/25    | 0.7      | 0.00  | 0.70  |
|             |          |  |      | DI      | WE TEDI :    | Towns Tot | ~!       | _     | 0.70  |

DUKE TFRI Team Total

| 33 | <b>Air Force</b>     |
|----|----------------------|
| 33 | <b>Mountain West</b> |



LW: 37

| Event       | NQR      | Athlete                      | Yr  | Season   | Qual. Best | Date    | Pl. Pts. | Bonus | TOTAL |
|-------------|----------|------------------------------|-----|----------|------------|---------|----------|-------|-------|
| Scored be   | ests com | e from CURRENT qualifying se | aso | n        |            |         |          |       |       |
| Steeple     | 36       | Jason RENZE                  | SR  | 8:41.69  |            | 4/18/25 | 0.4      | 0.18  | 0.58  |
| ▶ 5000m     | 40       | Zachary AYERS                | JR  | 13:36.08 |            | 4/5/25  | 0.25     | 0.12  | 0.37  |
| DISC        | 5        | Texas TANNER                 | JR  | 63.20m   | 207-4      | 4/13/25 | 22       | 1.40  | 23.40 |
| ► HT        | 4        | Texas TANNER                 | JR  | 75.83m   | 248-10     | 4/19/25 | 24       | 2.79  | 26.79 |
| <b>▶</b> HT | 37       | Cooper STROKA                | SR  | 65.04m   | 213-5      | 3/29/25 | 0.35     | 0.00  | 0.35  |
| DEC         | 8        | Brayden RICHARDS             | FR  | 7,659    |            | 4/11/25 | 16       | 1.29  | 17.29 |
|             |          | AIR FORCE TFRI Team Total    |     |          |            |         |          | 68.79 |       |

Georgetown **Big East** 

LW: 36

| Event  | NQR | Athlete          | Yr | Season Qual. Best | Date    | Pl. Pts. | Bonus | TOTAL |
|--|-----|------------------|----|-------------------|---------|----------|-------|-------|
| Scored bests come from CURRENT qualifying season |     |                  |    |                   |         |          |       |       |
| ▶ 800m   | 1   | Tinoda MATSATSA  | SO | 1:45.04           | 4/5/25  | 30       | 2.26  | 32.26 |
| ▶ 800m   | 11  | Abel TEFFRA      | SR | 1:46.62           | 4/5/25  | 10       | 0.76  | 10.76 |
| ▶ 800m   | 41  | Nick MEDEIROS    | JR | 1:47.70           | 4/19/25 | 0.225    | 0.20  | 0.42  |
| ▶ 800m   | 57  | Gabriele ANGIONO | SO | 1:48.10           | 4/5/25  | 0        | 0.07  | 0.07  |
| ▶ 1500m  | 6   | Abel TEFFRA      | SR | 3:35.81           | 4/18/25 | 20       | 1.35  | 21.35 |
| ▶ 1500m  | 21  | James DUNNE      | SR | 3:38.46           | 4/18/25 | 2.5      | 0.47  | 2.97  |
| 10,000m  | 34  | Birhanu HARRIMAN | FR | 28:19.75          | 3/29/25 | 0.5      | 0.07  | 0.57  |

**GEORGETOWN TFRI Team Total** 

68.40

LW: 45

Louisville 35 ACC

10

Yr Season Qual. Best Pl. Pts. Bonus TOTAL Scored bests come from CURRENT qualifying season FR 8:13.89 ▶ Steeple Geoffrey KIRWA 4/18/25 30 4.14 **34.14** ▶ 5000m 24 4/5/25 Geoffrey KIRWA FR 13:30.83 0.39 1.39 ▶ PV 34 Ty MCPHAIL SR 5.30m 17-41/2 3/29/25 0.00 ▶ TJ 24 Roman KULESHOV SR **15.59m** 51-1¾ (1.5) 3/29/25 0.24 1.24 **DEC** 3 Paul KALLENBERG SR 7,772 4/5/25 26 2.21 28.21 **DEC** 0.95 0.10 25 Kenneth BYRD FR 7,349 4/5/25 1.05 LOUISVILLE TFRI Team Total 66.54



**37** 

#### **USTFCCCA NCAA Division I Outdoor Track & Field**

# **National TFRI Team Summary**



as of 4/22/25 12:01 AM ET

### MEN - 2025 Checkpoint #4, April 22

| 36 | North | Carol | ina | A&T |
|----|-------|-------|-----|-----|
| 30 | CAA   |       |     |     |

Kentucky

SEC

14

| LV | V: | 22 |  |
|----|----|----|--|

10

| 38 | Kansas |  |
|----|--------|--|
|    | Rig 12 |  |

|             |          |   |      |         |              |         | _        |       |       |
|-------------|----------|---|------|---------|--------------|---------|----------|-------|-------|
| Event       | NQR      | Athlete   | Yr   | Seasoi  | า Qual. Best | Date    | Pl. Pts. | Bonus | TOTAL |
| Scored b    | ests con | ne from CURRENT qualifying se                                   | easo | n       |              |         |          |       |       |
| ▶ 110H      | 17       | Jason HOLMES  | JR   | 13.57   | (-0.4)       | 3/29/25 | 4.5      | 0.53  | 5.03  |
| ▶ 110H      | 21       | Thomas SMITH IV   | JR   | 13.61   | (1.9)        | 4/19/25 | 2.5      | 0.36  | 2.86  |
| ▶ 110H      | 30       | Isaiah TAYLOR   | SO   | 13.66   | (1.9)        | 4/19/25 | 0.7      | 0.24  | 0.94  |
| ▶ 200m      | 14       | Jordan WARE   | SO   | 20.51   | (-0.2)       | 4/5/25  | 7        | 0.64  | 7.64  |
| ▶ 200m      | 54       | Nakhi BENJAMIN  | SO   | 20.75   | (0.1)        | 4/19/25 | 0        | 0.07  | 0.07  |
| ▶ 400H      | 17       | Xzaviah TAYLOR  | SO   | 50.38   |              | 4/5/25  | 4.5      | 0.53  | 5.03  |
| 4x100       | 8        | Jason Holmes, Jordan Ware,<br>Xzaviah Taylor, Isaiah Taylor     |      | 38.96   |              | 4/5/25  | 16       | 1.31  | 17.31 |
| ▶ 4x400     | 8        | Elijah Thomas, Xzaviah Taylor,<br>Dyimond Walker, Isaiah Taylor |      | 3:03.10 |              | 4/5/25  | 16       | 1.75  | 17.75 |
| <b>▶</b> TJ | 13       | Ty'Heak BUIE  | FR   | 15.87mv | N 52-¾ (2.6) | 4/19/25 | 8        | 0.70  | 8.70  |
| <b>▶</b> TJ | 34       | Xavier PARTEE   | SO   | 15.51m  | 50-10¾ (1.7) | 4/19/25 | 0.5      | 0.12  | 0.62  |
|             |          | NORTH C   | 4RC  | LINA A  | &T TFRI T    | eam Tot | al       | 6     | 5.95  |

| Event      | NQK        | Atmete             | - 11          | Seusoi | i Quui. Dest | Dute    | FI. FIS. | Dullus | IUIAL |
|------------|------------|--------------------|---------------|--------|--------------|---------|----------|--------|-------|
| Scored     | bests come | from CURRENT qual  | ifying seasoı | า      |              |         |          |        |       |
| ▶ PV       | 19         | Clayton SIMMS      | SR            | 5.40m  | 17-81/2      | 3/29/25 | 3.5      | 0.41   | 3.91  |
| ▶ PV       | 19         | Bryce BARKDULL     | FR            | 5.40m  | 17-81/2      | 3/29/25 | 3.5      | 0.41   | 3.91  |
| ▶ PV       | 25         | Bradey KOOLEN      | SR            | 5.37m  | 17-71/4      | 4/19/25 | 0.95     | 0.24   | 1.19  |
| ▶ PV       | 50         | Ashton BARKDULL    | JR            | 5.27m  | 17-31/2      | 4/19/25 | 0.01     | 0.00   | 0.01  |
| ▶ SP       | 25         | Jacob COOKINHAM    | FR            | 18.79m | 61-7¾        | 3/29/25 | 0.95     | 0.18   | 1.13  |
| ▶ SP       | 30         | Bryce FOSTER       | JR            | 18.71m | 61-4¾        | 4/19/25 | 0.7      | 0.09   | 0.79  |
| DISC       | 4          | Dimitrios PAVLIDIS | SR            | 63.86m | 209-6        | 3/23/25 | 24       | 1.83   | 25.83 |
| <b>DEC</b> | 4          | Alexander JUNG     | SR            | 7,738  |              | 4/5/25  | 24       | 1.90   | 25.90 |
| <b>DEC</b> | 33         | Tayton KLEIN       | JR            | 7,224  |              | 4/5/25  | 0.55     | 0.00   | 0.55  |

KANSAS TFRI Team Total

39

# **Iowa State**

### unch

63.22

LW: 32

**Big 12** 

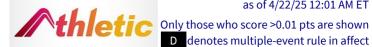
| LW: 39 |
|--------|
|--------|

|             |          | SEC  |       |         |              |         |          | LW:   | 27    |
|-------------|----------|--|-------|---------|--------------|---------|----------|-------|-------|
| Event       | NQR      | Athlete  | Yr    | Seasor  | n Qual. Best | Date    | Pl. Pts. | Bonus | TOTAL |
| Scored be   | ests con | ne from CURRENT qualifying   | seaso | n       |              |         |          |       |       |
| ▶ 100m      | 35       | Miles JONES  | SO    | 10.18w  | (2.6)        | 4/19/25 | 0.45     | 0.18  | 0.63  |
| ▶ 200m      | 16       | Shavique BASCUS  | SO    | 20.52   | (0.4)        | 4/5/25  | 5        | 0.61  | 5.61  |
| Steeple     | 3        | Collins KIPROP KIPNGOK   | FR    | 8:22.67 |              | 4/5/25  | 26       | 2.46  | 28.46 |
| ▶ 4x100     | 3        | Shavique Bascus, Clinton<br>Muunga, Miles Jones,<br>Carli(Tapiwe) Makarawu |       | 38.43   |              | 3/29/25 | 26       | 3.00  | 29.00 |
| ▶ 4x400     | 49       | Brandon Nyandoro, Miles<br>Jones, Carli(Tapiwe)<br>Makarawu, Patrick Faust |       | 3:08.47 |              | 3/22/25 | 0.025    | 0.00  | 0.03  |
| <b>▶</b> PV | 47       | Shane RACEY  | SR    | 5.28m   | 17-3¾        | 3/22/25 | 0.075    | 0.00  | 0.08  |
|             |          |  | Κ     | ENTUC   | KY TFRI 1    | eam Tot | al       | 6     | 3.80  |

| F. cont     | MOD      | Athlete                    | Yr  | C        | Over Deet  | Dete    | DI D+-   | D = = | TOTAL |
|-------------|----------|----------------------------|-----|----------|------------|---------|----------|-------|-------|
| Event       | NQR      |                            |     |          | Qual. Best | Date    | Pl. Pls. | Bonus | TOTAL |
| Scored be   | sts come | from CURRENT qualifying se | aso | n        |            |         |          |       |       |
| ▶ 200m      | 40       | Mikey MCCLAIN              | JR  | 20.68    | (1.9)      | 4/19/25 | 0.25     | 0.18  | 0.43  |
| ▶ 1500m     | 44       | Emanuel GALDINO            | JR  | 3:40.09  |            | 4/11/25 | 0.15     | 0.12  | 0.27  |
| ▶ 1500m     | 52       | Devan KIPYEGO              | SO  | 3:40.49  |            | 4/11/25 | 0        | 0.06  | 0.06  |
| Steeple     | 5        | Joash RUTO                 | FR  | 8:27.22  |            | 4/18/25 | 22       | 1.61  | 23.61 |
| ▶ Steeple   | 26       | Quinton ORR                | SR  | 8:39.90  |            | 4/5/25  | 0.9      | 0.29  | 1.19  |
| ▶ 5000m     | 15       | Robin KWEMOI BERA          | FR  | 13:28.12 |            | 4/5/25  | 6        | 0.62  | 6.62  |
| ▶ 10,000m   | 10       | Said MECHAAL               | SR  | 27:48.08 |            | 4/18/25 | 12       | 0.91  | 12.91 |
| ▶ 10,000m   | 13       | Rodgers KIPLIMO            | JR  | 27:52.12 |            | 4/5/25  | 8        | 0.76  | 8.76  |
| ▶ 10,000m   | 19       | Robin KWEMOI BERA          | FR  | 27:56.79 |            | 4/18/25 | 3.5      | 0.59  | 4.09  |
| ▶ 10,000m   | 53       | Ryan WATTS                 | SO  | 28:22.71 |            | 4/5/25  | 0        | 0.01  | 0.01  |
| <b>▶</b> SP | 20       | Cam JONES                  | SR  | 19.02m   | 62-5       | 4/12/25 | 3        | 0.42  | 3.42  |
| ▶ HT        | 38       | Zach VERZANI               | JR  | 65.03m   | 213-4      | 4/19/25 | 0.3      | 0.00  | 0.30  |
| ▶ HT        | 45       | Cam JONES                  | SR  | 64.57m   | 211-10     | 4/19/25 | 0.125    | 0.00  | 0.13  |
|             |          |                            | 10  | WA STA   | TE TFRI T  | eam Tot | al       | 6     | 1.81  |



## **National TFRI Team Summary**



as of 4/22/25 12:01 AM ET

denotes multiple-event rule in affect

### MEN - 2025 Checkpoint #4, April 22

**Washington State** 40 Independent

**Houston** 

|             |         | Independent  |      |          |             |         |          | LW    | : 48  |
|-------------|---------|--|------|----------|-------------|---------|----------|-------|-------|
| Event       | NQR     | Athlete  | Yr   | Season   | Qual. Best  | Date    | Pl. Pts. | Bonus | TOTAL |
| Scored be   | ests co | me from CURRENT qualifying s   | easo | n        |             |         |          |       |       |
| ▶ 100m      | 43      | Mason LAWYER   | JR   | 10.22w   | (3.6)       | 4/17/25 | 0.175    | 0.04  | 0.22  |
| ▶ 110H      | 37      | Parker DUSKIN  | JR   | 13.69    | (1.6)       | 4/17/25 | 0.35     | 0.16  | 0.51  |
| ▶ 200m      | 20      | Mason LAWYER   | JR   | 20.58w   | (2.9)       | 4/19/25 | 3        | 0.42  | 3.42  |
| ▶ 400m      | 46      | Grant BUCKMILLER   | SO   | 46.15    |             | 4/19/25 | 0.1      | 0.11  | 0.21  |
| Steeple     | 21      | Kelvin LIMO  | SR   | 8:38.75  |             | 4/5/25  | 2.5      | 0.36  | 2.86  |
| ▶ 5000m     | 4       | Evans KURUI  | FR   | 13:16.01 |             | 4/18/25 | 24       | 1.85  | 25.85 |
| ▶ 10,000m   | 5       | Evans KURUI  | FR   | 27:37.32 |             | 4/5/25  | 22       | 1.32  | 23.32 |
| ▶ 10,000m   | 22      | Josphat MELI   | JR   | 27:59.27 |             | 4/5/25  | 2        | 0.50  | 2.50  |
| 4x100       | 25      | Bryson Stubblefield, Grant<br>Buckmiller, Parker Duskin,<br>Mason Lawyer |      | 39.50    |             | 4/19/25 | 0.95     | 0.24  | 1.19  |
| <b>▶</b> TJ | 48      | Eli LAWRENCE   | SO   | 15.41m   | 50-6¾ (2.0) | 3/26/25 | 0.05     | 0.00  | 0.05  |
| DISC        | 36      | Kai TWADDLE-DUNHAM   | FR   | 57.09m   | 187-4       | 4/5/25  | 0.4      | 0.00  | 0.40  |
| DISC        | 40      | Maxwell MOORE  | SR   | 56.99m   | 187-0       | 4/19/25 | 0.25     | 0.00  | 0.25  |
| <b>JAV</b>  | 39      | Blake STURGIS  | JR   | 67.89m   | 222-9       | 4/17/25 | 0.275    | 0.00  | 0.28  |

WASHINGTON STATE TFRI Team Total

61.05

**Big Ten** 

41

**Penn State** 

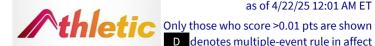
LW: 38

| Event      | NQR      | Athlete   | Yr   | Seasor  | Qual. Best | Date     | Pl. Pts. | Bonus | TOTAL |
|------------|----------|---|------|---------|------------|----------|----------|-------|-------|
| Scored be  | ests com | e from CURRENT qualifying se                                | easo | n       |            |          |          |       |       |
| ▶ 100m     | 10       | Ajani DWYER   | FR   | 10.05w  | (3.9)      | 4/19/25  | 12       | 0.93  | 12.93 |
| ▶ 200m     | 17       | Ajani DWYER   | FR   | 20.55   | (0.0)      | 3/29/25  | 4.5      | 0.51  | 5.01  |
| ▶ 800m     | 2        | Handal ROBAN  | JR   | 1:45.16 |            | 4/5/25   | 28       | 2.14  | 30.14 |
| ▶ 800m     | 43       | Olivier DESMEULES   | SR   | 1:47.77 |            | 4/19/25  | 0.175    | 0.17  | 0.35  |
| ▶ 800m     | 45       | Allon CLAY  | JR   | 1:47.82 |            | 4/19/25  | 0.125    | 0.16  | 0.28  |
| ▶ 800m     | 50       | Darius SMALLWOOD  | SR   | 1:47.91 |            | 4/19/25  | 0.01     | 0.13  | 0.14  |
| 4x400      | 22       | Jake Palermo, James Onwuka,<br>Austin Gallant, Handal Roban |      | 3:06.51 |            | 4/5/25   | 2        | 0.00  | 2.00  |
| HJ         | 14       | Isaac OSIFO   | SR   | 2.17m   | 7-11/2     | 4/19/25  | 7        | 0.58  | 7.58  |
| <b>S</b> P | 42       | Dylan LAMBRECHT   | JR   | 18.46m  | 60-6¾      | 4/5/25   | 0.2      | 0.00  | 0.20  |
| ▶ HT       | 24       | Nathan WILLIAMS   | SR   | 66.83m  | 219-3      | 4/5/25   | 1        | 0.14  | 1.14  |
| ▶ HT       | 33       | Collin BURKHART   | SR   | 65.42m  | 214-8      | 3/22/25  | 0.55     | 0.00  | 0.55  |
|            |          |   | PE   | NN STA  | TE TFRI T  | eam Tota | al       | 6     | 0.32  |

|          |          |  |     |         |                 |         |          | •     |       |
|----------|----------|--|-----|---------|-----------------|---------|----------|-------|-------|
|          |          | Big 12   |     |         |                 |         |          | LW:   | : 18  |
| Event    | NQR      | Athlete  | Yr  | Seasor  | Qual. Best      | Date    | Pl. Pts. | Bonus | TOTAL |
| Scored b | ests con | ne from CURRENT qualifying se  | aso | n       |                 |         |          |       |       |
| ▶ 100m   | 41       | Cayden BROADNAX  | SO  | 10.21   | (1.6)           | 3/20/25 | 0.225    | 0.08  | 0.30  |
| ▶ 110H   | 7        | John ADESOLA   | SR  | 13.45w  | (2.3)           | 3/29/25 | 18       | 1.13  | 19.13 |
| ▶ 110H   | 24       | Jairius BURTON   | SO  | 13.62w  | (3.4)           | 4/12/25 | 1        | 0.34  | 1.34  |
| ▶ 110H   | 26       | Jamar MARSHALL JR.   | SR  | 13.63w  | (2.3)           | 3/29/25 | 0.9      | 0.31  | 1.21  |
| ▶ 110H   | 46       | Anthony TRUCKS   | JR  | 13.76   | (0.5)           | 3/29/25 | 0.1      | 0.00  | 0.10  |
| ▶ 200m   | 22       | Brice CHABOT   | SR  | 20.59w  | (2.4)           | 4/12/25 | 2        | 0.39  | 2.39  |
| ▶ 200m   | 52       | Cayden BROADNAX  | SO  | 20.74   | (0.1)           | 4/12/25 | 0        | 0.09  | 0.09  |
| ▶ 400m   | 55       | Anthony EAST III   | SR  | 46.25   |                 | 4/12/25 | 0        | 0.03  | 0.03  |
| ▶ 800m   | 44       | Adam MASON   | SR  | 1:47.81 |                 | 4/18/25 | 0.15     | 0.16  | 0.31  |
| • 4x100  | 24       | Ryan Mulholland, Cayden<br>Broadnax, Brice Chabot,<br>Germain Smith-Mata |     | 39.49   |                 | 3/20/25 | 1        | 0.26  | 1.26  |
| ▶ 4x400  | 23       | Jaylin Santiago, Anthony East<br>III, Sahfi Reed, Adam Mason             |     | 3:06.68 |                 | 4/12/25 | 1.5      | 0.00  | 1.50  |
| HJ       | 4        | Antrea MITA  | SO  | 2.21m   | 7-3             | 3/29/25 | 24       | 1.61  | 25.61 |
| HJ       | 19       | My'Kell BECK   | SR  | 2.16m   | 7-1             | 3/20/25 | 3.5      | 0.44  | 3.94  |
| LJ       | 40       | Kevin SNYDER   | SR  | 7.60m   | 24-111/4 (-0.3) | 3/27/25 | 0.25     | 0.00  | 0.25  |
| DISC     | 27       | Kevin GRUBBS   | JR  | 58.19m  | 190-11          | 4/5/25  | 0.85     | 0.00  | 0.85  |
|          |          |  |     | HOUST   | ON TFRI T       | eam Tot | al       | 5     | 8.31  |



## **National TFRI Team Summary**



as of 4/22/25 12:01 AM ET denotes multiple-event rule in affect

### MEN - 2025 Checkpoint #4, April 22

**Big Skv** 

LW: 70

**27** 

45

**Oregon** LW: 43

|           |          | 8,                     |            |                     |         |          | - 0 0 |       |
|-----------|----------|------------------------|------------|---------------------|---------|----------|-------|-------|
| Event     | NQR      | Athlete                | Yr         | Season Qual. Best   | Date    | Pl. Pts. | Bonus | TOTAL |
| Scored b  | ests con | ne from CURRENT qualif | ying seaso | n                   |         |          |       |       |
| ▶ 400H    | 46       | Josiah JOHNSON         | FR         | 51.13               | 4/19/25 | 0.1      | 0.04  | 0.14  |
| ▶ 1500m   | 54       | Ford WASHBURN          | SO         | 3:40.52             | 4/18/25 | 0        | 0.06  | 0.06  |
| Steeple   | 11       | Jeret GILLINGHAM       | SR         | 8:32.00             | 4/18/25 | 10       | 0.99  | 10.99 |
| ▶ 5000m   | 6        | Drew BOSLEY            | SR         | 13:17.06            | 4/18/25 | 20       | 1.71  | 21.71 |
| ▶ 5000m   | 21       | David MULLARKEY        | SR         | 13:29.55            | 4/18/25 | 2.5      | 0.50  | 3.00  |
| ▶ 5000m   | 39       | Santiago PROSSER       | SR         | 13:35.94            | 4/18/25 | 0.275    | 0.13  | 0.40  |
| ▶ 5000m   | 55       | Ford WASHBURN          | SO         | 13:37.69            | 4/5/25  | 0        | 0.05  | 0.05  |
| ▶ 5000m   | 59       | Justin KEYES           | JR         | 13:37.90            | 4/18/25 | 0        | 0.05  | 0.05  |
| 10,000m   | 12       | David MULLARKEY        | SR         | 27:51.80            | 4/5/25  | 9        | 0.78  | 9.78  |
| ▶ 10,000m | 15       | Drew BOSLEY            | SR         | 27:53.48            | 4/5/25  | 6        | 0.71  | 6.71  |
| ▶ 10,000m | 38       | Justin KEYES           | JR         | 28:20.85            | 4/5/25  | 0.3      | 0.05  | 0.35  |
| ▶ 10,000m | 49       | Santiago PROSSER       | SR         | 28:22.14            | 4/5/25  | 0.025    | 0.02  | 0.05  |
| ▶ HT      | 39       | Desmond LOTT           | SR         | <b>64.93m</b> 213-0 | 4/19/25 | 0.275    | 0.00  | 0.28  |

| NOR | THERN | ARIZOI   | VA TFRI T | eam Tota | al    | 53   | .56  |
|-----|-------|----------|-----------|----------|-------|------|------|
|     | SR    | 64.93m   | 213-0     | 4/19/25  | 0.275 | 0.00 | 0.28 |
| ?   | SR :  | 28:22.14 |           | 4/5/25   | 0.025 | 0.02 | 0.05 |
|     | JR :  | 28:20.85 |           | 4/5/25   | 0.3   | 0.05 | 0.35 |
|     |       |          |           |          |       |      |      |

Penn 44 **Ivy League** 

**13** 

| ۱۱ | ۱۸ | ١. | 5 | 7 |
|----|----|----|---|---|
|    |    |    |   |   |

| Event      | NQR      | Athlete   | Yr   | Seasor  | n Qual. Best | Date      | Pl. Pts. | Bonus | TOTAL |
|------------|----------|---|------|---------|--------------|-----------|----------|-------|-------|
| Scored b   | ests com | e from CURRENT qualifying se  | easo | n       |              |           |          |       |       |
| ▶ 110H     | 35       | Shane GARDNER   | JR   | 13.68   | (2.0)        | 4/12/25   | 0.45     | 0.19  | 0.64  |
| ▶ 400m     | 44       | Nayyir NEWASH-CAMPBELL  | SO   | 46.14   |              | 4/19/25   | 0.15     | 0.12  | 0.27  |
| ▶ 400H     | 8        | Ryan MATULONIS  | SO   | 49.84   |              | 4/19/25   | 16       | 1.21  | 17.21 |
| ▶ 4x400    | 42       | Nayyir Newash-Campbell,<br>Benjamin Markham, Alexander<br>Sadikov, Ryan Matulonis |      | 3:07.83 |              | 4/12/25   | 0.2      | 0.00  | 0.20  |
| HJ         | 1        | Kampton KAM   | JR   | 2.25m   | 7-41/2       | 4/12/25   | 30       | 3.25  | 33.25 |
| <b>JAV</b> | 46       | Atticus SOEHREN   | JR   | 66.86m  | 219-4        | 4/5/25    | 0.1      | 0.00  | 0.10  |
| DEC        | 40       | Jake ROSE   | JR   | 7,176   |              | 4/19/25   | 0.25     | 0.00  | 0.25  |
|            |          |   |      | DE      | NN TEDI 1    | Coam Tota | al       | 5     | 1 92  |

| 42          | )      | 0                         |          |          |             |         |          | *     |       |
|-------------|--------|---------------------------|----------|----------|-------------|---------|----------|-------|-------|
|             |        | Big Ten                   |          |          |             |         |          | LW:   | 43    |
| Event       | NQR    | Athlete                   | Yr       | Season   | Qual. Best  | Date    | Pl. Pts. | Bonus | TOTAL |
| Scored be   | sts co | me from CURRENT qualifyir | ng seaso | n        |             |         |          |       |       |
| ▶ 800m      | 35     | Matthew ERICKSON          | SR       | 1:47.59  |             | 4/19/25 | 0.45     | 0.23  | 0.68  |
| ▶ 800m      | 61     | Koitatoi KIDALI           | FR       | 1:48.14  |             | 4/19/25 | 0        | 0.05  | 0.05  |
| ▶ 1500m     | 19     | Koitatoi KIDALI           | FR       | 3:38.26  |             | 4/19/25 | 3.5      | 0.54  | 4.04  |
| ▶ 1500m     | 30     | Rheinhardt HARRISON       | SO       | 3:39.07  |             | 4/19/25 | 0.7      | 0.29  | 0.99  |
| ▶ 1500m     | 55     | Matthew ERICKSON          | SR       | 3:40.54  |             | 4/19/25 | 0        | 0.05  | 0.05  |
| ▶ 1500m     | 59     | Jeffery ROGERS            | SO       | 3:40.76  |             | 4/19/25 | 0        | 0.02  | 0.02  |
| Steeple     | 15     | Benjamin BALAZS           | SO       | 8:34.72  |             | 4/19/25 | 6        | 0.66  | 6.66  |
| Steeple     | 48     | Sergio DEL BARRIO         | FR       | 8:46.02  |             | 4/19/25 | 0.05     | 0.00  | 0.05  |
| 10,000m     | 44     | Aiden SMITH               | SO       | 28:21.32 |             | 4/5/25  | 0.15     | 0.04  | 0.19  |
| <b>▶</b> PV | 6      | Kyle GIBBS                | SR       | 5.51m    | 18-1        | 4/4/25  | 20       | 1.35  | 21.35 |
| <b>▶</b> TJ | 16     | Safin WILLS               | SR       | 15.80m   | 51-10 (1.1) | 4/4/25  | 5        | 0.57  | 5.57  |
| ▶ SP        | 16     | Kobe LAWRENCE             | FR       | 19.28m   | 63-31/4     | 4/19/25 | 5        | 0.69  | 5.69  |
| DISC        | 18     | Aidan ELBETTAR            | SR       | 59.11m   | 193-11      | 4/5/25  | 4        | 0.22  | 4.22  |
| <b>JAV</b>  | 28     | Pat VIALVA                | JR       | 69.16m   | 226-11      | 4/19/25 | 0.8      | 0.00  | 0.80  |
| <b>DEC</b>  | 27     | Koby KESSLER              | FR       | 7,292    |             | 4/11/25 | 0.85     | 0.00  | 0.85  |
| DEC         | 31     | Aiden CARTER              | FR       | 7,235    |             | 4/11/25 | 0.65     | 0.00  | 0.65  |
|             |        |                           |          | OREG     | ON TFRI 1   | eam Tot | al       | 5     | 1.86  |

**Baylor** 120 46 **Big 12** LW: 166

| Event  | NQR | Athlete   | Yr | Season Qual. Best |        | Date    | Pl. Pts. | Bonus | TOTAL |  |  |
|--|-----|---|----|-------------------|--------|---------|----------|-------|-------|--|--|
| Scored bests come from CURRENT qualifying season |     |   |    |                   |        |         |          |       |       |  |  |
| ▶ 110H   | 6   | Demario PRINCE  | SO | 13.44             | (-0.1) | 4/19/25 | 20       | 1.18  | 21.18 |  |  |
| ▶ 400H   | 3   | Nathaniel EZEKIEL   | SR | 48.99             |        | 4/19/25 | 26       | 2.70  | 28.70 |  |  |
| ▶ 4x400  | 24  | Aren Spencer, Abbas Ali, Tyler<br>Honeyman, Nathaniel Ezekiel |    | 3:06.75           |        | 4/19/25 | 1        | 0.00  | 1.00  |  |  |
| ▶ HT   | 34  | Igor OLARU  | FR | 65.29m            | 214-3  | 4/12/25 | 0.5      | 0.00  | 0.50  |  |  |
| BAYLOR TFRI Team Total                           |     |   |    |                   |        |         | 5        | 1.37  |       |  |  |



3

6

52

> 5000m

▶ 5000m

▶ 10,000m

▶ 10,000m

Scored bests come from CURRENT qualifying season

Valentin SOCA

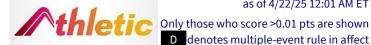
Daniel ABDALA

Valentin SOCA

Daniel ABDALA

#### **USTFCCCA NCAA Division I Outdoor Track & Field**

# **National TFRI Team Summary**



as of 4/22/25 12:01 AM ET

denotes multiple-event rule in affect

Date

4/18/25

4/18/25

4/5/25

4/5/25

4/11/25

4/19/25

3/29/25

3/29/25

4/11/25

### MEN - 2025 Checkpoint #4, April 22

▶ Steeple

▶ 10,000m

▶ 4x100

HJ

▶ PV

▶ PV

**▶** JAV

**▶** DEC

13

26

35

42

1

34

32

44

| Event                      |                                       | ACC   |  |                                      |                     |  |                        | LW                           | : 33                           |
|----------------------------|---------------------------------------|---|--|--------------------------------------|---------------------|--|------------------------|------------------------------|--------------------------------|
|                            | NQR                                   | Athlete   | Yr                                       | Seasor                               | n Qual. Best        | Date                                     | Pl. Pts.               | Bonus                        | TOTAL                          |
| Scored be                  | ests co                               | me from CURRENT qualify   | ing seasoı                               | n                                    |                     |  |                        |                              |                                |
| 110H                       | 45                                    | Donovan BRADLEY   | SO                                       | 13.75                                | (1.8)               | 4/19/25                                  | 0.125                  | 0.02                         | 0.14                           |
| 200m                       | 25                                    | Johnny GOODE  | SR                                       | 20.60w                               | (3.0)               | 3/29/25                                  | 0.95                   | 0.36                         | 1.31                           |
| 400m                       | 22                                    | Johnny GOODE  | SR                                       | 45.82                                |                     | 4/5/25                                   | 2                      | 0.37                         | 2.37                           |
| 1500m                      | 22                                    | Garrett MACQUIDDY   | SR                                       | 3:38.50                              |                     | 4/18/25                                  | 2                      | 0.46                         | 2.46                           |
| PV                         | 27                                    | Tyler BURNS   | JR                                       | 5.35m                                | 17-61/2             | 3/8/25                                   | 0.85                   | 0.13                         | 0.98                           |
| LJ                         | 24                                    | Jason PLUMB   | JR                                       | 7.70m                                | 25-31/4 (1.8)       | 4/4/25                                   | 1                      | 0.31                         | 1.31                           |
| DISC                       | 1                                     | Mykolas ALEKNA  | SR                                       | 75.56m                               | 247-11              | 4/13/25                                  | 30                     | 9.55                         | 39.55                          |
| HT                         | 22                                    | Jared FREEMAN   | JR                                       | 66.90m                               | 219-6               | 4/5/25                                   | 2                      | 0.15                         | 2.15                           |
| 48                         | 3                                     | Arkansas S  | tate                                     |                                      |                     |  |                        | <b>A</b>                     | 1                              |
| 48                         | 3                                     | Arkansas S Sun Belt   | tate                                     |                                      |                     |  |                        | LW:                          | <b>1</b><br>: 49               |
| 4                          | <b>N</b> QR                           |   | tate                                     | Seasor                               | ı Qual. Best        | Date                                     | Pl. Pts.               |                              | 1: 49<br>TOTAL                 |
| Event                      | NQR                                   | Sun Belt  | Yr                                       | •                                    | ı Qual. Best        | Date                                     | Pl. Pts.               |                              |                                |
| Event<br>Scored be         | NQR                                   | Sun Belt  Athlete   | γr<br>ing seasoi                         | •                                    | Oual. Best          | <i>Date</i><br>3/22/25                   | <i>Pl. Pts.</i> 3.5    |                              |                                |
| Event<br>Scored be         | NQR<br>ests co                        | Sun Belt  Athlete me from CURRENT qualifyi  | Yr<br>ing seasoi<br>JR                   | n                                    | (3.1)               |  |                        | Bonus                        | TOTAL                          |
| Event                      | NQR<br>ests coi                       | Athlete me from CURRENT qualifyi Colby EDDOWES Jacob PYEATT Bradley JELMERT               | Yr<br>ing seasoi<br>JR<br>SR             | n<br>13.58w                          | (3.1)               | 3/22/25                                  | 3.5                    | <u>Bonus</u><br>0.48         | <b>TOTAL</b> 3.98              |
| Event Scored be            | NQR<br>ests coi<br>19<br>38           | Athlete me from CURRENT qualify Colby EDDOWES Jacob PYEATT                                | Yr<br>ing seasoi<br>JR<br>SR<br>SR       | 13.58w<br>13:35.90                   | (3.1)               | 3/22/25<br>3/29/25                       | 3.5<br>0.3             | 0.48<br>0.13                 | 3.98<br>0.43                   |
| Event Scored be 110H 5000m | NOR<br>ests cor<br>19<br>38<br>4      | Athlete me from CURRENT qualifyi Colby EDDOWES Jacob PYEATT Bradley JELMERT Colby EDDOWES | Yr<br>ing season<br>JR<br>SR<br>SR<br>JR | 13.58w<br>13:35.90<br>5.55m<br>7,681 | (3.1)               | 3/22/25<br>3/29/25<br>3/29/25<br>4/19/25 | 3.5<br>0.3<br>24<br>18 | 0.48<br>0.13<br>2.01<br>1.43 | 3.98<br>0.43<br>26.01          |
| Event Scored be 110H 5000m | NOR<br>ests cor<br>19<br>38<br>4      | Athlete me from CURRENT qualifyi Colby EDDOWES Jacob PYEATT Bradley JELMERT Colby EDDOWES | yr<br>ing seasoi<br>JR<br>SR<br>SR<br>JR | 13.58w<br>13:35.90<br>5.55m<br>7,681 | (3.1)<br>)<br>18-2½ | 3/22/25<br>3/29/25<br>3/29/25<br>4/19/25 | 3.5<br>0.3<br>24<br>18 | 0.48<br>0.13<br>2.01<br>1.43 | 3.98<br>0.43<br>26.01<br>19.43 |
| Event Scored be 110H 5000m | NQR<br>ests col<br>19<br>38<br>4<br>7 | Athlete me from CURRENT qualifyi Colby EDDOWES Jacob PYEATT Bradley JELMERT Colby EDDOWES | yr<br>ing seasoi<br>JR<br>SR<br>SR<br>JR | 13.58w<br>13:35.90<br>5.55m<br>7,681 | (3.1)<br>)<br>18-2½ | 3/22/25<br>3/29/25<br>3/29/25<br>4/19/25 | 3.5<br>0.3<br>24<br>18 | 0.48<br>0.13<br>2.01<br>1.43 | 3.98<br>0.43<br>26.01<br>19.43 |

SR 13:13.10

SR 13:37.25

SR 27:37.65

SR 28:22.62

CALIFORNIA BAPTIST TFRI Team Total

4/18/25

4/18/25

3/29/25

4/5/25

26 2.22 **28.22** 

20 1.31 21.31

0.10

0.02

49.64

0.025 0.07

0 0.02

| 50       | 0       | Utah State<br>Mountain West |          |      |                   |  |  |
|----------|---------|-----------------------------|----------|------|-------------------|--|--|
| Event    | NQR     | Athlete                     |          | Yr   | Season Qual. Best |  |  |
| Scored b | ests co | me from CURRENT qualif      | fying se | ason | 1                 |  |  |
| ▶ 800m   | 22      | Landon BOTT                 |          | SO   | 1:47.11           |  |  |

Diego Aguirre, Daniel Chase,

Matt Hall, Ayodele Ojo

Logan GARNICA

Taite PRIESTLEY

Logan HAMMER

Javin RICHARDS

Javin RICHARDS

Walker DEEDE

Camren TODD

|          | LW    | : 95  |
|----------|-------|-------|
| Pl. Pts. | Bonus | TOTAL |
|          |       |       |
| 2        | 0.44  | 2.44  |
| 8        | 0.76  | 8.76  |
| 0.9      | 0.23  | 1.13  |
| 0.45     | 0.08  | 0.53  |
|          |       |       |
| 0.2      | 0.00  | 0.20  |
| 30       | 4.46  | 34.46 |
| 0.5      | 0.00  | 0.50  |

0.6 0.00

0.15 0.00

**UTAH STATE TFRI Team Total** 

48.76

0.60

0.15

Rig Ten

I \//· 41

|             |          | big reii  |      |          |              |         |          | L V V | . 41  |
|-------------|----------|---|------|----------|--------------|---------|----------|-------|-------|
| Event       | NQR      | Athlete   | Yr   | Seasoi   | n Qual. Best | Date    | Pl. Pts. | Bonus | TOTAL |
| Scored b    | ests com | e from CURRENT qualifying s   | easo | n        |              |         |          |       |       |
| ▶ 400m      | 18       | Gabriel CLEMENT II  | SO   | 45.75    |              | 4/19/25 | 4        | 0.48  | 4.48  |
| ▶ 400H      | 22       | Tamaal MYERS II   | JR   | 50.58    |              | 4/19/25 | 2        | 0.39  | 2.39  |
| ▶ 800m      | 68       | Bennett BOOTH-GENTHE  | SR   | 1:48.28  |              | 4/18/25 | 0        | 0.01  | 0.01  |
| ▶ 5000m     | 48       | Michael MIRELES   | SR   | 13:37.12 | 2            | 4/5/25  | 0.05     | 0.08  | 0.13  |
| 4x400       | 32       | Gabriel Clement II, Tamaal<br>Myers II, John Robinson IV,<br>Zaire Waring |      | 3:07.27  |              | 3/29/25 | 0.6      | 0.00  | 0.60  |
| ₽V          | 47       | Hunter O'BRIEN  | JR   | 5.28m    | 17-3¾        | 3/8/25  | 0.075    | 0.00  | 0.08  |
| LJ          | 7        | Allan HUNTER  | SR   | 7.90m    | 25-11 (1.6)  | 3/29/25 | 18       | 1.56  | 19.56 |
| DISC        | 9        | Michael PINCKNEY  | JR   | 62.28m   | 204-4        | 4/13/25 | 14       | 0.99  | 14.99 |
| DISC        | 42       | Jake STAFFORD   | SO   | 56.86m   | 186-7        | 3/8/25  | 0.2      | 0.00  | 0.20  |
| ▶ HT        | 16       | Kris EMIG   | SR   | 68.73m   | 225-6        | 4/19/25 | 5        | 0.52  | 5.52  |
| <b>▶</b> HT | 47       | Michael PINCKNEY  | JR   | 64.23m   | 210-9        | 4/13/25 | 0.075    | 0.00  | 0.08  |
|             |          |   |      | UC       | LA TFRI 1    | eam Tot | al       | 4     | 8.04  |

JR 8:33.91

SR 28:10.91

39.65

JR **5.70m** 

SO 5.30m

SO 7,101

FR 2.12mA 6-11½

SO 68.63m 225-2

18-81/4

17-41/2



# **National TFRI Team Summary**



as of 4/22/25 12:01 AM ET

denotes multiple-event rule in affect

### MEN - 2025 Checkpoint #4, April 22

| <b>52</b> |     | Rutgers |    |                  | ,    |        | 12    |       |  |
|-----------|-----|---------|----|------------------|------|--------|-------|-------|--|
| <b>JZ</b> |     | Big Ten |    |                  |      |        | LW    | : 40  |  |
| Event     | NOD | Athloto | Vr | Sogson Ougl Post | Data | DI Dtc | Ponus | TOTAL |  |

| Event  | NQR | Athlete          | Yr | Seasor | Qual. Best | Date    | Pl. Pts. | Bonus | TOTAL |  |  |  |
|--|-----|------------------|----|--------|------------|---------|----------|-------|-------|--|--|--|
| Scored bests come from CURRENT qualifying season |     |                  |    |        |            |         |          |       |       |  |  |  |
| ₽V   | 6   | Kevin O'SULLIVAN | SO | 5.51m  | 18-1       | 4/12/25 | 20       | 1.35  | 21.35 |  |  |  |
| ▶PV  | 6   | Brian O'SULLIVAN | SO | 5.51m  | 18-1       | 4/12/25 | 20       | 1.35  | 21.35 |  |  |  |
| PV   | 17  | Nico MORALES     | SR | 5.41m  | 17-9       | 4/19/25 | 4.5      | 0.47  | 4.97  |  |  |  |
| <b>JAV</b>                                       | 48  | Steven COPONI    | SR | 66.58m | 218-5      | 3/22/25 | 0.05     | 0.00  | 0.05  |  |  |  |
| RUTGERS TFRI Team Total                          |     |                  |    |        |            |         |          |       |       |  |  |  |

#### Wisconsin **53 Big Ten**

23 LW: 30

| Event                     | NQR      | Athlete                      | Yr  | Season   | Qual. Best | Date    | Pl. Pts. | Bonus | TOTAL |
|---------------------------|----------|------------------------------|-----|----------|------------|---------|----------|-------|-------|
| Scored be                 | ests com | e from CURRENT qualifying se | aso | n        |            |         |          |       |       |
| ▶ 110H                    | 32       | Giovanni WEARING             | JR  | 13.67    | (0.9)      | 3/29/25 | 0.6      | 0.21  | 0.81  |
| ▶ 400m                    | 12       | Jalen WILLIAMS               | JR  | 45.49    |            | 4/12/25 | 9        | 0.89  | 9.89  |
| ▶ 5000m                   | 27       | Matan IVRI                   | FR  | 13:33.05 |            | 4/5/25  | 0.85     | 0.24  | 1.09  |
| ▶ 10,000m                 | 18       | Robert LIKING                | SR  | 27:55.50 |            | 4/5/25  | 4        | 0.64  | 4.64  |
| <b>SP</b>                 | 4        | Jason SWARENS                | SR  | 20.18m   | 66-21/2    | 4/12/25 | 24       | 2.38  | 26.38 |
| ▶ SP                      | 29       | Joseph WHITE                 | SR  | 18.72m   | 61-5       | 4/12/25 | 0.75     | 0.10  | 0.85  |
| <b>SP</b>                 | 36       | Andrew STONE                 | SR  | 18.56m   | 60-10¾     | 4/12/25 | 0.4      | 0.00  | 0.40  |
| DISC                      | 24       | Joseph WHITE                 | SR  | 58.76m   | 192-10     | 4/12/25 | 1        | 0.14  | 1.14  |
| JAV                       | 27       | Jacob ZEDNIK                 | SR  | 69.25m   | 227-3      | 4/12/25 | 0.85     | 0.00  | 0.85  |
| WISCONSIN TFRI Team Total |          |                              |     |          |            |         |          |       | 6.05  |

### **WISCONSIN TFRI Team Total**

#### **Cal Poly 54 Big West**

**13** 

LW: 67

| Event                    | NQR  | Athlete        | Yr | Season  | Qual. Best | Date    | Pl. Pts. | Bonus | TOTAL |  |  |  |
|--------------------------|--|----------------|----|---------|------------|---------|----------|-------|-------|--|--|--|
| Scored be                | Scored bests come from CURRENT qualifying season |                |    |         |            |         |          |       |       |  |  |  |
| ▶ 400m                   | 39   | Chase WALTER   | JR | 46.07   |            | 4/5/25  | 0.275    | 0.17  | 0.45  |  |  |  |
| ▶ 1500m                  | 7  | Aidan MCCARTHY | JR | 3:36.49 |            | 4/18/25 | 18       | 1.12  | 19.12 |  |  |  |
| Steeple                  | 19   | Bryce KUEKER   | JR | 8:36.78 |            | 4/18/25 | 3.5      | 0.47  | 3.97  |  |  |  |
| ▶ SP                     | 44   | Corban PAYNE   | SR | 18.40m  | 60-41/2    | 4/19/25 | 0.15     | 0.00  | 0.15  |  |  |  |
| ▶ HT                     | 12   | Travis MARTIN  | JR | 69.52m  | 228-1      | 4/5/25  | 9        | 0.68  | 9.68  |  |  |  |
| ▶ HT                     | 13   | Rory DEVANEY   | SO | 69.17m  | 226-11     | 4/19/25 | 8        | 0.61  | 8.61  |  |  |  |
| <b>JAV</b>               | 20   | Colby NERON    | SR | 70.38m  | 230-11     | 3/8/25  | 3        | 0.23  | 3.23  |  |  |  |
| CAL POLY TFRI Team Total |  |                |    |         |            |         |          | 4     | 5.22  |  |  |  |

#### **Montana State 55**

**Big Sky** LW: 118

| Event       | NQR      | Athlete   | Yr  | Season  | Qual. Best | Date    | Pl. Pts. | Bonus | TOTAL |
|-------------|----------|---|-----|---------|------------|---------|----------|-------|-------|
| Scored be   | ests com | e from CURRENT qualifying se  | aso | n       |            |         |          |       |       |
| ▶ 1500m     | 11       | Harvey CRAMB  | SO  | 3:37.31 |            | 4/18/25 | 10       | 0.85  | 10.85 |
| ▶ 1500m     | 46       | Rob MCMANUS   | JR  | 3:40.14 |            | 4/18/25 | 0.1      | 0.12  | 0.22  |
| Steeple     | 4        | Rob MCMANUS   | JR  | 8:26.83 |            | 4/18/25 | 24       | 1.68  | 25.68 |
| ▶ Steeple   | 18       | Harvey CRAMB  | SO  | 8:36.63 |            | 4/18/25 | 4        | 0.48  | 4.48  |
| Steeple     | 32       | Owen SMITH  | SR  | 8:40.80 |            | 4/18/25 | 0.6      | 0.23  | 0.83  |
| ▶ Steeple   | 42       | Will KELLY  | SR  | 8:43.65 |            | 4/18/25 | 0.2      | 0.07  | 0.27  |
| ▶ 4x400     | 42       | Michael Swan Jr., Stryder Todd-<br>Fields, Nash Coley, Tyler Gilman |     | 3:07.83 |            | 4/5/25  | 0.2      | 0.00  | 0.20  |
| <b>▶</b> PV | 23       | Colby WILSON  | SR  | 5.39m   | 17-81/4    | 4/5/25  | 1.5      | 0.35  | 1.85  |
|             |          | MON   | IΤΛ | NA CTA  | TE TEDI 1  | oam Tot | al.      |       | 1 20  |

| MONTANA STATE TFRI Team Total |
|-------------------------------|
|                               |

#### **Wake Forest 56**

ACC

LW: 64

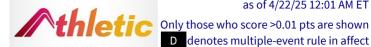
| Event     | NQR     | Athlete                 | Yr          | Season Qual. Best | Date    | Pl. Pts. | Bonus | TOTAL |
|-----------|---------|-------------------------|-------------|-------------------|---------|----------|-------|-------|
| Scored be | sts con | ne from CURRENT qualify | ying seasor | 1                 |         |          |       |       |
| ▶ 800m    | 9       | Rynard SWANEPOEL        | SR          | 1:46.36           | 4/18/25 | 14       | 0.96  | 14.96 |
| 1500m     | 26      | Rocky HANSEN            | SO          | 3:38.74           | 4/18/25 | 0.9      | 0.38  | 1.28  |
| 1500m     | 33      | Paul SPECHT             | JR          | 3:39.42           | 4/18/25 | 0.55     | 0.23  | 0.78  |
| ▶ 5000m   | 7       | Rocky HANSEN            | SO          | 13:22.06          | 3/29/25 | 18       | 1.12  | 19.12 |
| ▶ 5000m   | 17      | Luke TEWALT             | SR          | 13:28.18          | 4/18/25 | 4.5      | 0.61  | 5.11  |
| ▶ 5000m   | 26      | Joe O'BRIEN             | JR          | 13:32.97          | 4/18/25 | 0.9      | 0.25  | 1.15  |
| 10,000m   | 31      | Joe O'BRIEN             | JR          | 28:15.43          | 3/29/25 | 0.65     | 0.15  | 0.80  |
|           |         |                         | WAK         | E FOREST TFRI 1   | eam Tot | al       | 4     | 3.19  |



**58** 

#### **USTFCCCA NCAA Division I Outdoor Track & Field**

# **National TFRI Team Summary**



as of 4/22/25 12:01 AM ET

denotes multiple-event rule in affect

#### MEN - 2025 Checkpoint #4, April 22

| <b>57</b> | <b>Long Beach Stat</b> | te |
|-----------|------------------------|----|
| 9         | - *                    |    |

15

| Big West | LW: 42 |
|----------|--------|
|----------|--------|

| Event      | NQR      | Athlete             | Yr           | Seasor | n Qual. Best | Date    | Pl. Pts. | Bonus | TOTAL |
|------------|----------|---------------------|--------------|--------|--------------|---------|----------|-------|-------|
| Scored b   | ests com | e from CURRENT qual | ifying seaso | n      |              |         |          |       |       |
| 100m       | 38       | Moray STEWARD       | FR           | 10.20w | (3.3)        | 4/4/25  | 0.3      | 0.11  | 0.41  |
| ▶ 400H     | 13       | Omri SHIFF          | SR           | 50.29  |              | 4/19/25 | 8        | 0.62  | 8.62  |
| HJ         | 4        | Kyle JANKANS        | SR           | 2.21m  | 7-3          | 3/8/25  | 24       | 1.61  | 25.61 |
| ▶ SP       | 45       | Jaylon WELLS        | SO           | 18.39m | 60-4         | 3/22/25 | 0.125    | 0.00  | 0.13  |
| DISC       | 22       | Canaan WHARRY       | SR           | 58.81m | 193-0        | 4/4/25  | 2        | 0.15  | 2.15  |
| ► HT       | 31       | Micah NORFLES       | SR           | 66.16m | 217-1        | 3/8/25  | 0.65     | 0.00  | 0.65  |
| DEC        | 17       | Ryan GREGORY        | FR           | 7,557  |              | 3/29/25 | 4.5      | 0.75  | 5.25  |
| <b>DEC</b> | 39       | Milo ORONA          | JR           | 7,185  |              | 3/29/25 | 0.275    | 0.00  | 0.28  |
|            |          |                     | LONG BEA     | CH STA | TE TFRI T    | eam Tot | al       | 4     | 3.08  |

LONG BEACH STATE TFRI Team Total

97

SoCon

**Furman** 

LW: 155

| Event     | NQR     | Athlete                       | Yr  | Season Qual. Best    | Date     | Pl. Pts. | Bonus | TOTAL |
|-----------|---------|-------------------------------|-----|----------------------|----------|----------|-------|-------|
| Scored be | sts cor | ne from CURRENT qualifying se | aso | n                    |          |          |       |       |
| ▶ 800m    | 14      | Matthew SMITH                 | SO  | 1:46.75              | 4/18/25  | 7        | 0.67  | 7.67  |
| ▶ 1500m   | 55      | Matthew SMITH                 | SO  | 3:40.54              | 3/29/25  | 0        | 0.05  | 0.05  |
| Steeple   | 9       | Carson WILLIAMS               | SR  | 8:30.83              | 4/18/25  | 14       | 1.14  | 15.14 |
| ▶ 10,000m | 7       | Dylan SCHUBERT                | JR  | 27:45.63             | 4/18/25  | 18       | 1.01  | 19.01 |
|           |         |                               |     | <b>FURMAN TFRI 1</b> | eam Tota | ıl       | 4     | 1.87  |

**Purdue 59** 

**Big Ten** 



1 W · 58

|           |          |  |      | PURD    | UE TFRI 1  | eam Tot | al       | 3     | 8.94  |
|-----------|----------|--|------|---------|------------|---------|----------|-------|-------|
| DEC       | 6        | Andreas HANTSON  | SO   | 7,686   |            | 4/11/25 | 20       | 1.46  | 21.46 |
| HJ        | 42       | Andreas HANTSON  | SO   | 2.12m   | 6-11½      | 4/11/25 | 0.2      | 0.00  | 0.20  |
| ▶ 4x400   | 11       | Jahn Riley, Cameron Miller,<br>Brett Otterbacher, Antoine<br>Spencer   |      | 3:03.64 |            | 4/19/25 | 10       | 1.26  | 11.26 |
| ▶ 4x100   | 26       | Jasiah Rogers, Nolan Macklin,<br>Connor Czajkowski, Antoine<br>Spencer |      | 39.52   |            | 4/5/25  | 0.9      | 0.22  | 1.12  |
| Steeple   | 28       | Caleb WILLIAMS   | SR   | 8:40.44 |            | 4/18/25 | 0.8      | 0.26  | 1.06  |
| ▶ 200m    | 31       | Antoine SPENCER  | SO   | 20.61   | (1.4)      | 4/5/25  | 0.65     | 0.33  | 0.98  |
| 100m      | 21       | Antoine SPENCER  | SO   | 10.13w  | (2.8)      | 3/22/25 | 2.5      | 0.36  | 2.86  |
| Scored be | ests com | e from CURRENT qualifying se   | easo | n       |            |         |          |       |       |
| Event     | NQR      | Athlete  | Yr   | Season  | Qual. Best | Date    | Pl. Pts. | Bonus | TOTAL |
|           |          | DIG TEIL   |      |         |            |         |          | L V V | . 50  |

**TCU 60** 

**Big 12** 

LW: 47

| Event       | NQR      | Athlete  | Yr  | Season   | Qual. Best   | Date    | Pl. Pts. | Bonus | TOTAL |
|-------------|----------|--|-----|----------|--------------|---------|----------|-------|-------|
| Scored b    | ests com | e from CURRENT qualifying se   | aso | n        |              |         |          |       |       |
| ▶ 400H      | 24       | Jayden DOUGLAS   | SO  | 50.68    |              | 3/29/25 | 1        | 0.33  | 1.33  |
| ▶ 800m      | 20       | Lloyd FRILOT   | SR  | 1:47.02  |              | 4/12/25 | 3        | 0.50  | 3.50  |
| ▶ 5000m     | 43       | Graydon MORRIS   | SR  | 13:36.27 |              | 4/18/25 | 0.175    | 0.11  | 0.29  |
| • 4x100     | 33       | Finn (Joseph) Dunshee, Kashie<br>Crockett, Jordan Parker, Coulaj<br>Eans |     | 39.64    |              | 4/19/25 | 0.55     | 0.09  | 0.64  |
| • 4x400     | 47       | Jayden Douglas, Lloyd Frilot,<br>Ronald Kendrick, Destin<br>Drummond     |     | 3:08.27  |              | 4/12/25 | 0.075    | 0.00  | 0.08  |
| <b>PV</b>   | 14       | Benjamin KIRBO   | JR  | 5.47m    | 17-111/4     | 4/19/25 | 7        | 0.88  | 7.88  |
| <b>▶</b> TJ | 15       | Damilare OLUKOSI   | JR  | 15.81m   | 51-10½ (1.7) | 4/19/25 | 6        | 0.59  | 6.59  |
| <b>JAV</b>  | 9        | Preston KUZNOF   | FR  | 75.10m   | 246-5        | 3/22/25 | 14       | 1.33  | 15.33 |

Miami (Fla.) ACC

TCU TFRI Team Total

LW: 76

35.63

Event Athlete Yr Season Qual. Best Pl. Pts. Bonus TOTAL Scored bests come from CURRENT qualifying season ▶ 400m George FRANKS 0.11 SO 46.15 4/5/25 0.1 0.21 ▶ 4x100 Carter Cukerstein, Ashton 39.73 3/29/25 0.225 0.00 Torns, Lance Ward, Caine Stanley ▶ 4x400 41 Ace Malone, George Franks, 3:07.81 4/5/25 0.225 0.00 0.23 Robert Joseph, Lance Ward DISC 20 **Desmond COLEMAN** JR 59.07m 193-10 3/29/25 0.21 3.21 **▶** JAV 7 **Devoux DEYSEL** SR 76.52m 251-1 3/22/25 18 1.94 **19.94 DEC** 11 Edgar CAMPRE JR 7,646 4/19/25 10 1.21 **11.21** MIAMI (FLA.) TFRI Team Total 35.02



# **National TFRI Team Summary**



as of 4/22/25 12:01 AM ET

### MEN - 2025 Checkpoint #4, April 22

| 62        |         | Princeton   |      |          |              |         |          |          | 27       |
|-----------|---------|---|------|----------|--------------|---------|----------|----------|----------|
| 04        | _       | Ivy League  |      |          |              |         |          | LW:      | : 35     |
| Event     | NQR     | Athlete   | Yr   | Season   | Qual. Best   | Date    | Pl. Pts. | Bonus    | TOTAL    |
| Scored be | sts co  | me from CURRENT qualifying se                                   | easo | n        |              |         |          |          |          |
| 100m      | 43      | Jadon SPAIN   | FR   | 10.22w   | (3.1)        | 4/19/25 | 0.175    | 0.04     | 0.22     |
| 400H      | 31      | Chris PAIGE   | SR   | 50.81    |              | 4/12/25 | 0.65     | 0.25     | 0.90     |
| 1500m     | 41      | Harrison WITT   | SR   | 3:40.03  |              | 4/19/25 | 0.225    | 0.13     | 0.36     |
| Steeple   | 29      | Jackson SHORTEN   | JR   | 8:40.45  |              | 4/4/25  | 0.75     | 0.25     | 1.00     |
| 5000m     | 53      | Myles HOGAN   | JR   | 13:37.56 |              | 4/19/25 | 0        | 0.06     | 0.06     |
| 4x400     | 29      | Jonathan York, Joey Gant, Karl<br>Dietz, Xavier Donaldson       |      | 3:07.11  |              | 4/12/25 | 0.75     | 0.00     | 0.75     |
| HJ        | 24      | Seb CLATWORTHY  | SR   | 2.15m    | 7-1/2        | 3/29/25 | 1        | 0.30     | 1.30     |
| LJ        | 9       | Gregory FOSTER JR.  | JR   | 7.84m    | 25-8¾ (-0.4) | 4/4/25  | 14       | 1.08     | 15.08    |
| SP        | 22      | Joe LICATA  | JR   | 18.94m   | 62-1¾        | 4/12/25 | 2        | 0.33     | 2.33     |
| DISC      | 10      | Casey HELM  | JR   | 61.67m   | 202-4        | 3/29/25 | 12       | 0.81     | 12.81    |
| DISC      | 44      | Avery SHUNNESON   | SR   | 56.76m   | 186-3        | 4/12/25 | 0.15     | 0.00     | 0.15     |
| 63        | 3       | <b>CSUN</b> Big West  |      |          |              |         | •        | LW:      | <b>2</b> |
| Event     | NOR     | Athlete   | Yr   | Season   | Oual. Best   | Date    | Pl. Pts. | Ronus    | TOTAL    |
|           | sts co  | me from CURRENT qualifying se                                   | easo |          | Quan Dece    | 2410    | 7 17 107 | 50,,,,,, |          |
| 4x400     | 34      | Gabriel Martinez, Logan Davis,<br>Walter Pierce, Tibyasa Matovu |      | 3:07.32  |              | 4/5/25  | 0.5      | 0.00     | 0.50     |
| НТ        | 1       | Trey KNIGHT   | SR   | 77.91m   | 255-8        | 3/22/25 | 30       | 3.83     | 33.83    |
|           |         |   |      | CS       | UN TFRI T    | eam Tot | al       | 3        | 4.33     |
| 64        | 4       | Cincinnati  |      |          |              |         |          |          | 14       |
|           |         | Big 12  |      |          |              |         |          | LW:      | : 50     |
| Event     | NQR     | Athlete   | Yr   | *        | Qual. Best   | Date    | Pl. Pts. | Bonus    | TOTAL    |
| Scored be | ests co | me from CURRENT qualifying se                                   | easo | n        |              |         |          |          |          |
| TJ        | 8       | Astley DAVIS  | SR   | 16.02mv  | 52-6¾ (2.5)  | 3/29/25 | 16       | 1.17     | 17.17    |
| SP        | 11      | Fred MOUDANI-LIKIBI   | SR   | 19.51m   | 64-1/4       | 3/29/25 | 10       | 0.93     | 10.93    |
| HT        | 35      | Orry WILLEMS  | SR   | 65.16m   | 213-10       | 4/5/25  | 0.45     | 0.00     | 0.45     |
| JAV       | 18      | Ryan RIECKMANN  | SR   | 71.02m   | 233-0        | 3/29/25 | 4        | 0.37     | 4.37     |
|           |         |   | CI   | MICHALAL | ATI TFRI T   |         |          |          | 2.91     |

|             |         | -  |      |          |            |          |          |          |       |
|-------------|---------|--|------|----------|------------|----------|----------|----------|-------|
| 6!          | =       | Akron  |      |          |            |          |          |          | 8     |
| 0:          | )       | Mid-American   |      |          |            |          | •        | 1 \//    | : 73  |
| 5           | NOR     |  | Yr   | 6        | 0 1 0 1    | D.11     | DI DI    |          |       |
|             |         | me from CURRENT qualifying se                              |      | •        | Qual. Best | Date     | PI. Pts. | Bonus    | TOTAL |
| Steeple     | 6       | Bismack KIPCHIRCHIR  |      | 8:27.51  |            | 4/18/25  | 20       | 1.56     | 21.56 |
| ▶ PV        | 11      | Hunter GARRETSON   |      | 5.49m    | 18-0       | 4/19/25  | 10       | 1.10     | 11.10 |
|             |         | Halled Office Foot   | O/ C |          |            | Team Tot |          | _,_,     | 2.66  |
|             | ~       | Ohio State   |      | AM       |            | ream roc | ut       | <u> </u> | 25    |
| 66          | )       |  |      |          |            |          | 4        |          |       |
|             |         | Big Ten  |      |          |            |          |          | LW       | : 91  |
| Event       | NQR     | Athlete  | Yr   | Seasor   | Qual. Best | Date     | Pl. Pts. | Bonus    | TOTAL |
| Scored be   | ests co | me from CURRENT qualifying se                              | aso  | n        |            |          |          |          |       |
| 100m        | 26      | Nazzio JOHN  | SR   | 10.14w   | (3.9)      | 3/29/25  | 0.9      | 0.32     | 1.22  |
| 100m        | 49      | Denzell FEAGIN   | SR   | 10.23w   | (3.1)      | 4/12/25  | 0.025    | 0.01     | 0.03  |
| ▶ 110H      | 28      | Braxton BRANN  | SO   | 13.64    | (0.1)      | 4/19/25  | 0.8      | 0.29     | 1.09  |
| 200m        | 60      | Nick BIEGA   |      | 20.77    | (-1.3)     | 4/19/25  | 0        | 0.04     | 0.04  |
| ▶ 400m      | 5       | Edidiong UDO   | FR   | 45.19    |            | 4/19/25  | 22       | 1.53     | 23.53 |
| 4x100       | 19      | Marcus Brown, Nazzio John,<br>Nick Biega, Denzell Feagin   |      | 39.38    |            | 4/12/25  | 3.5      | 0.38     | 3.88  |
| 4x400       | 28      | Noah Carmichael, Nazzio John,<br>Edidiong Udo, Mason Louis |      | 3:07.06  |            | 4/19/25  | 0.8      | 0.00     | 0.80  |
| <b>L</b> J  | 32      | DJ FILLMORE  | SO   | 7.64m    | 25-¾ (0.8) | 4/19/25  | 0.6      | 0.07     | 0.67  |
| DISC        | 31      | Tanner WATSON  | SR   | 57.57m   | 188-11     | 3/29/25  | 0.65     | 0.00     | 0.65  |
|             |         |  | OF   | IIO STA  | TE TFRI 1  | Team Tot | al       | 3        | 1.91  |
| 67          | 7       | Harvard  |      |          |            |          | •        | <b>V</b> | 23    |
|             |         | Ivy League   |      |          |            |          |          | LW       | : 44  |
|             | NQR     |  | Yr   |          | Qual. Best | Date     | Pl. Pts. | Bonus    | TOTAL |
| Scored be   | ests co | me from CURRENT qualifying se                              | aso  | n        |            |          |          |          |       |
| 1500m       | 40      | Joe EWING  |      | 3:39.99  |            | 3/29/25  | 0.25     | 0.14     | 0.39  |
| 1500m       | 44      | Noah WARD  |      | 3:40.09  |            | 3/29/25  | 0.15     | 0.12     | 0.27  |
| Steeple     | 45      | Reed PRYOR   |      | 8:44.66  |            | 4/18/25  | 0.125    | 0.01     | 0.13  |
| 10,000m     | 40      | Shane BROSNAN  | JR   | 28:20.98 | 3          | 3/29/25  | 0.25     | 0.04     | 0.29  |
| 4x100       | 17      | Timi Esan, Jonas Clarke,<br>Jordan Coleman, LeRoy Horton   |      | 39.34    |            | 4/19/25  | 4.5      | 0.44     | 4.94  |
| HJ          | 24      | Tito ALOFE   | SO   | 2.15m    | 7-1/2      | 4/5/25   | 1        | 0.30     | 1.30  |
| <b>▶</b> HT | 5       | Kenneth IKEJI  | SR   | 75.20m   | 246-9      | 4/19/25  | 22       | 2.54     | 24.54 |

HARVARD TFRI Team Total

31.88



# **National TFRI Team Summary**



as of 4/22/25 12:01 AM ET

| 68  | 2  | <b>Western Illin</b>  | ois   |   |                                    |  | 4 7   | 1   | Cornell  |   |   |   | •  |   | 19   |
|---|--|---|---|---|------------------------------------|--|---|---|--|---|---|---|--|---|--|
| U   | <b>)</b>   | OVC   |   |   |                                    | LW: 72   | 2   | _   | Ivy League   |   |   |   |  | LW:   | : 52   |
| Event   | NQR  |   | Yr Season Qual. Best  | Date  | Pl. Pts.                           | Bonus <b>TO1</b>   |   | NQR   | Athlete  | Yr  |   | st Date   | Pl. Pts.                                   | Bonus   | TOTA   |
|   |  | me from CURRENT qualifying s  |   |   |                                    |  |   |   | me from CURRENT qualifyi   | _   |   |   |  |   |  |
| V   | 2  | Arnie GRUNERT   | JR <b>5.62m</b> 18-51/4   | 4/19/25   |                                    | 3.15 <b>31</b>   |   | 29  | Damian HACKETT   |   | 1:47.40   | 4/18/25   | 0.75                                       |   | 1.0  |
|   |  | WEST  | TERN ILLINOIS TFRI  | ream Tot  | al                                 | 31.1   | 1500m   | 8<br>10   | Damian HACKETT   |   | 3:36.78<br>3:37.13  | 3/29/25   |  | 1.02  |  |
|   |  | Eact Toyac A  | D_NA  |   |                                    | <b>–</b> 1   |   | 10  | Pierre ATTIOGBE  |   | CORNELL TER   | 3/29/25<br>RI Team Tot                                |  | 0.91  | 12.9<br>0.97   |
| 69  | 9  | East Texas A  | X IVI   |   | `                                  | <b>V</b> _   | 13  |   |  |   |   |   | •  |   |  |
|   |  | Southland   |   |   |                                    | LW: 56   | <sup>6</sup> 7  | 7   | ULM  |   |   |   | •  |   | 1  |
| vent  | NQR  | Athlete   | Yr Season Qual. Best  | Date  | Pl. Pts.                           | Bonus <b>TO1</b>   | TAL   | _   | Cum Dalt   |   |   |   |  |   |  |
| ored be   | ests co  | me from CURRENT qualifying s  | season  |   |                                    |  |   |   | Sun Belt   |   |   |   |  | LW:   | : 55   |
| 00m   | 3  | Ibrahim FUSEINI   | JR <b>20.09w</b> (3.0)  | 3/29/25   | 26                                 | 2.29 <b>28</b>   | 8.29 <i>Event</i>   | NQR   | Athlete  | Yr  | Season Qual. Be   | st Date   | Pl. Pts.                                   | Bonus   | TOTA   |
| 0m  | 22   | Enoch FOSUHENE  | SO <b>20.59</b> (0.1)   | 4/12/25   | 2                                  | 0.39 2   | 2.39 Scored   | bests co  | me from CURRENT qualifyi   | ng season                                 |   |   |  |   |  |
|   |  | Ronald Owens, Enoch   | 39.68   | 4/5/25  | 0.3                                | 0.04 0   | 0.34 ▶ LJ   | 17  | Algirdas STRELCIUNAS   | SR  | <b>7.74mw</b> 25-4¾ (3  | 3.3) 3/27/25  | 4.5  | 0.48  | 4.9  |
| x100  | 38   |   |   | ., -,   | 0.0                                | 0.0.   | V.34 F L3   |   |  |   |   |   |  |   |  |
| x100  | 38   | Fosuhene, Oguz Uyar, Ibrahim<br>Fuseini   | CT TEVAS AS M TED 1   |   |                                    |  | TJ  | 4   | Stafon ROACH   | SO :                                      | 16.20m 53-1¾ (2<br>ULM TFF  | 2.0) 3/29/25<br>RI Team Tot                           |  | 1.72<br><b>3</b> (                            |  |
|   |  | Fosuhene, Oguz Uyar, Ibrahim<br>Fuseini<br><i>EA</i> :  | ST TEXAS A&M TFRI T   |   |                                    | 31.0   | ▶ TJ  |   |  |   | ,   | , , ,   |  |   |  |
|   |  | Fosuhene, Oguz Uyar, Ibrahim<br>Fuseini   | ST TEXAS A&M TFRI T   |   |                                    | 31.0   | ▶ TJ  | 3   | Connecticu   |   | ,   | , , ,   |  | 30  | 0.70<br>1.1  |
| 7(  |  | Fosuhene, Oguz Uyar, Ibrahim Fuseini  EA:  Colorado   | ST TEXAS A&M TFRIT  |   |                                    | 31.0   | 24 <b>7</b>   | 3   | Connecticu<br>Big East   |   | ULM TF  | RI Team Tot   | tal  | 3()<br>LW:                                    | <b>11</b>  |
| 70  | )  | Fosuhene, Oguz Uyar, Ibrahim Fuseini  EA:  Colorado Big 12  |   | Feam Tot  | tal                                | 31.0<br>Z<br>LW: 46  | 24 <b>7</b> 6 Event   | 3   | Connecticu<br>Big East   | <b>t</b>                                  | ULM TFF   | RI Team Tot   |  | 3()<br>LW:                                    | <b>1</b> : 84  |
| <b>7</b> (  | NQR  | Fosulene, Oguz Uyar, Ibrahim Fuseini  EA:  Colorado Big 12  Athlete   | Yr   Season Qual. Best  |   | tal                                | 31.0   | 7 6 Event Scored  | NQR<br>bests co   | Connecticu Big East  Athlete me from CURRENT qualifyi  | Yr Yr ng season                           | ULM TFF  Season Qual. Be  | RI Team Tot   | Pl. Pts.                                   | LW:   | <b>1</b> :<br>84   |
| 7(  | NQR<br>ests co                                     | Fosulene, Oguz Uyar, Ibrahim Fuseini  EAS  Colorado  Big 12  Athlete  me from CURRENT qualifying s  | Yr Season Qual. Best<br>season  | Feam Tot  | Pl. Pts.                           | 31.0<br>2<br>LW: 46<br>Bonus Ton   | 24 7 6 Event Scored 110H  | NQR<br>bests co   | Connecticu Big East  Athlete me from CURRENT qualifyi Terrel WILLIAMS  | Yr yr ng season                           | Season Qual. Be   | st Date 3/22/25                                       | Pl. Pts.   0.15                            | LW: Bonus  0.07                               | 0.70<br>1:<br>: 84<br><i>тота</i>  |
| 7(<br>vent<br>ored be   | NQR  | Fosuhene, Oguz Uyar, Ibrahim Fuseini  EAS  Colorado  Big 12  Athlete  me from CURRENT qualifying s  Cole ROMIG  | Yr Season Qual. Best<br>season<br>JR 51.17  | Date 4/19/25  | Pl. Pts. 1                         | 31.0 2 LW: 46 Bonus   707  | 702  24  6  Event Scored 110H 5000m                                 | NQR<br>bests co   | Connecticu Big East  Athlete me from CURRENT qualifyi Terrel WILLIAMS Travis MARTIN  | yr Ng season SR SR                        | Season Qual. Be 13.73 (1.4) 13:34.36  | st   Date   3/22/25   3/29/25                         | Pl. Pts. 0.15 0.6                          | LW: Bonus  0.07 0.19                          | 0.70<br>1:<br>: 84<br><i>TOTA</i><br>0.2<br>0.7  |
| <b>7</b> (  went  pred be   | NQR<br>ests co                                     | Fosuhene, Oguz Uyar, Ibrahim Fuseini  EAS  Colorado Big 12  Athlete me from CURRENT qualifying s Cole ROMIG Isaiah GIVENS   | Yr Season Qual. Best<br>season<br>JR 51.17<br>JR 3:37.52  | Date 4/19/25 4/18/25                                  | Pl. Pts. 1                         | 31.0  LW: 46  Bonus TOT  0.01 0 0.78 9   | DO2  24  6  FIAL  Scored  110H  5000m  HJ                           | NOR<br>bests co<br>44<br>32<br>32                         | Connecticu Big East  Athlete me from CURRENT qualifyi Terrel WILLIAMS Travis MARTIN Enaji MUHAMMAD   | yr ng season SR SR FR                     | Season Qual. Be 13.73 (1.4) 13:34.36 2.14m 7-1/4  | St Date  3/22/25 3/29/25 4/4/25                       | Pl. Pts.  0.15  0.6  0.6                   | LW: Bonus  0.07 0.19 0.16                     | 0.70 1: 84 707A 0.2: 0.7: 0.7:   |
| vent ored be  | NQR<br>ests co<br>48<br>12                         | Fosuhene, Oguz Uyar, Ibrahim Fuseini  EAS  Colorado  Big 12  Athlete  me from CURRENT qualifying s  Cole ROMIG  | Yr Season Qual. Best<br>season<br>JR 51.17  | Date 4/19/25  | Pl. Pts. 1                         | 31.0  LW: 46  Bonus TOT  0.01 0 0.78 9 0.42 3  | 24 6 First Scored 110H 5000m HJ 1096                                | NOR<br>bests co<br>44<br>32<br>32<br>11                   | Connecticu Big East  Athlete me from CURRENT qualifyi Terrel WILLIAMS Travis MARTIN Enaji MUHAMMAD Marc MORRISON   | yr ng season SR SR FR                     | Season Qual. Be 13.73 (1.4) 13:34.36 2.14m 7-¼ 7.82m 25-8 (2.0  | St Date  3/22/25 3/29/25 4/4/25 4/19/25               | Pl. Pts. 0.15 0.6 0.6 10                   | LW: Bonus  0.07 0.19 0.16 0.92                | 0.70 1: 84 7074 0.2: 0.70 0.70 10.9:   |
| vent<br>ored be<br>00H<br>500m<br>teeple  | NQR<br>ests co<br>48<br>12<br>20                   | Fosuhene, Oguz Uyar, Ibrahim Fuseini  EAS  Colorado  Big 12  Athlete  me from CURRENT qualifying s  Cole ROMIG Isaiah GIVENS  Kole MATHISON                                   | Yr Season Qual. Best<br>season<br>JR 51.17<br>JR 3:37.52<br>SO 8:37.68  | Date 4/19/25 4/18/25 3/29/25 4/18/25                  | Pl. Pts. 1                         | 31.0<br>LW: 46<br>Bonus T07<br>0.01 0<br>0.78 9<br>0.42 3<br>0.21 0                                | 7 6 Feent Scored 110H 5000m HJ 3.42 0.96 TJ                         | NQR<br>bests co<br>44<br>32<br>32<br>11<br>49             | Connecticu Big East  Athlete me from CURRENT qualifyi Terrel WILLIAMS Travis MARTIN Enaji MUHAMMAD Marc MORRISON Kyle JOHNSON                              | yr<br>ng season<br>SR<br>SR<br>FR:<br>SR: | Season Qual. Be  13.73 (1.4)  13:34.36  2.14m 7-1/4  7.82m 25-8 (2.0  15.40m 50-6/4 (6.4)                           | St Date  3/22/25 3/29/25 4/4/25 4/19/25 6.6)  3/19/25 | Pl. Pts. 0.15 0.6 0.6 10 0.025             | LW:    Bonus                                  | 0.70 1: 84 707A 0.22 0.70 0.70 10.90   |
| 7 (went breed be coom because of coom coom coom coom coom coom coom c   | NQR<br>ests co<br>48<br>12<br>20<br>29             | Fosuhene, Oguz Uyar, Ibrahim Fuseini  EAS  Colorado  Big 12  Athlete me from CURRENT qualifying s Cole ROMIG Isaiah GIVENS Kole MATHISON Dean CASEY                           | Yr Season Qual. Best<br>Season<br>JR 51.17<br>JR 3:37.52<br>SO 8:37.68<br>SO 13:33.78                               | Date 4/19/25 4/18/25 3/29/25                          | Pl. Pts. 1 0.05 9 3 0.75           | 31.0<br>LW: 46<br>Bonus T07<br>0.01 0<br>0.78 9<br>0.42 3<br>0.21 0<br>0.05 0                      | DO2    TJ   TJ   TJ   TJ   TJ   TJ   TJ   T                         | NQR<br>bests co<br>44<br>32<br>32<br>11<br>49<br>35       | Connecticu Big East  Athlete me from CURRENT qualifyi Terrel WILLIAMS Travis MARTIN Enaji MUHAMMAD Marc MORRISON Kyle JOHNSON Connor HAYFORD               | yr<br>ng season<br>SR<br>SR<br>FR<br>SO   | Season Qual. Be  13.73 (1.4)  13:34.36  2.14m 7-¼  7.82m 25-8 (2.0  15.40m 50-6¼ (6  68.03m 223-3                   | St Date  3/22/25 3/29/25 4/4/25 4/19/25 4/4/25 4/4/25 | Pl. Pts. 0.15 0.6 0.6 10 0.025 0.45        | 0.07<br>0.19<br>0.16<br>0.92<br>0.00<br>0.00  | 0.70 1: 84 7074 0.2: 0.7: 0.7: 0.7: 0.0: 0.4:  |
| Tored be common titely common titely common titely common | NOR<br>ests co<br>48<br>12<br>20<br>29<br>37       | Fosuhene, Oguz Uyar, Ibrahim Fuseini  EAS  Colorado  Big 12  Athlete me from CURRENT qualifying s Cole ROMIG Isaiah GIVENS Kole MATHISON Dean CASEY James OVERBERG            | Yr Season Qual. Best<br>Season<br>JR 51.17<br>JR 3:37.52<br>SO 8:37.68<br>SO 13:33.78<br>JR 28:20.78                | Date 4/19/25 4/18/25 3/29/25 4/18/25 3/29/25          | Pl. Pts. 1 0.05 9 3 0.75 0.35      | 31.0<br>LW: 46<br>Bonus T07<br>0.01 0<br>0.78 9<br>0.42 3<br>0.21 0<br>0.05 0<br>0.04 0            | D24  6  Event Scored 110H 5000m HJ 0.06 9.78 HJ 0.096 0.40 0.19 JAV | NOR<br>bests co<br>44<br>32<br>32<br>11<br>49<br>35<br>38 | Connecticu Big East  Athlete me from CURRENT qualifyi Terrel WILLIAMS Travis MARTIN Enaji MUHAMMAD Marc MORRISON Kyle JOHNSON Connor HAYFORD Joshua MOONEY | yr ng season SR SR FR SR SO JR            | Season Qual. Be  13.73 (1.4)  13:34.36  2.14m 7-1/4  7.82m 25-8 (2.0  15.40m 50-61/4 (0  68.03m 223-3  68.01m 223-2 | St Date  3/22/25 3/29/25 4/4/25 4/19/25 4/12/25       | Pl. Pts. 0.15 0.6 0.6 10 0.025 0.45 0.3    | LW: Bonus  0.07 0.19 0.16 0.92 0.00 0.00 0.00 | 0.70 11 : 84   |
| Event   | NOR<br>ests co<br>48<br>12<br>20<br>29<br>37<br>44 | Fosuhene, Oguz Uyar, Ibrahim Fuseini  EAS  Colorado  Big 12  Athlete me from CURRENT qualifying s Cole ROMIG Isaiah GIVENS Kole MATHISON Dean CASEY James OVERBERG Dean CASEY | Yr Season Qual. Best<br>Season<br>JR 51.17<br>JR 3:37.52<br>SO 8:37.68<br>SO 13:33.78<br>JR 28:20.78<br>SO 28:21.32 | Date  4/19/25 4/18/25 3/29/25 4/18/25 3/29/25 3/29/25 | Pl. Pts. 1 0.05 9 3 0.75 0.35 0.15 | 31.0<br>LW: 46<br>Bonus T07<br>0.01 0<br>0.78 9<br>0.42 3<br>0.21 0<br>0.05 0<br>0.04 0<br>1.27 13 | 7 6 First Scored 0.06 9.78 3.42 0.96 0.040 0.019 0.19 0.10 0.10     | NQR<br>bests co<br>44<br>32<br>32<br>11<br>49<br>35       | Connecticu Big East  Athlete me from CURRENT qualifyi Terrel WILLIAMS Travis MARTIN Enaji MUHAMMAD Marc MORRISON Kyle JOHNSON Connor HAYFORD               | yr ng season SR SR FR SO JR SO SR         | Season Qual. Be  13.73 (1.4)  13:34.36  2.14m 7-¼  7.82m 25-8 (2.0  15.40m 50-6¼ (6  68.03m 223-3                   | St Date  3/22/25 3/29/25 4/4/25 4/19/25 4/4/25 4/4/25 | Pl. Pts. 0.15 0.6 0.6 10 0.025 0.45 0.3 14 | LW: Bonus  0.07 0.19 0.16 0.92 0.00 0.00 0.00 | 0.70<br>1]<br>: 84<br>**TOTAL<br>0.22<br>0.79<br>0.76<br>10.92<br>0.03<br>0.45<br>0.30 |



## **National TFRI Team Summary**



as of 4/22/25 12:01 AM ET

### MEN - 2025 Checkpoint #4, April 22

| 74          | 1        | Indiana  |      |          |             |         |          |       | 33    |
|-------------|----------|--|------|----------|-------------|---------|----------|-------|-------|
|             | <b>T</b> | Big Ten  |      |          |             |         |          | LW:   | 107   |
| Event       | NQR      | Athlete  | Yr   | Seasor   | Qual. Best  | Date    | Pl. Pts. | Bonus | TOTAL |
| Scored be   | ests co  | me from CURRENT qualifying s   | easo | n        |             |         |          |       |       |
| 100m        | 10       | Trelee BANKS   | SR   | 10.05w   | (2.6)       | 4/19/25 | 12       | 0.93  | 12.93 |
| 200m        | 11       | Trelee BANKS   | SR   | 20.47    | (1.1)       | 4/19/25 | 10       | 0.76  | 10.76 |
| ▶ 800m      | 65       | Martin SEGUROLA  | JR   | 1:48.22  |             | 4/12/25 | 0        | 0.03  | 0.03  |
| 4x100       | 30       | Novo Onovwerosuoke, Tamer<br>Saleh, Christian Woodson,<br>Trelee Banks |      | 39.58    |             | 4/19/25 | 0.7      | 0.15  | 0.85  |
| <b>▶</b> HT | 21       | Sean MOCKLER   | SR   | 67.09m   | 220-2       | 4/19/25 | 2.5      | 0.19  | 2.69  |
| DEC         | 41       | Garrett MESSER   | SO   | 7,127    |             | 4/19/25 | 0.225    | 0.00  | 0.23  |
|             |          |  |      | INDIA    | NA TFRI 1   | eam Tot | al       | 2     | 7.49  |
|             |          |  |      |          |             |         | ,        |       |       |
| 7!          | 5        | Wyoming  |      |          |             |         |          |       | 13    |
|             |          | <b>Mountain West</b>   |      |          |             |         |          | LW    | : 62  |
| Event       | NQR      | Athlete  | Yr   | Seasor   | Qual. Best  | Date    | Pl. Pts. | Bonus | TOTAL |
| Scored be   | ests co  | me from CURRENT qualifying s   | easo | n        |             |         |          |       |       |
| ▶ 400H      | 28       | Jaheim FERGUSON  | SR   | 50.75c   | (50.64A)    | 4/12/25 | 0.8      | 0.28  | 1.08  |
| Steeple     | 16       | Ryker HOLTZEN  | JR   | 8:35.70  |             | 4/5/25  | 5        | 0.55  | 5.55  |
| ▶ 5000m     | 56       | Jacob WHITE  | JR   | 13:37.77 | ,           | 4/5/25  | 0        | 0.05  | 0.05  |
| LJ          | 29       | Remar PITTER   | JR   | 7.68mA   | 25-2½ (0.0) | 4/12/25 | 0.75     | 0.23  | 0.98  |
| SP          | 38       | Cameron BURKETT  | JR   | 18.52m/  | 60-91/4     | 3/29/25 | 0.3      | 0.00  | 0.30  |
| ► HT        | 8        | Daniel REYNOLDS  | SR   | 72.21m   | 236-11      | 4/19/25 | 16       | 1.37  | 17.37 |
| ► HT        | 28       | Charles LAFORE   | FR   | 66.68mA  | 218-9       | 4/12/25 | 0.8      | 0.11  | 0.91  |
|             |          |  |      | NYOMI    | NG TFRI 1   | eam Tot | al       | 2     | 6.24  |
|             |          |  |      |          |             |         |          |       |       |
| 76          | 2        | <b>Portland</b>  |      |          |             |         | ,        |       | 11    |
| - 1         | •        | Independent  |      |          |             |         |          | LW    | : 65  |
| Event       | NQR      | Athlete  | Yr   | Seasor   | Qual. Best  | Date    | Pl. Pts. | Bonus | TOTAL |
| Scored be   | ests co  | me from CURRENT qualifying s   | easo | n        |             |         |          |       |       |
| 1500m       | 15       | Matt STRANGIO  |      | 3:37.93  |             | 4/18/25 | 6        | 0.64  | 6.64  |
| 1500m       | 38       | Mark MILNER  | JR   | 3:39.79  |             | 4/18/25 | 0.3      | 0.17  | 0.47  |
| 5000m       | 8        | Matt STRANGIO  |      | 13:24.14 |             | 4/5/25  | 16       | 0.95  | 16.95 |
| 10,000m     | 28       | Jonas GERTSEN  | SR   | 28:11.64 |             | 4/5/25  | 0.8      | 0.21  | 1.01  |
|             |          |  |      |          |             |         |          |       |       |

**PORTLAND TFRI Team Total** 

| Event                        | NOR                              | Athlete   | Yr                             | C  | o Qual. Best                       | Date                               | Pl. Pts.           | D =                                  | <b>TOT</b>             |
|------------------------------|----------------------------------|---|--------------------------------|--|------------------------------------|------------------------------------|--------------------|--------------------------------------|------------------------|
|                              |                                  | me from CURRENT qualifying  |                                |  | i Quai. Best                       | Date                               | Pl. Pls.           | Bonus                                | 101                    |
| 1500m                        | 16                               | Leo YOUNG   | •                              | 3:38.00  |                                    | 4/18/25                            | 5                  | 0.62                                 | 5                      |
| 1500m                        | 32                               | Zane BERGEN   | SO                             | 3:39.20  |                                    | 4/18/25                            | 0.6                | 0.27                                 | 0                      |
| ▶ 5000m                      | 23                               | Thomas BOYDEN   | SR                             | 13:30.75   | ;                                  | 4/18/25                            | 1.5                | 0.40                                 | 1                      |
| ▶ 5000m                      | 25                               | Leo YOUNG   | SO                             | 13:31.92   |                                    | 4/5/25                             | 0.95               | 0.30                                 | 1                      |
| ▶ 5000m                      | 46                               | James DARGAN  | FR                             | 13:36.74   | ļ                                  | 4/5/25                             | 0.1                | 0.09                                 | 0                      |
| 10,000m                      | 11                               | Lex YOUNG   | SO                             | 27:48.93   | }                                  | 4/5/25                             | 10                 | 0.88                                 | 10                     |
| 10,000m                      | 25                               | Thomas BOYDEN   | SR                             | 28:06.84   | ,                                  | 4/5/25                             | 0.95               | 0.30                                 | 1                      |
| 10,000m                      | 50                               | Cole SPROUT   | SR                             | 28:22.32   |                                    | 4/5/25                             | 0.01               | 0.02                                 | 0                      |
| PV                           | 34                               | Garrett BROWN   | SR                             | 5.30m  | 17-4½                              | 4/19/25                            | 0.5                | 0.00                                 | 0                      |
| TJ                           | 22                               | Xavier DRUMGOOLE  | FR                             | 15.65m   | 51-41/4 (0.8)                      | 4/19/25                            | 2                  | 0.34                                 | 2                      |
| 70                           | 2                                | Illinois  | S                              | TANFO  | RD TFRI T                          | eam Tot                            | al                 | 2.                                   | 4.8                    |
| 78                           | 3                                | Illinois  | S                              | TANFO  | RD TFRI T                          | eam Tot                            | al                 | 2                                    | 4.8                    |
| 78                           | 3                                | Illinois<br>Big Ten   | S                              | TANFO  | RD TFRI T                          | eam Tot                            | al                 | LW:                                  |                        |
| <b>7</b> 8                   | 3<br>NQR                         |   | S Yr                           |  | RD TFRI T                          | eam Tot                            | Pl. Pts.           | LW:                                  | : 81                   |
| Event                        | NQR                              | Big Ten   | Yr                             | Seasor   |                                    |                                    | 4                  | LW:                                  | : 81                   |
| Event<br>Scored be           | NQR                              | Big Ten  Athlete  | y <sub>r</sub><br>; seasoi     | Seasor   |                                    |                                    | 4                  | LW:                                  | : 81<br>70             |
| Event<br>Scored be           | NQR<br>ests co                   | Big Ten  Athlete me from CURRENT qualifying   | yr<br>; seasoi<br>so           | Seasor<br>1  |                                    | Date                               | Pl. Pts.           | LW:                                  | : 81<br><b>70</b> :    |
| Event Scored be 400m 800m    | NQR<br>ests coi                  | Athlete me from CURRENT qualifying Jackson GILBERT  | yr<br>; seasoi<br>SO<br>JR     | <u>Seasor</u><br>1<br>46.26                        |                                    | <u>Date</u><br>4/5/25              | <i>Pl. Pts.</i> 0  | LW:                                  | : 81<br>70:            |
| Event Scored be 400m 800m HJ | NQR<br>ests cor<br>56            | Athlete me from CURRENT qualifying Jackson GILBERT Tadeas PLACEK                                | yr<br>season<br>so<br>JR<br>SR | Seasor<br>1<br>46.26<br>1:48.13<br>2.20m           | o Qual. Best                       | Date<br>4/5/25<br><b>4/19/25</b>   | Pl. Pts. 0         | LW: Bonus  0.03 0.06                 | 0<br>0<br>0<br>21      |
| Event Scored be              | NOR<br>ests cor<br>56<br>60<br>6 | Athlete me from CURRENT qualifying Jackson GILBERT Tadeas PLACEK Kamyren GARRETT                | yr<br>season<br>so<br>JR<br>SR | Seasor<br>1<br>46.26<br>1:48.13<br>2.20m<br>15.70m | Oual. Best                         | Date 4/5/25 4/19/25 4/5/25 4/19/25 | Pl. Pts.  0 0 20 3 | LW:<br>Bonus  0.03  0.06  1.30  0.42 |                        |
| Event Scored be 400m 800m HJ | NOR<br>ests cor<br>56<br>60<br>6 | Athlete me from CURRENT qualifying Jackson GILBERT Tadeas PLACEK Kamyren GARRETT                | yr<br>season<br>so<br>JR<br>SR | Seasor<br>1<br>46.26<br>1:48.13<br>2.20m<br>15.70m | 7-2½<br>51-6¼ (-1.0)               | Date 4/5/25 4/19/25 4/5/25 4/19/25 | Pl. Pts.  0 0 20 3 | LW:<br>Bonus  0.03  0.06  1.30  0.42 | 0<br>0<br>0<br>21      |
| Event Scored be 400m 800m HJ | NQR<br>ests col<br>56<br>60<br>6 | Athlete me from CURRENT qualifying Jackson GILBERT Tadeas PLACEK Kamyren GARRETT Viktor MOROZOV | seasol<br>SO<br>JR<br>SR<br>JR | Seasor<br>1 46.26<br>1:48.13<br>2.20m<br>15.70m    | 7-2½<br>51-6¼ (-1.0)<br>DIS TFRI T | Date 4/5/25 4/19/25 4/5/25 4/19/25 | Pl. Pts.  0 0 20 3 | LW:<br>Bonus  0.03  0.06  1.30  0.42 | 0<br>0<br>0<br>21      |
| Event Scored be 400m 800m HJ | NQR<br>ests col<br>56<br>60<br>6 | Athlete me from CURRENT qualifying Jackson GILBERT Tadeas PLACEK Kamyren GARRETT                | seasol<br>SO<br>JR<br>SR<br>JR | Seasor<br>1 46.26<br>1:48.13<br>2.20m<br>15.70m    | 7-2½<br>51-6¼ (-1.0)<br>DIS TFRI T | Date 4/5/25 4/19/25 4/5/25 4/19/25 | Pl. Pts.  0 0 20 3 | LW:<br>Bonus  0.03  0.06  1.30  0.42 | 0<br>0<br>0<br>21<br>3 |

JR **2.12m** 6-11½

JR 66.93m 219-7

JR **7,697** 

SO **15.46m** 50-8¾ (0.0)

NORTH DAKOTA STATE TFRI Team Total

3/29/25

4/19/25

4/5/25

3/29/25

0.2 0.00

0.125

0.04

0.00

22 1.53 **23.53** 

0.20

0.13

24.15

Scored bests come from CURRENT qualifying season

Zach MCGLYNN

Adam DUGGER

Zach MCGLYNN

Sam ROLLER

HJ

**▶** TJ

**▶** JAV

DEC

25.16

42

40

45



## **National TFRI Team Summary**



as of 4/22/25 12:01 AM ET

### MEN - 2025 Checkpoint #4, April 22

LW: 175 Pl. Pts. Bonus TOTAL

20 1.72 21.72

0.05 0.00 **0.05** 

0.27

22.04

0.175 0.09

|                                    |  | Big West   |                           | ı  |   |  |   | LW:   |   |
|------------------------------------|--|--|---------------------------|--|---|--|---|---|---|
|                                    | NQR  | Athlete  | Yr                        | •  | Qual. Best                                    | Date   | Pl. Pts.  | Bonus   | TOTAL   |
|                                    |  | ne from CURRENT qualifying so  |                           |  |   |  |   |   |   |
| 100m                               | 32   | lan DOSSMAN  |                           | 10.16w   | (3.9)   | 3/29/25  | 0.6   | 0.25  | 0.85  |
| 110H                               | 12   | Joshua HORNSBY   |                           | 13.51  | (1.6)   | 4/19/25  | 9   | 0.82  | 9.82  |
| 200m                               | 18   | lan DOSSMAN  | SO                        | 20.56  | (0.9)   | 3/29/25  | 4   | 0.48  | 4.48  |
| Steeple                            | 49   | Talman YOUNG   | SR                        | 8:46.12  |   | 4/5/25   | 0.025   | 0.00  | 0.03  |
| 4x100                              | 14   | John Clifford, Carter Birade,<br>Dominic Gates, Ian Dossman  |                           | 39.22  |   | 4/19/25  | 7   | 0.71  | 7.71  |
| 4x400                              | 36   | Christopher Goode, Isaiah<br>Emerson, Rider Cooper, Maleik   |                           | 3:07.34  |   | 3/29/25  | 0.4   | 0.00  | 0.40  |
|                                    |  | Pabon  |                           |  |   |  |   |   |   |
| LJ                                 | 36   | Camren WILLIS  | SR                        | 7.62m  | 25-0 (2.0)                                    | 4/19/25  | 0.4   | 0.00  | 0.40  |
| LJ                                 | 49   | Camren WILLIS Rahsaan DOZIER  CAL STATE  High Point  | SR                        | 7.57m  | 24-10 (1.7)                                   | 3/7/25   | 0.025   | 0.00  | 0.40<br>0.03<br>3.72<br>21                        |
|                                    | 49   | Camren WILLIS Rahsaan DOZIER  CAL STATE  | SR                        | 7.57m  | 24-10 (1.7)                                   | 3/7/25   | 0.025   | 0.00  | 0.03<br>3.72<br>21                                |
| LJ                                 | 49   | Camren WILLIS Rahsaan DOZIER  CAL STATE  High Point  | SR                        | 7.57m<br>LLERT   | 24-10 (1.7)                                   | 3/7/25   | 0.025   | 0.00<br><b>2</b><br>LW:                                 | 0.03<br>3.72<br>21                                |
| 8.1<br>Event                       | 49<br>NQR                                    | Camren WILLIS Rahsaan DOZIER  CAL STATE  High Point Big South  | SR<br>E FU                | 7.57m  LLERT  Season                                     | 24-10 (1.7)<br>ON TFRI T                      | 3/7/25<br><b>Feam Tot</b>  | 0.025   | 0.00<br><b>2</b><br>LW:                                 | 0.03 3.72 21 : 60                                 |
| Event                              | 49<br>NQR                                    | Camren WILLIS Rahsaan DOZIER  CAL STATE  High Point Big South  Athlete   | SR<br>E FU                | 7.57m  LLERT  Season                                     | 24-10 (1.7)<br>ON TFRI T                      | 3/7/25<br><b>Feam Tot</b>  | 0.025   | 0.00<br><b>2</b><br>LW:                                 | 0.03 3.72 21 : 60                                 |
| Event Goored be 4x400              | 49  NQR ests cor                             | Camren WILLIS Rahsaan DOZIER  CAL STATE  High Point Big South  Athlete ne from CURRENT qualifying so Marquis Belle, Camerin Williams, Aidan Britt, Tim   | SR FU                     | 7.57m  LLERT   | 24-10 (1.7)<br>ON TFRI T                      | 3/7/25 Feam Tot  | 0.025   | 0.00 2 LW:  | 0.03 3.72 21 : 60 TOTAL                           |
| Event Scored be 4x400              | NQR<br>ests cor                              | Camren WILLIS Rahsaan DOZIER  CAL STATE  High Point Big South  Athlete me from CURRENT qualifying so Marquis Belle, Camerin Williams, Aidan Britt, Tim Brown   | SR FU                     | Season<br>n<br>3:06.96                                   | 24-10 (1.7) ON TFRI 1  Qual. Best             | 3/7/25 Feam Tot  Date 4/19/25  | 0.025<br><b>al</b> Pl. Pts.  0.9                | 0.00 2.  LW:  Bonus  0.00                               | 0.03 3.72 21 : 60 TOTAL 0.90                      |
| Event Scored be 4x400              | NQR ests cor 26                              | Camren WILLIS Rahsaan DOZIER  CAL STATE  High Point Big South  Athlete me from CURRENT qualifying so Marquis Belle, Camerin Williams, Aidan Britt, Tim Brown Alex CONSTANTINOU   | SR FU Yr Yr SO            | 7.57m  LLERT  Season  3:06.96  2.16m 2.15m               | 24-10 (1.7) ON TFRI 1  Qual. Best 7-1         | 3/7/25 Feam Tot  Date 4/19/25 4/5/25                                   | 0.025 (al                                       | 0.00 2 LW: Bonus 0.00 0.44                              | 0.03 3.72 21 : 60 TOTAL 0.90 3.94                 |
| Event Scored be 4x400              | NQR ests cor 26                              | Camren WILLIS Rahsaan DOZIER  CAL STATE  High Point Big South  Athlete  me from CURRENT qualifying so Marquis Belle, Camerin Williams, Aidan Britt, Tim Brown Alex CONSTANTINOU Shaun THOMAS                             | SR FU  Yr  Yr  SO  SO     | 7.57m  LLERT  Season  3:06.96  2.16m 2.15m               | 24-10 (1.7)  ON TFRI 1  Qual. Best  7-1 7-1/2 | 3/7/25  Feam Tot  Date  4/19/25  4/5/25 3/29/25                        | 0.025  (a)    Pl. Pts.    0.9  3.5              | 0.00 2 LW: Bonus 0.00 0.44 0.30                         | 0.03 3.72 21 : 60 TOTAL 0.90 3.94 1.30            |
| Event Goored be 4x400 HJ HJ LJ DEC | NOR<br>26<br>19<br>24<br>9                   | Camren WILLIS Rahsaan DOZIER  CAL STATE  High Point Big South  Athlete  me from CURRENT qualifying so Marquis Belle, Camerin Williams, Aidan Britt, Tim Brown Alex CONSTANTINOU Shaun THOMAS Justin SLUIJTER             | SR FU  Yr  JR  SO  SO  SR | 7.57m  Season  1 3:06.96  2.16m 2.15m 7.84mw             | 24-10 (1.7)  ON TFRI 1  Qual. Best  7-1 7-1/2 | 3/7/25  Feam Tot  Date  4/19/25  4/5/25 3/29/25 4/4/25                 | 0.025    Pl. Pts.   0.9  3.5 1 14               | 0.00 2 LW: Bonus 0.00 0.44 0.30 1.08                    | 0.03 3.72 21 : 60 TOTAL 0.90 3.94 1.30 15.08      |
| 81  Event Scored be                | NQR<br>ests con<br>26<br>19<br>24<br>9<br>28 | Camren WILLIS Rahsaan DOZIER  CAL STATE  High Point Big South  Athlete  ne from CURRENT qualifying so Marquis Belle, Camerin Williams, Aidan Britt, Tim Brown Alex CONSTANTINOU Shaun THOMAS Justin SLUIJTER Cole WILSON | SR FU  Yr  JR SO SO SR SR | 7.57m  Seasor  n 3:06.96  2.16m 2.15m 7.84mw 7,285 7,217 | 24-10 (1.7)  ON TFRI 1  Qual. Best  7-1 7-1/2 | 3/7/25  Feam Tot  Date  4/19/25  4/5/25 3/29/25 4/4/25 4/11/25 4/11/25 | 0.025 (al)    Pl. Pts.   0.9  3.5 1 14 0.8 0.45 | 0.00 2.  LW:  Bonus  0.00  0.44  0.30  1.08  0.00  0.00 | 0.03 3.72 21 : 60 TOTAL 0.90 3.94 1.30 15.08 0.80 |

Yr Season Qual. Best

SR **7.58m** 24-10½ (0.6)

YOUNGSTOWN STATE TFRI Team Total

(1.4)

26-0 (0.4)

SR 13.72

Date

4/19/25

4/19/25

Athlete

Scored bests come from CURRENT qualifying season

Tye HUNT

Luke LAUBACHER

Luke LAUBACHER

▶ 110H

▶ LJ

LJ

43

| 83          | 3      | Missouri<br>SEC  |       |                              |         | 4        | LW:   | : 87 |
|-------------|--------|--|-------|------------------------------|---------|----------|-------|------|
| Event       | NOR    | Athlete  | Yr    | Season Qual. Best            | Date    | Pl. Pts. | Bonus | TOTA |
|             |        | me from CURRENT qualifying s                                       |       |                              |         | 1        |       |      |
| ▶ 10,000m   | 30     | Drew ROGERS  | JR    | 28:14.27                     | 3/29/25 | 0.7      | 0.17  | 0.   |
| <b>▶</b> TJ | 17     | Sterling SCOTT   | SO    | <b>15.78mw</b> 51-91/4 (2.6) | 3/29/25 | 4.5      | 0.54  | 5.   |
| DISC        | 37     | Skylar COFFEY  | SR    | <b>57.03m</b> 187-1          | 3/22/25 | 0.35     | 0.00  | 0.   |
| <b>▶</b> нт | 15     | Sam INNES  | JR    | <b>68.75m</b> 225-7          | 3/29/25 | 6        | 0.53  | 6.   |
| JAV         | 13     | Callan SALDUTTO  | SR    | <b>72.52m</b> 237-11         | 4/19/25 | 8        | 0.70  | 8.   |
|             |        |  | ٨     | MISSOURI TFRI 1              | eam Tot | al       | 2     | 1.4  |
| 0-          | T      | UTSA<br>American   |       |                              |         | •        | LW:   | 151  |
| Event       | NQR    | Athlete  | Yr    | Season Qual. Best            | Date    | Pl. Pts. | Bonus | тот  |
| Scored be   | sts co | me from CURRENT qualifying s                                       | eason | 1                            |         |          |       |      |
| ▶ 110H      | 48     | Charlie STADDON  | FR    | <b>13.78</b> (1.8)           | 4/19/25 | 0.05     | 0.00  | 0.   |
| ▶ 400H      | 7      | Hugo MENIN   | SR    | 49.77                        | 4/19/25 | 18       | 1.31  | 19.  |
| 4x400       | 31     | Michael Roth, Martin<br>Kouyoumdjian, Hugo Menin,<br>Matthew Mills |       | 3:07.25                      | 3/29/25 | 0.65     | 0.00  | 0.   |
|             |        |  |       | UTSA TFRI 1                  | eam Tot | al       | 2     | 0.0  |
| 85          | -      | NC State   |       |                              |         |          |       | 8    |
| 05          | •      | ACC  |       |                              |         | •        | LW:   | 167  |
| Event       | NQR    | Athlete  | Yr    | Season Qual. Best            | Date    | Pl. Pts. | Bonus | тот  |
| Scored be   | sts co | me from CURRENT qualifying s                                       | eason | 1                            |         |          |       |      |
| ▶ 400m      | 52     | Elijah DAWES   | SO    | 46.21                        | 3/29/25 | 0        | 0.06  | 0.   |
|             |        |  |       |                              |         |          |       |      |
| Steeple     | 7      | Brett GARDNER  | JR    | 8:29.65                      | 4/19/25 | 18       | 1.28  | 19.  |

NC STATE TFRI Team Total

19.39



# **National TFRI Team Summary**



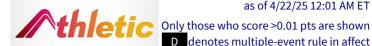
as of 4/22/25 12:01 AM ET

| 80      | 0       | Louisiana   |      |         |               |         |          | •     | •    |
|---------|---------|---|------|---------|---------------|---------|----------|-------|------|
|         |         | Sun Belt  |      |         |               |         |          | LW    | : 78 |
| Event   | NQR     | Athlete   | Yr   | Seasor  | Qual. Best    | Date    | Pl. Pts. | Bonus | TOTA |
| cored b | ests co | me from CURRENT qualifying s                                      | easo | n       |               |         |          |       |      |
| 400m    | 27      | Lawson JACOBS   | FR   | 45.91   |               | 4/12/25 | 0.85     | 0.30  | 1.1  |
| 800m    | 47      | Joseph PATTERSON  | SR   | 1:47.89 |               | 3/29/25 | 0.075    | 0.13  | 0.2  |
| 4x100   | 23      | Chris Gravois, Mark Daley,<br>Caemon Scott, Lawson Jacobs         |      | 39.46   |               | 3/22/25 | 1.5      | 0.29  | 1.7  |
| 4x400   | 30      | Jonathan Gammara, Caemon<br>Scott, Camren Hardy, Lawson<br>Jacobs |      | 3:07.24 |               | 4/12/25 | 0.7      | 0.00  | 0.7  |
| TJ      | 9       | Jeremy NELSON   | JR   | 16.01mv | v 52-6½ (2.4) | 3/29/25 | 14       | 1.13  | 15.1 |
|         |         |   | L    | OUISIA  | NA TFRI T     | eam Tot | tal      | 1     | 8.98 |
|         |         |   |      |         |               |         | ,        |       |      |
| 8       | 7       | Liberty   |      |         |               |         |          |       |      |
|         |         | Conference USA  |      |         |               |         |          | LW    | : 79 |
| Event   | NQR     | Athlete   | Yr   |         | Qual. Best    | Date    | Pl. Pts. | Bonus | TOTA |
| cored b | ests co | me from CURRENT qualifying s                                      | easo | n       |               |         |          |       |      |
| 100m    | 10      | Omari LEWIS   | SR   | 10.05w  | (2.2)         | 4/5/25  | 12       | 0.93  | 12.9 |
| 200m    | 58      | Omari LEWIS   | SR   | 20.76w  | (2.3)         | 4/19/25 | 0        | 0.06  | 0.0  |
| 4x100   | 21      | Eddy Vu, Troy McKnight, Revell<br>Webster, Omari Lewis            |      | 39.42   |               | 3/29/25 | 2.5      | 0.33  | 2.8  |
| TJ      | 46      | Joshua SMITH  | JR   | 15.44m  | 50-8 (1.4)    | 4/5/25  | 0.1      | 0.01  | 0.1  |
| DISC    | 32      | Christian HICKS   | JR   | 57.39m  | 188-4         | 4/5/25  | 0.6      | 0.00  | 0.6  |
| HT      | 23      | Kellen KIMES  | SO   | 66.87m  | 219-5         | 4/17/25 | 1.5      | 0.14  | 1.6  |
|         |         |   |      | LIBER   | TY TFRI T     | eam Tot | tal      | 1     | 8.18 |
|         |         |   |      |         |               |         | 1        |       |      |
| 88      | R       | <b>Eastern Kent</b>   | uc   | Ky      |               |         |          | •     | 2    |
|         |         | ASUN  |      |         |               |         |          | LW    | : 68 |
| Event   | NQR     | Athlete   | Yr   | Seasor  | Qual. Best    | Date    | Pl. Pts. | Bonus | TOTA |
| cored b | ests co | me from CURRENT qualifying s                                      | easo | n       |               |         |          |       |      |
| 800m    | 66      | Aniol BORRAS  | JR   | 1:48.23 |               | 3/29/25 | 0        | 0.03  | 0.0  |
| 1500m   | 57      | Aniol BORRAS  | JR   | 3:40.60 |               | 4/18/25 | 0        | 0.04  | 0.0  |
|         |         | Kristian IMROTH   | CD   | 8:30.66 |               | 4/19/25 | 16       | 1.16  | 17.1 |
| Steeple | 8       | KIISUAII IMKOTII  | 3K   | 0.30.00 |               | .,,     |          | 1.10  |      |

| 89         | 7       | Campbell CAA   |           |         |               |         |          | LW    | : 8 |
|------------|---------|--|-----------|---------|---------------|---------|----------|-------|-----|
| Event      | NQR     | Athlete  | Yr        | Season  | Qual. Best    | Date    | Pl. Pts. | Bonus | TO  |
| Scored b   | ests co | me from CURRENT qualifyii  | ng seaso  | 1       |               |         |          |       |     |
| ▶ 200m     | 8       | Mekhi DUPREE   | FR        | 20.43   | (0.6)         | 4/5/25  | 16       | 0.89  | 1   |
|            |         |  | С         | AMPBE   | LL TFRI T     | eam Tot | al       | 1     | 6.  |
| 9          | 0       | <b>North Carol</b>   | lina      |         |               |         | •        |       |     |
|            |         | ACC  |           |         |               |         |          | LW    | : 5 |
| Event      | NQR     | Athlete  | Yr        |         | Qual. Best    | Date    | Pl. Pts. | Bonus | то  |
| Scored b   | ests co | me from CURRENT qualifyiı  | ng seasoi | 1       |               |         |          |       |     |
| ▶ 4x400    | 39      | Trevor Paschall, Donovan<br>Calhoun, Nick Steed, Killian<br>Fahy |           | 3:07.47 |               | 4/12/25 | 0.275    | 0.00  |     |
| ▶ SP       | 15      | Thomas KITCHELL  | SR        | 19.39m  | 63-71/2       | 4/12/25 | 6        | 0.80  |     |
| DISC       | 33      | Thomas KITCHELL  | SR        | 57.32m  | 188-1         | 3/29/25 | 0.55     | 0.00  |     |
| <b>DEC</b> | 14      | Max STAKUN-PICKERING   | JR        | 7,572   |               | 3/29/25 | 7        | 0.79  |     |
| <b>DEC</b> | 24      | Sam CORLEY   | SR        | 7,390   |               | 3/29/25 | 1        | 0.23  |     |
|            |         | N  | ORTH (    | AROLI   | NA TFRI T     | eam Tot | al       | 1     | 6.  |
| •          | 4       | Bethune-Co   | okr       | nan     |               |         | •        |       | •   |
| 9          | L       |  |           | IIGII   |               |         |          | •     | 1   |
|            |         | SWAC   |           |         |               |         |          | LW    | : 7 |
| Event      | NQR     | Athlete  | Yr        | Season  | Qual. Best    | Date    | Pl. Pts. | Bonus | TO  |
| Scored b   | ests co | me from CURRENT qualifyii  | ng seaso  | 1       |               |         |          |       |     |
| N          | 9       | Shanard WALKER   | JR        | 20.44w  | (3.2)         | 4/12/25 | 14       | 0.86  | 1   |
| 200m       |         |  |           | 7.70m   | 25-31/4 (1.2) | 3/29/25 | 1        | 0.31  |     |



## **National TFRI Team Summary**



as of 4/22/25 12:01 AM ET

denotes multiple-event rule in affect

### MEN - 2025 Checkpoint #4, April 22

**12** 

| 9     | 2   | <b>Grand Canyor</b> | 1  |                  |      | ,      |       | 1    |
|-------|-----|---------------------|----|------------------|------|--------|-------|------|
|       |     | WAC                 |    |                  |      |        | LW    | : 80 |
| Event | NOP | Athlete             | Vr | Season Oual Bost | Date | DI Dtc | Ronus | TOTA |

| ▶ 110H <b>2</b>        |    | from CURRENT qualifying se   | asoı | n       |       |         |       |      |      |
|------------------------|----|--|------|---------|-------|---------|-------|------|------|
|                        | 21 |  |      |         |       |         |       |      |      |
|                        |    | Prosper EKPORERE   | SO   | 13.61w  | (3.4) | 4/4/25  | 2.5   | 0.36 | 2.86 |
| 110H 3                 | 37 | Francisco MARQUES  | FR   | 13.69w  | (3.4) | 4/4/25  | 0.35  | 0.16 | 0.51 |
| ▶ 200m <b>4</b>        | 48 | Miguel ROSARIO   | JR   | 20.73w  | (2.2) | 4/4/25  | 0.05  | 0.10 | 0.15 |
| ▶ 400H <b>2</b>        | 25 | Daviciea MCCARTNEY   | SR   | 50.69   |       | 3/22/25 | 0.95  | 0.32 | 1.27 |
| ▶ 400H <b>3</b>        | 36 | Cameron WILMINGTON   | SR   | 50.91   |       | 4/4/25  | 0.4   | 0.18 | 0.58 |
| <b>4</b> x100 <b>4</b> | 45 | Joseph Harding, Miguel<br>Rosario, Jacob Holguin, Conner<br>Kittleson      |      | 39.76   |       | 3/22/25 | 0.125 | 0.00 | 0.13 |
| 4x400 <b>1</b>         | 14 | Daviciea McCartney, Cameron<br>Wilmington, Ben Stratman,<br>Joshua Gittens |      | 3:04.38 |       | 4/19/25 | 7     | 0.80 | 7.80 |
| DEC 2                  | 22 | Casey TOW  | JR   | 7,451   |       | 4/11/25 | 2     | 0.42 | 2.42 |

| GRAND CANYON TFRI Team Total | 15.7 |
|------------------------------|------|
|                              |      |

**Kent State** 93 Mid-American

LW: 83

| Event       | NQR      | Athlete  | Yr   | Seasor | Qual. Best | Date     | Pl. Pts. | Bonus | TOTAL |
|-------------|----------|--|------|--------|------------|----------|----------|-------|-------|
| Scored b    | ests com | e from CURRENT qualifying s                                  | easo | n      |            |          |          |       |       |
| ▶ 100m      | 43       | Jaheim JONES   | SR   | 10.22w | (3.9)      | 3/29/25  | 0.175    | 0.04  | 0.22  |
| ▶ 200m      | 44       | Jaheim JONES   | SR   | 20.72w | (3.0)      | 3/29/25  | 0.15     | 0.12  | 0.27  |
| 4x100       | 47       | Sean Callahan Jr, Ryan Gruss,<br>Dejon Manning, Jaheim Jones |      | 39.83  |            | 4/12/25  | 0.075    | 0.00  | 0.08  |
| <b>L</b> J  | 32       | Ayden BATH   | JR   | 7.64m  | 25-¾ (0.2) | 4/10/25  | 0.6      | 0.07  | 0.67  |
| <b>▶</b> TJ | 11       | Alexandre MALANDA  | SR   | 15.95m | 52-4 (1.8) | 3/26/25  | 10       | 0.95  | 10.95 |
| <b>DEC</b>  | 20       | Ayden BATH   | JR   | 7,466  |            | 4/12/25  | 3        | 0.46  | 3.46  |
|             |          |  | KE   | NT STA | TF TFRI 1  | eam Tota | al       | 1     | 5 64  |

#### **South Dakota State** 94

**Summit League** 

LW: 143

| Event     | NQR     | Athlete                      | Yr  | Season   | Qual. Best | Date     | Pl. Pts. | Bonus | TOTAL |
|-----------|---------|------------------------------|-----|----------|------------|----------|----------|-------|-------|
| Scored be | sts com | e from CURRENT qualifying se | aso | n        |            |          |          |       |       |
| ▶ 110H    | 50      | Pierre LEAR                  | SR  | 13.80    | (0.1)      | 4/19/25  | 0.01     | 0.00  | 0.01  |
| ▶ Steeple | 10      | Cody LARSON                  | JR  | 8:30.96  |            | 4/18/25  | 12       | 1.12  | 13.12 |
| ▶ 5000m   | 34      | Cody LARSON                  | JR  | 13:34.46 |            | 4/5/25   | 0.5      | 0.19  | 0.69  |
| DISC      | 38      | Caiden FREDRICK              | SO  | 57.00m   | 187-0      | 4/12/25  | 0.3      | 0.00  | 0.30  |
| DISC      | 43      | Ethan FISCHER                | JR  | 56.78m   | 186-4      | 4/12/25  | 0.175    | 0.00  | 0.18  |
|           |         | SOUTH DA                     | 4KO | TA STA   | TE TFRI 1  | eam Tota | al       | 1     | 4.29  |

# Michigan

32

**Big Ten** 

LW: 63

Athlete Yr Season Qual. Best Pl. Pts. Bonus TOTAL Scored bests come from CURRENT qualifying season ▶ 800m Camden LAW SO 1:46.89 4/12/25 4 0.58 ▶ 800m Trent MCFARLAND SO 1:47.50 4/12/25 0.26 0.81 ▶ 800m 52 **Brendan HERGER** FR 1:47.96 4/12/25 0.11 0 0.11 ▶ 1500m 20 Trent MCFARLAND SO 3:38.45 4/18/25 0.47 3.47 ▶ 1500m 4/18/25 25 Brendan HERGER FR 3:38.72 0.95 0.39 1.34 Caleb JAREMA JR 8:41.61 3/29/25 ▶ Steeple 0.5 0.19 0.69 **▶** TJ 29 Tianhao WEI JR 15.54mw 51-0 (2.6) 4/11/25 0.75 0.17 0.92 **▶** SP Josh HUISMAN 45 FR 18.39m 60-4 4/12/25 0.125 0.00 0.13 **DISC** 29 Zane FORIST JR 57.73m 189-5 4/4/25 0.75 0.00 0.75 ▶ HT 27 Eli WINTER SR 66.75m 219-0 4/19/25 0.85 0.12 0.97

MICHIGAN TFRI Team Total

13.76

96

95

### **UMass Lowell**

**America East** 

LW: 101

Athlete Season Qual. Best Pl. Pts. Bonus TOTAL Date Scored bests come from CURRENT qualifying season 4/19/25 **▶** JAV James KOTOWSKI SR 74.09m 243-1 12 1.05 13.05

**UMASS LOWELL TFRI Team Total** 

13.05



# **National TFRI Team Summary**



as of 4/22/25 12:01 AM ET

### MEN — 2025 Checkpoint #4, April 22

| 97        |          | Courtleloud  |            |         |              |         |          |       |            |
|-----------|----------|--|------------|---------|--------------|---------|----------|-------|------------|
|           |          | Southland  |            |         |              |         |          | LW:   | 104        |
|           | NQR      |  | Yr         |         | Qual. Best   | Date    | Pl. Pts. | Bonus | TOTAL      |
| Scored be | ests co  | me from CURRENT qualifying   | g seasoi   | n       |              |         |          |       |            |
| 800m      | 21       | Edouard LECRIVAIN  | SR         | 1:47.03 |              | 4/18/25 | 2.5      | 0.49  | 2.99       |
| TJ        | 12       | Dadrian CALHOUN  |            |         | 52-1¼ (3.2)  | 4/11/25 | 9        | 0.73  | 9.73       |
| TJ        | 41       | Joshua GILLIS-HARRY  | SO         | 15.45m  | 50-8¼ (-0.1) | 4/11/25 | 0.225    | 0.02  | 0.25       |
|           |          | HOUS   | TON C      | HRISTI  | AN TFRI T    | eam Tot | al       | 1     | 2.97       |
| 98        | 2        | Memphis  |            |         |              |         |          |       | 31         |
| 90        | <b>)</b> | American   |            |         |              |         |          | LW:   | 129        |
| Event     | NQR      | Athlete  | Yr         | Season  | Qual. Best   | Date    | Pl. Pts. | Bonus | TOTAL      |
| Scored be | ests co  | me from CURRENT qualifying   | g seasoi   | n       |              |         |          |       |            |
| 400H      | 32       | Prior OCHONOGOR  | JR         | 50.82   |              | 4/19/25 | 0.6      | 0.24  | 0.84       |
| 4x400     | 45       | Prior Ochonogor, Jacari<br>Simpson, Kouto Anyika,<br>Courtland Noble |            | 3:07.92 |              | 3/29/25 | 0.125    | 0.00  | 0.13       |
| SP        | 33       | Sascha SCHMIDT   | JR         | 18.67m  | 61-3         | 3/29/25 | 0.55     | 0.05  | 0.60       |
| DISC      | 47       | Jamal MITCHELL   | JR         | 56.39m  | 185-0        | 4/19/25 | 0.075    | 0.00  | 0.08       |
| JAV       | 12       | Gabriel KOLETSI  | JR         | 73.09m  | 239-10       | 4/19/25 | 9        | 0.83  | 9.83       |
|           |          |  |            | МЕМРН   | IIS TFRI T   | eam Tot | al       | 1     | 1.47       |
|           |          | Middle Tenn  | 066        |         |              |         | •        |       | 25         |
| 99        | •        | middle Feiiii  | <b>G22</b> | 66      |              |         |          | •     | <b>Z</b> 3 |
|           |          | Conference USA   |            |         |              |         |          | LW:   | 74         |
| Event     | NQR      | Athlete  | Yr         |         | Qual. Best   | Date    | Pl. Pts. | Bonus | TOTAL      |
|           |          | me from CURRENT qualifying   |            |         |              |         |          |       |            |
| 100m      | 41       | John SHERMAN   |            | 10.21   | (1.2)        | 4/12/25 | 0.225    | 0.08  | 0.30       |
| 200m      | 12       | John SHERMAN   |            | 20.50   | (0.5)        | 4/12/25 | 9        | 0.67  | 9.67       |
| Steeple   | 24       | Allan KIPLAGAT   | SO         | 8:39.52 |              | 3/29/25 | 1        | 0.31  | 1.31       |


| 10                         | 0                                | Wichita Stat  | e                             |   |                                  |                             | 4                         |                         |
|----------------------------|----------------------------------|---|-------------------------------|---|----------------------------------|-----------------------------|---------------------------|-------------------------|
|                            |                                  | American  |                               |   |                                  |                             |                           | LW:                     |
|                            | NQR                              |   | Yr                            |   | n Qual. Best                     | Date                        | Pl. Pts.                  | Bonus                   |
|                            |                                  | me from CURRENT qualifyin   | •                             |   | 4                                |                             |                           |                         |
| 100m                       | 49                               | Jaleel MONTGOMERY   |                               | 10.23w                                    | (3.0)                            | 4/12/25                     | 0.025                     | 0.01                    |
| ▶ 110H<br>▶ 400H           | 46                               | Josh PARRISH  |                               | 13.76<br>50.84                            | (1.6)                            | 3/28/25                     | 0.1                       | 0.00                    |
| ▶ 400H<br>▶ 800m           | 34<br>13                         | Jason PARRISH  Yared KIDANE   |                               | 1:46.73                                   |                                  | 4/19/25                     | 0.5                       | 0.23                    |
| ▶ LJ                       | 28                               | Josh PARRISH  |                               | 7.69m                                     | 25-2¾ (1.5)                      | <b>4/18/25</b><br>4/11/25   | 0.8                       | 0.68                    |
| DEC                        | 36                               | Rikard THROGEN-HEDIN  |                               | 7,191                                     | 23-274 (1.3)                     | 4/11/25                     | 0.8                       | 0.00                    |
| DEC                        | 49                               | Hudson BAILEY   |                               | 7,041                                     |                                  | 4/11/25                     | 0.025                     | 0.00                    |
| , 520                      |                                  | 1100011 5/11221   |                               | _   | ATE TFRI 1                       |                             |                           | 1                       |
|                            |                                  |   |                               |   |                                  |                             |                           |                         |
| 40                         | 4                                | <b>Indiana Stat</b>   | 4                             |   |                                  |                             | •                         |                         |
| 10                         | )上                               |   | LE                            |   |                                  |                             |                           | •                       |
|                            |                                  | Missouri Valley   |                               |   |                                  |                             |                           | LW                      |
| Event                      | NQR                              | Athlete   | Yr                            | Seasoi                                    | n Qual. Best                     | Date                        | Pl. Pts.                  | Bonus                   |
| Scored b                   | ests co                          | me from CURRENT qualifying  | g seaso                       | า   |                                  |                             |                           |                         |
| ▶ 100m                     | 43                               | Casey HOOD, JR  | so                            | 10.22                                     | (1.8)                            | 4/5/25                      | 0.175                     | 0.04                    |
| ₽V                         | 12                               | William STAGGS  | SR                            | 5.48m                                     | 17-11¾                           | 4/19/25                     | 9                         | 0.99                    |
|                            | 41                               | Wyatt PUFF  |                               | 18.47m                                    | 60-71/4                          |                             |                           |                         |
| SP                         | 41                               | Tryace of t   | SR                            | 18.47111                                  | 60-7%                            | 4/19/25                     | 0.225                     | 0.00                    |
| ▶ SP                       | 41                               | Nyacci or .   |                               |   | TETFRIT                          |                             |                           | 0.00<br><u>1</u>        |
| ▶ SP                       | 41                               |   | INDIA                         |   |                                  |                             |                           |                         |
|                            |                                  |   | INDIA                         |   |                                  |                             |                           |                         |
| <b>1</b> 0                 |                                  | Gardner-We  | INDIA                         |   |                                  |                             |                           | 1                       |
| 10                         | 2                                | Gardner-We  | bb                            | NA STA                                    | ATE TFRI 1                       | eam Tot                     | al                        | LW                      |
| 10                         | <b>12</b>                        | Gardner-We<br>Big South   | india<br>bb                   | NA STA                                    |                                  |                             |                           | LW                      |
| <b>10</b> Event Scored be  | NQR<br>ests co                   | Gardner-We Big South  Athlete me from CURRENT qualifying  | INDIA<br>bb                   | Season                                    | TE TFRI 1                        | Date                        | Pl. Pts.                  | LW Bonus                |
| Event Scored be            | NQR<br>ests co                   | Gardner-We Big South  Athlete me from CURRENT qualifying Quentin PETERSON                                   | INDIA  Pbb  Yr g season  JR   | Season<br>1<br>18.46m                     | n Qual. Best                     | Date 4/5/25                 | Pl. Pts.   0.2            | LW  Bonus  0.00         |
| Event Scored be            | NQR ests co 42 12                | Gardner-We Big South  Athlete me from CURRENT qualifying Quentin PETERSON Quentin PETERSON                  | INDIA  bb  yr g seasou  JR JR | Season<br>1<br>18.46m<br>60.30m           | n Qual. Best<br>60-6¾<br>197-10  | Date 4/5/25 4/12/25         | Pl. Pts.   0.2   9        | LW Bonus 0.00 0.49      |
| Event Scored be            | NQR<br>ests co                   | Gardner-We Big South  Athlete me from CURRENT qualifying Quentin PETERSON Quentin PETERSON Calvin FERNANDEZ | INDIA  Yr g season  JR  SR    | Season<br>1<br>18.46m<br>60.30m<br>68.48m | n Qual. Best  60-6¾ 197-10 224-8 | Date 4/5/25 4/12/25 3/22/25 | Pl. Pts.   0.2   9   0.55 | LW Bonus 0.00 0.49 0.00 |
| Event Scored be            | NQR ests co 42 12                | Gardner-We Big South  Athlete me from CURRENT qualifying Quentin PETERSON Quentin PETERSON Calvin FERNANDEZ | INDIA  Yr g season  JR  SR    | Season<br>1<br>18.46m<br>60.30m<br>68.48m | n Qual. Best<br>60-6¾<br>197-10  | Date 4/5/25 4/12/25 3/22/25 | Pl. Pts.   0.2   9   0.55 | LW Bonus 0.00 0.49      |
| Event Scored b SP DISC JAV | NQR<br>ests co<br>42<br>12<br>33 | Gardner-We Big South  Athlete me from CURRENT qualifying Quentin PETERSON Quentin PETERSON Calvin FERNANDEZ | INDIA  Yr g season  JR  SR    | Season<br>1<br>18.46m<br>60.30m<br>68.48m | n Qual. Best  60-6¾ 197-10 224-8 | Date 4/5/25 4/12/25 3/22/25 | Pl. Pts.   0.2   9   0.55 | LW Bonus 0.00 0.49 0.00 |
| Event Scored b SP DISC JAV | NQR<br>ests co<br>42<br>12<br>33 | Gardner-We Big South  Athlete me from CURRENT qualifying Quentin PETERSON Quentin PETERSON Calvin FERNANDEZ | INDIA  Yr g season  JR  SR    | Season<br>1<br>18.46m<br>60.30m<br>68.48m | n Qual. Best  60-6¾ 197-10 224-8 | Date 4/5/25 4/12/25 3/22/25 | Pl. Pts.   0.2   9   0.55 | LW Bonus 0.00 0.49 0.00 |
| Event Scored b SP DISC JAV | NQR<br>ests co<br>42<br>12<br>33 | Gardner-We Big South  Athlete me from CURRENT qualifying Quentin PETERSON Quentin PETERSON Calvin FERNANDEZ | INDIA  Yr g season  JR  SR    | Season<br>1<br>18.46m<br>60.30m<br>68.48m | n Qual. Best  60-6¾ 197-10 224-8 | Date 4/5/25 4/12/25 3/22/25 | Pl. Pts.   0.2   9   0.55 | LW Bonus 0.00 0.49 0.00 |

YALE TFRI Team Total

9.78



## **National TFRI Team Summary**



as of 4/22/25 12:01 AM ET

7.81

7.81

7 0.81

denotes multiple-event rule in affect

### MEN - 2025 Checkpoint #4, April 22

| 10           | 04       | Stephen F. A                          | lustin                        |          |                  | 23    | 10                | 8(       | Northeaster   | n                      |         |            |                 |
|--------------|----------|---------------------------------------|-------------------------------|----------|------------------|-------|-------------------|----------|---|------------------------|---------|------------|-----------------|
|              |          | Southland                             |                               |          | LW:              | 127   |                   |          | CAA   |                        |         |            | LW: 1           |
| Event        |          |                                       | Yr Season Qual. Best          | Date     | Pl. Pts. Bonus   | TOTAL | Event             | NQR      |   | Yr Season Qual. Best   | Date    | Pl. Pts. B | onus <b>T</b> ( |
|              |          | me from CURRENT qualifying            | •                             |          |                  |       |                   |          | me from CURRENT qualifying  |                        |         |            |                 |
| 1<br>00H     | 18       | Jarvis ANDERSON                       | SO 50.42                      | 4/19/25  | 4 0.50           |       | 110H              | 15       | Ethan EXILHOMME   | SR 13.54 (2.0)         | 4/12/25 |            | 0.67            |
|              | 18       | Bryson WILLIAMS                       | JR 15.75m 51-8¼ (1.7)         | 4/10/25  | 4 0.50           |       | 200m              | 54       | Brunner WILLIAMS  | SO <b>20.75</b> (0.4)  | 4/12/25 |            | 0.07            |
| J            | 41       | Jarvis ANDERSON                       | SO <b>15.45m</b> 50-8¼ (1.5)  | 3/27/25  | 0.225 0.02       |       | ▶ 400H<br>▶ 4×100 | 38<br>29 | Cameron RODGERS   | SR 50.98<br>39.57      | 4/5/25  |            | 0.14            |
|              |          |                                       | PHEN F. AUSTIN TFRI 1         | ream To  | tal              | 9.25  | <b>4</b> X100     | 29       | Taeshawn Berry, Tristen<br>Howard, Michael Stroup, Ethan<br>Exilhomme |                        | 4/19/25 | 0.75       | 0.17            |
| 1 (          | 05       | UTEP                                  |                               |          |                  | 3     |                   |          | N   | ORTHEASTERN TFRI       | Team To | tal        | 8.              |
| Τ,           | U J      | Conference USA                        |                               |          | 1 \\/.           | 102   |                   |          |   |                        |         |            |                 |
|              |          |                                       |                               | I        |                  |       | 4.                |          | <b>South Dakot</b>  | 2                      |         |            |                 |
| vent         |          | Athlete<br>me from CURRENT qualifying | Yr Season Qual. Best          | Date     | Pl. Pts. Bonus   | TOTAL | 10                | 19       |   | a                      |         |            |                 |
| J<br>J       | 13       | Jakub BELIK                           | SR <b>2.18mA</b> 7-134        | 4/11/25  | 8 0.75           | 0.75  |                   |          | Summit League   |                        |         |            | LW: 1           |
| IJ           | 13       | JAKUD BELIK                           |                               | 4/11/25  |                  |       | Event             | NQR      | Athlete   | Yr Season Qual. Best   | Date    | Pl. Pts. B | onus <b>T</b>   |
|              |          |                                       | UTEP TFRI 1                   | eam 10   | tal              | 8.75  | Scored I          | ests co  | me from CURRENT qualifying  | season                 |         |            |                 |
|              |          |                                       |                               |          | <b>A</b>         |       | HJ                | 24       | Joe LYNCH   | SR <b>2.15m</b> 7-½    | 4/12/25 | 1          | 0.30            |
| 1 (          | 06       | <b>Kansas State</b>                   | e                             |          |                  | 13    | <b>▶</b> HJ       | 42       | Landon OLSON  | JR <b>2.12m</b> 6-11½  | 4/12/25 | 0.2        | 0.00            |
| T            |          | Big 12                                |                               |          | 1 \//•           | 119   | ▶ PV              | 17       | Tre YOUNG   | SR <b>5.41m</b> 17-9   | 4/19/25 | 4.5        | 0.47            |
|              |          | 0                                     |                               | _        |                  |       | ▶ PV              | 27       | Spencer BULEY   | SR <b>5.35m</b> 17-6½  | 4/12/25 |            | 0.13            |
| vent         |          | Athlete<br>me from CURRENT qualifying | Yr Season Qual. Best          | Date     | Pl. Pts. Bonus   | TOTAL | PV                | 34       | Wyatt STEWART   | SO <b>5.30m</b> 17-4½  | 4/5/25  | 0.5        |                 |
| oreu i<br>'J | 34       | Selva PRABHU                          | FR <b>15.51m</b> 50-10¾ (0.1) | 4/10/25  | 0.5 0.12         | 0.62  |                   |          | S   | OUTH DAKOTA TFRI       | Team To | tal        | 7.              |
| J<br>IT      | 18       | Gary MOORE JR.                        | JR <b>67.58m</b> 221-9        | 4/19/25  | 4 0.29           |       |                   |          |   |                        |         |            |                 |
| IAV          | 19       | Riley MARX                            | SO 70.83m 232-5               | 4/12/25  | 3.5 0.33         |       | 11                | Λ        | UC Irvine   |                        |         |            |                 |
| 10           | 13       | ratey marks                           | KANSAS STATE TFRI             |          |                  | 8.74  |                   | LU       | Big West  |                        |         |            | 1 1 1 1 1       |
|              |          |                                       | KANSAS STATE TEKT             | eum 10   | lai              | 0.14  |                   | - T      | big west  |                        |         |            | LW: 1           |
|              |          | Courth Alaba                          | 100.0                         |          | <b>A</b>         | 2     | Event             | NQR      | <u>Athlete</u>  | Yr Season Qual. Best   | Date    | Pl. Pts. B | onus <b>T</b> ( |
| 1 (          | 07       | South Alaba                           | IIIa                          |          |                  | 2     |                   |          | ome from CURRENT qualifying   |                        |         | _          |                 |
| _ `          | <b>.</b> | Sun Belt                              |                               |          | LW:              | 109   | ▶ TJ              | 14       | Kenechukwu OKONKWO  | SO 15.83m 51-11¼ (1.6  |         |            | 0.62            |
| vent         | NOR      | Athlete                               | Yr Season Qual. Best          | Date     | Pl. Pts. Bonus   | TOTAL | DISC  JAV         | 48<br>41 | Jacob HAWKINS   | SR <b>56.25m</b> 184-7 | 3/29/25 |            | 0.00            |
|              |          | me from CURRENT qualifying            |                               | Date     | Ti. Tis.   Donus | TOTAL | JAV               | 41       | Liam MIKSIC   | SR <b>67.51m</b> 221-6 | 4/5/25  |            | 0.00            |
| 00H          | 30       | Kendal WHITE                          | SR <b>50.78</b>               | 4/19/25  | 0.7 0.26         | 0.96  |                   |          |   | UC IRVINE TFRI         | ieam io | tal        | 7.              |
| ٩V           | 14       | Reuben BOOYSEN                        | SO <b>72.45m</b> 237-9        | 3/22/25  | 7 0.69           |       |                   |          |   |                        |         | _          |                 |
|              |          |                                       | OUTH ALABAMA TFRI T           |          |                  | 8.65  | 1 1               | 1        | North Dakot   | a                      |         |            |                 |
|              |          |                                       | 90-III-ALADAMA-II KI          | -cann-10 | .ur              | 0.05  |                   |          | Summit League   |                        |         |            | LW: 9           |
|              |          |                                       |                               |          |                  |       |                   |          |   |                        |         |            |                 |
|              |          |                                       |                               |          |                  |       | Event             | NQR      | Athlete ome from CURRENT qualifying                                   | Yr Season Qual. Best   | Date    | Pl. Pts. B | onus To         |

**▶** SP

**Ethan THOMAS** 

FR **19.40m** 63-7¾

NORTH DAKOTA TFRI Team Total

4/5/25



# **National TFRI Team Summary**



as of 4/22/25 12:01 AM ET

| TT  | .2  | Gonzaga<br>Independent  |   |   |  | <b>14</b><br>LW: 98  | 11                                  | .6                               | Incarnate Wo  | rd  |                         |                                      |                        | LW:                   | 1                 |
|---|---|---|---|---|--|--|-------------------------------------|----------------------------------|---|---|-------------------------|--------------------------------------|------------------------|-----------------------|-------------------|
| Event   | NOR   | •   | Yr Season Qual. Best  | Date  |  | onus <b>TOTAL</b>  | Event                               | NOR                              |   | Yr Season C   | Dual. Best              | Date                                 | Pl. Pts. E             |                       |                   |
|   |   | me from CURRENT qualifying s  |   | Date  | 1 1.1 t3.   DC                             | inus TOTAL   |                                     |                                  | me from CURRENT qualifying s  |   | Zaai. Desc              | Dute                                 | 1 1.7 13.   2          | ionus                 | 1017              |
| 10,000m   | 14  | Wil SMITH   | SR 27:53.19   | 4/5/25  | 7  | 0.72 <b>7.72</b>   | <b>▶</b> DEC                        | 15                               | Leo CHAUCHARD   | SR <b>7,569</b>   |                         | 4/12/25                              | 6                      | 0.78                  | 6.7               |
|   |   |   | GONZAGA TFRI  | Team Tot  | al   | 7.72   |                                     |                                  | INCA  | RNATE WOR   | D TFRI Te               | eam Tot                              | al                     | (                     | 6.78              |
| 11  | 7   | <b>Northern Col</b>   | orado   |   |  | 37   | •                                   | 7                                | Clemson   |   |                         |                                      | 1                      |                       | 4                 |
| 11  | .3  | Big Sky   | orado   |   |  | W: 150   |                                     | . 1                              | ACC   |   |                         |                                      |                        | LW:                   |                   |
| Event   | NOR   | Athlete   | Yr Season Oual. Best  | Date  |  | onus <b>TOTAL</b>  | Event                               | NOR                              | Athlete   | Yr Season C   | Ougl Post               | Date                                 | Pl. Pts. E             |                       |                   |
|   |   | me from CURRENT qualifying s  | " Occaso" Quan Best   | Date  | Pl. Pls. Dl                                | nus TOTAL  |                                     |                                  | me from CURRENT qualifying s  |   | Zuui. Dest              | Date                                 | PI. PIS.   E           | onus                  | IUIA              |
| 10H   | 15  | Jerome CAMPBELL   | SR <b>13.54</b> (0.7)   | 4/19/25   | 6  | 0.67 <b>6.67</b>   | ≥ 200m                              | 54                               | Jalen JOHNSON   |   | (0.7)                   | 4/19/25                              | 0                      | 0.07                  | 0.0               |
| 100m  | 32  | Zander CRUZAN   | FR 45.97  | 4/5/25  |  | 0.25 <b>0.85</b>   |                                     | 38                               | Jayden BROWN  | JR 50.98  | (0.17)                  | 4/19/25                              | 0.3                    | 0.14                  | 0.4               |
|   |   | NORTHER   | N COLORADO TFRI   | Team Tot  | al   | 7.52   | ▶ 800m                              | 19                               | Brian KWEYEI  | SO 1:46.92  |                         | 4/19/25                              | 3.5                    | 0.56                  | 4.0               |
|   |   |   | TO COLONADO TI KI   | cum roc   | υι<br>                                     | _  | ▶ 4x100                             | 31                               | Kevin Collins, Jalen Johnson,<br>Ayomide Oyetunji, Ian Johnson                | 39.62   |                         | 3/22/25                              | 0.65                   | 0.11                  | 0.7               |
| 11  | 4   | Weber State   |   |   | _  | 61   | ▶ 4x400                             | 32                               | Grant Holliday, Tahj Hamm,  | 3:07.27   |                         | 4/19/25                              | 0.6                    | 0.00                  | 0.6               |
|   |   | Big Sky   |   |   |  | LW: 53   | <b>▶</b> TJ                         | 38                               | Brian Kweyei, Jayden Brown<br>Ryan JOHN                                       | JR <b>15.47m</b> 5  | E0 01/ (0 4)            | 3/29/25                              | 0.2                    | 0.06                  | 0.3               |
| Event   | NOR   | Athlete   | Yr Season Oual, Best  | Date  | Pl. Pts. Bo                                | nus <b>TOTAL</b>   |                                     | 30                               | куап ЈОПИ   |   | N TFRI TE               | - '                                  |                        |                       |                   |
| ored b  | ests co                                       | me from CURRENT qualifying s  | eason   |   |  |  |                                     |                                  |   | CLEMSU  | NIFRIIE                 | eam rot                              | ut                     | · ·                   | 6.28              |
| 1500m   | 24  | Peter VISSER  | SR <b>3:38.66c</b> (4:01.08A)   | 4/11/25   | 1  | 0.41 <b>1.41</b>   |                                     |                                  | Lovela Chica  | <b>~</b> 0  |                         |                                      | •                      |                       | 10                |
| Steeple   | 17  | Peter VISSER Peter VISSER   | SR <b>8:35.98</b>   | 4/5/25  | 4.5  | 0.52 <b>5.02</b>   | 11                                  | 8                                | Loyola-Chica  | go  |                         |                                      | •                      | <b>7</b>              | T.                |
| Steeple   | 30  | Ty DAVIS  | SR <b>8:40.46</b>   | 4/5/25  |  | 0.25 <b>0.95</b>   |                                     |                                  | Atlantic 10   |   |                         |                                      |                        | LW:                   | 108               |
| 5000m   | 60  | Peter VISSER  | SR <b>13:37.94</b>  | 4/18/25   | 0  |  |                                     | NOR                              | Athlete   | Yr Season C   | Dual. Best              | Date                                 | Pl. Pts. E             | Ronus                 | ΤΟΤΑ              |
|   |   |   | WEBER STATE TFRI  | Team Tot  | al   | 7.43   |                                     |                                  | me from CURRENT qualifying s  |   | , aa., 2000             | 2410                                 | 1, 11, 10, 12          |                       |                   |
|   |   |   |   |   | _  |  | ▶ 10,000m                           | 16                               | James LAWRENCE  | SR <b>27:54.62</b>  |                         | 4/5/25                               | 5                      | 0.67                  | 5.6               |
|   |   | Pittsburgh  |   |   |  | 22   |                                     |                                  | LOY   | OLA-CHICAG  | O TFRI Te               | eam Tot                              | al                     |                       | 5.67              |
| 11  | -   |   |   |   |  | LW: 93   |                                     |                                  |   |   |                         |                                      |                        |                       |                   |
| 11  | .3  | ACC   |   |   |  |  |                                     |                                  |   |   |                         |                                      |                        |                       | ļ                 |
|   |   | ACC   | Va Caraan Ourd Back   | Dete  |  |  | 11                                  | $\mathbf{\cap}$                  | Kennesaw St.  | ate   |                         |                                      | 1                      | •                     | •                 |
| Event   | NQR   | Athlete   | Yr Season Qual. Best  | Date  |  | onus TOTAL   | 11                                  | .9                               | Kennesaw St   | ate   |                         |                                      | '                      |                       | 11/               |
| Event<br>Cored b  | NQR<br>ests co                                | Athlete<br>me from CURRENT qualifying s   | eason   |   | Pl. Pts. Bo                                | onus <b>TOTAL</b>  |                                     | .9                               | Kennesaw St<br>Conference USA   | ate   |                         |                                      |                        | LW:                   | 114               |
| Event<br>Cored b  | NQR   | Athlete me from CURRENT qualifying s Darren MCQUEEN   | eason<br>JR 10.20w (2.2)  | 4/5/25  | Pl. Pts.   Bo                              | onus <b>TOTAL</b>  | Event                               | NQR                              | Conference USA  Athlete   | Yr Season Q   | Qual. Best              | Date                                 | Pl. Pts.               |                       |                   |
| Event<br>ored b   | NQR<br>ests co                                | Athlete<br>me from CURRENT qualifying s   | eason<br>JR 10.20w (2.2)  |   | 0.3 0.05                                   | onus <b>TOTAL</b>  | Event<br>Scored b                   | NQR                              | Conference USA  Athlete me from CURRENT qualifying s                          | Yr Season C   | Qual. Best              | Date                                 | Pl. Pts.               |                       |                   |
| Event<br>Fored b<br>100m<br>110H<br>200m                  | NQR<br>eests co                               | Athlete me from CURRENT qualifying s Darren MCQUEEN Jaden SHELTON   | eason  JR 10.20w (2.2)  JR 13.78 (0.7)                                  | 4/5/25<br>4/5/25                                | 0.3 0.05 0                                 | 0.11 0.41<br>0.00 0.05   | Event Scored b 100m                 | NQR<br>ests co                   | Athlete me from CURRENT qualifying so   | Yr Season Ceason JR 10.15                                       | (0.4)                   | 4/19/25                              | 0.8                    | 3 <i>onus</i><br>0.29 | <i>TOTA</i>       |
| Event<br>ored b<br>100m<br>110H<br>200m                   | NQR<br>Dests co<br>38<br>48<br>62             | Athlete me from CURRENT qualifying s Darren MCQUEEN Jaden SHELTON Nigel HUSSEY  | eason  JR 10.20w (2.2)  JR 13.78 (0.7)  SR 20.78 (1.4)                  | 4/5/25<br>4/5/25<br>4/5/25                      | 0.3 0.05 0 0 0 0 0 0 0 0 0 0 0 0 0 0 0 0 0 | 0.11   | Event Scored b 100m 110H            | NQR<br>ests co<br>28<br>41       | Athlete me from CURRENT qualifying so Chance CROSS Jeremiah SIMS              | Yr   Season Q<br>eason<br>  JR 10.15 (<br>  SR 13.70 (          | (0.4)<br>(1.3)          | <b>4/19/25</b><br>4/12/25            | 0.8<br>0.225           | 0.29<br>0.14          | 1.0<br>0.3        |
| Event<br>Cored b<br>100m<br>110H<br>200m<br>400H<br>4x100 | NQR<br>sests co<br>38<br>48<br>62<br>21<br>20 | Athlete me from CURRENT qualifying s Darren MCQUEEN Jaden SHELTON Nigel HUSSEY Devin NUGENT Darren McQueen, Nigel Hussey, Malik Ricketts, Stephon Brown | eason  JR 10.20w (2.2)  JR 13.78 (0.7)  SR 20.78 (1.4)  JR 50.54  39.40 | 4/5/25<br>4/5/25<br>4/5/25<br>3/22/25<br>4/5/25 | 0.3 0.05 0 0 0 0 0 0 0 0 0 0 0 0 0 0 0 0 0 | 0.11 0.41<br>0.00 0.05<br>0.03 0.03<br>0.042 2.92<br>0.36 3.36 | Event Scored b ▶ 100m ▶ 110H ▶ 200m | NQR<br>ests co<br>28<br>41<br>20 | Athlete me from CURRENT qualifying so Chance CROSS Jeremiah SIMS Chance CROSS | Yr Season Q<br>eason<br>JR 10.15 (<br>SR 13.70 (<br>JR 20.58w ( | (0.4)                   | <b>4/19/25</b><br>4/12/25<br>3/29/25 | 0.8<br>0.225<br>3      | 0.29<br>0.14<br>0.42  | 1.0<br>0.3<br>3.4 |
| Event   | NQR<br>eests co<br>38<br>48<br>62<br>21       | Athlete me from CURRENT qualifying s Darren MCQUEEN Jaden SHELTON Nigel HUSSEY Devin NUGENT Darren McQueen, Nigel Hussey,                               | eason  JR 10.20w (2.2)  JR 13.78 (0.7)  SR 20.78 (1.4)  JR 50.54        | 4/5/25<br>4/5/25<br>4/5/25<br>3/22/25           | 0.3 0.05 0 0 0 0 0 0 0 0 0 0 0 0 0 0 0 0 0 | 0.11   | Event Scored b ▶ 100m ▶ 110H ▶ 200m | NQR<br>ests co<br>28<br>41       | Athlete me from CURRENT qualifying so Chance CROSS Jeremiah SIMS              | Yr   Season Q<br>eason<br>  JR 10.15 (<br>  SR 13.70 (          | (0.4)<br>(1.3)<br>(2.4) | <b>4/19/25</b><br>4/12/25            | 0.8<br>0.225<br>3<br>0 | 0.29<br>0.14<br>0.42  |                   |



# **National TFRI Team Summary**



as of 4/22/25 12:01 AM ET

|  | 20                     | Norfolk State   |                       |                      |                                  |                                    |                 | ▼                                | 32   |
|--|------------------------|---|-----------------------|----------------------|----------------------------------|------------------------------------|-----------------|----------------------------------|--|
|  | _ •                    | MEAC  |                       |                      |                                  |                                    |                 | LW                               | : 88   |
| Event  | NQR                    | Athlete   | Yr                    | Season               | Qual. Best                       | Date                               | Pl. Pts.        | Bonus                            | TOTAL  |
| Scored b   | ests co                | me from CURRENT qualifying s  | seasoi                | 1                    |                                  |                                    |                 |                                  |  |
| 200m   | 54                     | Kendrick WINFIELD   | SR                    | 20.75                | (0.4)                            | 3/29/25                            | 0               | 0.07                             | 0.07   |
| 400m   | 27                     | Vincent BOND  | SO                    | 45.91                |                                  | 3/29/25                            | 0.85            | 0.30                             | 1.15   |
| 400H   | 26                     | Premier WYNN  | so                    | 50.70                |                                  | 3/22/25                            | 0.9             | 0.32                             | 1.22   |
| 4x400  | 21                     | Tafari Bishop, Premier Wynn,<br>Kendrick Winfield, Vincent<br>Bond  |                       | 3:05.67              |                                  | 3/22/25                            | 2.5             | 0.24                             | 2.74   |
|  |                        | NC  | RFO                   | LK STA               | TE TFRI T                        | eam Tot                            | al              |                                  | 5.18   |
| 4.5  | 1                      | UMBC  |                       |                      |                                  |                                    | •               |                                  | 4  |
| 12   | 21                     |   |                       |                      |                                  |                                    |                 | •                                |  |
|  |                        | America East  |                       |                      |                                  |                                    |                 | LW:                              | 117  |
| Event  | NQR                    | Athlete   | Yr                    | Season               | Qual. Best                       | Date                               | Pl. Pts.        | Bonus                            | TOTAL  |
| Scored b   | ests co                | me from CURRENT qualifying s  | seasoi                | 1                    |                                  |                                    |                 |                                  |  |
| 100m   | 38                     | Alpha BALDE   | SO                    | 10.20w               | (3.2)                            | 4/5/25                             | 0.3             | 0.11                             | 0.41   |
|  | 17                     | In all DADA   |                       |                      |                                  |                                    |                 |                                  |  |
| DISC   |                        | losif PAPA  |                       |                      | BC TFRI T                        |                                    | 4.5             | 0.22                             | <b>4.72 5.13</b>                             |
|  | 22                     | Central Conn  |                       | UME                  | BC TFRI T                        | eam Tot                            |                 |                                  | 5.13<br>4                                    |
| 12   | 22                     | Central Conn  | ec                    | ticu                 | t Sta                            | team Tot                           | al              | LW:                              | <b>5.13 4</b> 126                            |
| 12 Event   | <b>22</b>              | Central Conn<br>Northeast   | ec<br>  <sub>Yr</sub> | ticu<br>Season       | BC TFRI T                        | eam Tot                            |                 | LW:                              | <b>5.13 4</b> 126                            |
| 12  Event Scored b   | NQR<br>pests co        | Central Conn Northeast  Athlete ome from CURRENT qualifying s   | Yr season             | ticu  Season         | t Sta                            | te  Date                           | Pl. Pts.        | LW:                              | 5.13<br>4<br>126<br>TOTAL                    |
| 12 Event   | <b>22</b>              | Central Conn Northeast  Athlete ome from CURRENT qualifying so  | Yr<br>seasoi<br>SR    | Season 171.36m       | t Sta  Qual. Best 234-2          | <b>te</b> Date  3/29/25            | Pl. Pts.        | LW: Bonus  0.45                  | 5.13<br>2<br>126<br>TOTAL<br>4.95            |
| 12  Event Scored b   | NQR<br>pests co        | Central Conn Northeast  Athlete ome from CURRENT qualifying s   | Yr<br>seasoi<br>SR    | Season 171.36m       | t Sta  Qual. Best 234-2          | <b>te</b> Date  3/29/25            | Pl. Pts.        | LW: Bonus  0.45                  | 5.13<br>4<br>126<br>TOTAL                    |
| Event Scored b   | NQR<br>NQR<br>eests co | Central Conn Northeast  Athlete ome from CURRENT qualifying s Colin WINKLER  CENTRAL CONNE  | Yr<br>seasoi<br>SR    | Season 171.36m       | t Sta  Qual. Best 234-2          | <b>te</b> Date  3/29/25            | Pl. Pts.        | LW: Bonus  0.45                  | 5.13<br>2<br>126<br>TOTAL<br>4.95            |
| 12  Event Scored b   | NQR<br>NQR<br>eests co | Central Conn Northeast  Athlete Ome from CURRENT qualifying state Colin WINKLER  CENTRAL CONNE  | Yr<br>seasoi<br>SR    | Season 171.36m       | t Sta  Qual. Best 234-2          | <b>te</b> Date  3/29/25            | Pl. Pts.        | LW: Bonus  0.45                  | 5.13  126  TOTAL 4.95 4.95                   |
| Event Scored b   | NQR<br>NQR<br>eests co | Central Conn Northeast  Athlete ome from CURRENT qualifying s Colin WINKLER  CENTRAL CONNE  | Yr<br>seasoi<br>SR    | Season 171.36m       | t Sta  Qual. Best 234-2          | <b>te</b> Date  3/29/25            | Pl. Pts.        | LW: Bonus  0.45                  | 5.13  126  TOTAL 4.95 4.95                   |
| Event Scored by JAV  12  | NQR Dests CO 17        | Central Conn Northeast  Athlete ome from CURRENT qualifying so Colin WINKLER  CENTRAL CONNE  Albany America East  Athlete   | Yr season SR CT/G     | Season 71.36m UT STA | t Sta  Qual. Best 234-2          | <b>te</b> Date  3/29/25            | Pl. Pts.        | LW: Bonus 0.45                   | 126<br>TOTAL<br>4.95<br>4.95<br>135          |
| Event Scored by JAV  12  | NQR Dests CO 17        | Central Conn<br>Northeast  Athlete ome from CURRENT qualifying so Colin WINKLER  CENTRAL CONNE  Albany America East   | Yr season SR CT/G     | Season 71.36m UT STA | t Sta  Qual. Best 234-2 TE TFRIT | Date 3/29/25 Team Tot              | Pl. Pts. 4.5    | LW: Bonus 0.45                   | 126<br>TOTAL<br>4.95<br>4.95<br>135          |
| Event Scored by JAV  12  | NQR Dests CO 17        | Central Conn Northeast  Athlete ome from CURRENT qualifying so Colin WINKLER  CENTRAL CONNE  Albany America East  Athlete   | yr season SR CT/C     | Season 71.36m UT STA | t Sta  Qual. Best 234-2 TE TFRIT | Date 3/29/25 Team Tot              | Pl. Pts. 4.5    | LW: Bonus 0.45                   | 126<br>TOTAL<br>4.95<br>4.95<br>126<br>135   |
| Event Scored by JAV  Levent Scored by Scored b | NOR Pests CO 17        | Central Conn Northeast  Athlete ome from CURRENT qualifying s Colin WINKLER  CENTRAL CONNE  Albany America East  Athlete ome from CURRENT qualifying s  | yr season SR CT/C     | Season 71.36m UT STA | t Sta  Qual. Best 234-2 TE TFRIT | Date 3/29/25 Team Total            | Pl. Pts. 4.5    | LW: Bonus  0.45  LW: Bonus       | 126<br>TOTAL<br>4.95<br>4.95<br>135<br>TOTAL |
| Event Scored by JAV  Levent Scored by Scored by 800m   | NOR Dests co           | Central Conn Northeast  Athlete Ime from CURRENT qualifying so Colin WINKLER  CENTRAL CONNE  Albany America East  Athlete Ime from CURRENT qualifying so Hassan ABIDI Shavar Staats Jr, Tooni Ogunyeye, Jose Davis- | yr Yr Season SR CTIC  | Season 71.36m UT STA | t Sta  Qual. Best 234-2 TE TFRIT | Date 3/29/25 Team Tot  Date 4/5/25 | Pl. Pts. 4.5 al | LW: Bonus  0.45  LW: Bonus  0.23 | 5.13 126 1707AI 4.99 4.95 135 707AI 0.55     |

|                    |          | III.ab.Valla  |              |                     |               |                          | 7          |       | ,        |
|--------------------|----------|---|--------------|---------------------|---------------|--------------------------|------------|-------|----------|
| <b>12</b>          | 4        | Utah Valley   |              |                     |               |                          |            | 1.14/ | 100      |
|                    |          |   |              |                     |               |                          |            | LW:   |          |
| Event              |          |   | Yr           |                     | n Qual. Best  | Date                     | Pl. Pts.   | Bonus | TOTA     |
|                    |          | me from CURRENT qualifying  |              |                     |               | 4/40/05                  | 0.65       | 0.05  |          |
| Steeple<br>10,000m | 31<br>21 | Abdulsalam FARAH Mohamed GULED  |              | 8:40.47<br>27:58.41 | 1             | <b>4/19/25</b><br>4/5/25 | 0.65       | 0.25  | 0.9      |
| • 4x100            | 32       | Gabe Remy, Kade Thompson,<br>Gavin Stafford, Cameron<br>Franklin      | - SK         | 39.63c              | (39.51A)      | 3/28/25                  | 0.6        | 0.10  | 0.7      |
| PV                 | 46       | Porter WESTERLIND   | SR           | 5.29m               | 17-41/4       | 4/5/25                   | 0.1        | 0.00  | 0.       |
|                    |          |   | UTA          | H VAI I             | EY TFRI 1     |                          | al         |       | 4.7      |
|                    |          |   | <b>U</b> 171 |                     |               | cum roc                  | a.         |       |          |
| 12                 |          | Alabama Sta   | te           |                     |               |                          | •          |       | 2        |
| <b>12</b>          | J        | SWAC  |              |                     |               |                          |            | •     |          |
|                    |          | SWAC  |              |                     |               |                          |            | LW:   |          |
| Event              | NQR      | Athlete   | Yr           |                     | า Qual. Best  | Date                     | Pl. Pts.   | Bonus | TOT      |
|                    |          | me from CURRENT qualifying  | seasor       |                     |               |                          |            |       |          |
| 4x400              | 18       | Jamarion Stubbs, Nickory<br>Richards, Chad Gaffney,<br>Khabeeba Mills |              | 3:04.96             |               | 4/5/25                   | 4          | 0.46  | 4.       |
| TJ                 | 41       | Anthony WOODS II  | JR           | 15.45m              | 50-81/4 (0.4) | 4/19/25                  | 0.225      | 0.02  | 0.       |
| 12                 | 6        | UC Santa Bar<br>Big West  | rba          | ra                  |               |                          | •          | LW:   | <b>1</b> |
| Event              | NQR      | Athlete   | Yr           | Seasoi              | n Qual. Best  | Date                     | Pl. Pts.   | Bonus | тот      |
| cored be           | ests co  | me from CURRENT qualifying  | seasor       | 1                   |               |                          |            |       |          |
| DEC                | 18       | Brad THOMAS   | SR           | 7,538               |               | 3/29/25                  | 4          | 0.69  | 4.       |
|                    |          | UC SA   | NTA          | BARBA               | RA TFRI       | Team Tot                 | al         | 4     | 4.6      |
|                    |          |   |              |                     |               |                          | ,          |       |          |
| 12                 | 7        | Florida A&M   |              |                     |               |                          | ,          | ▼     |          |
| 14                 |          | SWAC  |              |                     |               |                          |            | LW:   | 125      |
|                    |          |   |              |                     | 0 10 1        | 5.                       | 0/ 0/      |       |          |
| Event              | NQR      | me from CURRENT qualifying  | Yr           |                     | n Qual. Best  | Date                     | Pl. Pts.   | Bonus | 101      |
| 4x100              | 37       | Frankleen Newah-Jarfoi,<br>Darien Lawerence, Kurt                     | 3eu30i       | 39.67               |               | 4/19/25                  | 0.35       | 0.05  | 0.       |
|                    |          | Powdar, Ranceeson Grace   |              |                     |               |                          |            |       |          |
| HJ                 | 19       | Powdar, Ranceeson Grace Paul ROWDEN                                   | JR           | 2.16m               | 7-1           | 4/5/25                   | 3.5        | 0.44  | 3.       |
| HJ<br>HJ           | 19<br>42 | · · · · · · · · · · · · · · · · · · ·                                 |              | 2.16m<br>2.12m      | 7-1<br>6-11½  | 4/5/25<br><b>4/19/25</b> | 3.5<br>0.2 | 0.44  | 3.<br>0. |

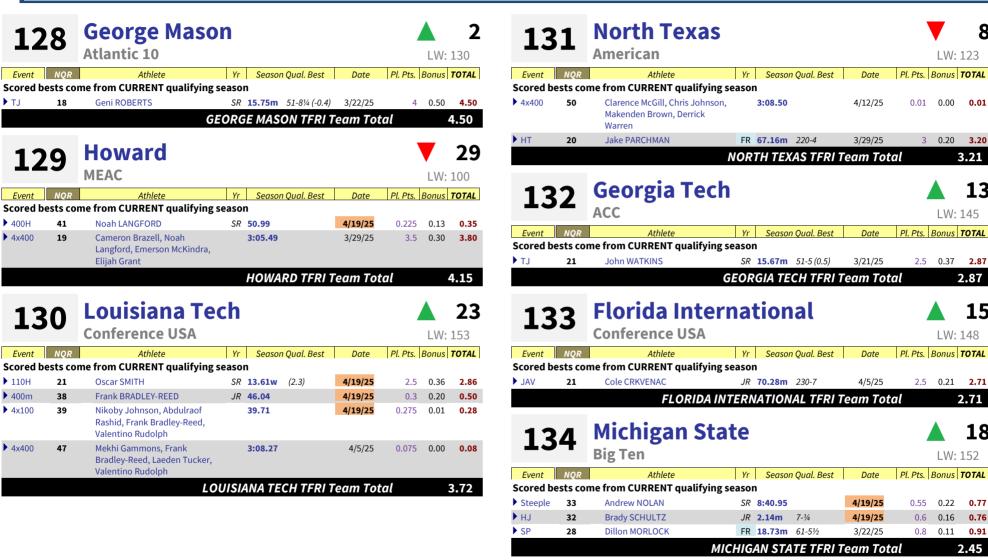


# **National TFRI Team Summary**



as of 4/22/25 12:01 AM ET

denotes multiple-event rule in affect





# **National TFRI Team Summary**



EASTERN MICHIGAN TFRI Team Total


2.19

as of 4/22/25 12:01 AM ET

|   | 35                      | Charlotte   |   |   |   | 7  | 13  | 29                                     | VCU  |  |   |                        |                              |
|---|-------------------------|---|---|---|---|--|---|--|--|--|---|------------------------|------------------------------|
| - ~   |                         | American  |   |   | L\  | N: 128   |   |  | Atlantic 10  |  |   |                        | LV                           |
|   | NQR                     |   | Yr Season Qual. Best  | Date  | Pl. Pts. Bon  | us <b>TOTAL</b>  |   | NQR                                    | Athlete  | Yr Season Qual. Best   | Date  | Pl. Pts.               | Bonu                         |
|   |                         | me from CURRENT qualifying s  |   | 4/5/05                                      | 0.05  |  |   |  | me from CURRENT qualifying   |  | . / /   | 0.005                  |                              |
| 400   | 27                      | Chase Harrison, Tajauni Elliott,<br>Kameron Austin, Jordan Polk-  | 3:07.05   | 4/5/25                                      | 0.85 0.0  | 00 <b>0.85</b>   | 100m  | 49                                     | Emmanuel OCHE  | SO 10.23w (2.9)  | 4/12/25   | 0.025                  | 0.0                          |
|   |                         | Webb  |   |   |   |  | LT (  | 26<br>29                               | David COLES  | JR 15.56mw 51-¾ (3.2)  | 4/11/25   | 0.9                    | 0.2                          |
| J   | 42                      | Gianni VINES  | FR <b>2.12m</b> 6-11½   | 4/5/25                                      | 0.2 0.0   | 00 <b>0.20</b>   | ▶ TJ  | 29<br>41                               | Philip DANIEL Isaiah-taji KARGBO-OWENS   | JR <b>15.54m</b> 51-0 (1.4)<br>SO <b>15.45m</b> 50-8¼ (0.6)  | 3/21/25<br>3/21/25                              | 0.75                   | 0.1                          |
| ı   | 26                      | Mikai HUNT  | SR <b>15.56m</b> 51-¾ (0.3)   | 3/29/25                                     | 0.9 0.3   | 20 <b>1.10</b>   | V IJ  | 41                                     | ISAIAII-LAJI KARGBO-OWENS  | , ,  | - ' '   |                        | 0.0                          |
| SC  | 38                      | Thomas HINTON   | FR <b>57.00m</b> 187-0  | 4/18/25                                     | 0.3 0.0   | 00 <b>0.30</b>   |   |  |  | VCU TFRI 1   | eam 10  | tat                    |                              |
|   |                         |   | CHARLOTTE TFRI  | Team Tot                                    | al  | 2.45   |   |  | Dico   |  |   |                        | <u> </u>                     |
|   |                         |   |   |   |   |  | 14  | ŀ()                                    | Rice   |  |   |                        |                              |
| 1 :   | 36                      | Butler  |   |   |   | 30   |   |  | American   |  |   |                        | L١                           |
| L   | 00                      | Big East  |   |   |   | N: 106   | Event                                       | NQR                                    | Athlete  | Yr Season Qual. Best   | Date  | Pl. Pts.               | Bon                          |
|   |                         |   |   |   |   |  | Scored b                                    | ests co                                | me from CURRENT qualifying   | g season   |   |                        |                              |
|   | NQR                     |   | Yr Season Qual. Best  | Date  | Pl. Pts. Bon  | us TOTAL   | ▶ Steeple                                   | 38                                     | Gus GANNON   | JR 8:43.02   | 4/18/25   | 0.3                    | 0.3                          |
|   | bests co<br>60          | me from CURRENT qualifying s  |   | 4/40/05                                     | 0 0   | 01 001   | DISC  | 26                                     | Juan MARAIS  | FR <b>58.28m</b> 191-3   | 4/5/25  | 0.9                    | 0.0                          |
|   |                         | Jesse HAMLIN  | SR 3:40.79  | 4/18/25                                     | 0 0.0   | 01 <b>0.01</b>   | * * * * * * * * * * * * * * * * * * *       |  | A DADADUTU   | SO 69.63m 228-6  | 3/29/25   | 0.9                    | 0.0                          |
| 5000m   | 22                      | Matthew FORRESTER   | JR 13:30.40  BUTLER TFRI  | 3/29/25<br><b>Team Tot</b>                  | 2 0.4   | 2.44<br>2.44   | JAV   | 26<br>1 <b>1</b>                       | UT Arlingtor   | RICE TFRI 1  |   |                        | <b>0. ▼</b>                  |
| 000m  |                         | Kansas City   |   |   | 2 0.  | 2.44<br>13   | 14  |  | UT Arlingtor WAC   | RICE TFRI 1  |   |                        | <b>V</b>                     |
| 000m  | 37                      | Kansas City Summit League   | BUTLER TFRI   | Team Tot                                    | 2 0.·   | 2.44<br>2.44<br>13<br>W: 124   | 14  |  | UT Arlingtor   | RICE TFRI 1  |   |                        | LV                           |
| 000m  | 22<br><b>37</b>         | Kansas City<br>Summit League  | BUTLER TFRI  Yr   Season Qual. Best   |   | 2 0.  | 2.44<br>2.44<br>13<br>W: 124   | 14  | . <b>1</b>                             | UT Arlingtor   | RICE TFRI 1  | Feam To   | tal                    | LV                           |
| 13  | NQR bests co            | Kansas City Summit League  Athlete ome from CURRENT qualifying s  | BUTLER TFRI  Yr Season Qual. Best Geason  | Team Tot                                    | 2 0   | 2.44<br>2.44<br>13<br>N: 124   | 14  | . <b>1</b>                             | UT Arlingtor WAC   | RICE TFRI 1  | Feam To   | Pl. Pts.               | LV                           |
| 1 3   | 22<br><b>37</b>         | Kansas City<br>Summit League  | BUTLER TFRI  Yr   Season Qual. Best season SO 20.59 (1.3)   | Date 4/12/25                                | 2 0 cal  Pl. Pts.   Bon 2 0                               | 2.44<br>2.44<br>13<br>N: 124<br>us TOTAL                                 | 14  Event Scored b                          | NQR<br>eests co                        | UT Arlingtor WAC  Athlete me from CURRENT qualifying   | RICE TFRI 1  | Date  | Pl. Pts.               | LV Bont                      |
| 1 3   | NQR bests co            | Kansas City Summit League  Athlete ome from CURRENT qualifying s  | BUTLER TFRI  Yr Season Qual. Best Geason  | Date 4/12/25                                | 2 0 cal  Pl. Pts.   Bon 2 0                               | 2.44<br>2.44<br>13<br>N: 124   | Event Scored b 800m                         | NQR<br>eests co                        | UT Arlingtor WAC  Athlete me from CURRENT qualifying Alex KALMAR   | Yr Season Qual. Best g season JR 1:47.47   | Date 4/18/25                                    | Pl. Pts.   0.7         | LV<br>Bond<br>0.2<br>0.0     |
| 1 3   | NQR bests co            | Kansas City Summit League  Athlete ome from CURRENT qualifying s  | BUTLER TFRI  Yr   Season Qual. Best season SO 20.59 (1.3)   | Date 4/12/25                                | 2 0 cal  Pl. Pts.   Bon 2 0                               | 2.44<br>2.44<br>13<br>N: 124<br>us TOTAL<br>39 2.39<br>2.39              | Event Scored b > 800m > 800m                | NQR<br>ests co                         | UT Arlingtor WAC  Athlete me from CURRENT qualifying Alex KALMAR Kash POWELL   | RICE TFRIT   | Date 4/18/25 4/18/25                            | Pl. Pts.   0.7         | LV Bonu                      |
| Event ored I  | 22  37  Nogr  Nogr  22  | Kansas City Summit League  Athlete ome from CURRENT qualifying s  | BUTLER TFRI  Yr   Season Qual. Best season SO 20.59 (1.3)   | Date 4/12/25                                | 2 0 cal  Pl. Pts.   Bon 2 0                               | 2.44<br>2.44<br>13<br>N: 124<br>us TOTAL                                 | Event Scored b \$ 800m \$ 800m \$ PV        | NQR<br>ests co<br>30<br>59<br>32       | Athlete me from CURRENT qualifying Alex KALMAR Kash POWELL Randon GRAY Luke BONTKE   | Yr   Season Qual. Best   g season   JR   1:47.47   SR   1:48.12   SR   5.33m   17-534  | Date 4/18/25 4/12/25 3/29/25                    | Pl. Pts.  0.7  0.6 0.6 | 0.2<br>0.0<br>0.0            |
| 1 3 Event ored 100m   | NQR bests co            | Kansas City<br>Summit League<br>Athlete<br>Ome from CURRENT qualifying s<br>Tory LANHAM   | BUTLER TFRI  Yr   Season Qual. Best season SO 20.59 (1.3)   | Date 4/12/25                                | 2 0.: cal  Pl. Pts. Bon 2 0.: cal                         | 2.44<br>2.44<br>13<br>N: 124<br>us TOTAL<br>39 2.39<br>2.39              | Event Scored b \$ 800m \$ 800m              | NQR<br>ests co<br>30<br>59<br>32       | UT Arlingtor WAC  Athlete me from CURRENT qualifying Alex KALMAR Kash POWELL Randon GRAY Luke BONTKE                                     | RICE TFRI 1  Yr Season Qual. Best g season  JR 1:47.47  SR 1:48.12  SR 5.33m 17-5%  JR 7,232  UT ARLINGTON TFRI 1                    | Date 4/18/25 4/12/25 3/29/25                    | Pl. Pts.  0.7  0.6 0.6 | 0.2<br>0.0<br>0.0            |
| 13  | 22  37  Nogr  Nogr  22  | Kansas City Summit League  Athlete Tory LANHAM  Lamar Southland   | BUTLER TFRI  Yr   Season Qual. Best season SO 20.59 (1.3)   | Date 4/12/25                                | 2 0.: cal  Pl. Pts. Bon 2 0.: cal                         | 2.44  13  N: 124  us TOTAL  39 2.39  2.39  11  N: 149                    | Event Scored b \$ 800m \$ 800m \$ PV \$ DEC | NQR<br>ests co<br>30<br>59<br>32<br>32 | Athlete me from CURRENT qualifying Alex KALMAR Kash POWELL Randon GRAY Luke BONTKE   | RICE TFRI 1  Yr Season Qual. Best g season  JR 1:47.47  SR 1:48.12  SR 5.33m 17-5%  JR 7,232  UT ARLINGTON TFRI 1                    | Date 4/18/25 4/12/25 3/29/25                    | Pl. Pts.  0.7  0.6 0.6 | 0.2<br>0.0<br>0.0            |
| 13  vent ored I  vent   | 22  37  NOR bests co 22 | Kansas City Summit League  Athlete Tory LANHAM  Lamar Southland   | BUTLER TFRI  Yr Season Qual. Best season SO 20.59 (1.3)  KANSAS CITY TFRI  Yr Season Qual. Best     | Date 4/12/25 Team Tot                       | 2 0 cal  PI. Pts.   Bon 2 0 cal                           | 2.44  13  N: 124  us TOTAL  39 2.39  2.39  11  N: 149                    | Event Scored b \$ 800m \$ 800m              | NQR<br>ests co<br>30<br>59<br>32<br>32 | UT Arlingtor WAC  Athlete me from CURRENT qualifying Alex KALMAR Kash POWELL Randon GRAY Luke BONTKE                                     | RICE TFRI 1  Yr Season Qual. Best g season  JR 1:47.47  SR 1:48.12  SR 5.33m 17-5%  JR 7,232  UT ARLINGTON TFRI 1                    | Date 4/18/25 4/12/25 3/29/25                    | Pl. Pts.  0.7  0.6 0.6 | 0.22<br>0.00<br>0.00         |
| 113  ivent  oon  ivent  oon  ivent  oon  oon  oon  oon  oon  oon  oon | 22  37  NOR bests co 22 | Kansas City Summit League  Athlete Ime from CURRENT qualifying s Tory LANHAM  Lamar Southland  Athlete  | BUTLER TFRI  Yr Season Qual. Best season SO 20.59 (1.3)  KANSAS CITY TFRI  Yr Season Qual. Best     | Date 4/12/25 Team Tot                       | 2 0 cal  PI. Pts.   Bon 2 0 cal                           | 2.44  13  N: 124  us TOTAL  39 2.39  2.39  11  N: 149  us TOTAL          | Event Scored b Soom Soom DEC                | NQR ests co 30 59 32 32                | UT Arlingtor WAC  Athlete me from CURRENT qualifying Alex KALMAR Kash POWELL Randon GRAY Luke BONTKE  Eastern Micl Mid-American          | RICE TFRIM  Yr Season Qual. Best g season  JR 1:47.47  SR 1:48.12  SR 5.33m 17-5%  JR 7,232  UT ARLINGTON TFRIM  nigan               | Date 4/18/25 4/18/25 4/12/25 3/29/25 Feam Total | Pl. Pts. 0.7 0 0.6 0.6 | 0.2.2<br>0.0.0<br>0.0.0      |
| 113  Event  OOOm  Sevent  OOO  I  J  J  J  J  J                       | NOR Dests co            | Kansas City Summit League  Athlete Ime from CURRENT qualifying s Tory LANHAM  Lamar Southland  Athlete Ime from CURRENT qualifying s                | BUTLER TFRI  Yr Season Qual. Best season SO 20.59 (1.3)  KANSAS CITY TFRI  Season Qual. Best season | Date 4/12/25 Team Tot                       | 2 0 cal  PI. Pts.   Bon  2 0 cal  PI. Pts.   Bon  0.2 0   | 2.44  13  N: 124  us TOTAL  39 2.39  2.39  11  N: 149  us TOTAL          | Event Scored b \$ 800m \$ 800m \$ PV \$ DEC | NQR ests co 30 59 32 32                | UT Arlingtor WAC  Athlete me from CURRENT qualifying Alex KALMAR Kash POWELL Randon GRAY Luke BONTKE  Eastern Micl Mid-American  Athlete | RICE TFRIM  Yr Season Qual. Best g season  JR 1:47.47  SR 1:48.12  SR 5.33m 17-5%  JR 7,232  UT ARLINGTON TFRIM  I Season Qual. Best | Date 4/18/25 4/12/25 3/29/25                    | Pl. Pts.  0.7  0.6 0.6 | 0.2.2<br>0.0.0<br>0.0.0      |
| 13 Event ored I 200m  13  | NOR bests co            | Kansas City Summit League  Athlete Ime from CURRENT qualifying s Tory LANHAM  Lamar Southland  Athlete Ime from CURRENT qualifying s Elijah JACKSON | BUTLER TFRI  Yr Season Qual. Best Season SO 20.59 (1.3)  KANSAS CITY TFRI  Season SR 2.12m 6-11½    | Date 4/12/25 Team Tot  Date 3/29/25 3/15/25 | 2 0 cal  PI. Pts. Bon 2 0 cal  PI. Pts. Bon 0.2 0 2 0 2 0 | 2.44  13  N: 124  us TOTAL  39 2.39  2.39  11  N: 149  us TOTAL  00 0.20 | Event Scored b \$ 800m \$ 800m \$ PV \$ DEC | NQR ests co 30 59 32 32                | UT Arlingtor WAC  Athlete me from CURRENT qualifying Alex KALMAR Kash POWELL Randon GRAY Luke BONTKE  Eastern Micl Mid-American          | RICE TFRIM  Yr Season Qual. Best g season  JR 1:47.47  SR 1:48.12  SR 5.33m 17-5%  JR 7,232  UT ARLINGTON TFRIM  I Season Qual. Best | Date 4/18/25 4/18/25 4/12/25 3/29/25 Feam Total | Pl. Pts. 0.7 0 0.6 0.6 | 0.22<br>0.00<br>0.00<br>0.00 |



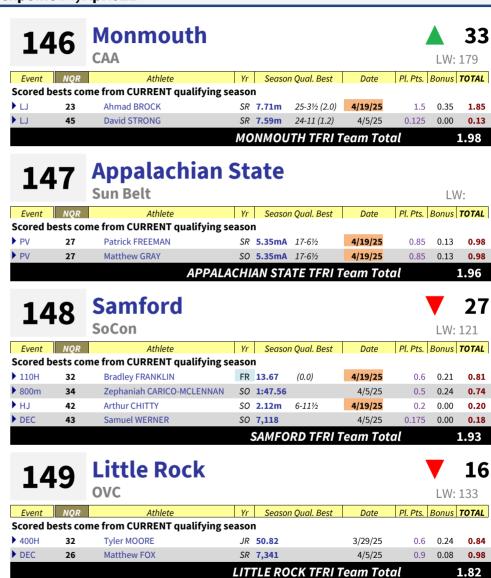
## **National TFRI Team Summary**



as of 4/22/25 12:01 AM ET


D denotes multiple-event rule in affect

|           |               | Mountain West   |       |                 |                      |         |          | LW:        | 134   |
|-----------|---------------|---|-------|-----------------|----------------------|---------|----------|------------|-------|
| Event     | NQR           | Athlete   | Yr    | Season          | Qual. Best           | Date    | Pl. Pts. | Bonus      | TOTAL |
| cored b   | ests co       | me from CURRENT qualifying                                | seaso | n               |                      |         |          |            |       |
| 5000m     | 52            | Michael MOONEY  | SR    | 13:37.55        |                      | 4/18/25 | 0        | 0.06       | 0.06  |
| 4x100     | 50            | Tyler Colwell, Jack Cauble,<br>Cole Nordman, Kyle Dempsey |       | 39.87           |                      | 4/5/25  | 0.01     | 0.00       | 0.01  |
| LJ        | 40            | Ismael DEMBELE  | JR    | 7.60m           | 24-111/4 (-0.7)      | 4/11/25 | 0.25     | 0.00       | 0.25  |
| TJ        | 23            | Ismael DEMBELE  | JR    | 15.60m          | 51-21/4 (0.0)        | 4/4/25  | 1.5      | 0.26       | 1.76  |
| TJ        | 49            | Jamison TAYLOR  | SO    | 15.40mv         | <b>v</b> 50-6¼ (2.7) | 4/4/25  | 0.025    | 0.00       | 0.03  |
| HT        | 48            | Adam HELLBOM  | FR    | 64.10m          | 210-4                | 4/19/25 | 0.05     | 0.00       | 0.05  |
|           |               | COL   | ORA   | DO STA          | TE TFRI T            | eam Tot | al       |            | 2.16  |
| <b>14</b> | <b> 4</b>     | Southern Mis  | 93    |                 |                      |         |          | LW:        | 138   |
| Event     | NOR           | Athlete   | Yr    | Sagsor          | Oual. Best           | Date    | DI Dtc   | Bonus      | TOTAL |
|           |               | me from CURRENT qualifying                                |       |                 | Quui. Dest           | Dute    | 11.113.  | Donas      | TOTAL |
| 400H      | 35            | Javel FULLERTON   | JR    | 50.85           |                      | 4/12/25 | 0.45     | 0.22       | 0.67  |
| HJ        | 32            | Zayne PALOMINO  | SR    | 2.14m           | 7-1/4                | 4/5/25  | 0.6      | 0.16       | 0.76  |
| LJ        | 40            | De'Aundre WARD  | SR    | 7.60mw          | 24-111/4 (3.1)       | 4/5/25  | 0.25     | 0.00       | 0.25  |
| SP        | 35            | Piers CAMERON   | JR    | 18.60m          | 61-1/4               | 4/5/25  | 0.45     | 0.00       | 0.45  |
|           |               | SO  | UTH   | ERN MI          | SS TFRI T            | eam Tot | al       |            | 2.13  |
|           |               |   |       |                 |                      |         |          |            |       |
| 14        | 15            | Northern low  | va    |                 |                      |         |          | lacksquare | 18    |
| 47        |               | Missouri Valley   |       |                 |                      |         |          | I \//•     | 163   |
|           |               |   |       |                 |                      |         |          |            |       |
|           | NQR           |   | Yr    |                 | Qual. Best           | Date    | Pl. Pts. | Bonus      | TOTAL |
| 800m      | ests co<br>49 | me from CURRENT qualifying :  Drake HANSON                |       | n<br>1:47.90    |                      | 4/18/25 | 0.025    | 0.13       | 0.16  |
| PV        | 24            | Brendan SAFLEY  |       |                 | 17-73/4              | 4/18/25 | 0.025    | 0.13       | 1.30  |
| ΓV        | 34            | Carson LIENAU   |       | 5.38m<br>18.66m | =                    | 4/19/25 | 0.5      | 0.30       | 0.54  |
| SP        |               |   |       |                 |                      |         |          |            |       |





# **National TFRI Team Summary**



as of 4/22/25 12:01 AM ET

LW: 157

0.73

1.41

LW: 139 Pl. Pts. Bonus TOTAL

1 0.34 1.34

LW: 182 Pl. Pts. Bonus TOTAL

1 0.30 **1.30** 

LW: 147 Pl. Pts. Bonus TOTAL

1 0.30 **1.30** 

1.30

1.30

9

1.34

26

16

Pl. Pts. Bonus TOTAL

0.5 0.23

0.55 0.13 **0.68** 

denotes multiple-event rule in affect

### MEN - 2025 Checkpoint #4, April 22

| 15  | 50   | North Florida<br>ASUN   | 9  |  | L   | <b>40</b><br>N: 110   | 15   | 54                    | San Jose Sta<br>Mountain West   | ate                                  |   |                                    |            |
|---|--|---|--|--|---|---|--|-----------------------|---|--------------------------------------|---|------------------------------------|------------|
|   | NQR  |   | Yr Season Qual. Best   | Date   | Pl. Pts. Bon  | us <b>TOTAL</b>   |  | NQR                   |   |                                      | n Qual. Best                              | Date                               | Pl.        |
|   |  | me from CURRENT qualifying s  |  |  |   |   |  |                       | me from CURRENT qualifyin   | •                                    |   |                                    |            |
| 800m  | 27   | Robert PEDROZA  | SR 1:47.37   | 4/5/25   |   | 30 1.15   | ▶ 200m<br>▶ TJ                                 | 34                    | Christopher COATS   | JR 20.65                             | (1.7)                                     | 3/22/25                            |            |
| 10,000r   | n 33   | Aidan O'GORMAN NO   | SR 28:18.59<br>DRTH FLORIDA TFRI   | 3/29/25<br><b>Team Tot</b>                                 | 0.55 0.<br>al   | 09 <b>0.64 1.79</b>   | <b>N</b> 11                                    | 33                    | Ethan FONG  | SO 15.52m SAN JOSE STA               |   | 4/4/25<br>eam Tot                  | al         |
| 1!  | :1   | Navy  |  |  | _   | 10  | 15   | :5                    | Davidson  |                                      |   |                                    |            |
| <b>_</b>  | <b>)</b>   | Patriot   |  |  | 1.1   | N: 141  | T  | J                     | Atlantic 10   |                                      |   |                                    |            |
| F   | NOR  | Athlete   | Yr Season Qual, Best   | Deta   |   |   | Frant  | NOR                   | Athlete   | Yr Season                            | - Ovel Deet                               | Dete                               | Pl.        |
| Event<br>Scored                                   |  | ome from CURRENT qualifying s   |  | Date   | Pl. Pts. Bon  | us   IOIAL  | Scored b                                       |                       | ome from CURRENT qualifyin  |                                      | n Qual. Best                              | Date                               | Pl.        |
| ▶ 400m  | 52   | Nathan KENT   | JR <b>46.21</b>  | 4/19/25  | 0 0.  | 06 <b>0.06</b>  | ▶ 110H   | 24                    | Jayden SMITH  | SR <b>13.62</b>                      | (0.1)                                     | 4/19/25                            |            |
| 400H  | 29   | Jacques GUILLAUME   | SR <b>50.76</b>  | 3/29/25  | 0.75 0.   |   |  |                       | ,   |                                      | ON TFRI T                                 |                                    | al         |
| 4x100   | 33   | Marcel Jackson, Nathan Kent,<br>Jonah Johnson, William Yurich   | 39.64  | 4/5/25   | 0.55 0.   | 09 0.64   |  |                       | 6   | _                                    | ON II KI I                                | cam roc                            | ·          |
| DEC   | 48   | Nicolas SIMMONS   | SO 7,066   | 4/19/25  | 0.05 0.   | 0.0 <b>5</b>  | 15   | 16                    | Sacramento  | State                                |   |                                    |            |
| , 520   |  |   |  |  |   |   |  |                       |   |                                      |   |                                    |            |
| , 526   |  |   | NAVY TFRI  | Team Tot   | al  | 1.78  | 10   |                       | Big Sky   |                                      |   |                                    |            |
|   | -2   | Southeast Mi  |  | Team Tot   | al  |   | Event  | NQR                   | Athlete   |                                      | n Qual. Best                              | Date                               | Pl.        |
| 15  | 52   | Southeast Mi  |  | Team Tot   |   | <b>1.78 16</b> N: 168   | Event  | NQR                   | Athlete ome from CURRENT qualifyin Miles GRANT  | ng season<br>SR 2.15m                | 7-1/2                                     | 4/19/25                            |            |
| 15  |  | ovc   | ssouri   |  | L   | <b>16</b><br>W: 168   | Event<br>Scored b                              | NOR<br>Dests co       | Athlete ome from CURRENT qualifyin Miles GRANT  | ng season                            | 7-1/2                                     | 4/19/25                            |            |
| 1.5<br>Event                                      | NQR  | ovc   | SSOUri  Yr Season Qual. Best   |  |   | <b>16</b><br>W: 168   | Event<br>Scored b                              | NOR<br>Dests co       | Athlete ome from CURRENT qualifyin Miles GRANT SACE   | ng season<br>SR 2.15m                | 7-1/2                                     | 4/19/25                            |            |
| 15<br>Event<br>Scored                             | NQR  | OVC Athlete   | SSOUri  Yr Season Qual. Best   |  | L   | <b>16</b> N: 168 us TOTAL   | Event Scored b                                 | NOR<br>Dests co<br>24 | Athlete ome from CURRENT qualifyin Miles GRANT  | ng season<br>SR 2.15m                | 7-1/2                                     | 4/19/25                            |            |
| Event Scored HJ                                   | NQR<br>bests co  | Athlete ome from CURRENT qualifying s   | SSOUTI  Yr Season Qual. Best season  | Date   | L\ Pl. Pts. Bon   | 16 N: 168 us TOTAL  | Event<br>Scored b                              | NOR<br>Dests co<br>24 | Athlete ome from CURRENT qualifyin Miles GRANT  SACE  Southern  | ng season<br>SR 2.15m                | 7-1/2                                     | 4/19/25                            |            |
| Event Scored HJ SP                                | NQR<br>bests co  | Athlete ome from CURRENT qualifying s Donald HATFIELD JACKSON   | Season Qual. Best Season SR 2.15m 7-½  | Date 4/19/25   | L\ Pl. Pts. Bon 1 0.  | 16 N: 168 us TOTAL 30 1.30 00 0.03  | Scored b                                       | NOR Dests co          | Athlete ome from CURRENT qualifyin Miles GRANT  SACE  Southern SWAC                                     | ng season<br>SR 2.15m<br>RAMENTO STA | 7-½<br>ATE TFRI T                         | 4/19/25<br>Geam Tot                | al         |
| Event Scored HJ SP                                | NQR<br>bests co  | Athlete ome from CURRENT qualifying s Donald HATFIELD JACKSON Paden LEWIS Paden LEWIS   | Yr   Season Qual. Best   Season   SR   2.15m   7-½   SR   18.31m   60-1  | Date 4/19/25 4/19/25 3/29/25                               | L\\ Pl. Pts. Born  1 0. 0.025 0. 0.175 0.                     | 16 N: 168 us TOTAL 30 1.30 00 0.03  | Scored b HJ  LS  Event                         | NOR Dests co          | Athlete ome from CURRENT qualifyin Miles GRANT  SACE  Southern SWAC  Athlete                            | g season  SR 2.15m  RAMENTO STA      | 7-1/2                                     | 4/19/25                            | al         |
| Event Scored HJ SP                                | NQR<br>bests co  | Athlete OME from CURRENT qualifying s Donald HATFIELD JACKSON Paden LEWIS Paden LEWIS SOUTHEA   | Yr   Season Qual. Best   | Date 4/19/25 4/19/25 3/29/25                               | L\\ Pl. Pts. Born  1 0. 0.025 0. 0.175 0.                     | 16 N: 168 us TOTAL 30 1.30 00 0.03 00 0.18  | Event  Scored b  HJ  Location  Event  Scored b | NOR Dests co          | Athlete ome from CURRENT qualifyin Miles GRANT  SACH  SOUTHER  SWAC  Athlete ome from CURRENT qualifyin | RAMENTO STA                          | 7-½<br><b>ATE TFRI T</b><br>In Qual. Best | 4/19/25<br>eam Tot                 | al         |
| Event Scored HJ SP HT                             | NOR<br>bests co<br>24<br>49<br>43                                | Athlete OME from CURRENT qualifying s Donald HATFIELD JACKSON Paden LEWIS Paden LEWIS SOUTHEA   | Yr   Season Qual. Best   | Date 4/19/25 4/19/25 3/29/25                               | L\\ Pl. Pts. Born  1 0. 0.025 0. 0.175 0.                     | 16 N: 168 us TOTAL 30 1.30 00 0.03 00 0.18  | Scored b HJ  LS  Event                         | NOR Dests co          | Athlete ome from CURRENT qualifyin Miles GRANT  SACE  Southern SWAC  Athlete                            | RAMENTO STA                          | 7-½  ATE TFRI T  In Qual. Best  7-½       | 4/19/25<br>Feam Tot  Date  4/11/25 | ral<br>Pl. |
| Event Scored HJ SP                                | NOR<br>bests co<br>24<br>49<br>43                                | Athlete ome from CURRENT qualifying s Donald HATFIELD JACKSON Paden LEWIS Paden LEWIS   | Yr   Season Qual. Best   | Date 4/19/25 4/19/25 3/29/25                               | 1 0. 0.025 0. 0.175 0.  | 16 N: 168 us TOTAL 30 1.30 00 0.03 00 0.18 1.50                                   | Event  Scored b  HJ  Location  Event  Scored b | NOR Dests co          | Athlete ome from CURRENT qualifyin Miles GRANT  SACH  SOUTHER  SWAC  Athlete ome from CURRENT qualifyin | RAMENTO STA                          | 7-½<br><b>ATE TFRI T</b><br>In Qual. Best | 4/19/25<br>Feam Tot  Date  4/11/25 | ral<br>Pl. |
| Event Scored HJ SP HT                             | NOR bests co 24 49 43  | Athlete Ime from CURRENT qualifying s Donald HATFIELD JACKSON Paden LEWIS Paden LEWIS SOUTHEA   | Season  SR 2.15m 7-½  SR 18.31m 60-1  SR 64.64m 212-1  AST MISSOURI TFRI   | 4/19/25<br>4/19/25<br>3/29/25<br>Team Tot                  | 1 0. 0.025 0. 0.175 0.  | 16 N: 168 us TOTAL 30 1.30 00 0.03 00 0.18 1.50 64                                | Event  Scored b  HJ  Location  Event  Scored b | NOR Dests co          | Athlete ome from CURRENT qualifyin Miles GRANT  SACH  SOUTHER  SWAC  Athlete ome from CURRENT qualifyin | RAMENTO STA                          | 7-½  ATE TFRI T  In Qual. Best  7-½       | 4/19/25<br>Feam Tot  Date  4/11/25 | ral<br>Pl. |
| Event Scored HJ SP HT                             | NOR bests co 24 49 43 NOR  | Athlete Ome from CURRENT qualifying s Donald HATFIELD JACKSON Paden LEWIS Paden LEWIS SOUTHEA   | Yr   Season Qual. Best   | 4/19/25<br>4/19/25<br>3/29/25<br>Team Tot                  | 1 0. 0.025 0. 0.175 0.  | 16 N: 168 us TOTAL 30 1.30 00 0.03 00 0.18 1.50 64                                | Event  Scored b  HJ  Location  Event  Scored b | NOR Dests co          | Athlete ome from CURRENT qualifyin Miles GRANT  SACH  SOUTHER  SWAC  Athlete ome from CURRENT qualifyin | RAMENTO STA                          | 7-½  ATE TFRI T  In Qual. Best  7-½       | 4/19/25<br>Feam Tot  Date  4/11/25 | ral<br>Pl. |
| Event Scored HJ SP HT LEVENT SCORED  Event Scored | NOR bests co 24 49 43 NOR  | Athlete OME From CURRENT qualifying s Donald HATFIELD JACKSON Paden LEWIS Paden LEWIS SOUTHEA Notre Dame ACC Athlete  | Yr   Season Qual. Best   | 4/19/25<br>4/19/25<br>3/29/25<br>Team Tot                  | 1 0. 0.025 0. 0.175 0.  | 16 N: 168 us TOTAL 30 1.30 00 0.03 00 0.18 1.50 64 W: 89 us TOTAL                 | Event  Scored b  HJ  Location  Event  Scored b | NOR Dests co          | Athlete ome from CURRENT qualifyin Miles GRANT  SACH  SOUTHER  SWAC  Athlete ome from CURRENT qualifyin | RAMENTO STA                          | 7-½  ATE TFRI T  In Qual. Best  7-½       | 4/19/25<br>Feam Tot  Date  4/11/25 | ral<br>Pl. |
| Event Scored HJ SP HT  Levent Scored Tooman       | NOR 49 43 NOR NOR  | Athlete OME From CURRENT qualifying s Donald HATFIELD JACKSON Paden LEWIS Paden LEWIS  SOUTHEA  Notre Dame ACC  Athlete Ome from CURRENT qualifying s               | Season Qual. Best Season  SR 2.15m 7-½  SR 18.31m 60-1  SR 64.64m 212-1  AST MISSOURI TFRI  Yr Season Qual. Best Season              | ### Date  4/19/25 4/19/25 3/29/25  Team Total              | 1 0. 0.025 0. 0.175 0.  Pl. Pts. Born                         | 16 N: 168 us TOTAL 30 1.30 00 0.03 00 0.18 1.50 64 W: 89 us TOTAL                 | Event  Scored b  HJ  Location  Event  Scored b | NOR Dests co          | Athlete ome from CURRENT qualifyin Miles GRANT  SACH  SOUTHER  SWAC  Athlete ome from CURRENT qualifyin | RAMENTO STA                          | 7-½  ATE TFRI T  In Qual. Best  7-½       | 4/19/25<br>Feam Tot  Date  4/11/25 | ral<br>Pl. |
| Event Scored HJ SP HT                             | NOR<br>bests co<br>24<br>49<br>43<br>NOR<br>bests co<br>39<br>42 | Athlete OME From CURRENT qualifying s Donald HATFIELD JACKSON Paden LEWIS Paden LEWIS  SOUTHEA  Notre Dame ACC  Athlete Ome from CURRENT qualifying s Daelen ACKLEY | Season Qual. Best Season  SR 2.15m 7-½  SR 18.31m 60-1  SR 64.64m 212-1  AST MISSOURI TERI  For Season Qual. Best Season  JR 3:39.87 | ### Date  4/19/25 4/19/25 3/29/25  Team Tot  Date  3/29/25 | 1 0. 0.025 0. 0.175 0.  Pl. Pts. Born  1 0. 0.025 0. 0.175 0. | 16 N: 168 US TOTAL 30 1.30 00 0.03 00 0.18 1.50 64 W: 89 US TOTAL 16 0.44 13 0.33 | Event  Scored b  HJ  Location  Event  Scored b | NOR Dests co          | Athlete ome from CURRENT qualifyin Miles GRANT  SACH  SOUTHER  SWAC  Athlete ome from CURRENT qualifyin | RAMENTO STA                          | 7-½  ATE TFRI T  In Qual. Best  7-½       | 4/19/25<br>Feam Tot  Date  4/11/25 | ral<br>Pl. |

1.50

NOTRE DAME TFRI Team Total



# **National TFRI Team Summary**



as of 4/22/25 12:01 AM ET

| 15          | 8        | Sam Houston   | 1 State           | е              |                    | 4        |        | 7            | 16                | <b>52</b>     | Toledo   |  |            |          |        | 3  |
|-------------|----------|---|-------------------|----------------|--------------------|----------|--------|--------------|-------------------|---------------|--|--|------------|----------|--------|----|
|             |          | Conference USA  |                   |                |                    |          | LW:    | 165          |                   |               | Independent  |  |            |          | LW:    | 13 |
|             | NQR      | Athlete   |                   | on Qual. Best  | Date               | Pl. Pts. | Bonus  | TOTAL        |                   | NQR           |  | Yr Season Qual. Best   | Date       | Pl. Pts. | Bonus  | то |
| .00m        | 49       | me from CURRENT qualifying s<br>Jayden JONES                    | SO <b>10.23</b> w | (3.5)          | 3/29/25            | 0.025    | 0.01   | 0.03         | 1500m             | 43            | me from CURRENT qualifying Dominic SEREM                               | SO 3:40.07   | 4/18/25    | 0.175    | 0.13   | (  |
| .00m        | 44       | Jayden JONES  | SO 20.72          | (0.8)          | 4/12/25            | 0.025    | 0.01   | 0.03         | 5000m             | 31            | Dominic SEREM  | SO 13:33.98  | 3/29/25    | 0.175    |        |    |
| x100        | 28       | Xzamion Parker, Javain<br>Johnson, Jayden Jones, Tyriq<br>Brunn | 39.55             | (***)          | 4/19/25            | 0.8      | 0.19   | 0.99         |                   |               |  | TOLEDO TFR   | , ,        | al       |        | 1, |
|             |          |   | USTON ST          | ATE TFRI       | Team To            | tal      |        | 1.29         | 16                | :2            | Columbia   |  |            | •        |        | 1  |
|             |          | <u> </u>  |                   |                |                    |          |        |              | TO                | )3            | Ivy League   |  |            |          | LW:    |    |
| 1 E         | <u>'</u> | Manhattan   |                   |                |                    | •        |        | 27           | Event             | NOR           | , ,  | Yr Season Qual. Best   | Date       | Pl. Pts. |        |    |
| 15          | ) 7      | Metro Atlantic  |                   |                |                    |          |        |              |                   |               | me from CURRENT qualifyin  |  | Date       | FI.FIS.  | DUITUS | 10 |
|             |          |   |                   |                |                    |          |        | 132          | ▶ 1500m           | 49            | Matt GATUNE  | JR <b>3:40.34</b>  | 3/29/25    | 0.025    | 0.08   |    |
|             | NQR      |   |                   | on Qual. Best  | Date               | Pl. Pts. | Bonus  | TOTAL        | ▶ SP              | 26            | Obiora OKEKE   | SR <b>18.76m</b> 61-6¾   | 4/19/25    | 0.9      | 0.14   |    |
| orea b<br>T |          | ne from CURRENT qualifying s<br>Alexander KRISTELLER            |                   | 210.2          | 2/20/25            | 0.05     | 0.12   | 1.00         |                   |               |  | COLUMBIA TFR   | Team Tot   | al       |        | 1. |
| T           | 25<br>42 | Paul BRENNAN  | SR <b>66.82</b> m |                | 3/29/25<br>3/29/25 | 0.95     | 0.13   | 1.08<br>0.20 |                   |               |  |  |            |          |        | _  |
| ı           | 72       | I dut DICENNAIN   |                   | TAN TFRI       |                    |          |        | 1.28         | 10                | • л           | <b>Army West F</b>   | Point  |            |          |        |    |
|             |          |   | MANNA             | IAN IFKI       | eum ro             | LUI      |        | 1,20         | 16                | <b>)</b> 4    | _  | Ome  |            | •        |        |    |
| 4 4         |          | Maryland  |                   |                |                    | •        |        | <b>55</b>    |                   |               | Patriot  |  |            |          | LW:    |    |
| 16          | 0        |   |                   |                |                    |          | •      | 33           |                   | NQR           |  | Yr Season Qual. Best   | Date       | Pl. Pts. | Bonus  | TO |
|             |          | Big Ten   |                   |                |                    |          | LW:    | 105          | Scorea b  Steeple | ests co<br>35 | me from CURRENT qualifying<br>Nathan DAVIS                             | g season<br>JR 8:41.63   | 4/19/25    | 0.45     | 0.18   |    |
| vent        | NQR      | Athlete   | Yr Seaso          | on Qual. Best  | Date               | Pl. Pts. | Bonus  | TOTAL        | > Steeple         | 36            | Robby MANSE  | JR <b>8:41.63</b> JR <b>18.56m</b> 60-10 <sup>3</sup> / <sub>4</sub> | 4/19/25    | 0.45     |        |    |
| red b       | ests co  | ne from CURRENT qualifying s                                    | season            |                |                    |          |        |              | 7 31              | 30            | · · · · · · · · · · · · · · · · · · ·                                  | MY WEST POINT TFRI   |            |          |        | 1. |
| 00m         | 25       | Eric ALBRIGHT   | SR 1:47.32        |                | 4/5/25             |          | 0.32   | 1.27         |                   |               | AK   | MIT WEST POINT TER   | realli rot | ut       |        | 20 |
|             |          |   | MARYL             | AND TFRI       | Team To            | tal      |        | 1.27         | 4.0               |               | <b>Coppin Stat</b>   | Δ  |            | •        |        |    |
|             |          |   |                   |                |                    | •        |        | _            | 16                | 15            |  | C  |            |          | •      |    |
| 16          | 1        | Northwester   | n Stat            | te             |                    | `        |        | 7            |                   |               | MEAC   |  |            |          | LW:    | 16 |
| T           | _        | Southland   |                   |                |                    |          | LW:    | 154          | Event             | NQR           | Athlete  | Yr Season Qual. Best   | Date       | Pl. Pts. | Bonus  | TC |
| vent        | NOR      | Athlete   | Yr Seaso          | on Qual. Best  | Date               | Pl. Pts. |        |              |                   | ests co       | me from CURRENT qualifyin  | g season   |            |          |        |    |
|             |          | ne from CURRENT qualifying s                                    |                   | JII Quui. Desi | Date               | Pl. PlS. | DOITUS | TOTAL        | 200m              | 48            | Carl DRAKES  | SR <b>20.73w</b> (2.5)   | 3/29/25    | 0.05     |        |    |
| (100 D      | 44       | Tajae Francis, Mikkel   | 39.74             |                | 4/19/25            | 0.15     | 0.00   | 0.15         | ▶ 400H            | 43            | Jarrett GENTLES  | SR <b>51.10</b>  | 4/19/25    | 0.175    |        |    |
|             |          | Johansson, Elijah Rowe, Tavis<br>Wilson                         |                   |                | , , , ,            |          |        |              | 4x100             | 46            | Carl Drakes, Solomon<br>Hammond, Noxroy Wright,<br>Christopher Adekoya | 39.82  | 3/29/25    | 0.1      | 0.00   |    |
| J           | 32<br>40 | Randy KELLY   | JR 2.14m          | 7-1/4          | 4/12/25            | 0.6      | 0.16   | 0.76         | ▶ 4x400           | 34            | Jarrett Gentles, Carl Drakes,  | 3:07.32  | 3/29/25    | 0.5      | 0.00   |    |
| 1           |          | Roy MORRIS  | FR <b>7.60m</b>   | 24-111/4 (0.4) | 4/12/25            | 0.25     | 0.00   | 0.25         |                   |               | Daniel Cunningham, Jayeed  |  |            |          |        |    |
| J           | 40       | NORTHWE   |                   |                |                    |          |        | 1.16         |                   |               | Norbal   |  |            |          |        |    |



## **National TFRI Team Summary**



Bernard CHERUIYOT

FR 13:36.23

TULANE TFRI Team Total

as of 4/22/25 12:01 AM ET

0.2 0.11

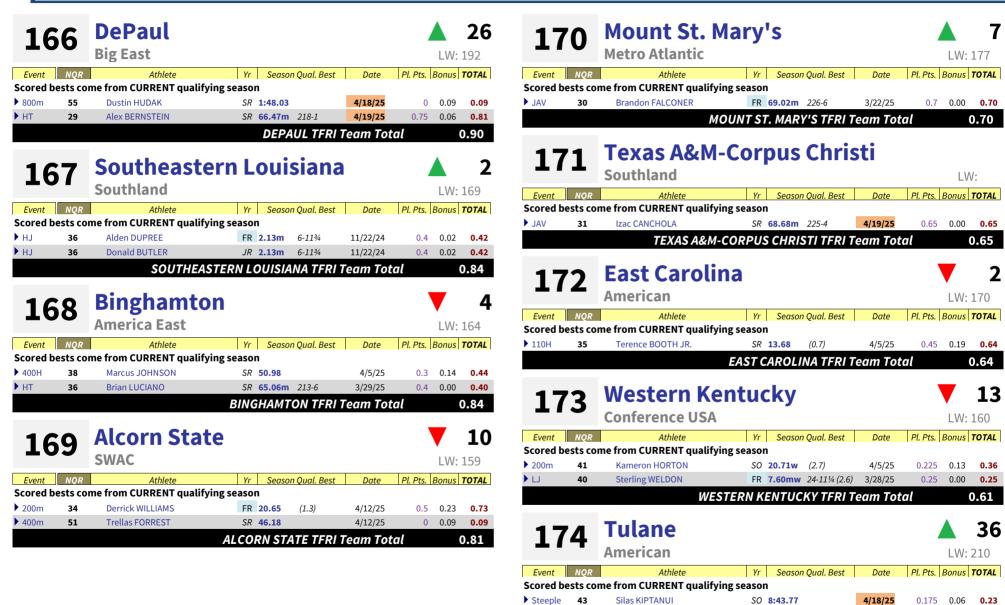
0.31

0.55

Only those who score >0.01 pts are shown

D denotes multiple-event rule in affect

#### MEN — 2025 Checkpoint #4, April 22



> 5000m



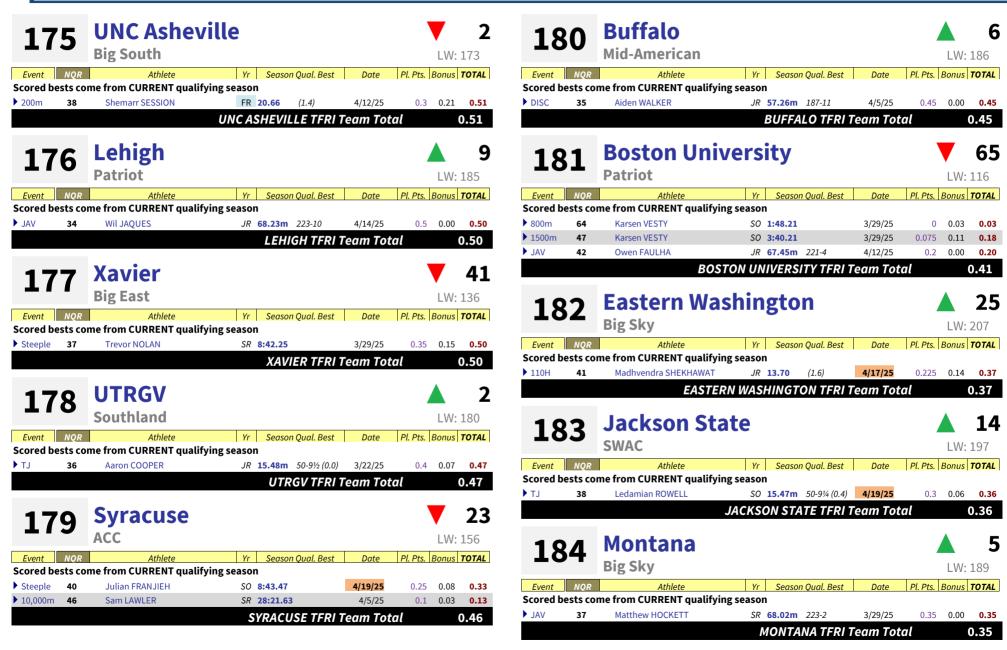
## **National TFRI Team Summary**



as of 4/22/25 12:01 AM ET

Only those who score >0.01 pts are shown

D denotes multiple-event rule in affect





# **National TFRI Team Summary**



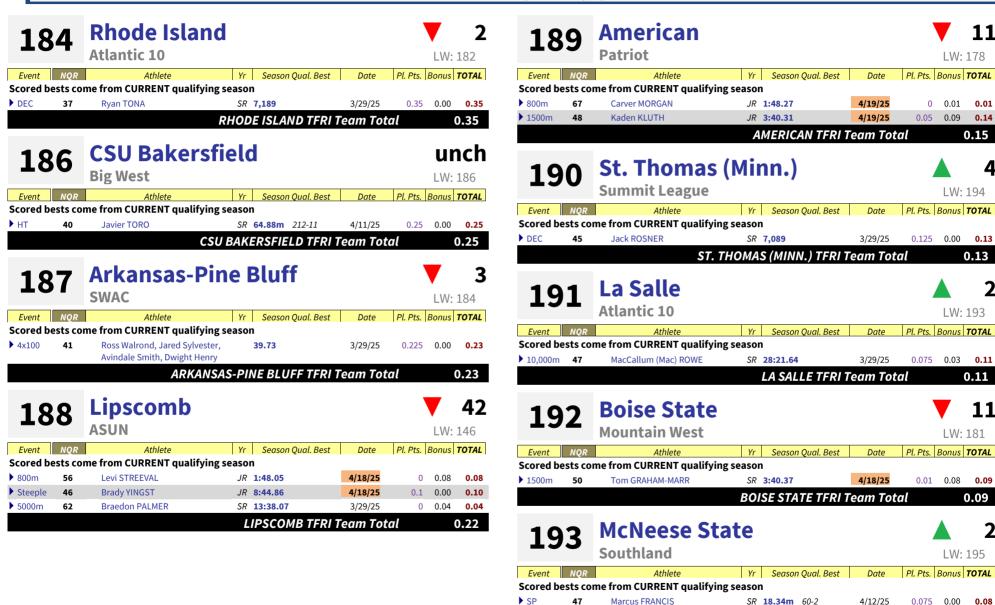
as of 4/22/25 12:01 AM ET

Only those who score >0.01 pts are shown

D denotes multiple-event rule in affect

MCNEESE STATE TFRI Team Total

0.08





## **National TFRI Team Summary**



as of 4/22/25 12:01 AM ET

Only those who score >0.01 pts are shown

D denotes multiple-event rule in affect

