

# USTFCCCA NCAA Division II Outdoor Track & Field Conference TFRI Event Summary



**∕** thletic

						CA	CC			as o	f 4/1/2025 7:5	5:16 AM ET
	W	'om	en's 100 Meters					Wom	en's	400 Meter Hu	rdles	
1	Ryley DIXON		#6 Goldey-Beacom	12.38	(-0.1)	3/8	1	Brianna COATES	JR			3/22
2	Chimeremya ODOH	FR	#1 Felician	12.43	(1.0)	3/29	2	Danalee BROCK	SR	#2 Holy Family (Pa.	{2} <b>1:07.15</b>	3/22
3	Tiara CARGILL	so	#8 Dominican (N.Y.)	12.85w	(2.7)	3/29	3	Liv DREWLING	FR			3/23
4	Kahdia JONES	SR	#2 Holy Family (Pa.)	12.93	(0.2)	3/22	4	Selena ERTELL-	FR	#1 Felician	1:09.34	3/29
5	Shaquira WALCOTT	SR	#1 Felician {	2} <b>13.01</b>	(0.3)	3/29		EASLEY				
6	Eliza HILDRETH	SO	#3 Wilmington (Del.	13.02	(-1.2)	3/29	5	Jada PETERSON	FR	#2 Holy Family (Pa.	[3] <b>1:09.68</b>	3/29
7	Karla CHARDON	SR	#6 Goldey-Beacom {	2} <b>13.10</b>	(-2.1)	3/23	6	Anne NOONAN	SO	#1 Felician	{2} <b>1:10.44</b>	3/29
8	Deja CURRY	JR	#3 Wilmington (Del.{	2} <b>13.16</b>	(-0.4)	3/29	7	Zane MCNEIL	SR	#2 Holy Family (Pa.	<b>[4] 1:11.10</b>	3/29
9	Jewel	FR	#4 Georgian Court	13.25	(-2.6)	3/29	8	Mia MARTINEZ	SR	#1 Felician	{3} <b>1:12.83</b>	3/22
	PIERRECHARLES						9	Ny'jashia SMITH	SR	#6 Goldey-Beacom	{2} <b>1:14.79</b>	3/23
10	Danalee BROCK	SR	#2 Holy Family (Pa. {	2} <b>13.33</b>	(-0.7)	3/29	10	Nina	JR	#5 Jefferson (Pa.)	1:15.18	3/23
10	Brianna COATES	JR	#2 Holy Family (Pa.{	2} <b>13.33</b>	(-1.0)	3/29		CECCANNECCHIO				
	Wome	en':	s 100 Meter Huro	dles						en's 800 Meter	S	
1	Jada CARROLL	SR	#1 Felician	15.08	(0.5)	3/29	1 7	<b>'5</b> Annalee CAPUANO	JR	#5 Jefferson (Pa.)	2:16.20	3/29
2	Aarysa MOORE	SO	#1 Felician {	2} <b>15.21</b>	(0.7)	3/29	2	Imani FITZPATRICK	JR	#1 Felician	2:23.85	3/29
3	Anna-Mae NELLIS	FR	#10 Bridgeport	17.63w	(2.5)	3/29	3	Amirah BEASLEY	SR	#4 Georgian Court	2:24.01	3/22
4	Mia MARTINEZ	SR	#1 Felician {	3} <b>18.80</b>	(0.7)	3/29	4	Eliana MCNAMEE	SR	#7 Caldwell	2:27.92	3/29
5	Jessica FRONDA	JR	#5 Jefferson (Pa.)	20.72	(-1.1)	3/29	5	Maya HARPER	SO	#2 Holy Family (Pa.	2:28.13	3/22
	W	'om	en's 200 Meters				6	Jade JONES	SR	#2 Holy Family (Pa.	{2} <b>2:28.16</b>	3/22
1	Ryley DIXON		#6 Goldey-Beacom	25.38	(0.5)	3/29	7	Dayanara GRAU	SO	#7 Caldwell	{2} <b>2:28.36</b>	3/29
2	Chimeremya ODOH	FR	#1 Felician	25.90	(0.8)	3/29	8	Hannah POWELL	JR	#5 Jefferson (Pa.)	• •	3/23
3	Katelyn PERAZZIA	FR	#2 Holy Family (Pa.)	26.16	(-1.0)	3/22	9	Natalie MCFADDEN	SO			3/23
4	Chantoya THOMAS	SR	#1 Felician {	2} <b>26.31</b>	(-1.0)	3/22	10	Oriah DIEBOLD	SO	#5 Jefferson (Pa.)	{4} <b>2:30.62</b>	3/29
5	Kahdia JONES	SR			(-0.4)	3/29		W	'ome	n's 1500 Meter	rs	
6	Darrian LEWIS	JR		3} <b>26.70</b>	(-1.0)	3/22	1 7	<b>1</b> Annalee CAPUANO	JR	#5 Jefferson (Pa.)	4:40.24	3/29
6	Deja CURRY	JR	#3Wilmington (Del.	26.70	(-0.2)	3/29	2	Catherine CATIPAY	SR	#1 Felician	5:00.17	3/29
8	Jewel	FR		26.73	(-0.8)	3/29	3	Hannah POWELL	JR	#5 Jefferson (Pa.)	{2} <b>5:00.86</b>	3/23
	PIERRECHARLES						4	Tiffany BANNIING	JR	#3 Wilmington (Del	5:01.92	3/15
9	Lesedi ANYIKA	FR	#2 Holy Family (Pa. [	3} <b>27.08</b>	(-0.8)	3/29	5	Natalie MCFADDEN	SO	#5 Jefferson (Pa.)	{3} <b>5:05.09</b>	3/23
10	Eliza HILDRETH	SO	#3 Wilmington (Del.{	2} <b>27.32</b>	(-0.2)	3/23	6	Amy CHOMO	JR	#3 Wilmington (Del	.{2} <b>5:11.23</b>	3/29
	W	'om	en's 400 Meters				7	Angie CHOMO	SO	#3 Wilmington (Del	.{3} <b>5:13.52</b>	3/23
1	Chantoya THOMAS	SR	#1 Felician	58.84		3/22	8	Rebecca DALTON	JR	#9 Chestnut Hill	5:14.41	3/29
2	Mia MARTINEZ	SR		2} <b>59.77</b>		3/29	9	Audrey PHAM	JR	#5 Jefferson (Pa.)	<b>[4] 5:17.69</b>	3/29
3	Liv DREWLING	FR		1:00.02		3/29	10	Sammy BANNING	JR	#3 Wilmington (Del	.{4} <b>5:27.49</b>	3/23
4	Darrian LEWIS	JR	-	3}1:00.09		3/29		We	ome	n's Steeplecha	se	
5	Ryley DIXON	FR		2}1:00.68		3/23	1 5	9 Natalie MCFADDEN	_	#5 Jefferson (Pa.)	11:41.29	3/29
6	Kelisa BECKETT	FR				3/29	2	Rebecca DALTON		#9 Chestnut Hill	12:40.96	3/29
7	Maya HARPER	so				3/29	3	Tahasia THOMAS	SR	#1 Felician	14:07.89	3/29
8	Deja CURRY	JR	#3 Wilmington (Del.			3/15	4	Gabby HASSLER	SO	#9 Chestnut Hill	{2} <b>14:41.17</b>	3/29
9	Zane MCNEIL		#2 Holy Family (Pa.{			3/29	5	Ny'jashia SMITH	SR	#6 Goldey-Beacom	14:43.56	3/23
10	Kathleenjoy GORDON			1:02.73		3/29				-		•



## **Conference TFRI Event Summary**



JR #2 Holy Family (Pa.) 9.00m 29-6½ (0.0) 3/29



					CA	CC	:			as of	f 4/1/2025	7:55:16 A	м ет
	W	ome	en's 5000 Meter	'S				W	ome	en's 4x400 Rela	У		
1	Sydney WATTS	SR	#9 Chestnut Hill	18:35.45	3/29	1	54	#Type!		#1 Felician	3:59.44		3/29
2	Tiffany BANNIING	JR	#3 Wilmington (Del.	18:48.15	3/15	2	72	#Type!		#2 Holy Family (Pa.)	4:04.03		3/29
3	Sammy BANNING	JR	#3 Wilmington (Del.	{2} <b>19:37.90</b>	3/15	3	97	#Type!		#7 Caldwell	4:10.96		3/29
4	Ana ESHRAGHI	SR	#5 Jefferson (Pa.)	19:46.89	3/23	4		#Type!		#3 Wilmington (Del.	4:14.94		3/29
5	Sarah LORENZ	FR	#5 Jefferson (Pa.)	{2} <b>19:59.33</b>	3/23	5		Liv Drewling,		#6 Goldey-Beacom	4:29.10		3/8
6	Audrey PHAM	JR	#5 Jefferson (Pa.)	{3} <b>20:05.50</b>	3/23			Ny'jashia Smith,					
7	Jennifer TRAN	SO	#5 Jefferson (Pa.)	{4} <b>21:42.07</b>	3/23			Aiyana Adams, Kaylah Hill					
8	Madalyn MINNICK	SR	#3 Wilmington (Del.	{3} <b>22:12.17</b>	3/15	6		#Type!		#8 Dominican (N.Y.)	4:35.06		3/29
9	Ny'jashia SMITH	SR	#6 Goldey-Beacom	22:45.95	3/23	7		Angelina Mermella,		#10 Bridgeport	4:44.23		3/29
10	Gabby HASSLER	SO	#9 Chestnut Hill	{2} <b>23:26.06</b>	3/23	•		Lynzie Lawton, Julia		Bridgeport			0,20
	Wo	me	n's 10,000 Mete	ers				Fortune, Kara					
1 63	Tiffany BANNIING	JR	#3 Wilmington (Del.	38:52.95	3/29			Sampath					
2	Cynthia DELAPAZ	SR	#1 Felician	40:38.20	3/29	8		Amirah Beasley, Samantha Lonseth,		#4 Georgian Court	5:00.71		3/22
3	Emma MCNAMEE	SR	#2 Holy Family (Pa.)	41:19.18	3/29			Jurnee Tuttle,					
4	Sarah LORENZ	FR	#5 Jefferson (Pa.)	41:41.61	3/29			Brenna Sullivan					
5	Sammy BANNING	JR	#3 Wilmington (Del.	{2} <b>42:00.35</b>	3/29			И	/om	en's High Jump	)		
6	Ana ESHRAGHI	SR	#5 Jefferson (Pa.)	{2} <b>42:14.87</b>	3/29	1	50	Sydonia TURNER	JR	#2 Holy Family (Pa.)	1.62m	5-3¾	3/22
7	Crystal MARGOTTA	FR	#1 Felician	{2} <b>45:20.12</b>	3/29	2	100	Liv DREWLING	FR	#6 Goldey-Beacom	1.57m	5-13/4	3/23
8	Kelsey PEREIRA	SR	#1 Felician	{3} <b>45:21.78</b>	3/29	3		Jada CARROLL	SR	#1 Felician	1.53m	5-1/4	3/29
9	Jennifer TRAN	SO	#5 Jefferson (Pa.)	{3} <b>45:22.24</b>	3/29	3		Aarysa MOORE	SO	#1 Felician	1.53m	5-1/4	3/29
10	Callie NEGRO	SR	#1 Felician	{4} <b>45:23.38</b>	3/29	5		Juliana DOGOSTINO	FR	#4 Georgian Court	1.51m	4-11½	3/29
	W	ome	n's 4x100 Rela	V		6		April DISLA	FR	#1 Felician	[3] <b>1.48m</b>	4-101/4	3/29
1 85	#Type!		#1 Felician	48.82	3/29	7		Savannah BOYCE	SR	#6 Goldey-Beacom	{2} <b>1.47m</b>	4-93/4	3/23
2 90	Jahtivya Williams,		#2 Holy Family (Pa.)	49.11	3/22	8		Makayla CHIARIELLO	FR	#1 Felician	{4} <b>1.42m</b>	4-73/4	3/22
	Kahdia Jones,					9		Anna-Mae NELLIS	FR	#10 Bridgeport	1.40m	4-7	3/29
	Danalee Brock, Katelyn Perazzia							И	om/	en's Long Jum	,		
3	#Type!		#8 Dominican (N.Y.)	51.34	3/29	1		Sydonia TURNER	JR			17-2¾ (0.0	) 3/29
4	Abety Kivagheni,		#10 Bridgeport	53.17	3/29	2		Angel CRUZ-	FR	#7 Caldwell	5.16m	16-11¼ (-1	. 3/29
-	Faith Hershberger,		"10 Dridgeport	33.11	3/23			FLETCHER					
	Anna-Mae Nellis,					3		Jada CARROLL	SR	#1 Felician	5.15m	16-10¾ (0.	
	Kara Sampath					4		Genesis JIMENEZ	FR	#8 Dominican (N.Y.)	4.82m	15-9¾ (-1.	
5	Jamie Rankin, Hannah Juleus,		#7 Caldwell	54.29	3/23	5		Tiara CARGILL	SO	#8 Dominican (N.Y.)	{2} <b>4.81m</b>	15-9½ (-4.	0) 3/29
	Chennaya Tschopp,					6		Mikayla HALL	JR	#2 Holy Family (Pa.)	{2} <b>4.77m</b>	15-7¾ (0.0	
	Sejadea Mincey					7		Faith HERSHBERGER	SR	#10 Bridgeport	4.44m	14-6¾ (0.0	
6	#Type!		#5 Jefferson (Pa.)	54.40	3/29	8		Ria DATTA			{2} <b>4.30m</b>	14-11/4 (-4.4	
						9		Abety KIVAGHENI	FR	#10 Bridgeport	{2} <b>4.15m</b>	13-7½ (0.0	) 3/29
								W	_	en's Triple Jum	p		
						1	48	Jada CARROLL	SR	#1 Felician	11.36m	37-31/4 (0.0	) 3/22
						2	93	Tishanna COHEN	JR	#4 Georgian Court	10.85m	35-71/4 (0.0	3/22
						3		Jewel	FR	#4 Georgian Court	{2} <b>10.72m</b>	35-2 (0.0)	3/22
								PIERRECHARLES					

Mikayla HALL

## **Conference TFRI Event Summary**

CACC



as of 4/1/2025 7:55:17 AM ET

		l l	Voi	nen's Shot Put		
1	86	Sytieia BROWN	FR	#3Wilmington (Del. 12.46m	40-101/2	3/15
2		Kaydence FISCHER	so	#4 Georgian Court 11.52m	37-91/2	3/22
3		Jada OBEGI	JR	#3Wilmington (Del.{2}11.49m	37-81/2	3/23
4		Jourdyn RUMPH	SR	#6 Goldey-Beacom 11.34m	37-21/2	3/8
5		Anna-Mae NELLIS	FR	#10 Bridgeport 11.13m	36-61/4	3/29
6		Adrianna FODERA	FR	#4 Georgian Court {2}10.99m	36-3/4	3/29
7		Anastasia WATSON	SR	#9 Chestnut Hill 10.82m	35-6	3/29
8		Ana LOPEZ	SR	#1 Felician 10.57m	34-81/4	3/22
9		Daliana ROJAS	FR	#1 Felician {2}10.55m	34-71/2	3/22
10		Madison MCGOWAN	JR	#6 Goldey-Beacom {2} 10.46m	34-4	3/23
			W	omen's Discus		
1	68	Kaydence FISCHER	so	#4 Georgian Court 41.97m	137-9	3/29
2		Anastasia WATSON	SR	#9 Chestnut Hill 39.19m	128-7	3/29
3		Sytieia BROWN	FR	#3Wilmington (Del. 37.92m	124-5	3/23
4		Chiamaka WOKOCHA	so	#4 Georgian Court {2}37.74m	123-10	3/29
5		Jourdyn RUMPH	SR	#6 Goldey-Beacom 35.08m	115-1	3/8
6		Sabrina HALK	so	#4 Georgian Court {3}34.51m	113-3	3/22
7		Kencye SCAVELLA	FR	#8 Dominican (N.Y.) 33.41m	109-8	3/29
8		Daliana ROJAS	FR	Felician 30.77m	101-0	3/22
9		Tori BENSON	SO	#8 Dominican (N.Y.){2}29.70m	97-51/4	3/29
10		Jada OBEGI	JR	#3Wilmington (Del.{2}29.27m	96-1/2	3/29
		Į.	Voi	nen's Hammer		
1		Chiamaka WOKOCHA	SO	#4 Georgian Court 44.56m	146-3	3/29
2		Sytieia BROWN	FR	#3 Wilmington (Del. 41.59m	136-6	3/29
3		Jourdyn RUMPH	SR	#6 Goldey-Beacom 39.09m	128-3	3/23
4		Jada OBEGI	JR	#3 Wilmington (Del.{2}38.52m	126-5	3/29
5		Sabrina HALK	SO	#4 Georgian Court {2}37.28m	122-4	3/29
6		Adrianna FODERA	FR	#4 Georgian Court {3}36.91m	121-1	3/22
7		Kaydence FISCHER	SO	#4 Georgian Court {4}36.39m	119-5	3/29
8		Daliana ROJAS	FR	Felician 31.93m	104-9	3/22
9		Anna-Mae NELLIS	FR	#10 Bridgeport 30.29m	99-41/2	3/29
10		Dominque LEWIS	FR	#6 Goldey-Beacom {2}28.95m	94-11¾	3/23
			Wo	men's Javelin		
1	59	Karla CHARDON	SR	#6 Goldey-Beacom 38.88m	127-7	3/8
2	84	Ava REARDON	SO	#4 Georgian Court 36.97m	121-4	3/22
3	85	Anna-Mae NELLIS	FR	#10 Bridgeport 36.92m	121-2	3/29
4	93	Trinyce SYMISTER	SO	Felician 36.62m	120-2	3/29
5		Ana LOPEZ	SR	#1 Felician {2} <b>34.70m</b>	113-10	3/22
6		Adrianna FODERA	FR	#4 Georgian Court {2}31.73m	104-1	3/29
6		Juliana DOGOSTINO	FR	#4 Georgian Court {2}31.73m	104-1	3/29
8		Erin MCCARTHY	JR	#9 Chestnut Hill 27.33m	89-8	3/29
8		Morgan DOLAGHAN	FR	#7 Caldwell 27.33m	89-8	3/29
10		Trinity FORTUNE-	FR	#3 Wilmington (Del. 25.63m	84-11/4	3/23
		MEDINE				



### **Conference TFRI Event Summary**



iniar y

	`					CC	ΆA	١			as of 4/1/2025 7:55:17 AM E	Т
	W	om	en's 100 Meters						Wom	en':	s 400 Meter Hurdles	
1 7	Amari WEATHERFORD			11.49w	(2.1)	3/28	1	3	Rasha BADRANI	JR		/28
2 10	Hailey HUNT	SR	#2 Cal State San Be(2):	11.56	(1.5)	3/22	2	18	Mila REAL	SO	#5 Stanislaus State 1:01.27	/29
	Rionna WALLACE	JR	#5 Stanislaus State	11.78w	(2.7)	3/1	3	44	Tianna JARDSTROM	SR	#1 Cal Poly Pomona 1:03.98	3/8
4 29	Alexandra ACKERMAN	SR	#2 Cal State San Be(3):	11.81	(1.5)	3/22	4	54	Dalia ROMO	JR	#8 Cal State LA 1:04.48 2,	/28
5 <b>61</b>	Samira STEVENSON	FR	#1 Cal Poly Pomona :	12.00	(1.8)	3/8	5	84	Taylar YOST	SR	#10 Cal State Monter 1:05.59 3,	/15
6 <b>92</b>	Mina TSAI	SR	#7 SF State	12.14	(0.0)	2/22	6	91	Paula ROMO	JR	#8 Cal State LA {2} 1:05.96	3/8
6 <b>92</b>	Ta'Ahjah FANN	FR	#1 Cal Poly Pomona{2}:	12.14	(2.0)	3/28	7		Sydney LOPES	SR	#6 Sonoma State 1:06.42 3,	/22
8	Neshara SMITH	JR	#1 Cal Poly Pomona(3):	12.19	(1.2)	2/22	8		Shaylynn WYNN	SR	#5 Stanislaus State {2} 1:06.71 2	/22
9	Emmerson WIGGINS	FR	#8 Cal State LA	12.31	(0.9)	2/22	9		Keneyia HALL	FR	#1 Cal Poly Pomona{2} 1:07.08 3,	/22
10	Madi MONROE	JR	#3 Chico State	12.32w	(2.2)	3/8	10		Lydia BINGER	SR	#7 SF State 1:07.21 3	/22
	Wome	en's	100 Meter Hurdl	es					И	/om	en's 800 Meters	
1 3	Neshara SMITH	JR	#1 Cal Poly Pomona	13.65w	(2.1)	3/8	1	16	Annie WILD	SO	#5 Stanislaus State 2:10.37 3/	/29
2 <b>42</b>	Shaylee MUTKA	SO	#4 Cal State San Ma	14.59	(2.0)	3/28	2	18	Jenna RODRIGUEZ	JR	#9 Cal State East Ba 2:10.54	3/8
3 <b>85</b>	Natalie MUSE	SR	#3 Chico State	14.97	(1.7)	3/8	3	29	Arissa HATCHER	JR	#1 Cal Poly Pomona 2:11.78 3/	/22
4 90	Mila REAL	SO	#5 Stanislaus State	15.00w	(3.3)	3/1	4	43	Rachel HOOPS	FR	#10 Cal State Monter 2:13.95 3	/22
4 90	Kathryn RUST	JR	#6 Sonoma State	15.00	(0.0)	2/21	5	49	Crystal HERNANDEZ	SO	#5 Stanislaus State {2} 2:14.42 2	/22
6	Grace KASBERGER	SR	#11 Cal Poly Humbol	15.20	(1.1)	3/6	6	53	Kai MARROQUIN	JR	#2 Cal State San Bei 2:14.70 3/	/28
6	Lydia BINGER	SR		15.20w	(3.0)	3/1	7	60	Sienna BIANCHI	SO	#3 Chico State 2:15.34 3	/22
8	Sarah LINDENTHAL	SR	#1 Cal Poly Pomona(2):	15.27	(1.0)	3/28	8	66	Sidney GARCIA	JR	#3 Chico State {2}2:15.76 3,	/22
9	Talynn SCHROEDER	JR	#7 SF State {2}:	15.46	(1.1)	3/8	9		Yasmeen DELGADO	JR	#1 Cal Poly Pomona{2}2:17.90	/28
10	Chris ROBERDS	SR	#11 Cal Poly Humbol{2}:	15.59	(1.3)	3/8	10		Devianna SALCEDO	SR	#5 Stanislaus State {3}2:18.13 3/	/29
	W	om	en's 200 Meters						W	ome	en's 1500 Meters	
1 6	Amari WEATHERFORD	SR	#2 Cal State San Be	23.41	(1.2)	3/22	1	39	Tessa VASQUEZ	SO	#5 Stanislaus State 4:35.08 3/	/29
2 14	Hailey HUNT	SR	#2 Cal State San Be(2):	23.79	(1.2)	3/22	2	45	Artana NICE	FR	#11 Cal Poly Humbol <b>4:35.94</b> 3,	/22
3 <b>35</b>	Jessica JAMES	JR	#1 Cal Poly Pomona	24.31	(0.9)	2/28	3	46	Crystal HERNANDEZ	SO	#5 Stanislaus State {2} 4:35.95 3/	/29
4 75	Rionna WALLACE	JR		24.75	(0.1)	3/8	4	54	Rachel HOOPS			/22
5	Alexandra ACKERMAN	SR	#2 Cal State San Be(3):		(-1.7)	3/28	5	63	Sienna BIANCHI			/22
6	Cierra ELLIS	JR	#2 Cal State San Be(4):	24.98	(0.2)	3/28	6	80	Iresh MOLINA			3/8
7	Coryssa HOPE	SO	#2 Cal State San Be{5}	25.08	(-1.7)	3/28	7	84	Jade KINGSTON			/28
8	Adriana HEWITT	FR		25.20w	(4.0)	3/22			Kaya SCUBA			/22
9	Emmerson WIGGINS	FR		25.38	(-0.8)	3/22			Della MOLINA			3/8
10	Mia ROBERTS	SO	#11 Cal Poly Humbol	25.49w	(2.1)	3/8	10		Devianna SALCEDO	SR	#5 Stanislaus State {3} 4:44.36 2	/22
			en's 400 Meters							_	n's Steeplechase	
1 6	Rasha BADRANI	JR		54.67		3/28	1	8	Miranda PALACIOS			3/8
1 6	Alexis WHITE	SR		54.67		3/22			Galilea JIMENEZ		_	/28
3 10			_	54.92		3/22			Daisy SALINAS	SR		3/8
	Jenna RODRIGUEZ	JR		56.76		3/22			Jordan DENNERT			/28
	Prishencia NNOHAM	SR	#2 Cal State San Be(2)!			3/8			Olivia BESCHORNER			/22
	Briana MILLER	JR	#2 Cal State San Be(3)!			3/22			Julia BUTLER			3/8
7	Coryssa HOPE	SO	#2 Cal State San Be(4)			3/8	7		Cozette WOOD			/28
8	Adriana HEWITT	FR	. ,			3/28			Hannah AMUNDSEN			3/8
9	Danielle BACON	SR		58.11		3/1			Maya CENTENO			3/8
10	Arissa HATCHER	JR	#1 Cal Poly Pomona{2}!	58.31		2/28	10	87	Danielle YOST	SR	#10 Cal State Monter{4} <b>12:03.26</b> 3,	/22



Dalia Roma, Paula

Romo

### **USTFCCCA NCAA Division II Outdoor Track & Field**

## **Conference TFRI Event Summary**



**Athletic** 

					СС	ΑÆ	١			as of	4/1/2025	7:55:17	AM ET
	W	ome	en's 5000 Meters	:				W	ome	en's 4x400 Relay	,		
2 <b>12</b> 3 <b>17</b>	Della MOLINA I Iresh MOLINA Vivian MARTINEZ	SO	#3 Chico State  #3 Chico State {2  #1 Cal Poly Pomona	16:32.76 2}16:44.55 16:50.36	3/22 3/22 3/21	1	6	Prishencia Nnoham, Coryssa Hope, Amari Weatherford, Alexis White		#2 Cal State San Be	3:41.95		3/22
5 <b>41</b>	Jade KINGSTON Yahaira ZUNIGA Miranda PALACIOS		#1 Cal Poly Pomona{2 #5 Stanislaus State #1 Cal Poly Pomona{3	17:16.75	3/21 3/1 3/21	2	17	Trinity Moseby, Arissa Hatcher, Jordan Garcia, Jessica James		#1 Cal Poly Pomona	3:47.61		3/22
8 72	Artana NICE Alondra ARIAS Jacqueline SANCHEZ	JR	#11 Cal Poly Humbol  #1 Cal Poly Pomona(4  #5 Stanislaus State {2	13:40.47	3/8 3/21 <b>3/29</b>	3	22	Kristin Cole, Rasha Badrani, Clara Haungs, Adriana Hewitt		#4 Cal State San Ma	3:49.77		3/28
1 <b>1</b> 7	Kelsi HART	me FR	#6 Sonoma State  n's 10,000 Meter  #4 Cal State San Ma	35:49.82	3/22	4	36	Dalia Roma, Destiny Moedano, Paula Romo, Emmerson Wiggins		#8 Cal State LA	3:54.45		2/22
3 67	i Angela MCMANUS Itzel DEL RIO Gabriella ROMERO	SO FR		338:58.01 40:22.39	3/8 3/28 3/28	5	44	Danielle Bacon, Sidney Garcia, Kaitlyn Gonzales, Madi Monroe		#3 Chico State	3:56.78		3/22
1 6	Alexandra Ackerman, Coryssa Hope, Amari Weatherford, Hailey Hunt	om	#2 Cal State San Be	_	3/22	6	53	Shaylynn Wynn, Reyna Dismukes, Rionna Wallace, Mila Real		#5 Stanislaus State	3:59.24		2/22
2 11	Trinity Moseby, Ta'Ahjah Fann, Jessica James, Hannah Luster		#1 Cal Poly Pomona	46.02	3/28			Simryn Parikh, Nelly Isidro, Victoria Hyatt, Jenna Rodriguez Leloni Ervin, Alyssa		#9 Cal State East Ba #12 Cal State Domins	4:00.79		3/15
3 66	Mila Real, Rionna Wallace, Shaylynn Wynn, Reyna		#5 Stanislaus State	48.27	3/29	٥	75	Meeks, Christine Duarte, Hanna Espinoza Mia Cecilio, Katie		#6 Sonoma State	4:05.69		3/22
4 67	Dismukes  ' Cyvanna Bowen, Raisa Miller, Teloni Ervin, Alyssa Meeks		#12 Cal State Dominş	48.34	3/8			Sheldon, Sydney Lopes, Delaney Browr Cassidy Andreadakis,	า	#10 Cal State Monter	4:09.15		3/22
5 <b>77</b>	Tianna Thompson, Madi Monroe, Kaitlyn Gonzales, Morgan		#3 Chico State	48.57	3/1			Kayla Young, Taylar Yost, Rachel Hoops	/om	en's High Jump			
6 <b>78</b>	Greene  Kylie Atteberry, Clara Haungs, Taylor Gomez, Aubri Le		#4 Cal State San Ma	48.62	2/22	1	27	Allie GOETZ Samone CABLE Amber WALKER	FR	#3 Chico State  #4 Cal State San Ma  #6 Sonoma State	1.65m 1.65m 1.63m	5-5 5-5 5-4 <sup>1</sup> / <sub>4</sub>	2/23 2/28 3/8
7 82	Mina Tsai, Zyah Harris-Bazuaye, Inelaboh Ajayi, Myla Easley		#7 SF State	48.78	2/22	5	86 90	Aaliyah MENDOZA Sabrina CARLE-PARRA Jazmine SEVERO Emily NGLIVEN	SO	#7 SF State #6 Sonoma State {2	1.62m 1.59m 2}1.58m	5-3¾ 5-2½ 5-2¼ 5-1¾	3/28 3/22 3/8
8 88	Katie Sheldon, Aniaya Bishop, Delaney Brown, Mia Cecilio		#6 Sonoma State	48.96	3/15	8 9		Sarah LINDENTHAL Catlin ALEXIS Annabelle LOW	SR SR JR	#1 Cal Poly Pomona{2 #9 Cal State East Ba	2} <b>1.56m</b>	5-1 <sup>1</sup> / <sub>4</sub> 5-1 <sup>1</sup> / <sub>4</sub> 5-1 5-1/ <sub>2</sub>	3/28 3/8 3/29 2/21
9 91	Ski'lar Wallace, Emmerson Wiggins,		#8 Cal State LA	49.18	2/22								



FR #1 Cal Poly Pomona 12.19m 40-0

FR #6 Sonoma State {2}11.52m 37-9½

**12.00m** 39-4½

{2}**11.33m** 37-21/4

**11.31m** 37-11/4

SO #7 SF State

Mayra MEJIA HALLER SR #2 Cal State San Be(2) 11.89m 39-1/4

SR #8 Cal State LA

JR #3 Chico State

Mi'ah MOLETTE

Kennedi JONES

Vanessa PORTILLO

Breeanna BROWN

Tesa LIUFAU

9

10

### **Conference TFRI Event Summary**



**Athletic** 

as of 4/1/2025 7:55:17 AM ET

-									_						
		И	om/	en's Pole Vault								men's Discus			
1	23	Isabelle CARREON	SR	#1 Cal Poly Pomona	3.78m	12-4¾	3/8	1	52	Angelina ESCOBAR	SR	#3 Chico State	43.00m	141-1	3/22
2	52	Janey RUBIO	SO	#3 Chico State	3.53m	11-7	3/22	2	55	Isabelle CAMPOS	JR	#1 Cal Poly Pomona	42.91m	140-10	2/28
3	54	Katie SNEDDEN	FR	#6 Sonoma State	3.50m	11-5¾	3/8	3	92	Liz GHAZANCHIAN	SR	#2 Cal State San Be	40.78m	133-10	3/22
4	73	Kendra WILLIAMS	FR	#1 Cal Poly Pomona{2	} <b>3.48m</b>	11-5	3/8	4	99	Ariyah FORD	JR	#6 Sonoma State	40.52m	132-11	3/8
5	91	Alexis WACHOWSKI	SO	#7 SF State	3.35m	10-11¾	2/22	5		Cynthia HURTADO	SR	#1 Cal Poly Pomona	2} <b>40.40m</b>	132-7	2/22
6		Katarina	FR	#9 Cal State East Ba	3.23m	10-7	3/22	6		Sinaiah POINTER	SO	#8 Cal State LA	40.31m	132-3	3/8
		MUELLERLEILE						7		Miranda OWEN	JR	#2 Cal State San Be{	2} <b>35.82m</b>	117-6	2/28
7		Kailey FRYE	SR	#4 Cal State San Ma		10-2¾	3/28	8		Melina JONES	FR	#6 Sonoma State {	2} <b>35.40m</b>	116-2	3/8
7		Shannon GAITAN	JR	#1 Cal Poly Pomona(3	•	10-23/4	3/28	9		Rebecca HAMPTON	SR	#6 Sonoma State {	3} <b>35.09m</b>	115-2	3/8
9		Kali DICKENSON	FR	•	}3.06m	10-1/2	3/8	10		Frayda LEMAS	FR	#4 Cal State San Ma	34.97m	114-9	3/29
10		Samantha RODRIGUEZ	SO	#6 Sonoma State {2	!}3.05m	10-0	3/8				Wor	nen's Hammer			
			<b>.</b>	anla Lang Lugan				1	25	Alexis NINO	JR	#5 Stanislaus State	52.50m	172-3	3/1
				en's Long Jump	C 25	20 61/ /0	0) 2/0	2	54	Mi'ah MOLETTE	FR	#1 Cal Poly Pomona	49.58m	162-8	3/8
1		Jonon YOUNG		#8 Cal State LA	6.25m	20-61/4 (0.	,	3	63	Ariyah FORD	JR	#6 Sonoma State	48.91m	160-6	3/15
2		Neshara SMITH	JR	#1 Cal Poly Pomona	5.77m	18-111/4 (2		4	74	Sage COYLE	SR	#3 Chico State	48.10m	157-10	3/8
3		Autumn SHOMAKER		#4 Cal State San Ma	5.67m	18-71/4 (1.	•	5	84	Angelina ESCOBAR	SR	#3 Chico State {	2} <b>47.30m</b>	155-2	3/8
4		Kelsey EHINLAIYE	JR	, ,	•			6	96	Cynthia HURTADO	SR	#1 Cal Poly Pomona	2} <b>46.77m</b>	153-6	2/22
5		Megan CARRIGAN	FR	#1 Cal Poly Pomona(3	•	18-3¾ (0.	, 0,0	7		Bianca TOWNSEND	JR	#1 Cal Poly Pomona	3} <b>46.55m</b>	152-9	3/8
6		Reyna DISMUKES	SR	#5 Stanislaus State		18-31/4 (1.		8		Vanessa PORTILLO	SR	#8 Cal State LA	46.40m	152-3	2/22
7		Nyah PAULDING	JR	#1 Cal Poly Pomona(4	-	18-1 (1.9)		9		Isabelle CAMPOS	JR	#1 Cal Poly Pomona	4} <b>45.64m</b>	149-9	2/22
8		Emily NGUYEN	SR	#2 Cal State San Be		17-11½ (-		10		Kyra TOGNI	JR	#6 Sonoma State {	2} <b>44.95m</b>	147-6	3/1
9		Julia CARMONA	FR	#9 Cal State East Ba		17-10¾ (					Wo	men's Javelin			
9	84	Hannah LUSTER	SO	#1 Cal Poly Pomona [5	3 <b>5.45mw</b>	17-10¾ (2	2.5 2/28	1	45	Rachelle ZILAVEC	SR		39.77m	130-6	3/8
		We	ome	en's Triple Jump				2		Jessi RAE FLYNN	FR		35.99m		2/23
1	22	Natalie LIN	SR	#1 Cal Poly Pomona	11.71m	38-5 (0.0)	3/28	3		Emily NGUYEN	SR				2/22
2	27	Jordyn BROOKS	SO	#4 Cal State San Ma	11.59m	38-1/4 (1.0	) 3/29	4		Vanessa PORTILLO		#8 Cal State LA	35.31m		3/22
3	29	Julia CARMONA	FR	#9 Cal State East Ba	11.58m	38-0 (0.2)	3/22	5		Amelia ADAMSON	SR	#1 Cal Poly Pomona			3/28
4	42	Essence JACKSON	JR	#7 SF State	11.44m	37-6½ (0.	0) 3/22	6		Jaclyn BROWN	SR	-			3/8
4	42	Ehinomen EGHOBOR	FR	#1 Cal Poly Pomona{2	2} <b>11.44</b> m	37-6½ (0.	9) 3/22	7		Daeja DOWNING	FR		2} <b>32.78m</b>		2/23
6	58	Andrea ALVARADO	JR	#4 Cal State San Ma{2	} <b>11.23</b> m	36-101/4 (0	0.0 3/8	8		Rebecca HAMPTON	SR	#6 Sonoma State	32.09m		3/1
7	68	Aliyah RATCLIFFE	FR	#4 Cal State San Ma{3	} <b>11.15</b> m	36-7 (0.0)	3/29	9		Grace KASBERGER		#11 Cal Poly Humbol			3/1
8	73	Cecille LIGHTBOURN	FR	#8 Cal State LA	11.08m	36-41/4 (0.	0) 2/28	10		Katie SHADRICK		#1 Cal Poly Pomona			3/28
9	77	Emily NGUYEN	SR	#2 Cal State San Be	11.03mv	v 36-2¼ (2.	<i>2)</i> 3/8	10						30 4	3/20
10	81	Shaylee MUTKA	so	#4 Cal State San Ma{4	}10.99m	36-¾ (1.8	3/28	Ļ				en's Heptathlon			2/0
			Nor	nen's Shot Put						Grace KASBERGER		#11 Cal Poly Humbol	4,410		3/6
1	17	Gianna FRANK	_	#2 Cal State San Be	13.79m	45-3	3/22			Natalie MUSE		#3 Chico State	4,312		2/21
2	54	Sinaiah POINTER		#8 Cal State LA	12.82m		2/28			. Kathryn RUST	JR	_	3,980		2/21
3		Alexis NINO	JR	#5 Stanislaus State	12.53m		3/29	4	40	Annabelle LOW	JR	#3 Chico State {	2} <b>3,773</b>		2/21
4	85	Ariyah FORD	JR	_	12.48m	40-111/2	3/15								

2/28

3/22

3/22

3/1

2/22

3/22

**CCAA** 







						CI	AΑ			as of	4/1/2025 7:55	5:17 AM ET
	И	/om	en's 100 Meters					Wome	en':	s 400 Meter Hur	dles	
1	Ziyah ETCHISON	SO	#1 Fayetteville Stat	12.18	(1.3)	3/22	1	<b>71</b> Layla SIMPSON	JR	#2 Winston-Salem S	1:05.18	3/22
2	Jadah RASOOL	SO	#3 Claflin	12.26	(0.0)	3/22	2	<b>86</b> Pheijana BURNSIDE	JR	#3 Claflin	1:05.68	3/22
3	Lydia CHAPPLE	SR	#2 Winston-Salem \$	12.28w	(2.1)	3/22	3	94 Faith JONES	FR	#3 Claflin	[2] <b>1:05.99</b>	3/22
4	Ty'kira GARRETT	SO	#4 Livingstone	12.40	(0.6)	3/22	4	Amani ADAMS	JR	#10 Lincoln (Pa.)	1:06.94	3/29
5	Kayla LEE	SR	#6 Virginia Union	12.43	(-1.0)	3/21	5	Shaneil JOHNSON	SO	#5 Shaw	1:07.36	3/8
6	Christal ROLACK	JR	#6 Virginia Union {2	2} <b>12.48</b>	(1.2)	3/21	6	Rihan PRICE	FR	#9 Johnson C. Smit	1:08.36	3/22
7	Isis COVINGTON	SO	#5 Shaw	12.49	(0.1)	3/8	7	Jonnica FULLER	SR	#3 Claflin	[3] <b>1:08.77</b>	3/22
7	Eden RAMIREZ	SO	#8 Virginia State	12.49	(0.5)	3/22	8	Khrisalyn KEGLER	JR	#11 Bluefield State	1:09.57	3/29
9	Aleisia ROBINSON	SO	#4 Livingstone { [	2}12.50	(1.6)	3/22	9	Gabrielle FREEMAN	FR	#8 Virginia State	1:10.59	3/22
10	Jayla WILLIAMS	JR	#1 Fayetteville Stat{	2} <b>12.52</b>	(1.1)	3/22	10	Sanai PHILLIPS	so	#1 Fayetteville Stat	1:10.72	3/22
	Wom	en's	100 Meter Huro	dles				W	'om	en's 800 Meters	;	
1 2	6 Obiageli AKUBUDE	SO	#3 Claflin	14.37	(0.2)	3/22	1	Trinity BUMBRY	JR	#4 Livingstone	2:21.88	3/29
2 8	8 Jaelynn WYNDER-	JR	#8 Virginia State	14.99w	(2.3)	3/22	2	Elicia BRYANT	SO	#2 Winston-Salem S	2:22.10	3/22
	HILL						3	Toni MIDDLEBROOKS	SO	#6 Virginia Union	2:28.68	3/29
3	Jhourni EASON			2} <b>15.39</b>	(0.2)	3/22	4	Madison MORGAN	FR	#10 Lincoln (Pa.)	2:28.76	3/29
4	Tanzania	SO	#1 Fayetteville Stat	15.53	(-0.3)	3/22	5	Precious DURAND	FR	#9 Johnson C. Smit	2:29.07	3/29
_	WASHINGTON		#0. r · · · · · · · · · · · · · · · · · ·	2) 4 = =0	/2.21	2/22	6	Rainn SHEPPARD	so	#2 Winston-Salem S	[2] <b>2:30.42</b>	3/22
5	Jada STARKS	SO	_	2} <b>15.79w</b>	(2.3)	3/22	7	Jasmine YOUNG	SO	#3 Claflin	2:31.76	3/22
6	Rihan PRICE	FR	#9 Johnson C. Smitl		(0.8)	3/22	8	Tinasia DAVIS	SR	#2 Winston-Salem S	[3] <b>2:33.60</b>	3/29
7	Morgan COVERSON- SPRINGS	FR	#3 Claflin {	3} <b>16.06</b>	(0.2)	3/22	9	Camila PRIETO	FR	#5 Shaw	2:33.63	3/8
8	Amiyah MURRAY	SR	#2Winston-Salem S	16 61w	(3.8)	3/22	10	Madison MCDONALD	SR	#3 Claflin	[2] <b>2:34.55</b>	3/22
			en's 200 Meters	2010211	( and )	3/22		We	ome	en's 1500 Meter	S	
1 3	2 Janya MOORE	SO		24.23w	(2.7)	3/22	1	Brenda CHEBOI	JR	#1 Fayetteville Stat	5:01.01	3/22
	6 Asheika SMITH	SO		24.61	(1.4)	3/22	2	Ashley BELL	SO	#1 Fayetteville State	[2] <b>5:02.73</b>	3/22
	2 Morgan COVERSON-		#3 Claflin	24.85	(-0.5)	3/22	3	Trinity BUMBRY	JR	#4 Livingstone	5:10.05	3/22
	SPRINGS					-,	4	Repline CHEPTOO	JR	#1 Fayetteville Stat	[3] <b>5:20.26</b>	3/22
4	Ronee TUDOR	SR	#1 Fayetteville Stat{2	2} <b>24.95</b> w	(2.7)	3/22	5	Abijah JEPKEMBOI	SO	#6 Virginia Union	5:23.93	3/21
5	Brianna BENLOSS	SO	#2 Winston-Salem S{2	2} <b>25.05</b>	(-0.1)	3/22	6	Jaiyah NELSON	JR	#2 Winston-Salem S	5:37.25	3/22
6	Obiageli AKUBUDE	SO	#3 Claflin {2	2} <b>25.23</b>	(0.1)	3/22	7	Miranda MCLEAN	SO	#10 Lincoln (Pa.)	5:39.89	3/29
7	Kamauree RANDOLPH	1 50	#2 Winston-Salem S{3	3} <b>25.31</b>	(-0.3)	3/29	8	Camila PRIETO	FR	#5 Shaw	5:40.97	3/14
8	Ty'kira GARRETT	SO	#4 Livingstone	25.38	(-0.3)	3/29	9	Courtney GREEN	JR		[2] <b>6:08.94</b>	3/8
9	Kayla LEE	SR	#6 Virginia Union	25.44	(1.5)	3/29	10	Sharon KURUI	JR	#5 Shaw	[3] <b>6:10.14</b>	3/14
10	Brea CHILDS	FR	#3 Claflin {	3} <b>25.74</b>	(0.3)	3/22		We	ome	en's 5000 Meter	S	
	И	/om	en's 400 Meters				1	Rose MUTURI	so	#8 Virginia State	18:32.74	3/22
1 1	4 Kamani JOHNS	_	#10 Lincoln (Pa.)	55.10		3/29	2	Abijah JEPKEMBOI	SO	#6 Virginia Union	19:36.80	3/21
_	<b>7</b> Gabrielle MAYE	SO	#9 Johnson C. Smitl	57.46		3/22	3	Sharon KURUI	JR	#5 Shaw	23:57.38	3/8
3 8	9 Olivia COSBY	SO	#2Winston-Salem S	57.52		3/22	4	Nadia HERNANDEZ-	FR	#5 Shaw	[2] <b>25:48.14</b>	3/8
	9 Brea CHILDS		#3 Claflin	57.64		3/22		DAVIS				
5	Simone KELLY		#2Winston-Salem S{2			3/29		Wo	me	n's 10,000 Mete	rs	
6	Jonnica FULLER			2} <b>57.83</b>		3/22	1	Courtney GREEN	JR	#5 Shaw	50:29.67	3/8
7	Leannah JORDAN			2} <b>58.70</b>		3/29						
8	Toni MIDDLEBROOKS		, , ,	58.97		3/29						
9	Jazlynn CHURCH		_	3} <b>58.99</b>		3/29						
	Jeaneva GOLDEN											
9	-		#10 Lincoln (Pa.) {3 #1 Fayetteville Stat			<b>3/29</b> 3/22						



Brijette Basden,

Camila Prieto, Shaneil Johnson, Reginae Bastian

#5 Shaw

4:14.70

3/14

#### **USTFCCCA NCAA Division II Outdoor Track & Field**

### **Conference TFRI Event Summary**



**Athletic** as of 4/1/2025 7:55:17 AM ET CIAA Women's 4x100 Relay Women's High Jump 1 15 Domanique #2 Winston-Salem \$ 46.60 SR #1 Fayetteville Stat 1.68m 1 23 Kamauree Randolph, 3/29 5-6 3/22 KNOWLES Asheika Smith, Lydia Chapple, Brianna #8 Virginia State 2 1.56m 5-11/4 Samiya DELL 3/22 Renloss 3 Omeika HOGG #8 Virginia State {2}1.51m 4-111/2 3/22 2 **30** Malaysia Barber, #1 Fayetteville Stat 3/22 #1 Fayetteville Stat{2}1.50m 4-11 **Sheree WRIGHT** 3/22 Janya Moore, Ziyah Zoe CHESSON #2 Winston-Salem S 1.50m 4-11 4 3/29 Etchison, Ronee Tudor 6 Love RILEY #4 Livingstone 1.46m 4-91/2 3/22 #3 Claflin 47.14 3 34 Jhourni Eason, Jadah 3/22 7 Tania STARKIE #4 Livingstone {2}1.45m 4-9 3/29 Rasool, Morgan #1 Fayetteville Stat{3}1.45m 4-9 7 Kaiya WRIGHT 3/22 Coverson-Springs, Women's Long Jump **Brea Childs** 56 Charnessa REID #2 Winston-Salem S 5.58m 18-3¾ (1.2) 3/22 4 42 Aleisia Robinson, #4 Livingstone 47.39 3/22 Destiny Ross-Bates, **56** Holley JOHNSON #1 Fayetteville Stat 5.58mw 18-3¾ (4.0) 3/22 Amaya Williams, 69 Anijah MEDLEY #7 Bowie State 5.54m 18-21/4 (-0.3) 3/29 Ty'kira Garrett #4 Livingstone 17-91/2 (0.8) 3/22 **96** Destiny ROSS-BATES FR 5.42m #8 Virginia State 5 47 Eden Ramirez, 47.59 3/22 Jade LANE #6 Virginia Union 5.19m 17-1/2 (0.0) 3/21 5 Desairey Gray, Jada #2 Winston-Salem \${2}5.12m 6 Allysa FRYER 16-9¾ (1.5) 3/22 Starks, Markeria King 6 53 Aisha Carrington, #1 Fayetteville Stat{2}5.11m 16-91/4 (0.3) 3/22 #10 Lincoln (Pa.) 47.96 7 Abraonna WILLIAMS .IR 3/29 Leannah Jordan, Ida 8 Sanai FORTE FR #1 Fayetteville Stat{3}4.99m 16-41/2 (1.1) 3/22 Rose Moore, Samiya DELL #8 Virginia State 16-21/2 (0.4) 3/22 9 4.94m Sabianka Alexis **Trinity BROOKS** #2 Winston-Salem S{3}4.92m 16-13/4 (1.4) 3/22 7 73 Reyani Chance, #6 Virginia Union 48.52 3/21 Women's Triple Jump Christal Rolack, Taylor Porter, Kayla 9 Domanique SR #1 Fayetteville Stat **11.96m** 39-3 (0.5) 3/22 Lee KNOWLES Women's 4x400 Relay #9 Johnson C. Smit 31 Nijah LEWIS 11.53m 37-10 (1.5) 3/29 1 28 Simone Kelly, #2 Winston-Salem \$ 3:52.15 #3 Claflin 11.46m 37-71/4 (0.8) 3/22 3/22 39 Jhnyia KNUCKLES Asheika Smith, 55 Aria GOODE #9 Johnson C. Smitl{2} 11.29m 37-1/2 (0.0) 3/29 Daijion Lee, Olivia 10.95m 35-111/4 (0.6 3/22 84 Nariah FURR #4 Livingstone Cosby 86 Gabrielle LANIER FR #10 Lincoln (Pa.) 10.92m 35-10 (0.4) 3/29 2 **39** Jonnica Fuller, #3 Claflin 3:55.39 3/22 #2 Winston-Salem S 10.88m 35-8½ (0.7) 3/29 90 Trinity BROOKS Obiageli Akubude, Morgan Coverson-#7 Bowie State 10.82m 35-6 (0.0) 8 94 Anijah MEDLEY Springs, Brea Childs 9 **Kendal CARTER** #9 Johnson C. Smit|{3}10.73m 35-2½ (1.5) 3/22 3 52 Thomyka Valcent, #4 Livingstone 3:58.74 3/29 10 #5 Shaw Lisandra **10.49m** 34-5 (1.6) 3/8 Keneah Romney, **CONFIDENTE** Ty'kira Garrett, Women's Shot Put **Trinity Bumbry** 1 11 Yassine KAMARA #7 Bowie State **14.39m** 47-21/2 4 76 Sierrah Matthews, #1 Fayetteville Stat 3/22 3/29 Ashley Bell, Repline 2 70 Aaliyah WHYTE #1 Fayetteville Stat 12.67m 41-7 3/22 Cheptoo, Brenda #8 Virginia State 3 Janiya HARMON 12.20m 40-1/2 3/22 Cheboi 4 McKenna SWINTON FR #3 Claflin 11.76m 38-7 3/22 3/22 5 **78** Gabrielle Freeman, #8 Virginia State 4:06.85 #7 Bowie State 5 Jazmyne MCGIRT {2}**11.74m** 3/29 Desairey Gray, Jada #4 Livingstone 6 Kalia HOPSON 11.46m 37-71/4 Starks, Omeika Hogg 3/29 #5 Shaw 6 **81** Leannah Jordan, #10 Lincoln (Pa.) 4:07.03 7 Gabrielle HENRY SR 11.35m 37-3 3/29 3/29 Sabianka Alexis, #5 Shaw 8 Ashanti WRIGHT JR {2}10.94m 35-1034 3/14 Aniya Whitfield, 10.92m 35-10 9 #9 Johnson C. Smit Mikayla BALL 3/29 Jazlynn Church 10 **Dynasty ANDREWS** #11 Bluefield State 10.72m 35-2 3/29 7 90 Jailyn Johnson, Toni #6 Virginia Union 4:09.63 3/29 MiddleBrooks, Nykia Fort, Christal Rolack



## **Conference TFRI Event Summary**



**Athletic** 

CIAA

as of 4/1/2025 7:55:17 AM ET

			Wa	omen's Discus			
1	7	Yassine KAMARA	JR	#7 Bowie State	48.35m	158-8	3/29
2	89	Janiya HARMON	JR	#8 Virginia State	40.99m	134-6	3/22
3	98	Ashanti WRIGHT	JR	#5 Shaw	40.53m	133-0	3/29
4		Aaliyah WHYTE	JR	#1 Fayetteville Sta	t 38.03m	124-9	3/22
5		Oliviah GREEN	JR	#11 Bluefield State	36.10m	118-5	3/29
6		Gabrielle HENRY	SR	#5 Shaw	{2} <b>35.91m</b>	117-10	3/29
7		Paige SIMMONS- NORRIS	FR	#1 Fayetteville Sta	t{2} <b>35.24m</b>	115-8	3/22
8		Na'Shae EARLY	SR	#7 Bowie State	{2} <b>35.18m</b>	115-5	3/29
9		Mikayla BALL	FR	#9 Johnson C. Smit	34.84m	114-4	3/29
10		Zion COSBY	FR	#5 Shaw	{3} <b>33.00m</b>	108-3	3/29
			Nor	nen's Hammer			
1		Aaliyah WHYTE	JR	#1 Fayetteville Sta	t <b>41.96</b> m	137-8	3/22
2		Belvia ANN YANGUE	SO	#7 Bowie State	39.85m	130-9	3/29
3		Na'Shae EARLY	SR	#7 Bowie State	{2} <b>35.97m</b>	118-0	3/29
4		Dasani ROBINSON	SR	#7 Bowie State	{3} <b>32.49m</b>	106-7	3/29
			Wo	men's Javelin			
1		Jade LANE	SR	#6 Virginia Union	35.59m	116-9	3/29
2		Zhaire MACK	SO	#3 Claflin	32.02m	105-1	3/22
3		Cheyenne WILLIAMS	FR	#3 Claflin	{2} <b>31.83m</b>	104-5	3/22
4		Nariah FURR	SO	#4 Livingstone	30.05m	98-71/4	3/29
5		Daina MORRISON	JR	#5 Shaw	29.62m	97-21/4	3/29
6		Jazmyne MCGIRT	JR	#7 Bowie State	28.78m	94-51/4	3/29
7		Love RILEY	FR	#4 Livingstone	{2} <b>27.93m</b>	91-7¾	3/29
8		Mikel LEWIS	JR	#7 Bowie State	{2} <b>26.40m</b>	86-71/2	3/29
9		Oliviah GREEN	JR	#11 Bluefield State	25.11m	82-4¾	3/29
10		Alaina MOODY	SO	#2 Winston-Salem	S 23.97m	78-73/4	3/29



### **Conference TFRI Event Summary**



#### **Conference Carolinas**

as of 4/1/2025 7:55:18 AM ET

						iei eiic			o (iii la o			, ,	
	<u>w</u>	om	en's 100 Meter	'S					Wom	en'	s 400 Meter Hur	dles	
1 36	Eseose OKODUWA	SR	#2 Converse	11.88w	(2.1)	3/22	1	17	Isabelle FLORES	SR	#4 Belmont Abbey	1:01.25	3/29
2 37	LaSira NICHOLSON	JR	#1 Mount Olive	11.89w	(2.1)	3/22	2	70	Keianna MIMS	SO	#1 Mount Olive	1:05.16	3/29
3 <b>5</b> 4	Heavan ROBERTS	SO	#1 Mount Olive	{2} <b>11.97</b>	(1.8)	3/29	3	76	Amiliana SIMMONS	FR	#1 Mount Olive	[2] <b>1:05.30</b>	3/29
4 58	Keiarra TUTT	JR	#10 Barton	11.99	(1.1)	3/8	4		Antaja WHITEHEAD	SR	#11 Erskine	1:10.05	3/29
5 <b>63</b>	Aniya HECKSTALL	JR	#10 Barton	{2} <b>12.01</b>	(-0.1)	3/22	5		TraVon LAY	SR	#6 Southern Wesley	1:10.10	3/22
6 72	Bre'Asia ROBINSON	FR	#3 North Greenville	12.06	(1.0)	3/22	6		Brianna DAVIS	SO	#1 Mount Olive	[3]1:11.00	3/22
6 72	Sanyiah SHIELDS	FR	#1 Mount Olive	{3} <b>12.06</b>	(0.8)	3/29	7		Katlyn ROSE	SR	#3 North Greenville	1:11.01	3/22
8	Makayla WILSON	JR	#6 Southern Wesley	<b>12.19</b>	(2.0)	3/29	8		Sophie SEDESKA	SR	#11 Erskine	[2] 1:11.50	3/22
9	Jasmine BANKS	FR	#4 Belmont Abbey	12.21	(0.9)	3/29	9		Olivia WHITE	SR	#4 Belmont Abbey	[2] 1:13.66	3/14
10	Madison ROSE	SR	#7 Shorter	12.22w	(2.3)	3/22	10		Caitlin KEGHLIAN	JR	#4 Belmont Abbey	[3] <b>1:14.35</b>	3/29
	Wome	en'	s 100 Meter Hui	rdles					И	/om	en's 800 Meters	;	
1 4	Channie JEFFERSON	JR	#1 Mount Olive	13.66w	(2.1)	3/29	1		Mia ZUNIGA	SR	#4 Belmont Abbey	2:20.82	3/29
2 <b>2</b> 1	I Isabelle FLORES	SR	#4 Belmont Abbey	14.28	(0.6)	3/29	2		Linn LINDEVIK	FR	#1 Mount Olive	2:21.09	3/22
3 <b>5</b> 0	TraVon LAY	SR	#6 Southern Wesley	14.66w	(2.9)	3/29	3		Ruth SPIJKER	JR	#2 Converse	2:22.07	3/22
4 68	Tylyia TRIGGS	SR	#1 Mount Olive	{2} <b>14.80w</b>	(2.1)	3/29	4		Ermay VAZQUEZ	SO	#13 King	2:24.41c (2:24.84A)	3/22
5 <b>7</b> 1	Kiwanna PEMBERTON	SR	#1 Mount Olive	{3} <b>14.82</b>	(1.9)	3/29	5		Brynley WALRAVEN	FR	#14 Young Harris	2:25.10	3/15
6 82	2 Alexandra THOMAS	so	#4 Belmont Abbey	{2} <b>14.95</b>	(1.0)	3/29	6		Hannah HILL	SR	#3 North Greenville	2:25.41	3/22
7	Mckylee MOSBY	so	#5 UNC Pembroke	15.18	(1.9)	3/29	7		Gracie WOODS	SO	#12 Emmanuel (Ga.)	2:27.09	3/29
8	Hannah HILL	SR	#3 North Greenville	15.37	(-0.4)	3/22	8		Julia VAN DINE	SO	#3 North Greenville	[2} <b>2:27.18</b>	3/22
9	Nashari EDWARDS	FR	#7 Shorter	15.44w	(3.1)	3/9	9		Riley NICHOLSON	JR	#3 North Greenville	[3] <b>2:28.77</b>	3/22
10	Talaijah BARTLEY	FR	#2 Converse	15.47	(2.0)	3/29	10		Chloe MUMAW	JR	#11 Erskine	2:28.82	3/29
	W	om	en's 200 Meter	'S					W	om	en's 1500 Meter	S	
1 11	Futoria HARRIS	FR	#1 Mount Olive	23.68w	(2.7)	3/22	1		Ruth SPIJKER	JR	#2 Converse	4:47.63	3/14
2 16	Hannah HILL	SR	#3 North Greenville	23.88	(1.3)	3/22	2		Mia ZUNIGA	SR	#4 Belmont Abbey	4:48.24	3/29
3 26	Aniya HECKSTALL	JR	#10 Barton	24.20	(-2.2)	3/14	3		Ellie TIMMONS	FR	#3 North Greenville	4:50.53	3/8
4 30	Eseose OKODUWA	SR	#2 Converse	24.22w	(2.2)	3/29	4		Megan KNAPP	FR	#8 Lees-McRae	<b>4:51.70c</b> (4:55.30A)	3/22
5 <b>5</b> 3	Sanyiah SHIELDS	FR	#1 Mount Olive	{2} <b>24.60w</b>	(3.6)	3/29	5		Cecily ANDERTON	SO	#3 North Greenville	[2] <b>4:51.78</b>	3/8
6 <b>6</b> 3	Isabelle FLORES	SR	#4 Belmont Abbey	24.68	(0.4)	3/29	6		Lauren BEATTY	JR	#2 Converse	[2] <b>4:52.32</b>	3/14
7 65	Keiarra TUTT	JR	#10 Barton	{2} <b>24.69</b>	(-2.2)	3/14	7		Moureen KIMAIYO	SO	#5 UNC Pembroke	4:54.85	3/29
8 90	Heavan ROBERTS	SO	#1 Mount Olive	{3} <b>24.82</b> w	(2.7)	3/22	8		Ashley SOSA	SR	#2 Converse	[3] <b>4:57.53</b>	3/14
9	Katie-Marie	SO	#5 UNC Pembroke	25.23w	(3.6)	3/29	9		Morgan WHITLEY	SR	#13 King	<b>4:58.35c</b> (5:02.03A)	3/22
	SHERLOCK			(0)	(0.0)	2/22	10		Ermay VAZQUEZ	SO	#13 King	[2] <b>4:59.89c</b> (5:03.59A)	3/22
10	Jermyra BETHEL		#2 Converse	{2} <b>25.29</b> w	(2.2)	3/29			Wa	ome	n's Steeplechas	se	
	<u> </u>		en's 400 Meter				1	53	Riley SHOPE	SO	#3 North Greenville	11:40.56	3/8
1 42	2 Katie-Marie SHERLOCK	SO	#5 UNC Pembroke	56.40		3/29	2		Zoie JUSTICE	JR	#3 North Greenville	[2] 12:51.78	3/22
2 61	L Channie JEFFERSON	JR	#1 Mount Olive	56.79		2/0	3		Emma BRIGHT	SR	#3 North Greenville	[3] <b>13:30.83</b>	3/22
	2 Jermyra BETHEL		#2 Converse	57.33		3/8 <b>3/29</b>	4		Francesca DINAPOLI	SR	#4 Belmont Abbey	13:37.98	3/29
4	Kilaya LUCIEN	SO	_	58.75		3/23	5		Miranda WILKERSON	FR	#4 Belmont Abbey	[2] <b>13:52.18</b>	3/29
5	Triniti MULDROW-	FR		{2}59.59		3/29			W	om	en's 5000 Meter	S	
J	GREEN	110	Converse	(2)33.33		3/23	1		Cecily ANDERTON	SO	#3 North Greenville	18:01.42	3/22
6	Heavan ROBERTS	SO	#1 Mount Olive	{2} <b>1:00.40</b>		3/29	2		Riley SHOPE	so	#3 North Greenville	[2] 18:24.39	3/22
7	Morgan HALL		#12 Emmanuel (Ga.)	1:01.29		3/22	3		Ellie TIMMONS	FR	#3 North Greenville	[3] <b>18:24.53</b>	3/22
8	Treneice GRIMES	SR	#7 Shorter	{2} <b>1:01.57</b>		3/22	4		Merritt SMITH	JR	#6 Southern Wesley	18:31.51	3/8
9	Colette DISMUKES	SO	#11 Erskine	1:01.58		3/22	5		Lucia CENTENO	SO	#7 Shorter	18:41.28	3/22
10	Joella SMITH			{3} <b>1:01.66</b>		3/29	6		Elizabeth YOUNG	FR	#4 Belmont Abbey	<b>18:41.85c</b> (18:57.71A	1) 3/22
							7		Campbell DILLE	JR	#8 Lees-McRae	18:55.36	3/28
							8		Ermay VAZQUEZ	SO	#13 King	19:05.72	3/28
							9		Rebekah HADDAD	JR	#3 North Greenville		3/22
							10		Christiana GIDNEY	JR	#3 North Greenville	[5] <b>19:26.58</b>	3/22



### **Conference TFRI Event Summary**



3/9

3/28

#### **Conference Carolinas**

as of 4/1/2025 7:55:18 AM ET

	Woi	men's 10,000 Mete	rs					om	en's 4x400 Relay	/		
1 7	2 Moureen KIMAIYO	SO #5 UNC Pembroke	39:15.97	3/8	1		Kyla	SR	#6 Southern Wesley	1:08.72		3/22
2	Michela GRITTI	SO #5 UNC Pembroke {	2} <b>41:24.19</b>	3/8	2	80	#Type!		#7 Shorter	4:06.95		3/9
3	Cecily ANDERTON	SO #3 North Greenville	41:26.66	3/8	3	85	Katie-Marie Sherlock,		#5 UNC Pembroke	4:07.99		3/22
3	Riley SHOPE	SO #3 North Greenville	41:26.66	3/8			Ashlyn Turner, Mckylee Mosby,					
5	Rebekah HADDAD	JR #3 North Greenville	3} <b>41:26.67</b>	3/8			Taniyah Glaspie					
6	Ellie TIMMONS	FR #3 North Greenville	4} <b>41:26.70</b>	3/8	4		Sandryne Camire,		#8 Lees-McRae	4:20.98		3/28
7	Paris ALSUP	JR #3 North Greenville	5} <b>41:26.89</b>	3/8			Ellie Cobb, Keagan					,
8	Christiana GIDNEY	JR #3 North Greenville	6} <b>41:38.66</b>	3/8			Osika, Landri					
9	Julia HARGROVE	FR #14 Young Harris	42:16.45	3/15	_		Martinka		### # 1 *			2.40
10	Emma ANDERSON	FR #14 Young Harris {	2} <b>43:44.85</b>	3/15	5		Mckenna Phillips, Shamya Hudson,		#11 Erskine	4:23.69		3/8
	Wo	omen's 4x100 Relay	/				Colette Dismukes,					
1 <b>1</b>	6 LaSira Nicholson, Futoria Harris, Heavan Roberts, Haniyyah Johnson	#1 Mount Olive	46.21	3/22	6		Antaja Whitehead Cecily Anderton, Riley Shope, Kaylee	,	#3 North Greenville	4:31.98		3/8
2 2	8 Kamille Cunningham,	#2 Converse	46.84	3/29			Copeland, Michaela Lanier					
	Triniti Muldrow- Green, Jermyra Bethel, Eseose Okoduwa	converse	10.0	3/23	7		Harper Hubbard, Brynley Walraven, Piper Marsingill, Ashley Mendoza		#14 Young Harris	4:33.39		3/29
3 <b>3</b>	6 Savannah Welch,	#7 Shorter	47.18	3/9	8		#Type!		#9 Francis Marion	4:35.76		3/8
	Trinity Gegory, Madison Rose, Tracey Yelegoiyee				9		Bailee Stanley, Rayven Thurston, Gracie Woods,		#12 Emmanuel (Ga.)	4:50.58		3/9
4 6	<b>1</b> #Type!	#10 Barton	48.15	3/8			Morgan Hall					
5 <b>6</b>	5 Destiny James,	#3 North Greenville	48.20	3/22			И	/om	en's High Jump			
	Hannah Hill, Shachiah Paul,				1	63	Aukeyonna SIMS	FR	#9 Francis Marion	1.60m	5-3	3/8
	Bre'Asia Robinson				1	63	Shamya HUDSON	FR	#11 Erskine	1.60m	5-3	3/22
6 <b>7</b>	<b>0</b> Jasmine Banks,	#4 Belmont Abbey	48.43	3/14	1	63	Janara BRYANT	FR	#1 Mount Olive	1.60m	5-3	3/29
	Isabelle Flores, Ella Feehan, Alexandra Thomas				4		Kamille CUNNINGHAM	SO	_	1.56m	5-11/4	3/22
7 8	O Kyla Johnson,	#6 Southern Wesley	48.72	3/29	5		Keagan OSIKA	JR	#8 Lees-McRae	1.55m	5-1	3/28
, 0	Makayla Wilson,	" Southern Westey	40.12	3/23	5		Fina MOCHI	SO		1.55m	5-1	3/14
	Cianna Laginestra,				7		Hannah HILL	SR		1.54m	5-1/2	3/8
	TraVon Lay				8		Janyia PINCKNEY	SR		2} <b>1.51m</b>	4-11½	3/22
8 9	7 Valasha Carter, Morgan Hall, Rayven	#12 Emmanuel (Ga.)	49.59	3/29	9		Lanessa BRYSON		#5 UNC Pembroke	1.50m	4-11	3/29
	Thurston, Alexis				9		Iyana COATS		#10 Barton	1.50m	4-11	3/8
	Wilcher				9		Ann THIERFELDER		#4 Belmont Abbey {		4-11	3/29
9	Sandryne Camire,	#8 Lees-McRae	49.96	3/28	9		Katelynn ROBERTS	FR	•		4-11	3/8
	Landri Martinka,				9		Haley KELLS	SR		•	4-11	3/29
	Keagan Osika, Symone Taylor				9		D'asia THOMAS	JR		3} <b>1.50m</b>	4-11	3/22
10	Meri Johnson, Meya	#9 Francis Marion	52.51	3/22				_	ien's Pole Vault			
	McKinney, Shenique			·		74	Rileigh LACY	JR		3.45m	11-3¾	3/22
	Muldrow, Aukeyonna				2		Carina FIORUCCI	SO		3.30m	10-93/4	3/22
	Sims				3		Allison IRICK		#2 Converse	3.08m	10-11/4	3/14
					4		Ava LABRANT		#6 Southern Wesley	3.05m	10-0	3/22
					5		Fina MOCHI	SO	#4 Belmont Abbey	2.93m	9-71/4	3/14
					6		Jocelyn WALKER	JR		2.90m	9-61/4	3/28
					7		Jenna ROLEN	SR		2.85m	9-41/4	3/22
					8		Tori THOMPSON	JR	#4 Belmont Abbey {	2} <b>2.80m</b>	9-21/4	3/29

9

10

Tracey YELEGOIYEE

Elizabeth BUTLER

FR #7 Shorter

FR #13 King

{2}2.68m

2.45m

8-91/2

8-1/2



### **Conference TFRI Event Summary**



#### **Conference Carolinas**

as of 4/1/2025 7:55:18 AM ET

		W	'om	en's Long Jum	р						Won
1	26	Haniyyah JOHNSON	JR		5.69m	18-8 (1.0)	3/29	1	14	Elin RYDQVIST	SO
2	39	Aukeyonna SIMS	FR	#9 Francis Marion	5.63m	18-5¾ (0.9)	) 3/8	2	50	Kenisha BARNES	JR
2	39	Channie JEFFERSON	JR	#1 Mount Olive	{2} <b>5.63mw</b>	18-5¾ (2.2	3/29	3	58	Bella MARTIN	JR
4	49	Janara BRYANT	FR	#1 Mount Olive	{3} <b>5.60mw</b>	18-4½ (2.7	3/29	4	65	Rolanda DESIR-	SR
4	49	Hannah HILL	SR	#3 North Greenville	e <b>5.60mw</b>	18-4½ (2.5	3/22			MOREAU	
4	49	Aniya HECKSTALL	JR	#10 Barton	5.60m	18-41/2 (-0.4	4) 3/22	5		Comfort AGWU	SO
7		Madison ROSE	SR	#7 Shorter	5.40m	17-8¾ (0.5	3/22	6		Isabelle GRENA	FR
8		Jamesha HOWELL	SR	#1 Mount Olive	{4} <b>5.38m</b>	17-8 (0.0)	3/8	7		Peyton BUCHER	FR
9		Valasha CARTER	SO	#12 Emmanuel (Ga.)	5.35m	17-6¾ (0.5	3/22	8		Morgan GRAY	SO
10		Essence SLATE	SO	#1 Mount Olive	{5} <b>5.31m</b>	17-51/4 (0.4)	3/29	9		Lauryn PITT	SR
		We	ome	en's Triple Jun	р			10		Cynthia THOMAS	JR
1	5	Janara BRYANT	FR	#1 Mount Olive	12.28m	40-3½ (0.0	3/29				Woi
2	11	Karla HORMAZABAL	SR	#1 Mount Olive	{2} <b>11.93mv</b>	<b>y</b> 39-1¾ (2. <mark>6</mark> ,	3/29	1	48	Hannah HILL	SR
3	48	Keza GREEN	JR	#1 Mount Olive	{3} <b>11.36m</b>	37-31/4 (1.6	3/29	2	79	Lauren BAKER	FR
4	51	Mackenzie	SR	#2 Converse	11.33m	37-21/4 (0.7)	3/22	3		Alla HUTCHINS	FR
		WHITESIDE						4		Layla-grey BENNETT	SO
5		Lora DILLON	JR	#8 Lees-McRae		<b>vA</b> 7-1 (3.0)	3/22	5		Alexandria LUTHER	SO
6	89	Nashari EDWARDS	FR	#7 Shorter		35-8¾ (0.0)	- /	6		MacKenna GALLON	SO
7		Valasha CARTER	SO	#12 Emmanuel (Ga.)		35-2½ (-0.2	,	7		Haley KELLS	SR
7		Janyia PINCKNEY	SR	#2 Converse	{2} <b>10.73m</b>		- /	8		Miranda ANDERSON	SO
9		Shenique MULDROW	FR	#9 Francis Marion	9.95m	32-7¾ (1.3)	-,-	9		Makayla VANDUSEN	SO
10		Meya MCKINNEY	FR	#9 Francis Marion		32-21/4 (1.1,	) 3/8	10		Alexandra OXAAL	JR
		_	_	nen's Shot Put							Vome
1	73	Jasmine COLWELL	FR	#1 Mount Olive	12.62m	41-5	3/8	1	6	Hannah HILL	SR
2		Alla HUTCHINS	FR	#2 Converse	12.23m	40-11/2	3/14	2	34	Kamille CUNNINGHAM	SO
3		Ashley LINDSEY	JR	#1 Mount Olive	{2} <b>12.02m</b>	39-51/4	3/22	3	15	Tylyia TRIGGS	SR
4		Comfort AGWU	SO	#5 UNC Pembroke		37-2½	3/8	4		Keagan OSIKA	JR
5		Kaitlin KENAN	SR	#1 Mount Olive	{3} <b>11.24m</b>	36-10½	3/29	5		Haley KELLS	SR
6		Jazmine MCDONALD- CRAFT	FR	#9 Francis Marion	11.22m	36-9¾	3/8	6		Olivia WHITE	SR
6		Morgan GRAY	so	#8 Lees-McRae	11.22m	36-9¾	3/28	7		D'asia THOMAS	JR
8		Yanelli DAWKINS	JR	#5 UNC Pembroke		36-5¾	3/29	•			•
9		Anna EVATT	FR	#2 Converse	• •	36-31/2	3/29				
10		Cynthia THOMAS	JR	#1 Mount Olive	{4} <b>10.86m</b>	35-73/4	3/29				
			Wa	men's Discus							
1		 Anna EVATT	FR		39.75m	130-5	3/22				
2		Comfort AGWU		#5 UNC Pembroke	38.23m		3/22				
3		Kenisha BARNES	JR		37.92m		3/29				
4		Elizabeth WOODRUFF		#4 Belmont Abbey	37.23m		3/29				
5		Yanelli DAWKINS	JR				3/29				
6		Jazmine MCDONALD- CRAFT		#9 Francis Marion	36.82m	120-10	3/8				
7		Jasmine COLWELL	FR	#1 Mount Olive	{2} <b>36.71m</b>	120-5	3/22				
8		Isabelle GRENA	FR	#1 Mount Olive	{3} <b>36.14m</b>		3/8				
9		Bella MARTIN	JR	#2 Converse	{2} <b>35.69m</b>		3/14				
10		Layla-grey BENNETT	SO	#6 Southern Wesle			3/22				

			Nor	nen's Hammer		
1	14	Elin RYDQVIST	SO	#1 Mount Olive 55.07m	180-8 3/	/22
2	50	Kenisha BARNES	JR	#1 Mount Olive {2}49.92m	163-10	3/8
3	58	Bella MARTIN	JR	#2 Converse 49.10m	161-1 3/	/14
4	65	Rolanda DESIR- MOREAU	SR	#1 Mount Olive {3}48.65m	159-8 3/	/22
5		Comfort AGWU	SO	#5 UNC Pembroke 45.77m	150-2	3/8
6		Isabelle GRENA	FR	#1 Mount Olive {4} 44.39m	145-8	3/8
7		Peyton BUCHER	FR	#1 Mount Olive {5}44.21m	145-1	3/8
8		Morgan GRAY	SO	#8 Lees-McRae 42.03m	137-11 <b>3/</b>	28
9		Lauryn PITT	SR	#10 Barton <b>41.33m</b>	135-7 3/	/14
10		Cynthia THOMAS	JR	#1 Mount Olive {6} 41.22m	135-3	3/8
			Wo	men's Javelin		
1	48	Hannah HILL	SR	#3 North Greenville 39.68m	130-2 3/	/22
2	79	Lauren BAKER	FR	#3 North Greenville{2}37.39m	122-8 3/	/22
3		Alla HUTCHINS	FR	#2 Converse 34.43m	113-0 3/	/14
4		Layla-grey BENNETT	SO	#6 Southern Wesley 33.25m	109-1	3/8
5		Alexandria LUTHER	SO	#6 Southern Wesley{2}32.70m	107-4 3/	29
6		MacKenna GALLON	SO	#1 Mount Olive 31.87m	104-7 3/	/22
7		Haley KELLS	SR	#4 Belmont Abbey 28.78m	94-51/4 3/	/22
8		Miranda ANDERSON	SO	#4 Belmont Abbey {2}28.77m	94-4¾ 3/	29
9		Makayla VANDUSEN	SO	#5 UNC Pembroke 28.64m	93-11¾ 3	3/8
10		Alexandra OXAAL	JR	#4 Belmont Abbey {3}28.06m	92-¾ 3/	29
		W	om	en's Heptathlon		
1	6	Hannah HILL	SR	#3 North Greenville 4,973	3/	/22
2	34	Kamille CUNNINGHAM	SO	#2 Converse 3,900	3/	/22
3	45	Tylyia TRIGGS	SR	#1 Mount Olive 3,702	3/	/22
4	47	Keagan OSIKA	JR	#8 Lees-McRae 3,639	3/	/22
5	48	Haley KELLS	SR	#4 Belmont Abbey 3,638	3/	/22
6	56	Olivia WHITE	SR	#4 Belmont Abbey {2}3,441	3/	/22
7	70	D'asia THOMAS	JR	#2 Converse {2} 3,087	3/	/22



8

9

10

Adonijah

WASHINGTON

**Alexis DOYLE** 

Elizabeth NICOTRA

FR #3 Staten Island

SO #3 Staten Island

FR #3 Staten Island

{2}**1:05.30** 

{3}1:05.58

**{4}1:05.84** 

3/23

3/29

3/29

#### **USTFCCCA NCAA Division II Outdoor Track & Field**

### **Conference TFRI Event Summary**



as of 4/1/2025 7:55:18 AM ET **ECC** Women's 100 Meters Women's 400 Meter Hurdles Samantha MORRISON JR #2 UDC Sophia HINES FR #4 Molloy 12.22 (2.0)3/29 1:09.54 1 1 3/22 FR #3 Staten Island 2 SR #3 Staten Island 12.74 (2.0)2 Inioluwa 3/29 Adonijah 1:10.46 3/29 **OGUNFOWORA** WASHINGTON 3 Precious DILLON JR #3 Staten Island {2}12.78 3/29 3 Yalix LINA FR #2 UDC {2}1:10.86 3/22 4 **Aalianne GILBERT** SO #1 St. Thomas Aqui #7 D'Youville 12.83w (2.7)3/29 Tayden PERSONS 1:11.47 3/29 Alexandria #4 Molloy {2}12.94 Alexandrea JACKSON #3 Staten Island 5 3/29 5 {2}1:15.54 3/29 **MARTOSCIA** Women's 800 Meters (0.3)Julianna ROAN #4 Molloy {3}**13.00** 6 3/29 Samantha MORRISON JR #2 UDC 1 2:20.28 3/29 7 #6 Roberts Wesleya (-2.7)Aaliyah MCCOY 13.08 3/19 #6 Roberts Wesleya 2 Jadyn MULLEN FR 2:20.96 3/19 8 Rebecca SCHULTZ #5 Daemen 13.20 (0.9)3/29 Zoe MERRYMAN SO #1 St. Thomas Aqui 2:22.73 3 3/15 9 Alanna DANIEL #6 Roberts Wesleya{2}13.28 (-2.7)3/19 4 Megan SOHL #4 Mollov 2:24.04 3/29 10 Gabrielle TRIPI #7 D'Youville FR 13.62 (0.4)3/29 5 Acacia BARBER #6 Roberts Wesleya [2] 2:25.78 3/19 Women's 100 Meter Hurdles #2 UDC Ayesha JARRETT SR {2}**2:30.73** 6 3/29 1 93 Kyndra HINES FR #2 UDC 15.02w (2.2)3/22 7 Lydia SMITH #7 D'Youville SR 2:31.89 3/29 (-4.2)2 Jadyn MULLEN FR #6 Roberts Wesleya 15.56 3/19 8 Yalix LINA #2 UDC {3}2:32.10 3/29 .IR #2 UDC (-2.8)3/29 3 **Kayleigh SHELTON** {2}15.59 9 #3 Staten Island Angelina GUERRIERO JR 2:33.80 3/29 4 Rebecca SCHULTZ JR #5 Daemen 16.22 (0.0)3/29 10 Madeline STRAUB so #5 Daemen 2:35.74 3/19 5 Nicole GYSIN #1 St. Thomas Aqui 16.53 (0.7)3/29 Women's 1500 Meters 6 #7 D'Youville Skylar SAVAGE 16.58 (0.0)3/29 SO #1 St. Thomas Aqui 1 Zoe MERRYMAN 4:52.74 3/29 7 Julianna ROAN FR #4 Molloy 16.77 (-0.3)3/29 Rachel HORNER-2 #6 Roberts Wesleya 5:00.49 3/19 8 #7 D'Youville (0.0)Tayden PERSONS {2}17.85 3/29 **RICHARDSON** 9 #5 Daemen Abbie HERMAN {2}19.00 (0.0)3/29 3 #7 D'Youville Lydia SMITH SR 5:01.02 3/29 Women's 200 Meters SR #1 St. Thomas Aqui {2} 5:04.12 4 Ciara DURCAN 3/29 FR #2 UDC 26.56 1 **Kvndra HINES** (-2.0)3/29 5 Camrvn BAILEY SR #5 Daemen 5:05.51 3/29 FR #4 Molloy (-0.2)1 Sophia HINES 26.56 3/23 6 Megan SOHL #4 Molloy 5:06.63 3/23 FR #1 St. Thomas Aqui 3 Yulessa JOHNSON 26.58 (-0.1)3/15 7 Kathleen HEALY #4 Molloy **{2}5:07.49** 3/23 4 FR #3 Staten Island #5 Daemen Adonijah 27.10 (-0.2)3/23 8 Patsy OBERHOLZER {2}5:14.47 3/29 WASHINGTON 9 Sienna UEBELHOER FR #7 D'Youville {2}**5:15.31** 3/29 FR #4 Molloy 4 Alexandria {2}**27.10** (1.8)3/29 10 Carli SCHEIFFELE FR #4 Molloy {3}**5:16.17** 3/23 **MARTOSCIA** Women's Steeplechase Precious DILLON JR #3 Staten Island **{2}27.45** (-0.5) 3/23 6 66 Carli SCHEIFFELE FR #4 Molloy 11:49.30 1 3/29 #1 St. Thomas Aqui (2) 27.54 7 **Aalianne GILBERT** 3/29 Kathleen HEALY #4 Molloy {2}12:25.59 2 3/29 8 **Aaliyah MCCOY** #6 Roberts Wesleya 27.69 (-2.0)3/19 Samantha FRISBEE #1 St. Thomas Aqui 13:11.42 3 3/29 9 Inioluwa #3 Staten Island {3}27.70 (-0.5)3/23 Women's 5000 Meters **OGUNFOWORA** Mariela HERNANDEZ SO #2 UDC (0.1)1 Sabrina SPEZIA JR #4 Molloy 18:29.35 10 {2}**27.72** 3/29 3/29 2 Zoe MERRYMAN #1 St. Thomas Aqui 18:54.64 3/15 Women's 400 Meters 3 Elizabeth NICOTRA SO #3 Staten Island 22:13.08 3/23 1 Yulessa JOHNSON #1 St. Thomas Aqui 1:02.54 3/15 2 **Madison MACNEILL** #7 D'Youville 1:03.12 Women's 10,000 Meters 3/29 #1 St. Thomas Aqui Alexandrea JACKSON FR #3 Staten Island 41:26.26 3 1:03.50 3/29 Ciara DURCAN 3/15 4 Isabella FARINO-#1 St. Thomas Aqui (2) 1:03.61 3/15 **ESPOSITO** 5 Veronica VAI FNTIK SO #1 St. Thomas Aqui(3) 1:04.55 3/29 Julianna ROAN #4 Molloy 6 1:04.96 3/23 7 Alexandria #4 Molloy {2}1:04.97 3/15 **MARTOSCIA** 







						E	CC				as o	f 4/1/2025	7:55:18 A	M ET
	W	ome	en's 4x100 Relay	/					W	om	en's Long Jum	p		
1	Mariela Hernandez, Kayleigh Shelton, Janel Baxter, Kyndra		#2UDC	50.10		3/22	1 2		Zoe SHAW Skylar SAVAGE		#2 UDC #7 D'Youville	5.18m 4.93m	17-0 (-2.4) 16-2¼ (0.0	-/
	Hines						3		Alana RIDER		#1 St. Thomas Aqui		15-10½ (-3	
2	Julianna Roan,		#4 Molloy	50.75		3/23	5		Sophia HINES Rebecca SCHULTZ	JR	#4 Molloy #5 Daemen	4.76m 4.72m	15-7½ (0.1 15-6 (0.4)	
	Sophia Hines, Alexandria Martoscia,						6		Alyssa AMIRATO	SR		{2} <b>4.68m</b>	15-41/4 (0.0	
	Kamryn Drakes						7		Nicole GYSIN	SR	#1 St. Thomas Aqui		14-71/4 (-2.	
3	#Type!		#1 St. Thomas Aqui	51.35		3/29	8		D'Naesha QUICKSEY	SO		{3} <b>4.32m</b>	14-21/4 (1.0	
ŀ	Alexis Doyle, Precious		#3 Staten Island	51.62		3/29	9		Angelina NATALE	JR	#5 Daemen	{4} <b>4.02m</b>	13-21/4 (-0.	.8) 3/2
	Dillon, Alexandra Tavarez, Inioluwa						10		Morgan HALL	SO	#5 Daemen	{5} <b>3.70mw</b>	12-1¾ (2.3	3) 3/
	Ogunfowora								We	ome	en's Triple Jum	p		
	W	ome	en's 4x400 Relay	/			1	34	Adonijah		#3 Staten Island	<u>.                                    </u>	37-8½ (0.0	0) 3/2
65	#Type!		#2 UDC	4:02.36		3/29			WASHINGTON				27 4 (4 7)	
	Isabella Farino-		#1 St. Thomas Aqui	4:20.13		3/15			Sophia HINES	FR			37-4 (1.5)	
	Esposito, Emma Neil, Veronica Valentik,						3		Nicole GYSIN	SR	#1 St. Thomas Aqui		34-81/4 (-2.	
	Yulessa Johnson						4		Skylar SAVAGE	SO	#7 D'Youville		34-1½ (-2.	
	Carli Scheiffele,		#4 Molloy	4:36.52		3/23	5		MaryGrace COLL	SO SO		{2} <b>10.39m</b>		
	Megan Sohl,		· ·						Alana RIDER	SO	#1 St. Thomas Aqui			•
	Kathleen Healy, Julietta Vega						7		Kensley BENJAMIN Alexis DOYLE	SR FR		10.07mv	v 33-½ (3.8)	
			#7 D'Youville	4:37.51		2/20	9		Rebecca SCHULTZ	JR	#5 Daemen	9.65m	31-8 (0.9)	
	Barbara Kunz, Madison Macneill,		#7 D Youville	4:31.31		3/29	10		D'Naesha QUICKSEY	SO	#5 Daemen	9.65III {2} <b>9.16m</b>	30-3/4 (0.6)	3/ ) 3/
	Sienna Uebelhoer,						10				nen's Shot Put	(Z) <b>9.16</b> 111	30-74 (0.0)	3/.
	Felicity Cooper		#C Dala auta Washana	4:40.70		2/10	1		Kristen OLIVER	so	_	10.92m	35-10	3/
	Aaliyah McCoy, Jadyn Mullen, Alanna		#6 Roberts Wesleya	4:42.73		3/19	2		Skylar POINTER	SR		10.85m	_	3/
	Daniel, Sarah						3		Emmanuela KOUAMI-		#2 UDC	10.34m		3/
	Ouelette	_							KATOU					
			en's High Jump				4		Julia PETRY	SO		{2} <b>10.16m</b>	33-4	3/
	Zoe SHAW		#2 <mark>UDC</mark>	1.60m	5-3	3/29	5		Kaylea WAGNER	FR	#6 Roberts Wesleya		31-9½	3/
	Madison MACNEILL		#7 D'Youville	1.56m	5-11/4	3/29	6		Alexis KRAUSE	SR	#1 St. Thomas Aqui		31-3¾	3/2
	MaryGrace COLL		#4 Molloy	1.55m	5-1	3/29	7		Dayna JIMENEZ	FR	#1 St. Thomas Aqui	. ,	30-0	3/
	Nicole GYSIN		#1 St. Thomas Aqui		4-101/4	3/29	8		D'Naesha QUICKSEY	SO		{3} <b>9.12m</b>	29-111/4	3/
;	Alana RIDER		#1 St. Thomas Aqui		4-81/4	3/29	9		Samantha KABEL			{4}8.89m	29-2	3/2
5	Adonijah WASHINGTON	FK	#3 Staten Island	1.37m	4-6	3/23	10		Tayden PERSONS		#7 D'Youville	8.32m	27-3¾	3/:
,	Angelina NATALE	JR	#5 Daemen	1.36m	4-51/2	3/29	1		Emmanuela KOUAMI-	_	men's Discus	36.89m	121-1	3/2
}	D'Naesha QUICKSEY	SO	#5 Daemen {	2} <b>1.21m</b>	3-11½	3/29	1		KATOU	JA	WE ODC	30.03111		./د
	И	Vom	en's Pole Vault				2		Ava THOMPSON	SR	#3 Staten Island	34.04m	111-8	3/:
1	Brynn KING	SR	#6 Roberts Wesleya	4.75m	15-7	3/29	3		Samantha KABEL	JR	#5 Daemen	32.37m	106-3	3/
5	Sarah FERGUSON	SO	#6 Roberts Wesleya	2} <b>4.12m</b>	13-61/4	3/19	4		Alexis KRAUSE	SR	#1 St. Thomas Aqui	30.25m	99-3	3/
16	Karis KRAF	FR	#6 Roberts Wesleya	3} <b>3.82m</b>	12-61/4	3/19	5		Moriah MILLS	SR	#6 Roberts Wesleya	29.84m	97-10¾	3/:
16	Alexandrea	FR	#6 Roberts Wesleya	3} <b>3.82m</b>	12-61/4	3/19	6		Alana RIDER	so	#1 St. Thomas Aqui	{2} <b>29.40m</b>	96-5½	3/
	ROBERTSON		#6 Roberts Wesleya(	r) a ==	11.01	2/62	7		Dayna JIMENEZ	FR	#1 St. Thomas Aqui	{3} <b>28.90m</b>	94-93/4	3/
	Sarah MILLI ETTE	FR	#h Roberts Wesleya	5∤ <b>3.52m</b>	$11-6\frac{1}{2}$	3/19	8		Kaylea WAGNER	FR	#6 Roberts Wesleya	(2) 28 42m	93-3	3/
	Sarah OUELETTE				11 2/	2/10	O		Raylea WAGNER			1(2) 20.72111		
	Cora SEABURG  Molly WINGER	SO FR	#6 Roberts Wesleya(	6} <b>3.37m</b>	11-¾ 10-6¾	3/19 3/19	9		D'Naesha QUICKSEY	SO JR	#5 Daemen	{2} <b>26.40</b> m	86-7½	3/2



## **Conference TFRI Event Summary**





ECC

as of 4/1/2025 7:55:18 AM ET

	ı	Vor	nen's Hammer			
1	Emmanuela KOUAMI- KATOU	JR	#2 <mark>UDC</mark>	46.60m	152-11	3/22
2	Alexis KRAUSE	SR	#1 St. Thomas Aqui	37.86m	124-3	3/29
3	Ava THOMPSON	SR	#3 Staten Island	35.95m	118-0	3/23
4	Samantha KABEL	JR	#5 Daemen	35.49m	116-5	3/29
5	Julia PETRY	SO	#5 Daemen {2	2} <b>34.47m</b>	113-1	3/29
6	Skylar POINTER	SR	#3 Staten Island {2	2} <b>34.22m</b>	112-3	3/29
7	Grace COVEY	SO	#5 Daemen {3	3 <b>3.84m</b>	111-0	3/29
8	Sophia VANE	SO	#7 D'Youville	23.32m	76-61/4	3/29
9	Kelly LUCAS	JR	#7 D'Youville {2	2} <b>22.93m</b>	75-2¾	3/29
10	Dayna JIMENEZ	FR	#1 St. Thomas Aqui <sub>{2</sub>	2} <b>20.43m</b>	67-1/2	3/29
		Wo	men's Javelin			
1	Kristen KENNEDY	SO	#1 St. Thomas Aqui	29.91m	98-13/4	3/15
2	Angelina GUERRIERO	JR	#3 Staten Island	29.88m	98-1/2	3/29
3	Kelly LUCAS	JR	#7 D'Youville	28.90m	94-93/4	3/29
4	Isabella FARINO- ESPOSITO	SR	#1 St. Thomas Aqui(2	2} <b>28.24m</b>	92-8	3/15
5	Lydia SMITH	SR	#7 D'Youville {2	2} <b>26.79m</b>	87-10¾	3/29
6	Ryana GOLDSON	JR	#2UDC	26.18m	85-10¾	3/29
7	Barbara KUNZ	SO	#7 D'Youville {3	3} <b>26.09m</b>	85-71/4	3/29
8	Veronica VALENTIK	SO	#1 St. Thomas Aquii{3	3} <b>25.94m</b>	85-11/4	3/15
9	Cristina RUBIO	SO	#6 Roberts Wesleya	24.21m	79-5½	3/19
10	Brianne REPOLIO	SO	#5 Daemen	22.67m	74-41/2	3/29



10

Andria WILLIAMS

FR #4 Southeastern Ok{2}58.57

### **USTFCCCA NCAA Division II Outdoor Track & Field**

## **Conference TFRI Event Summary**



**Athletic** 

						G	AC				as of 4/1/2025 7:55:18 A	AM ET
	V	Vom	en's 100 Meters						Wom	ien's	3 400 Meter Hurdles	
1 7	5 Jerlana WILLIAMS	FR	#2 Harding	12.07w	(2.1)	3/1	1	3	<b>D</b> Lisa RETAILLEAU	JR	#2Harding 1:02.91	3/29
2 10	00 Leila NGAPOUT	SO	#2 Harding {2}	12.17	(1.3)	3/8	2	4	Belle LINDSEY	SO	#1 Ouachita Baptist 1:04.16	3/29
3	Anna WOOLSEY	SO	#1 Ouachita Baptist	12.21	(1.4)	3/29	3	5	Madison ROWE	JR	#4 Southeastern Ok 1:04.67	3/8
4	Jordan COLLINS	JR	#5 Southern Arkans	12.36	(1.7)	3/20	4	6	7 Mary MCKEY	SR	#3 Oklahoma Bapti: 1:05.06	3/29
5	Angie ROJAS	FR	#1 Ouachita Baptist{2}	12.39w	(2.7)	3/20	5	7	3 Zoee WEAVER	SR	#3 Oklahoma Bapti:{2}1:05.23	3/29
6	Kewes GOMES	FR	#2 Harding {3}	12.41w	(2.7)	3/20	6	7	Savanna MEEK	FR	#3 Oklahoma Bapti:{3} 1:05.25	3/29
7	Harmonie HUGHES	FR	#6 Northwestern Ol	12.43	(0.6)	3/22	7	7	<b>3</b> Laynie WHITE	SR	#1 Ouachita Baptist{2}1:05.39	3/29
7	Deuna MILLER	SR	#7 Southwestern O	12.43w	(2.1)	3/1	8		Addrienna GRAY	SO	#1 Ouachita Baptist{3}1:07.28	3/1
9	Brianna BRANTLEY	SR	#6 Northwestern OI{2}	12.51w	(4.0)	3/29	9		Breegan BARNETT	SO	#7 Southwestern O 1:07.35	3/23
LO	Jaiden LEIGHTON	JR	#4 Southeastern Ok	12.53	(0.8)	3/22	10	)	Kyndall HICKS	JR	#3 Oklahoma Bapti:{4} 1:09.30	3/29
LO	Ashton CARTER	SO	#4 Southeastern Ok	12.53w	(4.0)	3/29			V	Vom	en's 800 Meters	
	Wom	ien's	100 Meter Hurd	les			1	4	Lisa RETAILLEAU	JR	#2 Harding 2:13.43	3/1
1 <b>1</b> !	9 Valerie OLSON	SR	#3 Oklahoma Bapti:	14.21	(-0.4)	3/29	2	5	6 Kimberly MCKINNEY	SR	#3 Oklahoma Bapti: 2:14.92	3/29
2 <b>2</b> 8	8 Belle LINDSEY	SO	#1 Ouachita Baptist	14.39	(1.1)	3/29	3	7	4 Shayna HENDRIX	SO	#3 Oklahoma Bapti:{2} <b>2:16.17</b>	3/29
3	Kewes GOMES	FR	#2 Harding	15.13	(1.4)	3/22	4	8	1 Zoee WEAVER	SR	#3 Oklahoma Bapti:{3}2:16.65	3/29
4	Addrienna GRAY	SO	#1 Ouachita Baptist{2}	15.15w	(2.2)	3/20	5	9	Katlen CLEM	JR	#4 Southeastern Ok 2:17.23	3/29
5	Addison SKELTON	SO	#1 Ouachita Baptist{3}	15.34w	(2.2)	3/20	6	9	4 Valerie OLSON	SR	#3 Oklahoma Bapti:{4}2:17.38	3/29
6	Kiera BARTLETT	FR	#2 Harding {2}	15.50w	(2.2)	3/20	7		Jaci MCGREGOR	SR	#1 Ouachita Baptist 2:18.71	3/20
7	Keyana BREWER	FR	#4 Southeastern Ok	15.56	(0.5)	3/22	8		Kaylen KING	SR	#3 Oklahoma Bapti:{5} 2:19.11	3/29
8	Laynie WHITE	SR	#1 Ouachita Baptist{4}	15.61	(1.6)	3/20	9		Addi DURAND	FR	#1 Ouachita Baptist{2}2:19.65	3/20
9	Bella MAXON	FR	#1 Ouachita Baptist{5}	15.67w	(2.2)	3/20	10	)	Josie PARKS	JR	#2 Harding {2}2:19.86	3/8
LO	Carly TUCKER	FR	#2 Harding {3}	15.90	(0.5)	3/29			W	ome/	en's 1500 Meters	
	V	Vom	en's 200 Meters				1	7:	3 Dinah WINDERS	JR	#2 Harding 4:40.58	3/22
1 <b>2</b>	4 Valerie OLSON	SR	#3 Oklahoma Bapti:	24.19	(1.4)	3/29	2	8	3 Audrey HILL	JR	#8 Arkansas Tech 4:41.82	3/1
2 <b>7</b> :	1 Tetiana	FR	#2 Harding	24.73	(1.0)	3/8	3	9	Kate NACHTIGAL	JR	#1 Ouachita Baptist 4:44.11	3/1
	KHARASHCHUK						4		Jaci MCGREGOR	SR	#1 Ouachita Baptist{2}4:44.61	3/1
2 <b>7</b> :	1 Madison ROWE	JR		24.73w	(3.5)	3/22	5		Josie PARKS	JR	#2 Harding {2}4:44.76	3/8
4	Anna WOOLSEY	SO		25.02	(1.0)	3/8	6		Mackenzie DAVIS	SR	#1 Ouachita Baptist{3}4:45.22	3/1
5	Jerlana WILLIAMS	FR	#2 Harding {2}	25.23	(1.2)	3/22	7		Elise KNIGHT	JR	#1 Ouachita Baptist{4}4:45.55	3/20
6	Leila NGAPOUT	SO	5 ()	25.24	(1.0)	3/8	8		Izzi BREAUX	SR	#1 Ouachita Baptist{5}4:46.75	3/20
7	Andria WILLIAMS		#4 Southeastern Ok{2}		(3.3)	3/22	9		Macie CASH	SR	#1 Ouachita Baptist[6] 4:47.25	3/1
8	Camaella ACHUO	FR	#4 Southeastern Ok{3}	25.70w	(3.3)	3/22	10		Kaylen KING	SR	#3 Oklahoma Bapti: 4:47.42	3/29
9	Jaiden LEIGHTON		#4 Southeastern Ok{4}		(3.5)	3/22			We	ome	n's Steeplechase	
LO	Diamond HILTON	SR	#6 Northwestern OI	25.93	(1.8)	3/22	1	6		JR	<u> </u>	3/20
	V	Vom	en's 400 Meters				2	1	Josie PARKS	JR	#2 Harding 10:52.71	3/29
1 3		FR	#2 Harding	54.20		3/22			8 Elise KNIGHT	JR	#1 Ouachita Baptist{2}11:05.88	3/1
	KHARASHCHUK								Macie CASH	SR	#1 Ouachita Baptist{3}11:07.99	3/29
	6 Lisa RETAILLEAU	JR		56.43		3/22	5	4	4 Avery STANLEY	JR	#8 Arkansas Tech 11:32.42	3/1
	6 Anna WOOLSEY	SO				3/20			Natlen CLEM	JR	#4 Southeastern Ok 11:36.19	3/8
	6 Madison ROWE			57.41		3/29			9 Logan WARREN	SR	#5 Southern Arkans 11:51.32	3/20
	00 Kimberly MCKINNEY	SR		57.67		3/29	8		2 Molly FANTAUZZO	FR		3/8
6	Jayden BOWMAN		J 11	57.72		3/8	9		Kiley KEENE	so	#4 Southeastern Ok{2}12:28.40	3/29
7	Jordan COLLINS	JR	#5 Southern Arkans			3/1	10		Kayli FITZHUGH		#1 Ouachita Baptist(4) 12:31.32	3/1
8	Joey BABEL	SO				3/20						
9	Leila NGAPOUT	SO	#2 Harding {4}	58.55		3/1						
	A I ' MARLITANAC		#4 c 11 1 01(0)			2/22						

3/22



Madisan Workman, Deuna Miller

### **USTFCCCA NCAA Division II Outdoor Track & Field**

### **Conference TFRI Event Summary**



**Athletic** 

		GAC	Ç	as of 4	·/1/2025 7:55:19	AM ET
Wom	nen's 5000 Meters		Won	nen's 4x400 Relay		
1 98 Lucy HOLDEN SC 2 Libby BOOTH JF 3 Allison HYLKEMA JF		3/20	L Lisa Retailleau, Tetiana Kharashchuk, Jayden	#2 Harding	3:44.64	3/29
4 Macie CASH SF		3/20	Bowman, Omolara Ogunmakinju			
6 Dinah WINDERS JA	R #2 Harding 18:02.08 R #10 East Central (Ok) 18:07.57	3/29	2 <b>32</b> Delaney Riekert, Olivia Tate, Mary McKey, Asia Foster	#3 Oklahoma Bapti:	3:53.59	3/29
8 Anjelika ABRAHAM <i>JF</i>	·	<b>3/29</b> 3	37 Anna Woolsey, Laynie White, Angie Rojas, Joey Babel	#1 Ouachita Baptist	3:55.14	3/20
Wome	R #10 East Central (Ok{2}19:19.79 en's 10,000 Meters R #3 Oklahoma Bapti: 34:33.68	4	71 Andria Williams, Tailyn Higginbotham, Madison Rowe, La'Najah Ticey	#4 Southeastern Ok	4:03.75	3/22
2       23 Mackenzie DAVIS       SF         3       35 Allison HYLKEMA       JF         4       81 Emelia ERIKSSON       SC	<ul> <li>7 #1 Ouachita Baptist{2}37:17.47</li> <li>O #1 Ouachita Baptist{3}39:41.66</li> </ul>	3/20 3/20	5 <b>89</b> Anayah Green, Camille Dates, Tiauna Buchanan,	#6 Northwestern Ol	4:09.45	3/22
	R #3 Oklahoma Bapti{2}40:07.71	3/28 6 3/28	Taylor Bass  Breegan Barnett, Deuna Miller, Madison Radke, Madisan Workman	#7 Southwestern O	4:21.22	3/23
9 Julia MINTON SC 10 Rylee PATTERSON JF		3/20 7	Jasmine Brown, Chloe Chouber, Abbey King, Reagan	#9 Southern Nazare	4:23.43	3/13
1 <b>19</b> Asia Foster, Delaney Riekert, Deja Rose, Olivia Tate	#3 Oklahoma Bapti: 46.24	<b>3/29</b> 8	Rowton  Rylee Robinson, Cheyenne Olson, Logan Warren, Alexis	#5 Southern Arkans	4:26.64	3/20
2 <b>50</b> Harmonie Hughes, Diamond Hilton, Gabriella Hall, Darianne Thompson	#6 Northwestern OI 47.76	3/22	Martin  Julia Minton, Felicity West, Libby Booth, Avery Stanley	#8 Arkansas Tech	4:31.92	3/1
3 <b>59</b> Addrienna Gray, Anna Woolsey, Belle Lindsey, Angie Rojas	#1 Ouachita Baptist 48.12	3/20	Wor	men's High Jump	<b>1.77m</b> 5-9¾	3/29
4 <b>60</b> Leila Ngapout, Tetiana Kharashchuk, Kewes Gomes, Jerlana Williams	#2 Harding 48.14	2	2 27 Ally CHEEK So 2 27 Kiera BLANKINSHIP So 4 50 Abriel THRASH So	O #2 Harding R #2 Harding	1.65m 5-5 1.65m 5-5 1.62m 5-3¾ 1.60m 5-3	3/1 3/22 3/29 3/1
5 <b>64</b> Je'Mela Harris, Andria Williams, Jaiden Leighton, Ashton Carter	#4 Southeastern Ok 48.19	5	5 63 Lexii LECRONE FI 3 86 Valerie OLSON SA			3/29 3/29 3/29
6 Jackie Horne, Breegan Barnett,	#7 Southwestern Ol 50.66	3/1		O #1 Ouachita Baptist		<b>3/29</b> 3/7







						G.	AC			as of 4/1/2025 <sup>-</sup>	7:55:19 AM ET
	V	Vom	en's Pole Vault						Wo	men's Discus	
1 <b>18</b>	Cadence SANSOM	JR	#2Harding	3.80m	12-51/2	3/8	1	10 Jade BYRD	SR	#3 Oklahoma Bapti: 48.02m	157-7 3/2
1 18	Karyna VEHNER	JR	#2Harding	3.80m	12-51/2	3/8	2	27 Kailyn THOMAS	SR	#5 Southern Arkans 45.39m	148-11 3/2
3 <b>74</b>	Remi MURRAY	FR	#9 Southern Nazare	3.45m	11-3¾	3/13	3	48 Rachel MILLIKAN	FR	#2 Harding 43.08m	141-4 3/2
4 84	Mariia YASHCHENKO	FR	#2 Harding {	3} <b>3.40m</b>	11-13/4	3/1	4	<b>88</b> Kylie PUGH	SO	#5 Southern Arkans{2}41.09m	134-10 3
5	Hazel JACKSON	SR	#2 Harding {	4} <b>3.25m</b>	10-8	3/1	5	Jaci SHELTON	SO	#7 Southwestern O 40.28m	132-2 <b>3/2</b>
6	Charley STALLINGS	FR	#1 Ouachita Baptist	3.15m	10-4	3/20	6	Irieyanna WILSON	SR	#5 Southern Arkans(3)40.19m	131-10 3/2
7	Olivia SANER	SO	#6 Northwestern OI	2.90m	9-61/4	3/22	7	Eve BRENNAN	SR	#9 Southern Nazare 40.00m	131-3 3/1
8	Kyla JEFFCOAT	FR	#1 Ouachita Baptist{	2} <b>2.80m</b>	9-21/4	3/1	8	Lauren OLSON	SO	#3 Oklahoma Bapti{2}39.83m	130-8 3/2
9	Reagan CARROUTH	FR	#1 Ouachita Baptist	3} <b>2.75m</b>	9-1/4	3/8	9	Emma BERRY	SO	#4 Southeastern Ok 38.12m	125-1 <b>3/2</b>
9	Alysha COLBURN	JR	#1 Ouachita Baptist(	3} <b>2.75m</b>	9-1/4	3/8	10	Kodi Belle DUBOSE	FR	#2 Harding {2} 37.97m	124-7 3
	И	om/	en's Long Jump						Won	nen's Hammer	
1 6	Anisha HENDERSON	SR	#3 Oklahoma Bapti:	6.01mw	19-8¾ (3.	5) 3/29	1	19 Jade BYRD	SR	#3 Oklahoma Bapti: 53.56m	
2 15	Carly TUCKER	FR	#2 Harding	5.83mw	19-1½ (3.9	9) 3/1	2	24 Kailyn THOMAS	SR	#5 Southern Arkans 52.61m	172-7 3
3 <b>33</b>	Deuna MILLER	SR	#7 Southwestern O	5.66m	18-7 (0.7)	3/29	3	<b>48</b> Altyn BARTLEY	SO	#3 Oklahoma Bapti:{2}50.12m	164-5 <b>3/2</b>
4 56	Jackie HORNE	FR	#7 Southwestern O(	2} <b>5.58mw</b>	18-3¾ (3.6	5) 3/1	4	Eve BRENNAN	SR	#9 Southern Nazare 45.72m	150-0 <b>3/2</b>
5 <b>64</b>	Diamond BRUNN	JR	#5 Southern Arkans	5.56m	18-3 (1.7)	3/20	5	Irieyanna WILSON	SR	#5 Southern Arkans(2)44.98m	147-7 3
6 <b>99</b>	Kadi VAUGHN	FR	#2 Harding {	2} <b>5.41m</b>	17-9 (1.6)	3/1	6	Kaylan SWINDLE	SO	#6 Northwestern Ol 41.76m	137-0 <b>3/2</b>
7	Valerie OLSON	SR	#3 Oklahoma Bapti{	2} <b>5.36m</b>	17-7 (-1.3)	3/29	7	Kylie PUGH	SO	#5 Southern Arkans(3)40.99m	134-6
7	Rachel DUNN	SO	#1 Ouachita Baptist	5.36mw	17-7 (3.2)	3/1	8	Marleigh WEST	SR	#7 Southwestern Ol 40.44m	132-8 <b>3/2</b>
9	Hannah BETTS	FR	#6 Northwestern Ol	5.28mw	17-4 (2.7)	3/22	9	Kaitlyn ERVIN	FR	#4 Southeastern Ok 39.80m	130-7
9	Emily PATTERSON	SR	#2 Harding {	3} <b>5.28m</b>	17-4 (0.3)	3/8	10	Emma BERRY	SO	#4 Southeastern Ok{2} 38.88m	127-7 <b>3/2</b>
	W	ome	en's Triple Jump	)					Wo	men's Javelin	
1 6	Hanna ONOFRIIEVA	SO	#2 Harding	12.26m	40-2¾ (1	1) 3/22	1	13 Ashley LOW	FR	#6 Northwestern Ol 46.42m	152-4 <b>3/2</b>
2 <b>39</b>	Karyna VEHNER	JR	#2 Harding {	2} <b>11.46m</b>	37-71/4 (1.7	7) 3/8	2	94 Ambree	FR	#5 Southern Arkans 36.56m	120-0
3 <b>82</b>	Maryam DIANKA	JR	#6 Northwestern Ol	10.97mv	<b>v</b> 36-0 (2.9)	3/29		COLLINSWORTH		#G.14 41 41 6150 07 0 5	
4 86	Carmin TOLLIVER	FR	#5 Southern Arkans				3	Jordyn TUCKER	SR	#6 Northwestern Ol{2}35.94m	
5 <b>95</b>	Rachel DUNN	SO	#1 Ouachita Baptist				4	Zoee WEAVER	SR	#3 Oklahoma Bapti: 35.53m	
6 <b>99</b>	Celeste PUGA	FR		3} <b>10.79m</b>		•	5	Valerie OLSON	SR	#3 Oklahoma Bapti {2} 35.04m	
7	Olivia SIPOS	FR					6	Abriel THRASH	SO 1D	#9 Southern Nazare 34.94m	-1
8	Mariah WHITTLE	FR		•		,	7	Dallice WHITE	JR	#8 Arkansas Tech 34.59m	,
9	Mattie HANNAH			4} <b>10.18mv</b>			8	Emily LAWRENCE	SR	#1 Ouachita Baptist 31.84m	
10	Samantha KUZMA	SR	#7 Southwestern O				9	Carly TUCKER		#2 Harding 31.73m	
10	LaKaya WHITTIER	JR	#5 Southern Arkans{	2} <b>9.91m</b>	32-61/4 (-3.	<sup>2)</sup> 3/1	10	Mildred MEDINA		#4 Southeastern Ok 31.64m	103-10 3
		_	nen's Shot Put						_	en's Heptathlon	
	Irieyanna WILSON		#5 Southern Arkans			3/8	1	2 Valerie OLSON	SR		3/2
2 <b>21</b>	Altyn BARTLEY	SO				3/29	2		SO	#9 Southern Nazare 4,996	3/2
3 44	Kailyn THOMAS	SR				3/1		12 Belle LINDSEY	SO	Ouachita Baptist 4,600	3,
	Abriel THRASH	SO				3/13		25 Carly TUCKER	FR	#2 Harding 4,265	3,
	Valerie OLSON	SR	#3 Oklahoma Bapti{			3/29		27 Laynie WHITE	SR	Ouachita Baptist(2)4,199	3,
	Marleigh WEST	SR	#7 Southwestern O			3/29		39 Kiera BARTLETT	FR	0 177	3,
	Dallice WHITE	JR	#8 Arkansas Tech	12.45m		3/1	_	41 Celeste PUGA	FR		3,
	Eve BRENNAN	SR	#9 Southern Nazare{2			3/1	8	50 Mildred MEDINA		#4 Southeastern Ok 3,560	3/2
9	Lauren OLSON	SO				3/29	9	55 Ally CHEEK	SO ED	#2 Harding {4}3,453	3,
10	Brenlee LEONARD	SO	#1 Ouachita Baptist	12.12m	39-91/4	3/20	10	<b>66</b> Kelsey SAWYER	rK	#4 Southeastern Ok{2}3,226	3/2



Lainey FREDRICK

FR #4 UW-Parkside

{2}**1:01.57** 

### **USTFCCCA NCAA Division II Outdoor Track & Field**





						GL	IAC			d3 01 +/1	./2025 1.55.15	AME
		W	/om	en's 100 Meters				Wom	ien's	400 Meter Hurdle	S	
1	34	Julia TUURI		#5 Davenport (Mich 11.86	<b>6w</b> (2.7)	3/30	1	24 Destini DORKINS	JR		:02.51	3/29
1	34	Taylor KYLE	SR	#1 Grand Valley Sta 11.86	6 (1.5)	3/29	2	25 Keneisha THOMAS	SO	#2 Wayne State (Mic 1:	:02.59	3/29
3		Jayla GRAHAM	FR	#1 Grand Valley Sta{2}12.20	0 (1.4)	3/29	3	48 Ahna LARSON	SR	#3 Northern Michiga 1:	:04.15	3/29
4		Hanne BASTIAANSEN	JR	#2 Wayne State (Mic 12.25	<b>5w</b> (2.6)	3/29	4	60 Brooke BARKOCY	SR	#1 Grand Valley Sta{2}1:	:04.83	3/29
5		Catalla JONES	SO	#2 Wayne State (Mi-{2}12.29	<b>9w</b> (2.5)	3/30	5	61 Grace MILDICE	SR	#4 UW-Parkside 1:	:04.85	3/28
6		Lauren WOOTEN	FR	#2 Wayne State (Mi-{3}12.39	<b>9w</b> (2.5)	3/30	6	79 Makenzie WELLNER	SR	#2 Wayne State (Mi-{2}1:	:05.42	3/29
7		Arrionnna WALLACE	SO	#5 Davenport (Mich{2}12.40	0 (1.7)	3/30	7	88 Kate ANIOLKOWSKI	FR	#1 Grand Valley Sta{3}1:	:05.71	3/22
8		Emmanuela	JR	#2 Wayne State (Mi({4}12.44	<b>4w</b> (3.8)	3/30	8	Ashtyn GLUCK	SR	#1 Grand Valley Sta{4}1:	:06.74	3/29
		JOHNSON					9	Nyah TYRON	SR	#8 Ferris State 1:	:07.24	3/29
8		Melia WILLIAMS	SR	Grand Valley Sta{3}12.44	<b>4w</b> (2.6)	3/29	10	Megan ZAHNOW	FR	#2 Wayne State (Mi{3}1:	:08.96	3/29
10	)	Rachel OVERGAARD	SO	#2 Wayne State (Mi{5}12.46	6 (1.6)	3/29		V	Vom	en's 800 Meters		
		Wom	en's	s 100 Meter Hurdles			1	10 Lilly ALBERTS	JR	#1 Grand Valley Sta 2:	:08.88	3/29
1	10	Brooke BARKOCY	SR	#1 Grand Valley Sta 14.00	0 (1.9)	3/29	2	17 Klaudia O'MALLEY	SR	#1 Grand Valley Sta{2}2:	:10.51	3/29
2	15	Crystal WALKER	SR	#3 Northern Michiga 14.17	<b>7w</b> (3.4)	3/29	3	19 Addison WASHLER	so	#1 Grand Valley Sta{3}2:	:10.68	3/29
3	39	Destini DORKINS	JR	#1 Grand Valley Sta{2}14.56	<b>6w</b> (2.3)	3/29	4	22 Megan POSTMA	FR	#1 Grand Valley Sta{4}2:	:11.13	3/29
4	57	Keneisha THOMAS	SO	#2 Wayne State (Mic 14.73	3 (1.3)	3/29	5	23 Natalie GRABER	SR	#1 Grand Valley Sta{5}2:	:11.18	3/29
5	85	Sofi DIOP	SO	#3 Northern Michig (2) 14.97	<b>7w</b> (2.9)	3/29	6	26 Maria MITCHELL	JR	#1 Grand Valley Sta{6}2:	:11.54	3/29
6		Megan ZAHNOW	FR	#2 Wayne State (Mi-{2}15.52	<b>2</b> (1.6)	3/29	7	46 Jenna PICARD	SR	#9 Saginaw Valley S 2:	:14.17	3/28
7		Alaina SCHULTZE	JR	#6 Purdue Northwe 15.55	5 (1.8)	3/29	8	65 Grace FOLKEMA	FR	#7 Michigan Tech 2:	:15.53	3/29
8		Makenzie WELLNER	SR	#2 Wayne State (Mi({3}15.73	<b>3w</b> (2.3)	3/29	9	82 Beverly HARPER	JR	#3 Northern Michiga 2:	:16.66	3/29
9		Frances HOFFMAN	SO	#8 Ferris State 15.79	<b>9w</b> (2.9)	3/29	10	Brielle KERO	FR	#7 Michigan Tech {2}2:	:17.97	3/29
10	)	Miranda WINKLER	SO	#4 UW-Parkside 15.92	<b>2w</b> (2.4)	3/28		W	ome	en's 1500 Meters		
			om/	en's 200 Meters			1	1 Klaudia O'MALLEY	SR		:18.43	3/29
1	59	Julia TUURI	SR	#5 Davenport (Mich 24.65	5 (0.4)	3/30	2	3 Natalie GRABER	SR	#1 Grand Valley Sta{2}4:	20.92	3/29
2	78	Hanne BASTIAANSEN	JR	#2 Wayne State (Mic 24.76	6 (0.4)	3/29	3	11 Maria MITCHELL	JR	#1 Grand Valley Sta{3}4:	26.90	3/29
2	78	Claire NEUMANN	FR	#1 Grand Valley Sta 24.76	6 (0.5)	3/29	4	70 Karissa PICARD	SR	#9 Saginaw Valley S 4:	:40.09	3/28
4		Catherine	SO	#1 Grand Valley Sta{2}25.00	0 (-0.2)	3/29	5	Gianna HOVING	JR	#3 Northern Michiga 4:	46.78	3/29
		GUCKENBERGER		#FB / M (0) 0.5	(2.6)	2/22	6	Audrey AMAYA	JR	#4 UW-Parkside 4:	:48.90	3/28
4		Soleil MOORE		#5 Davenport (Mich{2}25.00		3/30	7	Anna GDOWSKI	SO	#2 Wayne State (Mic 4:	49.30	3/30
6		Melia WILLIAMS	SR	, , ,		3/29	8	Katrina SANDMAN	FR	#1 Grand Valley Sta{4}4:	:53.99	3/22
7		Catalla JONES	SO			3/30	9	Sophia RHEIN	SO	#7 Michigan Tech 4:	:54.46	3/29
8		Lauren WOOTEN	FR	, , , ,		3/30	10	Myrriam DHOORE	SO	#6 Purdue Northwe 4:	:55.23	3/29
9		Emmanuela JOHNSON	JR	#2 Wayne State (Mi-{4}25.95	5 (0.7)	3/30		W	ome	n's Steeplechase		
10	)	Tianna BENNETT	SO	#2 Wayne State (Mi{5}25.98	8 (0.5)	3/30	1	7 Johanna EBERT	_		0:50.48	3/28
				en's 400 Meters		,	2	9 Ella BARYO	SR	#5 Davenport (Mich 10	0:52.14	3/28
1	9	Addison WASHLER		#1 Grand Valley Sta 54.8	5	3/29	3	12 Whitney FARRELL	JR	#8 Ferris State 10	0:57.68	3/28
		Catherine		#1 Grand Valley Sta{2}55.24		3/29	4	15 Jordyn HOPGOOD	JR	#1 Grand Valley Sta 1:	1:02.73	3/29
_		GUCKENBERGER				0,20	5	<b>39</b> Claire ENDRES	JR	#7 Michigan Tech 1:	1:27.02	3/28
3	22	Claire NEUMANN	FR	#1 Grand Valley Sta{3}55.59	9	3/29	6	48 Dani VANLENTE	SO	#3 Northern Michiga 1:	1:34.98	3/29
4	63	Avery WILSON	JR	#2 Wayne State (Mic 56.89	9	3/29	7	64 Emma SWEENEY	JR	#3 Northern Michig {2} 1	1:48.87	3/29
5		Renae KUTCHA	SR	#2 Wayne State (Mi-{2}58.92	2	3/29	8	<b>70</b> Anya VANSWEDEN	FR	#3 Northern Michig (3) 1:	1:52.25	3/29
6		Bianca EVULEOCHA	FR	#1 Grand Valley Sta{4}59.4	1	3/22	9	Paige ANDERSON	JR	#3 Northern Michig (4) 12	2:35.64	3/29
7		Jasmine SIEBEN	FR	#4 UW-Parkside 59.89	9	3/28						
8		Ciara OSTRENGA	JR	#3 Northern Michiga 1:00.	.16	3/29						
9		Kendra MONTAGUE	SR	#8 Ferris State 1:01.	.45	3/29						
		Lainer EDEDDICK		Halling Deviced a Cold of		2/20						



## **Conference TFRI Event Summary**



**/**thletic

		•				GL	.IAC	С
		Wo	ome	en's 5000 Meter	'S			
1	13	Abbi STEINER	so	#4 UW-Parkside	16:44.58	3/28	1	1
2	28	Maggie O'MALLEY	JR	#1 Grand Valley Sta	17:01.58	3/29		
3	39	Annika SANDMAN	FR	#1 Grand Valley Sta	[2] <b>17:13.59</b>	3/29		
4	42	Sophia RHEIN	SO	#7 Michigan Tech	17:17.07	3/28	2	2
5	46	Maria WIDMANN	JR	#1 Grand Valley Sta	[3] <b>17:24.19</b>	3/29		_
6	64	Taylor HOPKINS	JR	#2 Wayne State (Mic	17:36.65	3/30		
7	74	Hanna BROCK	SR	#8 Ferris State	17:40.92	3/28	3	8
8	77	Cara NEWMAN	FR	#1 Grand Valley Sta	[4] <b>17:43.43</b>	3/29		
9		Aubrey MIGOSKI	JR	#2 Wayne State (Mid	[2] <b>17:56.79</b>	3/30		
10		Alexis TRACY	SR	#9 Saginaw Valley S	18:14.64	3/28	4	9
		Wor	mei	n's 10,000 Mete	rs		•	
1	7	Reagan JUSTICE	SR	#2 Wayne State (Mic	34:52.00	3/28		
2	8	Anastasia TUCKER	SR	#1 Grand Valley Sta	34:59.07	3/29	5	
3	33	Cedar GORDON	SR	#7 Michigan Tech	37:06.07	3/28		
4	37	Annalee MISCH	SR	#2 Wayne State (Mid	[2] <b>37:22.61</b>	3/28		
5	57	Mattie DRENNAN	SR	#2 Wayne State (Mid	[3] <b>38:17.78</b>	3/28		
6	78	Alisa TEIGE	SO	#7 Michigan Tech	[2] <b>39:35.63</b>	3/28	1	2
7		Ingrid HALVERSON	so	#7 Michigan Tech	[3] <b>40:48.34</b>	3/28	1	2
8		Alivia LAMBORNE	SR	#5 Davenport (Mich	41:09.00	3/30	3	4
9		Natalie DAVIES	JR	#2 Wayne State (Mid	[4] <b>42:43.76</b>	3/28	4	5
		Wo	ome	en's 4x100 Rela	у			
1	7	Catherine		#1 Grand Valley Sta	45.85	3/29	4	5
		Guckenberger, Taylor					6	
		Kyle, Jayla Graham, Alaina Diaz					6	
2	25	Elyse Miller, Avery		#2Wayne State (Mic	47.16	3/29	6	
_	33	Wilson, Hanne		wayne State (Mit	47.10	3/29	9	
		Bastiaansen, Rachel					10	
		Overgaard		_				
3	44	Arrionnna Wallace,		#5 Davenport (Mich	47.55	3/30	1	1
		Jakya Mack-Smith, Jaiden Young, Julia					2	5
		Tuuri					2	5
4		Essence Burrows,		#4 UW-Parkside	49.90	3/28	4	6
		Mayda Conrad,					5	8
		Miranda Winkler,					6	
		Keira Cooper					6	

۸,				as of A	/1/2025	7:55:19 AN	и FT
AC	•			as 01 4	/1/2023	1.33.13 AI	VI L I
		Wo	ome	en's 4x400 Relay			
1	13	Catherine Guckenberger, Claire Neumann, Addison Washler, Alaina Diaz		#1 Grand Valley Sta	3:45.32		3/29
2	29	Makenzie Wellner, Avery Wilson, Renae Kutcha, Elyse Miller		#2 Wayne State (Mic	3:52.29		3/29
3	86	Grace Folkema, Brielle Kero, Adeline Gobble, Ingrid Seagren		#7 Michigan Tech	4:08.87		3/29
4	93	Abby Winkle, Kendra Montague, Oliviah Malloy, Nyah Tyron		#8 Ferris State	4:09.94		3/29
5		Lizeth Flores Bernal, Sidney Elijah, Kamaya Johnson, Kelli Blissett		#6 Purdue Northwe	4:21.46		3/29
		W	om	en's High Jump		_	
1	20	Heidi NEWHOUSE	FR	#1 Grand Valley Sta	1.66m	5-51/4	3/29
1	20	Alexis WEBER	SO	#1 Grand Valley Sta	1.66m	5-51/4	3/29
3	45	Nailah TAYLOR	SO	#4 UW-Parkside	1.63m	5-41/4	3/29
4	55	Imogene BRUMBAUGH	FR	#1 Grand Valley Sta{3]		5-31/4	3/22
4	55	Kaylee DIAMOND	SR	Grand Valley Sta{3	1.61m	5-31/4	3/29
6		Olivia FINDLAY	FR	#2 Wayne State (Mic	1.56m	5-11/4	3/29
6		Abigail DENOUDEN	SO	#1 Grand Valley Sta[5]		5-11/4	3/22
6		Joslyn BENTZ	SO	#1 Grand Valley Sta{5]		5-11/4	3/22
9		Alexis LE	FR	#8 Ferris State	1.55m	5-1	3/29
10		Ava STEINHEBEL	FR	#2 Wayne State (Mi <sub>1</sub> {2	1.53m	5-1/4	3/30
			_	en's Pole Vault			
1	10	Brooke BOWERS	FR	#1 Grand Valley Sta	3.90m	12-9½	3/29
2		Giuliana SERAPIGLIA	FR	#1 Grand Valley Sta{2		11-53/4	3/22
2		Madisyn LUNDQUIST	FR	#9 Saginaw Valley S	3.50m	11-5¾	3/22
4		Sidney HEUGEL	SR	#5 Davenport (Mich	3.49m	11-51/4	3/30
5	82	Kati SMITH	SO	#3 Northern Michig	3.43m	11-3	3/29
6		Alayna VANDEGRIFF	FR	#3 Northern Michig [2]		10-9	3/29
8		Emily CZEISZPERGER Sydney WILSON	JR SO	#3 Northern Michig [2] #1 Grand Valley Sta[3]		10-9	3/29
8		Kalista BUTKIEWICZ	JR	#4 UW-Parkside	3.20m	10-6	3/22 <b>3/28</b>
10		Cassidy BOWDEN	SO	#1 Grand Valley Sta{4]		9-61/4	3/22
					2.50111		3/22
1	ดว	Essence BURROWS	FR	en's Long Jump  #4 UW-Parkside	5.46mw	17-11 (2.1)	3/28
2		Nicole WARREN	SO	#2 Wayne State (Mic	5.45mw	17-11 (2.1)	
3		Crystal WALKER	SR	#3 Northern Michiga	5.44mw		
4		Annabelle SMITH	JR	#2 Wayne State (Mi-{2}		17-61/4 (1.8)	
5		Lainey FREDRICK	FR		5.05m	16-7 (1.1)	3/29
6		Keira COOPER	FR	` '	4.91m	16-1½ (-0.8	
7		Kori MORRIS	JR	#6 Purdue Northwe	4.73m	15-61/4 (1.1)	
8		Natasha NOWAKOWSKI	so	#3 Northern Michig (2)		15-4¾ (2.1)	
9		Amaya TEAGUE	FR	#3 Northern Michig (3)	4.67mw	15-4 (2.9)	3/29
10		Kiara SPATES	SR	#6 Purdue Northwe{2]		14-9¾ (0.1)	3/29



## **Conference TFRI Event Summary**





	ΙЛ	

as of 4/1/2025 7:55:19 AM ET

		Wo	ome	en'	s Triple Jump			
1	26	Essence BURROWS	FR	#4	UW-Parkside	11.63m	38-2 (1.4)	3/29
2	60	Sofi DIOP	SO	#3	Northern Michig	11.21mv	36-9½ (3. <mark>6)</mark>	3/29
3		Nicole WARREN	SO	#2	Wayne State (Mic	10.45m	34-3½ (1. <mark>4)</mark>	3/30
4		Ava STEINHEBEL	FR	#2	Wayne State (Mi{2]	9.61m	31-6½ (0. <mark>9)</mark>	3/30
5		Bree HARDY	FR	#5	Davenport (Mich	9.59m	31-5¾ (1. <mark>1)</mark>	3/30
		V	Von	ne	n's Shot Put			
1	10	Mackenzie BOHRER	SR	#1	Grand Valley Sta	14.43m	47-41/4	3/29
2		Makayla STEWART	so	#2	Wayne State (Mic	11.74m	38-61/4	3/22
3		Adelyn SANDERS	SR	#3	Northern Michiga	11.57m	37-11½	3/29
4		Jayla PROCTER	SO	#5	Davenport (Mich	11.49m	37-81/2	3/21
5		Ania TOBOY	FR	#2	Wayne State (Mi﴿2]	11.33m	37-21/4	3/30
6		Alizabeth LITTLE	JR	#3	Northern Michig [2]	11.05m	36-3	3/29
7		Michelle BARNVOS	SR	#4	UW-Parkside	10.76m	35-3¾	3/28
8		Raine' REDDING	FR	#9	Saginaw Valley S	10.74m	35-3	3/22
9		Teiolla HARVEY	JR	#3	Northern Michig (3)	10.70m	35-11/4	3/29
10		Shelby HANSHAW	FR	#4	UW-Parkside {2]	10.48m	34-4¾	3/28
			Wo	m	en's Discus			
1	1	Erika BEISTLE	SR	#1	Grand Valley Sta	60.46m	198-5	3/29
2	8	Margaret STEVENSON	SR	#1	Grand Valley Sta{2]	48.15m	158-0	3/29
3	46	Jayla PROCTER	SO	#5	Davenport (Mich	43.17m	141-8	3/21
4		Ania TOBOY	FR	#2	Wayne State (Mic	37.90m	124-4	3/30
5		Alizabeth LITTLE	JR	#3	Northern Michiga	37.78m	124-0	3/29
6		Michelle BARNVOS	SR	#4	UW-Parkside	35.92m	117-10	3/29
7		Janae HUDSON	FR	#9	Saginaw Valley S	35.55m	116-8	3/22
8		Kaelin KREISCHER	FR	#6	Purdue Northwe	34.82m	114-3	3/29
9		Anna NIXON	SO	#5	Davenport (Mich{2}	34.80m	114-2	3/21
10		Adelyn SANDERS	SR	#3	Northern Michig (2)	34.70m	113-10	3/29
		V	Von	nei	n's Hammer			
1	4	Shelby ULVEN	JR	#1	Grand Valley Sta	59.64m	195-8	3/29
2	15	Alaina OMONODE	SR	#1	Grand Valley Sta{2]	54.13m	177-7	3/22
3	59	Natalia PLUFF	so	#1	Grand Valley Sta{3]	49.09m	161-1	3/22
4	76	Kennedy JACKSON	SO	#1	Grand Valley Sta{4]	48.03m	157-7	3/22
5	94	Allie DICANIO	so	#1	Grand Valley Sta{5]	46.82m	153-8	3/22
6		Sophia SNELLENBERGER	SO	#1	Grand Valley Sta{6]	42.37m	139-0	3/22
7		Brooke MADER	JR	#4	UW-Parkside	41.42m	135-11	3/28
8		Teiolla HARVEY	JR	#3	Northern Michig	40.31m	132-3	3/29
9		Ania TOBOY	FR	#2	Wayne State (Mic	39.78m	130-6	3/22
10		Hannah VLIES	JR	#4	UW-Parkside {2]	39.54m	129-9	3/28

		Woi	men's Javelin			
1	Mckenna ARMSTRONG	SR	#4 UW-Parkside	37.41m	122-9	3/29
2	Wilme ELS	JR	#3 Northern Michiga 3	34.61m	113-7	3/29
3	Kelsi DILLON	SR	#6 Purdue Northwe	34.45m	113-0	3/29
4	Shelby HANSHAW	FR	# <mark>4</mark> UW-Parkside {2}3	32.28m	105-11	3/29
5	Peyton HANSEN	SR	#2 Wayne State (Mic 3	32.06m	105-2	3/22
6	Teiolla HARVEY	JR	#3 Northern Michig {2}2	29.18m	95-9	3/29
7	Adelyn SANDERS	SR	#3 Northern Michig (3)	26.29m	86-3	3/29
8	Natasha NOWAKOWSKI	SO	#3 Northern Michig {4}2	25.93m	85-1	3/29
9	Jada ADDO	JR	#6 Purdue Northwe{2}	24.01m	78-91/4	3/29
10	Kelli BLISSETT	SO	#6 Purdue Northwe{3}2	21.93m	71-11½	3/29



SR #5 Lincoln (Mo.)

SO #8 McKendree

SO #3 Maryville (Mo.) {2}59.03

SO #2 Southwest Bapti{2}59.60

SO #2 Southwest Bapti{3}59.73

**{2}57.99** 

{2}**59.20** 

Namibia CLAVIER

**Courtney TALLEY** 

Adonya TAYLOR

Sierra WALLACE

**Emily YOUNG** 

7

8

9

## **Conference TFRI Event Summary**





Women's 100 Meters           1         9 Sarai BROWN         JR #3 Maryville (Mo.)         11.53w (3.7)         3/29         1 6 Odeshia NANTON SO #5 Lincoln (Mo.)         1:00.64           2         33 Lauren COLEMAN         FR #10 Drury         11.85w (2.4)         3/29         2 7 Shevanae THOMAS SR #5 Lincoln (Mo.)         {2}1:00.66           3 81 Caroline MAYES         JR #11 William Jewell         12.11w (2.2)         3/28         3 67 Ellie LENGERICH         SR #4 Indianapolis         1:05.06           4 Rebecca CRAVEDI         SR #1 Lewis         12.21 (0.0)         3/22         4 95 Deschanique DOUGLAS         FR #5 Lincoln (Mo.)         {3}1:06.03           4 Faith WYMAN         SR #1 Lewis         12.21 (0.0)         3/22         5 98 Maya WRIGHT         JR #7 Missouri S&T         1:06.08           7 Chloe DAVIS         JR #3 Maryville (Mo.) {3}12.34w (2.4)         3/29         6 Sara BELLOSO         SO #8 McKendree         1:06.55           8 Emoni OWENS         FR #3 Maryville (Mo.) {4}12.35 (1.2)         3/29         7 Haylie HUTCHINSON         SO #13 Upper Iowa         1:06.67           9 Katerina KAKAELAKI         FR #1 Lewis         {3}12.38w (3.2)         3/29         8 Cloey SIMON         JR #4 Indianapolis         {2}1:07.49           10 Reagan THOMURE         SR #2 Southwest Bapti         12.45w (3.4)<	3/22 3/29 3/30 3/29 3/22 3/22 3/28 3/30 3/29
2 33 Lauren COLEMAN FR #10 Drury 11.85w (2.4) 3/29 2 7 Shevanae THOMAS SR #5 Lincoln (Mo.) {2}1:00.66 3 81 Caroline MAYES JR #11 William Jewell 12.11w (2.2) 3/28 3 67 Ellie LENGERICH SR #4 Indianapolis 1:05.06 4 Rebecca CRAVEDI SR #1 Lewis 12.21 (0.0) 3/22 4 95 Deschanique DOUGLAS 5 #5 Lincoln (Mo.) {3}1:06.03 DOUGLAS 6 Makayla MYERS SO #3 Maryville (Mo.) {2}12.25w (2.4) 3/29 5 98 Maya WRIGHT JR #7 Missouri S&T 1:06.08 7 Chloe DAVIS JR #3 Maryville (Mo.) {3}12.34w (2.4) 3/29 6 Sara BELLOSO SO #8 McKendree 1:06.55 8 Emoni OWENS FR #3 Maryville (Mo.) {4}12.35 (1.2) 3/29 7 Haylie HUTCHINSON SO #13 Upper Iowa 1:06.67 9 Katerina KAKAELAKI FR #1 Lewis {3}12.38w (3.2) 3/29 8 Cloey SIMON JR #4 Indianapolis {2}1:07.49	3/29 3/30 3/29 3/22 3/22 3/28 3/30
3 81 Caroline MAYES	3/30 3/29 3/22 3/22 3/28 3/30
4 Rebecca CRAVEDI SR #1 Lewis 12.21 (0.0) 3/22 4 95 Deschanique DOUGLAS  4 Faith WYMAN SR #1 Lewis 12.21 (0.0) 3/22  6 Makayla MYERS SO #3 Maryville (Mo.) {2}12.25w (2.4) 3/29  7 Chloe DAVIS JR #3 Maryville (Mo.) {3}12.34w (2.4) 3/29  8 Emoni OWENS FR #3 Maryville (Mo.) {4}12.35 (1.2) 3/29  9 Katerina KAKAELAKI FR #1 Lewis {3}12.38w (3.2) 3/29  8 Cloey SIMON JR #4 Indianapolis {2}1:07.49	3/29 3/22 3/22 3/28 3/30
4 Faith WYMAN SR #1 Lewis 12.21 (0.0) 3/22 DOUGLAS 6 Makayla MYERS SO #3 Maryville (Mo.) {2}12.25w (2.4) 3/29 5 98 Maya WRIGHT JR #7 Missouri S&T 1:06.08 7 Chloe DAVIS JR #3 Maryville (Mo.) {3}12.34w (2.4) 3/29 6 Sara BELLOSO SO #8 McKendree 1:06.55 8 Emoni OWENS FR #3 Maryville (Mo.) {4}12.35 (1.2) 3/29 7 Haylie HUTCHINSON SO #13 Upper Iowa 1:06.67 9 Katerina KAKAELAKI FR #1 Lewis {3}12.38w (3.2) 3/29 8 Cloey SIMON JR #4 Indianapolis {2}1:07.49	3/22 3/22 <b>3/28</b> <b>3/30</b>
6 Makayla MYERS SO #3 Maryville (Mo.) {2}12.25w (2.4) 3/29 5 98 Maya WRIGHT JR #7 Missouri S&T 1:06.08 7 Chloe DAVIS JR #3 Maryville (Mo.) {3}12.34w (2.4) 3/29 6 Sara BELLOSO SO #8 McKendree 1:06.55 8 Emoni OWENS FR #3 Maryville (Mo.) {4}12.35 (1.2) 3/29 7 Haylie HUTCHINSON SO #13 Upper Iowa 1:06.67 9 Katerina KAKAELAKI FR #1 Lewis {3}12.38w (3.2) 3/29 8 Cloey SIMON JR #4 Indianapolis {2}1:07.49	3/22 3/28 3/30
7 Chloe DAVIS JR #3 Maryville (Mo.) {3}12.34w (2.4) 3/29 6 Sara BELLOSO SO #8 McKendree 1:06.55  8 Emoni OWENS FR #3 Maryville (Mo.) {4}12.35 (1.2) 3/29 7 Haylie HUTCHINSON SO #13 Upper lowa 1:06.67  9 Katerina KAKAELAKI FR #1 Lewis {3}12.38w (3.2) 3/29 8 Cloey SIMON JR #4 Indianapolis {2}1:07.49	3/22 3/28 3/30
8 Emoni OWENS FR #3 Maryville (Mo.) {4}12.35 (1.2) 3/29 7 Haylie HUTCHINSON SO #13 Upper Iowa 1:06.67 9 Katerina KAKAELAKI FR #1 Lewis {3}12.38w (3.2) 3/29 8 Cloey SIMON JR #4 Indianapolis {2}1:07.49	3/28 3/30
9 Katerina KAKAELAKI FR #1 Lewis {3}12.38w (3.2) 3/29 8 Cloey SIMON JR #4 Indianapolis {2}1:07.49	3/30
Jacob (Salar Control of the Control	
10 Postan THOMURE SP #7 Southwest Ranti 12 45w (3.4) 9 Hailey SMITH SO #7 Missouri S&T {2}1:07.58	3/29
10 Reagan Homore 3A 12 Southwest Dapti 12.43W (5.1)	
Women's 100 Meter Hurdles  10 Kaela PEREZ FR #6Truman 1:08.97	3/22
1 7 Caroline MAYES JR #11 William Jewell 13.89w (2.6) 3/28 Women's 800 Meters	
2 8 Aaliyannah SO #5Lincoln (Mo.) 13.96 (1.9) 3/29 1 Britney BROWN JR #5Lincoln (Mo.) 2:18.69	3/29
ANDERSON 2 Kadence WALLACE FR #2 Southwest Bapti 2:18.78	3/29
3 74 Maya WRIGHT	3/22
4 98 Jaynae PINDER	3/28
5 Mary KIMMERLE FR #7 Missouri S&T {2}15.23 (2.0) 3/29 5 Phoebe CANATSEY FR #6 Truman {2}2:20.61	3/29
6 Caitlyn O'BOYLE SO #1 Lewis 15.39 (-2.0) 3/29 6 Madeline SIMS FR #6 Truman {3}2:21.43	3/22
7 Karmen KUROWICKA SO #1 Lewis {2}15.53 (0.0) 3/22 7 Carmen GENTILIA FR #6 Truman {4}2:21.57	3/29
8 Ava AMEY FR #5 Lincoln (Mo.) {2}15.78 (0.2) 3/22 8 Courtney TALLEY SO #3 Maryville (Mo.) 2:21.83	3/29
9 Haylie HUTCHINSON SO #13 Upper Iowa 16.02 (1.2) 3/28 9 Hannah FATADE FR #5 Lincoln (Mo.) {2}2:22.42	3/22
10 Grace GRAHAM JR #3 Maryville (Mo.) 16.12w (2.5) 3/29 10 Katie PARK SO #14 Quincy (Ill.) 2:23.97	3/29
Women's 200 Meters Women's 1500 Meters	
1 2 Collinique SR #2 Southwest Bapti 23.00w (2.6) 3/29 1 18 Lexy HENRIKSON SR #6 Truman 4:30.64	3/28
FARRINGTON 2 20 Addie MATHIS SR #6 Truman {2}4:30.97	3/28
2 6 Stephanique DEAN JR #2 Southwest Bapti{2}23.41w (2.6) 3/29 3 32 Anna KOZAK SR #1 Lewis 4:34.25	3/28
3 19 Lauren COLEMAN FR #10 Drury 24.09w (2.6) 3/29 4 Lyric FORD SO #3 Maryville (Mo.) 4:45.82	3/29
4 39 Faith WYMAN SR #1 Lewis 24.35 (1.5) 3/29 5 Josie DIFFENDAFFER SO #10 Drury 4:46.63	3/29
5 41 Aaliyannah SO #5 Lincoln (Mo.) 24.39w (3.1) 3/29 6 Lily HUNSUCKER SO #2 Southwest Bapti 4:47.55 ANDERSON	3/29
7 Sarah WILLIAMS FR #6 Truman {3}4:47.82	3/22
6 42 Laura DIXON SO #2 Southwest Bapti{3}24.42w (2.6) 3/29 7 46 Rebecca CRAVEDI SR #1 Lewis {2}24.54 (1.5) 3/29	3/22
9 Mallorie METZGER SO #3 Maryville (Mo.) {2} 4:49.92	3/29
8 56 Brianna LORD SO #2 Southwest Bapti[4] 24.61w (2.6) 3/29 9 Denita JACKSON SR #5 Lincoln (Mo.) {2} 25.01w (3.1) 3/29	3/22
9 Denita JACKSON SR #5 Lincoln (Mo.) {2}25.01w (3.1) 3/29 10 Shinelle JHAGROO FR #8 McKendree 25.04w (2.9) 3/22 Women's Steeplechase	
1 83 McKenna JR #6Truman 11:59.96	3/29
Women's 400 Meters LEDGERWOOD	
1 32 Mickayla FR #8 McKendree 56.01 3/22 2 94 Kati SCHOENEBERG SR #6 Truman {2} 12:08.38	3/29
3 Olivia CLIVE JR #3 Maryville (Mo.) 12:18.96	3/29
3 50 Abigail BROOKS SR #51 incoln (Mo.) 56.63	3/29
4 67 Emily SONDEDMAN SP #Aladianapolis 56 99	3/28
5 94 Emoni OWENS FR #3 Maryville (Mo.) 57.56 3/22	3/28
4 67 Emily SONDERMAN SR #4 Indianapolis 56.99 3/30 6 Bella WILTFONG JR #9 Rockhurst {2}14:17.63	

3/29

3/22

3/22

3/22

3/22



Mayo, Caroline Mayes

Jillian Dodds, Jordan Sekafetz, Haylie Hutchinson #13 Upper Iowa

51.56

Carolina Regalado,

### **USTFCCCA NCAA Division II Outdoor Track & Field**

## **Conference TFRI Event Summary**





				GL	VC				as o	f 4/1/2025	7:55:20	AM ET
				-								
		omen's 5000 Meter						ome	en's 4x400 Rela	-		
	Sarah MAY	SR #1 Lewis	16:45.10	3/28	1	2	Stephanique Dean, Collinique		#2 Southwest Bapt	i 3:39.04		3/29
	Kate GUDERJAN		<b>{2}16:58.86</b>	3/28			Farrington, Brianna					
	Mary EDWARDS		{3} <b>17:06.51</b>	3/28			Lord, Laura Dixon					
4 89	Olivia LITTLETON	SR #2 Southwest Bapti		3/29	2	5	Abigail Brooks,		#5 Lincoln (Mo.)	3:41.57		3/29
5	Savannah LESHER	SR #3 Maryville (Mo.)	17:58.94	3/28			Shevanae Thomas,		_			
6	Natalie GERDES	FR #2 Southwest Bapti	. ,	3/29			Odeshia Nanton,					
7	Marlena STOKLOSA		<b>{4}18:12.15</b>	3/28	2	46	Shantae George		#1 Lauria	2.50.05		2/20
8	Kyra FLESVIG	SO #1 Lewis	{5} <b>18:21.79</b>	3/28	3	46	Faith Wyman, Janellisa Oceguera,		#1 Lewis	3:56.95		3/29
9	Josslyn GOANA	FR #12 Illinois-Springfie	18:31.28	3/28			Rebecca Cravedi,					
10	Emma NEAL	JR #3 Maryville (Mo.)	{2} <b>18:36.60</b>	3/28			Kristina Findley					
	Wo	men's 10,000 Mete	rs		4	48	Adonya Taylor, Divine		#8 McKendree	3:57.89		3/29
1 2	Hannah SMRCKA	SR #1 Lewis	33:38.71	3/28			Ozomma, Iyanna Dear, Mickayla					
2 4	Maddie MILLER	JR #12 Illinois-Springfie	34:29.52	3/28			Sutherland					
3 10	Naylah ALLEN	SR #1 Lewis	{2} <b>35:07.60</b>	3/28	5	68	Emoni Owens,		#3 Maryville (Mo.)	4:03.23		3/29
4 15	Madilyn CALLOWAY	JR #1 Lewis	{3} <b>35:42.47</b>	3/28			Courtney Talley,					
5 <b>16</b>	Josephine BOBER	SR #1 Lewis	{4} <b>35:45.64</b>	3/28			Makayla Myers, Sarai					
6 <b>29</b>	Kaleigh INNISS	JR #12 Illinois-Springfie	{2} <b>37:00.25</b>	3/28			Brown		## <b>-</b>			2 (2.2
7 <b>49</b>	Jordan SERRAHN	SR #12 Illinois-Springfie	{3} <b>37:58.45</b>	3/28	6	79	Carmen Gentilia, Phoebe Canatsey,		#6 Truman	4:06.87		3/22
8 <b>51</b>	Chloe WANNAMAKER	SR #1 Lewis	{5} <b>38:09.52</b>	3/28			Madeline Sims, Raina					
9	Emma GASTON	JR #4 Indianapolis	40:57.12	3/28			Baker					
10	Allison THOMPSON	SO #12 Illinois-Springfie	{4} <b>42:50.84</b>	3/28	7	96	Leah Heck, Ellie Beck,		#9 Rockhurst	4:10.63		3/28
	We	omen's 4x100 Rela	у				Alexis O'Mara, Theresa Berger					
1 2	Stephanique Dean, Brianna Lord, Laura	#2 Southwest Bapti	45.00	3/29	8		Olivia Miles, Lauryn		#7 Missouri S&T	4:13.05		3/29
	Dixon, Collinique Farrington						Fenoglio, Ali McClure, Maya Wright					
2 12	Makayla Myers, Sarai	#3 Maryville (Mo.)	46.18	3/29	9		Leila Moore, Camryn		#11 William Jewell	4:35.34		3/28
	Brown, Chloe Davis,	mary vince (mo.)	10120	3,23			Thomas, Morgan					
	Emoni Owens						Mayo, Rylee Thompson					
3 <b>20</b>	Aaliyannah	#5 Lincoln (Mo.)	46.37	3/29				lom	en's High Jum	n		
	Anderson, Shantae George, Mattie				1	6	Karmen KUROWICKA		#1 Lewis	1.72m	5-7¾	3/29
	Brown, Monea Carey				2		Olivia HENKEL		#7 Missouri S&T	1.65m	5-5	3/22
4 26	Rebecca Cravedi,	#1 Lewis	46.72	3/22	3	21	Brynlee KEERAN	JR		{2} <b>1.56</b> m	5-11/4	3/29
	Faith Wyman,	_		,	3		Nehlia MILLS	JR		1.56m	5-11/4	3/29
	Katerina Kakaelaki,				5		Esme AUBUCHON		#6 Truman	1.55m	5-1	3/23
	Denise Hernandez			0.100			Odeshia NANTON	so			4-11½	3/29
5 <b>92</b>	Amber Cotton, Iyanna Dear, Helena	#8 McKendree	49.24	3/22	6 7		Lillian BOGARD		#11 William Jewell	{2}1.51m 1.50m	4-11	3/29
	Rohde, Divine				7		Morgan AHLE	JR		1.50m	4-11	3/28
	Ozomma										4-11	
6	Leila Moore, Camryn	#11 William Jewell	50.33	3/28	9		Kailyn WAKE	FR				3/29
	Thomas, Morgan				9		Lauryn FENOGLIO	30	#7 Missouri S&T	{2} <b>1.49m</b>	4-101/2	3/29

3/28



## **Conference TFRI Event Summary**





~ .	
	vc
(71	

as of 4/1/2025 7:55:20 AM ET

		И	on'	en's Pole Vaul	t		
1	18	Brynlee KEERAN	JR	#1 Lewis	3.80m	12-5½	3/29
2	32	Elizabeth ROTHWEILER	JR	#7 Missouri S&T	3.65m	11-11¾	3/29
2	32	Mackenzie VANBIBBER	JR	#4 Indianapolis	3.65m	11-11¾	3/30
4	74	Sofia OLSSON	FR	#1 Lewis	{2} <b>3.45m</b>	11-3¾	3/22
5	91	Jenna MUELLER	SO	#7 Missouri S&T	{2} <b>3.35m</b>	10-113/4	3/29
5	91	Riley WARREN	FR	#1 Lewis	{3} <b>3.35m</b>	10-113/4	3/29
5	91	Lillian CALLAHAN	FR	#4 Indianapolis	{2} <b>3.35m</b>	10-11¾	3/30
5	91	Emily YOUNG	SO	#2 Southwest Bapt	i 3.35m	10-11¾	3/29
9		Patrycja KARPIESIUK	JR	#1 Lewis	{4} <b>3.20m</b>	10-6	3/29
10		Katelyn TURNER	SO	#3 Maryville (Mo.)	3.15m	10-4	3/22
		W	om	en's Long Jum	р		
1	8	Denise HERNANDEZ	JR	#1 Lewis	5.95mw	19-61/4 (2.6)	3/22
2	11	Katerina KAKAELAKI	FR	#1 Lewis	{2} <b>5.91mw</b>	19-4¾ (2.9	3/29
3	20	Shinelle JHAGROO	FR	#8 McKendree	5.78m	18-11¾ (0.	0 3/22
4	39	Brittania INGRAM	SR	#5 Lincoln (Mo.)	5.63m	18-5¾ (1.2)	3/22
5	96	Ali MCCLURE	FR	#7 Missouri S&T	5.42m	17-9½ (1.3	3/22
6		Brynlee KEERAN	JR	#1 Lewis	{3} <b>5.39m</b>	17-8¼ (1.6,	3/29
7		Maya WRIGHT	JR	#7 Missouri S&T	{2} <b>5.35m</b>	17-6¾ (1.1,	3/22
8		Kaitlyn HUTCHINSON	SO	#1 Lewis	{4} <b>5.33mw</b>	17-6 (2.3)	3/29
9		Hailey SMITH	SO	#7 Missouri S&T	{3} <b>5.22mw</b>	17-1½ (2.1	3/29
10		Kelsey CRABTREE	FR	#2 Southwest Bapt	16-11½ (1.	1 3/22	
		Wo	ome	en's Triple Jum	р		
1	42	Brittania INGRAM	SR	#5 Lincoln (Mo.)	11.44m	37-6½ (0.0	3/29
2	52	Haylie HUTCHINSON	SO	#13 Upper Iowa	11.30mv	37-1 (2.1)	3/28
3	97	Leah HECK	FR	#9 Rockhurst	10.80m	35-51/4 (-0.3	3) 3/22
4		Autumn HAWKINS	SO	#3 Maryville (Mo.)		34-11¼ (3.	6 3/22
5		Caitlyn O'BOYLE	SO	#1 Lewis		34-¾ (3.0)	3/29
6		Taylor GREEN	FR	#2 Southwest Bapt		33-9¼ (3.6,	. '
7		Ar'Janay LANDERS	FR	#9 Rockhurst	{2} <b>9.81m</b>	32-21/4 (0.3)	-/
8		Talia MYLES	FR	#1 Lewis	{2} <b>9.59m</b>	31-5¾ (1. <mark>5</mark> ,	3/29
			Vor	nen's Shot Put			
1		Julia HAHN	JR	#3 Maryville (Mo.)	13.07m	42-10¾	3/22
2		Faith HENSEL	JR	#4 Indianapolis	13.06m	42-101/4	3/30
3	44	Liz VERMILLION	JR	#3 Maryville (Mo.)	{2} <b>13.01m</b>	42-81/4	3/29
3		Loria SNOWDEN	FR	#4 Indianapolis	{2} <b>13.01m</b>	42-81/4	3/30
5		Macie SWINEHART	SO	#4 Indianapolis	{3} <b>12.73m</b>	41-91/4	3/30
6		Sydney MORRIS	FR	#7 Missouri S&T	12.63m	41-51/4	3/29
7	80	Hannah DART	FR	#4 Indianapolis	{4} <b>12.55m</b>	41-21/4	3/30
8		Amanda NOEL	SO	#4 Indianapolis	{5} <b>12.22m</b>	40-11/4	3/30
9		Lauren WATTAWA	SO	#1 Lewis	11.57m	37-11½	3/22
10		Myah BRINKER	JR	#13 Upper Iowa	11.56m	37-111/4	3/28

	Women's Discus												
1	23	Aubrey BRINKMAN	JR	#1 Lewis 45.71m 150-0	3/22								
2	47	Zoe PENTECOST	SR	#4 Indianapolis 43.10m 141-5	3/30								
3	71	Macie SWINEHART	SO	#4 Indianapolis {2} 41.83m 137-3	3/30								
4	80	Audra HOGAN	SR	#4 Indianapolis {3}41.46m 136-0	3/30								
5	86	Amanda NOEL	SO	#4 Indianapolis {4} 41.10m 134-10	3/30								
6		Madelaine FISCHER	FR	#7 Missouri S&T <b>39.55m</b> 129-9	3/29								
7		Sydney MORRIS	FR	#7 Missouri S&T {2} 38.95m 127-10	3/22								
8		Faith HENSEL	JR	#4 Indianapolis {5} <b>38.91m</b> 127-8	3/30								
9		Kiana MAGHANOY	SR	#13 Upper Iowa <b>38.60m</b> <i>126-8</i>	3/28								
10		Liz VERMILLION	#3 Maryville (Mo.) 38.59m 126-7	3/29									
		ı	Vor	nen's Hammer									
1	5	Zoe PENTECOST	SR	#4 Indianapolis 59.28m 194-6	3/30								
2	18	Audra HOGAN	SR	#4 Indianapolis {2} <b>53.79m</b> 176-6	3/30								
3	40	MaKenna MASCHINO	SR	#4 Indianapolis {3} 50.82m 166-9	3/30								
4	80	Maya EFODI	FR	#4 Indianapolis {4} 47.72m 156-7	3/30								
5		Macie SWINEHART	SO	#4 Indianapolis {5}46.30m 151-11	3/30								
6		Aubrey BRINKMAN	JR	#1 Lewis 45.93m 150-8	3/22								
7		Dylan COLEMAN	JR	#2 Southwest Bapti 45.60m 149-7	3/22								
8		Jada ALFARO	JR	#11 William Jewell <b>45.50m</b> 149-4	3/28								
9		Bobbie POLLARD	SR	#11 William Jewell {2} <b>43.19m</b> 141-9	3/28								
10		Amanda NOEL	SO	#4 Indianapolis {6} 42.62m 139-10	3/30								
			Wo	men's Javelin									
1	5	Alexis O'FARRELL	JR	#2 Southwest Bapti 47.67m 156-5	3/29								
2	9	Savannah MANTHEY	SO	#2 Southwest Bapti{2} 47.06m 154-5	3/29								
3	36	Amelia WHITE	FR	#10 Drury <b>40.60m</b> 133-3	3/29								
4	46	Ayne HELD	FR	#3 Maryville (Mo.) 39.73m 130-4	3/29								
5	66	Hope WOODALL	SO	#2 Southwest Bapti{3} <b>38.06m</b> 124-11	3/29								
6	87	Amanda NOEL	SO	#4 Indianapolis 36.77m 120-8	3/30								
7		Gracie METZGER	SO	#3 Maryville (Mo.) {2} <b>34.84m</b> 114-4	3/29								
8		Maya WRIGHT	JR	#7 Missouri S&T <b>34.30m</b> 112-7	3/29								
9		Liz VERMILLION	JR	#3 Maryville (Mo.) {3} <b>33.66m</b> 110-5	3/22								
10		Alexis LAY	FR	#7 Missouri S&T {2} <b>33.17m</b> 108-10	3/29								



## **Conference TFRI Event Summary**

G-MAC



as of 4/1/2025 7:55:20 AM ET

		И	/om	en's 100 Mete	rs		
1	14	Brianna CHENEVEY	SO	#1 Ashland	11.61w	(3.4)	3/30
2	17	Summer SWARTWOUT	FR	#6 Cedarville	11.65w	(3.4)	3/30
3	58	Nevaeh LEWIS	FR	#3 Tiffin	11.99	(0.8)	3/30
4	77	Greta BARKER	SR	#1 Ashland	{2} <b>12.09w</b>	(3.4)	3/30
5	81	Hailey RIOS	SO	#1 Ashland	{3} <b>12.11w</b>	(3.4)	3/30
6		Eleanor MINNING	JR	#2 Hillsdale	12.19	(0.8)	3/30
7		Taylor SCRIBNER	FR	#5 Findlay	12.40w	(2.5)	3/30
8		Mallory GASPER	{2} <b>12.43</b> w	(2.5)	3/30		
9		Nora HAGAN	{3} <b>12.50w</b>	(2.7)	3/30		
10		Tatiyana COOPER- LAYLOR	SR	#3 Tiffin	{2} <b>12.54</b>	(0.8)	3/30
		Wom	en':	ร 100 Meter Hเ	ırdles		
1	46	Alena CHANEY	SR	#3 Tiffin	14.63	(1.1)	3/30
2	76	Cassidy VOGT	SR	#3 Tiffin	{2} <b>14.86</b>	(1.1)	3/30
3		Amelia MIZELLE	JR	#5 Findlay	15.14w	(2.7)	3/30
4		Gloria MENGOLO	FR	#5 Findlay	{2} <b>15.18w</b>	(2.7)	3/30
5		Keiyera JOHNSON	SO	#7 Northwood (Mi	icl <b>15.67</b>	(0.5)	3/22
6		Jordan HAMPTON	SR	#1 Ashland	15.68w	(3.3)	3/30
7		Nola HIPKINS	SO	#2 Hillsdale	15.70	(1.1)	3/30
8		Julie WHITE	SR FR	#4 Walsh	16.16	(-0.7)	3/29
9		Kyla MILLER		#4 Walsh	{2}16.35	(-0.5)	3/22
10		Ava MYLOR	SO	#3 Tiffin	{3} <b>16.68</b>	(1.1)	3/30
				1 000 11 1			
				en's 200 Mete			
1	22	Summer SWARTWOUT	/om FR	#6 Cedarville	24.15	(0.4)	3/30
2	33	Summer SWARTWOUT Nevaeh LEWIS	FR FR	#6 Cedarville  #3 Tiffin	24.15	(0.6)	3/30
2	33 50	Summer SWARTWOUT Nevaeh LEWIS Eleanor MINNING	FR FR JR	#6 Cedarville  #3 Tiffin #2 Hillsdale	24.15 24.30 24.57	(0.6)	3/30 3/30
2 3 4	33 50 61	Summer SWARTWOUT Nevaeh LEWIS Eleanor MINNING Greta BARKER	FR FR JR SR	#6 Cedarville  #3 Tiffin  #2 Hillsdale  #1 Ashland	24.15 24.30 24.57 24.66	(0.6) (0.6) (0.4)	3/30 3/30 3/30
2 3 4 5	33 50 61	Summer SWARTWOUT Nevaeh LEWIS Eleanor MINNING Greta BARKER Maddie STACEY	FR FR JR SR SR	#6 Cedarville  #3 Tiffin  #2 Hillsdale  #1 Ashland  #1 Ashland	24.15 24.30 24.57 24.66 {2}24.80w	(0.6) (0.6) (0.4) (2.6)	3/30 3/30 3/30 3/30
2 3 4 5 6	33 50 61	Summer SWARTWOUT Nevaeh LEWIS Eleanor MINNING Greta BARKER Maddie STACEY Liana RODRIGUEZ	FR FR JR SR SR SR	#6 Cedarville  #3 Tiffin  #2 Hillsdale  #1 Ashland  #3 Tiffin	24.15 24.30 24.57 24.66 {2}24.80w {2}24.94	(0.6) (0.6) (0.4) (2.6) (0.6)	3/30 3/30 3/30 3/30 3/30
2 3 4 5 6 7	33 50 61	Summer SWARTWOUT Nevaeh LEWIS Eleanor MINNING Greta BARKER Maddie STACEY Liana RODRIGUEZ Mia GARDNER	FR FR JR SR SR SR SR	#6 Cedarville  #3 Tiffin  #2 Hillsdale  #1 Ashland  #1 Ashland  #3 Tiffin  #1 Ashland	24.15 24.30 24.57 24.66 {2}24.80w {2}24.94 {3}24.96	(0.6) (0.6) (0.4) (2.6) (0.6) (0.9)	3/30 3/30 3/30 3/30 3/30 3/30
2 3 4 5 6 7 8	33 50 61	Summer SWARTWOUT Nevaeh LEWIS Eleanor MINNING Greta BARKER Maddie STACEY Liana RODRIGUEZ Mia GARDNER Mallory GASPER	FR  FR  JR  SR  SR  SR  SR  SR  SR	#6 Cedarville  #3 Tiffin  #2 Hillsdale  #1 Ashland  #1 Ashland  #3 Tiffin  #1 Ashland  #6 Cedarville	24.15 24.30 24.57 24.66 {2}24.80w {2}24.94 {3}24.96 {2}25.22w	(0.6) (0.6) (0.4) (2.6) (0.6) (0.9) (2.6)	3/30 3/30 3/30 3/30 3/30 3/30
2 3 4 5 6 7 8 9	33 50 61	Summer SWARTWOUT Nevaeh LEWIS Eleanor MINNING Greta BARKER Maddie STACEY Liana RODRIGUEZ Mia GARDNER Mallory GASPER Aniya SEWARD	FR  FR  JR  SR  SR  SR  SR  SR  SO  SR	#6 Cedarville  #3 Tiffin  #2 Hillsdale  #1 Ashland  #3 Tiffin  #1 Ashland  #6 Cedarville  #1 Ashland	24.15 24.30 24.57 24.66 {2}24.80w {2}24.94 {3}24.96 {2}25.22w {4}25.57	(0.6) (0.6) (0.4) (2.6) (0.6) (0.9) (2.6) (0.4)	3/30 3/30 3/30 3/30 3/30 3/30 3/30 3/30
2 3 4 5 6 7 8	33 50 61	Summer SWARTWOUT Nevaeh LEWIS Eleanor MINNING Greta BARKER Maddie STACEY Liana RODRIGUEZ Mia GARDNER Mallory GASPER Aniya SEWARD Jade AVANCE	FR  FR  JR  SR  SR  SR  SR  SR  JR	#6 Cedarville  #3 Tiffin  #2 Hillsdale  #1 Ashland  #3 Tiffin  #1 Ashland  #6 Cedarville  #1 Ashland  #6 Ashland	24.15 24.30 24.57 24.66 {2}24.80w {2}24.94 {3}24.96 {2}25.22w {4}25.57 {5}25.61	(0.6) (0.6) (0.4) (2.6) (0.6) (0.9) (2.6)	3/30 3/30 3/30 3/30 3/30 3/30
2 3 4 5 6 7 8 9	33 50 61 86	Summer SWARTWOUT Nevaeh LEWIS Eleanor MINNING Greta BARKER Maddie STACEY Liana RODRIGUEZ Mia GARDNER Mallory GASPER Aniya SEWARD Jade AVANCE	FR FR JR SR SR SR SR SR JR SO SR JR	#6 Cedarville  #3 Tiffin  #2 Hillsdale  #1 Ashland  #1 Ashland  #3 Tiffin  #1 Ashland  #6 Cedarville  #1 Ashland  #6 Ashland  #1 Ashland  #1 Ashland	24.15 24.30 24.57 24.66 {2}24.80w {2}24.94 {3}24.96 {2}25.22w {4}25.57 {5}25.61	(0.6) (0.6) (0.4) (2.6) (0.6) (0.9) (2.6) (0.4)	3/30 3/30 3/30 3/30 3/30 3/30 3/30 3/30
2 3 4 5 6 7 8 9 10	33 50 61 86	Summer SWARTWOUT Nevaeh LEWIS Eleanor MINNING Greta BARKER Maddie STACEY Liana RODRIGUEZ Mia GARDNER Mallory GASPER Aniya SEWARD Jade AVANCE	FR FR JR SR SR SR SO SR JR JR	#6 Cedarville  #3 Tiffin  #2 Hillsdale  #1 Ashland  #1 Ashland  #3 Tiffin  #1 Ashland  #6 Cedarville  #1 Ashland  #1 Ashland  #1 Ashland  #1 Ashland  #1 Ashland	24.15 24.30 24.57 24.66 {2}24.80w {2}24.94 {3}24.96 {2}25.22w {4}25.57 {5}25.61	(0.6) (0.6) (0.4) (2.6) (0.6) (0.9) (2.6) (0.4)	3/30 3/30 3/30 3/30 3/30 3/30 3/30 3/30
2 3 4 5 6 7 8 9 10	33 50 61 86	Summer SWARTWOUT Nevaeh LEWIS Eleanor MINNING Greta BARKER Maddie STACEY Liana RODRIGUEZ Mia GARDNER Mallory GASPER Aniya SEWARD Jade AVANCE  Jade AVANCE Alaysia BROOKS	FR  FR  JR  SR  SR  SR  SR  SO  SR  JR  JR  JR  SR	#6 Cedarville  #3 Tiffin  #2 Hillsdale  #1 Ashland  #1 Ashland  #3 Tiffin  #1 Ashland  #6 Cedarville  #1 Ashland  #1 Ashland  #1 Ashland  #1 Ashland  #1 Pursuline	24.15 24.30 24.57 24.66 {2}24.80w {2}24.94 {3}24.96 {2}25.22w {4}25.57 {5}25.61 **S 56.99 57.55	(0.6) (0.6) (0.4) (2.6) (0.6) (0.9) (2.6) (0.4)	3/30 3/30 3/30 3/30 3/30 3/30 3/30 3/30
2 3 4 5 6 7 8 9 10	33 50 61 86	Summer SWARTWOUT Nevaeh LEWIS Eleanor MINNING Greta BARKER Maddie STACEY Liana RODRIGUEZ Mia GARDNER Mallory GASPER Aniya SEWARD Jade AVANCE  Jade AVANCE Alaysia BROOKS Allea GRAVES	FR  FR  JR  SR  SR  SR  SR  SO  SR  JR  JR  SR  FR	#6 Cedarville  #3 Tiffin  #2 Hillsdale  #1 Ashland  #1 Ashland  #3 Tiffin  #1 Ashland  #6 Cedarville  #1 Ashland  #0 Ashland  #1 Ashland  #1 White Ashland  #2 White Ashland  #3 White Ashland  #4 White Ashland  #6 White Ashland  #7 White Ashland  #8 Walone	24.15  24.30 24.57 24.66 {2}24.80w {2}24.94 {3}24.96 {2}25.22w {4}25.57 {5}25.61  7S 56.99 57.55 57.84	(0.6) (0.6) (0.4) (2.6) (0.6) (0.9) (2.6) (0.4)	3/30 3/30 3/30 3/30 3/30 3/30 3/30 3/30
2 3 4 5 6 7 8 9 10	33 50 61 86	Summer SWARTWOUT Nevaeh LEWIS Eleanor MINNING Greta BARKER Maddie STACEY Liana RODRIGUEZ Mia GARDNER Mallory GASPER Aniya SEWARD Jade AVANCE  Jade AVANCE Alaysia BROOKS	FR  FR  JR  SR  SR  SR  SR  SO  SR  JR  JR  JR  SR	#6 Cedarville  #3 Tiffin  #2 Hillsdale  #1 Ashland  #1 Ashland  #3 Tiffin  #1 Ashland  #6 Cedarville  #1 Ashland  #1 Ashland  #1 Ashland  #1 Ashland  #1 Pursuline	24.15 24.30 24.57 24.66 {2}24.80w {2}24.94 {3}24.96 {2}25.22w {4}25.57 {5}25.61 **S 56.99 57.55	(0.6) (0.6) (0.4) (2.6) (0.6) (0.9) (2.6) (0.4)	3/30 3/30 3/30 3/30 3/30 3/30 3/30 3/30
2 3 4 5 6 7 8 9 10	33 50 61 86	Summer SWARTWOUT Nevaeh LEWIS Eleanor MINNING Greta BARKER Maddie STACEY Liana RODRIGUEZ Mia GARDNER Mallory GASPER Aniya SEWARD Jade AVANCE Jade AVANCE Alaysia BROOKS Allea GRAVES Olivia SAYLOR	FR  FR  JR  SR  SR  SR  SO  SR  JR  JR  FR  FR	#6 Cedarville  #3 Tiffin  #2 Hillsdale  #1 Ashland  #3 Tiffin  #1 Ashland  #6 Cedarville  #1 Ashland  #1 Ashland  #1 Ashland  #1 Ashland  #1 Ashland  #1 Ashland  #8 Walone  #8 Malone  #1 Ashland	24.15  24.30 24.57 24.66 {2}24.80w {2}24.94 {3}24.96 {2}25.22w {4}25.57 {5}25.61  7S 56.99 57.55 57.84 {2}58.54	(0.6) (0.6) (0.4) (2.6) (0.6) (0.9) (2.6) (0.4)	3/30 3/30 3/30 3/30 3/30 3/30 3/30 3/30
2 3 4 5 6 7 8 9 10 1 2 3 4 5	33 50 61 86	Summer SWARTWOUT Nevaeh LEWIS Eleanor MINNING Greta BARKER Maddie STACEY Liana RODRIGUEZ Mia GARDNER Mallory GASPER Aniya SEWARD Jade AVANCE  Jade AVANCE Alaysia BROOKS Allea GRAVES Olivia SAYLOR Nicole MARSHALL	FR  FR  JR  SR  SR  SR  SO  SR  JR  JR  FR  FR  FR  SR	#6 Cedarville  #3 Tiffin  #2 Hillsdale  #1 Ashland  #1 Ashland  #3 Tiffin  #1 Ashland  #6 Cedarville  #1 Ashland  #1 Ashland  #1 Ashland  #1 Ashland  #1 Ashland  #1 Ashland  #2 Hillsdale	24.15  24.30 24.57 24.66 {2}24.80w {2}24.94 {3}24.96 {2}25.22w {4}25.57 {5}25.61  **S**  56.99 57.55 57.84 {2}58.54 58.85 {3}58.96	(0.6) (0.6) (0.4) (2.6) (0.6) (0.9) (2.6) (0.4)	3/30 3/30 3/30 3/30 3/30 3/30 3/30 3/30
2 3 4 5 6 7 8 9 10 1 2 3 4 5 6	33 50 61 86	Summer SWARTWOUT Nevaeh LEWIS Eleanor MINNING Greta BARKER Maddie STACEY Liana RODRIGUEZ Mia GARDNER Mallory GASPER Aniya SEWARD Jade AVANCE  Jade AVANCE Alaysia BROOKS Allea GRAVES Olivia SAYLOR Nicole MARSHALL Mia GARDNER	FR  FR  JR  SR  SR  SR  SO  SR  JR  JR  FR  FR  SR  SR	#6 Cedarville  #3 Tiffin  #2 Hillsdale  #1 Ashland  #1 Ashland  #3 Tiffin  #1 Ashland  #6 Cedarville  #1 Ashland  #1 Ashland  #1 Ashland  #1 Ashland  #1 Ashland  #2 Hillsdale  #1 Ashland	24.15  24.30 24.57 24.66 {2}24.80w {2}24.94 {3}24.96 {2}25.22w {4}25.57 {5}25.61  7S 56.99 57.55 57.84 {2}58.54 58.85	(0.6) (0.6) (0.4) (2.6) (0.6) (0.9) (2.6) (0.4)	3/30 3/30 3/30 3/30 3/30 3/30 3/30 3/30
2 3 4 5 6 7 8 9 10 1 2 3 4 5 6 7	33 50 61 86	Summer SWARTWOUT Nevaeh LEWIS Eleanor MINNING Greta BARKER Maddie STACEY Liana RODRIGUEZ Mia GARDNER Mallory GASPER Aniya SEWARD Jade AVANCE  Jade AVANCE Alaysia BROOKS Allea GRAVES Olivia SAYLOR Nicole MARSHALL Mia GARDNER Maddie STACEY	FR  FR  JR  SR  SR  SR  SO  SR  JR  JR  SR  FR  FR  SR  SR  SR	#6 Cedarville  #3 Tiffin  #2 Hillsdale  #1 Ashland  #1 Ashland  #6 Cedarville  #1 Ashland  #6 Cedarville  #1 Ashland  #9 Ursuline  #8 Malone  #1 Ashland  #2 Hillsdale  #1 Ashland  #2 Ashland  #3 Ashland  #4 Ashland	24.15  24.30 24.57 24.66 {2}24.80w {2}24.94 {3}24.96 {2}25.22w {4}25.57 {5}25.61  7'S 56.99 57.55 57.84 {2}58.54 58.85 {3}58.96 {4}59.30	(0.6) (0.6) (0.4) (2.6) (0.6) (0.9) (2.6) (0.4)	3/30 3/30 3/30 3/30 3/30 3/30 3/30 3/30
2 3 4 5 6 7 8 9 10 1 2 3 4 5 6 7 8 8 9	33 50 61 86	Summer SWARTWOUT Nevaeh LEWIS Eleanor MINNING Greta BARKER Maddie STACEY Liana RODRIGUEZ Mia GARDNER Mallory GASPER Aniya SEWARD Jade AVANCE  Jade AVANCE Alaysia BROOKS Allea GRAVES Olivia SAYLOR Nicole MARSHALL Mia GARDNER Maddie STACEY Jordan ROSALES	FR  FR  JR  SR  SR  SR  SO  SR  JR  JR  FR  FR  SR  SR  SR  SR  SR  SR  SR  S	#6 Cedarville  #3 Tiffin  #2 Hillsdale  #1 Ashland  #1 Ashland  #6 Cedarville  #1 Ashland  #1 Ashland  #1 Ashland  #1 Ashland  #1 Ashland  #1 Ashland  #9 Ursuline  #8 Malone  #1 Ashland  #2 Hillsdale  #1 Ashland  #2 Ashland  #1 Ashland  #1 Ashland  #1 Ashland	24.15  24.30 24.57 24.66 {2}24.80w {2}24.94 {3}24.96 {2}25.22w {4}25.57 {5}25.61  /S  56.99 57.55 57.84 {2}58.54 58.85 {3}58.96 {4}59.30 {5}59.68	(0.6) (0.6) (0.4) (2.6) (0.6) (0.9) (2.6) (0.4)	3/30 3/30 3/30 3/30 3/30 3/30 3/30 3/30

		Wom	en's	400 Meter Huro	lles	
1	40	Zanri BLACK	FR	#5 Findlay	1:03.46	3/30
2		Montana WALKER	JR	#1 Ashland	1:05.21	3/30
3		Peyton HEITMEYER	JR		2}1:05.61	3/30
4		Jenna GAUL	JR	#7 Northwood (Mic	1:06.54	3/22
5		Odessa SMITH	SO	_	2}1:06.72	3/30
6		Nola HIPKINS	SO	#2 Hillsdale	1:07.03	3/30
7		Amelia MAIER	FR	#6 Cedarville	1:08.36	3/30
8		Julia WALSH	JR	#4Walsh	1:08.70	3/29
9		Cara PIPITONE	FR	#8 Malone	1:09.07	3/29
10		Gianna LODICE	FR	#2 Hillsdale {2	2}1:09.21	3/30
		И	'om	en's 800 Meters		
1	14		SR	#3 Tiffin	2:10.23	3/29
2	28	Reese DRAGOVICH	SR	#2Hillsdale	2:11.72c (2:12.11A)	3/22
3	36	Claire RETHMAN	JR	#4Walsh	2:13.12	3/29
4	37	Alaysia BROOKS	SR	#9 Ursuline	2:13.19	3/29
5	47	A'Zaria THOMAS	SR	#9 Ursuline {2	2}2:14.30	3/29
6	76	Ariel WARNER	SO	#7 Northwood (Mic	2:16.25	3/22
7	92	Megan ROBERTS	so	#2 Hillsdale {2	2}2:17.34	3/29
8		Rylee YOCUM	SR	#8 Malone	2:19.09	3/29
9		Dyllan HASLER	JR	#10 Thomas More (K	2:20.70	3/29
10		Kaylee LOCKE	SO	#7 Northwood (Mic/{2	2}2:20.81	3/22
		W	ome	en's 1500 Meters		
1	10	Evyn HUMPHREY	FR	#2 Hillsdale	4:26.21	3/29
2	22	Ines MACADAM	SR	#3 Tiffin	4:31.62	3/29
3	25	Emily WALSH	SR	#6 Cedarville	4:33.30	3/30
4	55	Andi MANN	SR	#4 Walsh	4:38.22	3/29
5	56	Hope SIEVERT	SR	#1 Ashland	4:38.40	3/30
6	95	Audrianna ENNS	JR	#6 Cedarville {2	2}4:43.70	3/30
7		Rylee YOCUM	SR	#8 Malone	4:45.29	3/29
8		Aubrey HAYES	SO		B} <b>4:45.50</b>	3/30
9		Alyssa STONER	SO		2} <b>4:46.82</b>	3/29
10		Emilie LEMON	JR	#1 Ashland {2	2}4:47.30	3/30
		Wo	me	n's Steeplechas	e	
1		Anna ROBERTS	JR	#2 Hillsdale	11:29.69	3/29
2	63	Landry KOSKI	JR	#7 Northwood (Mic	11:48.16	3/22
3		Kaylee AULTMAN	SO	#7 Northwood (Mic/{2	2}12:35.06	3/22
4		Jaelyn PALMER	JR	#1 Ashland	13:08.72	3/30
5		Margaret MCSORLEY		#10 Thomas More (K	14:58.21	3/29
				en's 5000 Meters	;	
1	7	Allison KUZMA	FR	#2 Hillsdale	16:40.09	3/29
2		Claire RETHMAN	JR	#4 Walsh	17:03.06	3/22
3		Savannah ACKLEY	SR	#6 Cedarville	17:34.33	3/30
4	81	Savannah FRALEY	SO		2}17:43.90	3/29
5		Bailey MENEGAY	JR		2}18:01.84	3/22
6		Alyson ENNS	FR		2}18:02.25	3/30
7		Natalie BOYDEN	SR	•	3}18:07.66	3/22
8		Izzy RAMMEL	SR		1} 18:26.14	3/29
9		Molly COLEMAN	SO	#1 Ashland	18:32.59	3/30
10		Savannah FAUGHT	JR	#10 Thomas More (K	18:34.63	3/22







				G-	MAC	2			as of	4/1/2025	7:55:20 A	AM ET
	Wo	men's 10,000 Met	ers				V	Vom	en's Pole Vault			
1 8	<b>37</b> Helen RHYMER	FR #6 Cedarville	39:57.58	3/30	1	10	Tara TOWNSEND	JR	#2 Hillsdale	3.90m	12-9½	3/29
	W	omen's 4x100 Rela	ν		2	21	Colleen STEINMETZ	FR	#5 Findlay	3.79m	12-51/4	3/30
1 :	29 Odessa Smith,	#1 Ashland	46.97	3/30	2	21	Tru BUDDENBERG	SO	#5 Findlay	3.79m	12-51/4	3/30
	Brianna Chenevey,	_			4	23	Katie CLIFFORD	SR	#2 Hillsdale	[2] <b>3.78m</b>	12-4¾	3/29
	Greta Barker, Hailey				5	32	Makayla MAY	SO	#3 Tiffin	3.65m	11-11¾	3/30
_	Rios	#7.N1 1/8.4*	1 40.00	2/02	6	43	Sarah MASUOKA	SR	#1 Ashland	3.64m	11-111/4	3/30
2	Keiyera Johnson, Breanna Hyde, Jenna	#7 Northwood (Mid	49.98	3/22	7	54	Peyton PROFFITT	SO	#12 Ohio Dominican	3.50m	11-5¾	3/29
	Gaul, Dannyka				7	54	Kate ARCHER	FR	# <mark>4</mark> Walsh	3.50m	11-5¾	3/29
	Johnson				9	69	Allie DUNLAP	SO	#1 Ashland	[2] <b>3.49m</b>	11-51/4	3/30
3	Nikane Ambos, Shyla	#12 Ohio Dominicar	50.41	3/29	9	69	Maci AMES	SO	#5 Findlay	[3] <b>3.49m</b>	11-51/4	3/30
	Pemberton, Naomi				9	69	Sophia SCHNEIDER	JR	#6 Cedarville	3.49m	11-51/4	3/30
4	Haring, Faith Yancey Emma Gullion, Kyla	#4 Walsh	52.45	3/22			И	/om	en's Long Jump	)		
4	Miller, Talia McLin,	"" Watsii	52.45	3/22	1	49	Julie WHITE	SR		5.60m	18-4½ (-1.	.5) 3/29
	Addison Vickery				2	90	Savahnna GYASI-	SO	#9 Ursuline	5.44m	17-10¼ (1	.0 <b>3/29</b>
	W	omen's 4x400 Rela	7V				NIMAKO					
1	<b>34</b> Hope Carroll,	#6 Cedarville	4:07.85	3/30	3		Mackenzie CUTLIP	SO	# <mark>4</mark> Walsh {	[2] <b>5.32m</b>	17-5½ (-1.	.2) 3/29
	Addison Harrington,				4		Breanna HYDE	SO	#7 Northwood (Mic	5.27mw	17-3½ (2.3	3) 3/22
	Aubrey Hayes,				5		Joyce STALLARD	FR	#1 Ashland	5.09mw	16-8½ (3.6	6) 3/30
2	Sydney Diedrich	#7 No / N/ .	1 4:40.05	2/22	6		Dannyka JOHNSON	FR	#7 Northwood (Mic	[2] <b>5.08m</b>	16-8 (0.8)	3/22
2	Jenna Gaul, Keiyera Johnson, Hailey	#7 Northwood (Mid	4:13.85	3/22	6		Baelyn ZITZMANN	FR	#2 Hillsdale	5.08m	16-8 (1.0)	3/29
	Granata, Brooklyn				8		Alaina HELLER	FR	#1 Ashland	[2] <b>5.04mw</b>	16-6½ (2.	5) 3/30
	Wolcott			_	9		Allison MEIXNER	SO	#1 Ashland	[3] <b>4.90mw</b>	16-1 (2.6)	3/30
3	Brooklyn McIntylre,	#8 Malone	4:16.51	3/22	10		Sidney SHEPPERT	SO	#1 Ashland	[4] <b>4.75m</b>	15-7 (1.6)	3/30
	Cara Pipitone, Gabriella Gudger,						W	ome	en's Triple Jum <sub>l</sub>	ס		
	Allea Graves				1	42	Savahnna GYASI-	SO	#9 Ursuline	11.44m	37-6½ (-0.	.7) 3/29
4	Dyllan Hasler, Joelle	#10 Thomas More (F	4:16.66	3/22			NIMAKO					
	Klavon, Ashtyn		•		2		Mackenzie CUTLIP	SO	#4 Walsh	10.22m	33-6½ (1.6	6) 3/22
	Gindling, Marlee Ross							Wor	nen's Shot Put			
5	Greta Macadam, Zaynah Tate, Danielle	#3 Tiffin	4:21.00	3/30	1	2	Molly WINNER	SO	#1 Ashland	14.98m	49-1¾	3/30
	Davis, Anna Brodman				2	22	Kelsey HANSEN	SO	#7 Northwood (Mic	13.61m	44-8	3/22
	,	omen's High Jum	n		3	23	Kelsey KINSLEY	SR	#1 Ashland	[2] <b>13.59m</b>	44-7	3/30
1	C'airra CARTER	SR #3 Tiffin	1.68m	5-6 <b>3/30</b>	4	25	Coulter BROOKE	SR	#5 Findlay	13.49m	44-31/4	3/30
_	45 Abby WHEELER	JR #1 Ashland	1.63m	5-4 <sup>1</sup> / <sub>4</sub> 3/30	5	34	Kaitlyn GUM	SO	#3 Tiffin	13.07m	42-10¾	3/30
	55 Baelyn ZITZMANN	FR #2 Hillsdale	1.61m	5-3 <sup>1</sup> / <sub>4</sub> 3/29	6	65	Julia FEIK	JR	#1 Ashland	[3] <b>12.71m</b>	41-81/2	3/30
	Maggie WALDO	JR #11 Lake Erie	1.56m	5-11/4 3/29	7	66	Jennifer PATRICK	FR	#1 Ashland	[4] <b>12.70m</b>	41-8	3/30
5	Kara FIELDS	SO #1 Ashland	{2} <b>1.53m</b>	5-1/4 3/30	8	67	Kelsey KENNON	SR	#5 Findlay	[2] <b>12.68m</b>	41-71/4	3/30
6	Reina MCMAHON	FR #7 Northwood (Mic		4-9 3/22	9	98	Emma BAILEY	SR	#6 Cedarville	12.33m	40-5½	3/30
6	Abigail TEMPLE	FR #3 Tiffin	{2} <b>1.45</b> m	4-9 3/30	10		Tatum MILLER	SO	<mark>#4</mark> Walsh	12.22m	40-11/4	3/22
8	Stephanie SMITH	FR #5 Findlay	1.38m	4-61/4 3/30				Wo	men's Discus			
9	Kennedy SHAULL	FR #5 Findlay	{2} <b>1.33m</b>	4-41/4 3/30	1	12	Jennifer PATRICK	FR	#1 Ashland	47.12m	154-7	3/30
,	Refilledy STIAGEE	TK 22 I matay	(2) 1.33111	3/30	2	66	Harley WEST	SR	#3 Tiffin	42.08m	138-1	3/30
					3	72	Kelsey HANSEN	SO	#7 Northwood (Mic	41.79m	137-1	3/29
					4		Kelsey KENNON	SR	#5 Findlay	39.12m	128-4	3/30
					5		Tatum MILLER	so	# <mark>4</mark> Walsh	38.66m	126-10	3/22
					6		Olivia NEWSOME	SO	#2 Hillsdale	38.55m	126-6	3/21
					7		Olivia OOSTDYK	SR	#11 Lake Erie	37.93m	124-6	3/29
					8		Leslie POLLOCK	SO	#1 Ashland	[2] <b>37.54m</b>	123-2	3/30
					9		Ali MORRIS	JR	# <mark>4</mark> Walsh {	[2] <b>37.34m</b>	122-6	3/29
					10		Ava KIEFER	JR	#5 Findlay	[2] <b>37.30m</b>	122-5	3/30



## **Conference TFRI Event Summary**



G-MAC

" tille	
as of 4/1/2025 7:55:20 A	AM ET

	Women's Hammer												
1	2	Molly WINNER	SO	#1 Ashland	61.14m	200-7	3/30						
2	11	Kaylyn BARNETTE	SR	#1 Ashland	{2} <b>55.60m</b>	182-5	3/30						
3	26	Richella SPIELVOGEL	SR	#11 Lake Erie	52.42m	172-0	3/29						
4	31	Katie SAYLES	SR	#2 Hillsdale	51.55m	169-2	3/21						
5	34	Juliet BERNARD	SR	#2 Hillsdale	{2} <b>51.37m</b>	168-7	3/21						
6	35	Kelsey KENNON	SR	#5 Findlay	51.32m	168-5	3/30						
7	49	Kaitlyn GUM	SO	#3 Tiffin	50.06m	164-3	3/30						
8	57	Coulter BROOKE	SR	#5 Findlay	{2} <b>49.32m</b>	161-10	3/30						
9	60	Kelsey KINSLEY	SR	#1 Ashland	{3} <b>49.02m</b>	160-10	3/30						
10	61	Kennedy FLORES	JR	#1 Ashland	{4} <b>48.94m</b>	160-7	3/30						
			Wo	men's Javelin									
1	90	Raegen HOWDYSHELL	JR	#6 Cedarville	36.70m	120-5	3/30						
2		Mackenzie CUTLIP	so	# <mark>4</mark> Walsh	32.06m	105-2	3/22						
3		Allie MOFFIT	JR	#7 Northwood (Mid	31.92m	104-9	3/22						
4		Kara FIELDS	SO	#1 Ashland	31.74m	104-2	3/30						
5		Hailey GRANATA	SR	#7 Northwood (Mid	[2] <b>28.21m</b>	92-6¾	3/22						
5		Hailey GRANATA Olivia LAZARUS	SR SO	#7 Northwood (Mid #1 Ashland	{2} <b>28.21m</b> {2} <b>26.84m</b>	92-6¾ 88-¾	3/22 <b>3/30</b>						
				#1 Ashland									







					GN	IAC	С			as of 4/1/2025 7:55:20 AM ET		
	W	'om	en's 100 Meters						Wome	en's	: 400 Meter Hurdles	
1 2	E'lexis HOLLIS	SR	#2 Central Washing	11.27w	(2.3)	3/29	1	23	Liv HEITE	SO	#5 Alaska Anchorag 1:02.30	3/29
2 47	Emma CANNAN	JR	#8 Simon Fraser	11.94	(-1.2)	3/29	2	34	Carley HUBER	SR	#2 Central Washing 1:03.17	3/22
3 67	Ashlyn NIELSEN	FR	#2 Central Washing{2	2}12.02	(0.9)	3/29	3	42	Ari NGUYEN	so	#1 Western Washin 1:03.73	3/22
4 69	Nerissa THOMPSON	JR	#3 Western Oregon	12.03	(-0.9)	3/29	4	82	Madeline LAMBING	SR	#3 Western Oregon 1:05.56	3/29
5	Jazmine DOTSON	JR	#3 Western Oregon {2	<u>2</u> } <b>12.33</b>	(-0.9)	3/29	5		Lacie SIMMONS	SO	#5 Alaska Anchorag{2}1:07.26	3/8
6	Hannah POLKINGHORN	JR	#1 Western Washing	12.34	(1.5)	3/8	6		Maddie WEATHERFORD	FR	#6 Northwest Nazaı 1:07.48	3/22
7	Caitlyn CHENEY	SR	#1 Western Washing{2	<u>2</u> } <b>12.35</b>	(0.4)	3/22	7		Hannah CHANG	JR	#4 Seattle Pacific 1:08.41	3/8
8	Mya RICHARDSON	JR	#7 Montana StBilli	12.37	(1.4)	3/27	8		McKinley EDDINGTON	FR	#5 Alaska Anchorag{3} 1:08.55	3/29
9	Zoe GONZALES	SO	#2 Central Washing{3	3}12.39	(0.8)	3/29	9		Linnea NAONE	FR	#4 Seattle Pacific {2} 1:11.87	3/8
10	Liv HEITE	SO	#5 Alaska Anchorag	12.42	(1.2)	3/8	10	)	Cecily EAGLETON	JR	#7 Montana StBilli 1:12.21	3/27
	Wom	en':	s 100 Meter Hurd	lles					W	om	en's 800 Meters	
1 14	Liv HEITE	SO	#5 Alaska Anchorag	14.10	(0.3)	3/8	1	33	Mia CROCKER	SR	#1 Western Washing 2:12.88	3/22
2 37	Hannah CHANG	JR	#4 Seattle Pacific	14.51	(1.0)	3/22	2	80	Stephanie MILLAR	SO	#8 Simon Fraser 2:16.54	3/23
3 <b>71</b>	. Emy NTEKPERE	SO	#2 Central Washing	14.82w	(2.3)	3/29	3	93	Elizabeth VANDERPUT	SR	#8 Simon Fraser {2} 2:17.35	3/29
4 77	Ari NGUYEN	SO	#1 Western Washing	14.87	(0.3)	3/8	4		Emmy KROONTJE	JR	#1 Western Washin { 2 } 2:19.74	3/22
5 <b>82</b>	Lacie SIMMONS	SO	#5 Alaska Anchorag{2	<u>2</u> }14.95	(0.3)	3/8	5		Jazmine LIEBL	JR	#3 Western Oregon 2:19.77	3/8
6 <b>93</b>	Mette VAN DER MEER	SR	#5 Alaska Anchorag{3	3}15.02	(1.4)	3/22	6		Madeline SEVERSON	SR	#7 Montana StBilli <b>2:19.96c</b> (2:20.36A)	3/29
7	Macy CLEMENS	SR	#3 Western Oregon	15.25	(0.0)	3/21	7		Kaydence NGUYEN	SO	#3 Western Oregon {2} 2:20.17	3/22
8	Aaliyah TABA	FR	#3 Western Oregon {2	<u>2</u> } <b>15.26</b>	(1.9)	3/8	8		Lucia GARCIA	so	#5 Alaska Anchorag 2:20.50	3/29
9	Amariyah CLAY	JR	#3 Western Oregon {3	3}15.30	(0.0)	3/21	9		Madison HURI	FR	#3 Western Oregon {3} 2:20.55	3/8
10	Carley HUBER	SR	#2 Central Washing{2	2} <b>15.31</b> w	(2.5)	3/29	10	)	Madelyn BUCKLEY	SR	#4 Seattle Pacific 2:21.19	3/1
	W	om/	en's 200 Meters						Wo	ome	n's 1500 Meters	
1 37	Kennedy COOK	SO	#1 Western Washing	24.33w	(3.3)	3/8	1	37	Mia CROCKER	SR	#1 Western Washins 4:34.72	3/22
2 63	Ashlyn NIELSEN	FR	#2 Central Washing	24.68	(1.0)	3/22	2	38	Annika ESVELT	SR	#4 Seattle Pacific 4:35.05	3/29
3 <b>98</b>	Elise HOPPER	JR	#2 Central Washing{2	2}24.91	(0.7)	3/29	3	41	Ryann SMITH	FR	#5 Alaska Anchorag 4:35.54	3/22
4	Nerissa THOMPSON	JR	#3 Western Oregon	25.19	(-0.4)	3/29	4	42	Selin TASDEMIR	JR	#8 Simon Fraser 4:35.56	3/23
5	Mya RICHARDSON	JR	#7 Montana StBilli	25.24	(1.6)	3/27	5	44	Emmy KROONTJE	JR	#1 Western Washin (2) 4:35.92	3/22
6	Hannah	JR	#1 Western Washing{2	<u>2</u> } <b>25.25</b>	(-0.1)	3/22	6	57	Jill PHILBIN	JR	#1 Western Washin <sub>{</sub> {3} <b>4:38.52</b>	3/29
	POLKINGHORN		_				7	78	Maya EWING	JR	#4 Seattle Pacific {2}4:41.26	3/1
7	Caitlyn CHENEY	SR			(1.0)	3/22	8	92	Lilli LINDNER	JR	#5 Alaska Anchorag{2}4:42.90	3/22
8	Liv HEITE	SO	#5 Alaska Anchorag	25.41w	(3.3)	3/8	9		Ashley REECK	JR	#1 Western Washin (4) 4:44.72	3/8
9	Johanna BROWN	SR	#4 Seattle Pacific	25.72w	(3.3)	3/8	10	)	Kyla POTRATZ	SO	#3 Western Oregon 4:45.93	3/8
10	Jaeland CUMMINGS	JR	#8 Simon Fraser	25.80	(-1.8)	3/29			Wo	me	n's Steeplechase	
	W	'om	en's 400 Meters	_			1	5	Maya EWING	JR	#4 Seattle Pacific 10:48.00	3/8
1 4	Bec BENNETT	JR	#1 Western Washing	54.25		3/22	2	22	Elie BASSETT	JR	#1 Western Washin 11:09.19	3/22
2 23	Kennedy COOK	SO	#1 Western Washing 2	<u>2</u> } <b>55.61</b>		3/22	3	25	Laura HALSELL	JR	#1 Western Washin{{2} 11:15.54	3/22
3 <b>53</b>	Donna Marie HARRIS	JR	#2 Central Washing	56.64		3/22	4	29	Selin TASDEMIR	JR	#8 Simon Fraser 11:19.71	3/29
4 62	Elise HOPPER	JR	#2 Central Washing{2	<u>2</u> } <b>56.81</b>		3/29	5	33	Skye STENEHJEM	FR	#1 Western Washin{{3} 11:23.46	3/22
5	Johanna BROWN	SR	#4 Seattle Pacific	58.01		3/22	6	36	Olivia FLACK	SR	#3 Western Oregon 11:26.30	3/22
6	Bella KLEIN	JR	#7 Montana StBilli	58.26		3/27	7	43	Avery WILLIAMSON	JR	#5 Alaska Anchorag 11:31.20	3/22
7	Jada SARRYS	FR	#4 Seattle Pacific {2	2}58.52		3/8	8	46	Cecily EAGLETON	JR	#7 Montana StBilli <b>11:33.30c</b> (11:41.68)	3/29
8	Evangeline ROWLAND	FR	#4 Seattle Pacific {3	3} <b>58.95</b>		3/29	9	49	Ella EDENS	so	#1 Western Washin{4}11:36.06	3/8
9	Gabriella HARMS	SO	#6 Northwest Nazaı	59.44		3/15	10	75	Charlotte GARDNER	FR	#3 Western Oregon {2} 11:55.57	3/29
10	Taylor BRASFIELD	FR	#3 Western Oregon			3/22						



### **Conference TFRI Event Summary**





GN								iNAC as of 4/1/2025 7:5					
	W	ome	en's 5000 Meters			Women's 4x400 Relay							
1	29 Maya EWING	JR	#4 Seattle Pacific	17:02.09	3/22	1	21	Donna Marie Harris,		#2 Central Washing	3:48.53		3/29
2	35 Kyla POTRATZ	SO	#3 Western Oregon	17:04.29	3/22			Elise Hopper, Carley					
3	<b>55</b> Emma SMITH	SR	#1 Western Washing	17:30.79	3/22	2	45	Huber, Ashlyn Nielser	1	#1 Western Washing	2.50.04		2/22
4	<b>62</b> Ashley REECK	JR	#1 Western Washin {{2	2}17:36.51	3/22	2	45	Kennedy Cook, Annabelle Heiman,		western wasning	3:56.84		3/22
5	<b>70</b> Alexis PARKER	JR	#1 Western Washing{3	B} <b>17:39.80</b>	3/22			Hannah Polkinghorn,					
6	92 Danielle MCLAIN	SO	#1 Western Washin [4	<b>17:49.69</b>	3/22			Ari Nguyen					
7	99 Payton CONOVER	FR	#2 Central Washing	17:53.64	3/22	3	47	Hannah Chang,		#4 Seattle Pacific	3:57.43		3/22
8	Makendra MCCARTY	FR	#5 Alaska Anchorag	17:54.12	3/22			Johanna Brown, Sophie Hanay, Jada					
9	Maslin SIGLER	FR	#3 Western Oregon {2	2}17:56.98	3/22			Sarrys					
10	Ella MARION	SR	#8 Simon Fraser	17:59.08	3/29	4	56	Liv Heite, Lacie		#5 Alaska Anchorag	3:59.70		3/22
	Wo	mei	n's 10,000 Meter	'S				Simmons, Lucia		_			
1	28 Emma SMITH	SR	#1 Western Washing	36:58.80	3/1			Garcia, Mya Campbell	l				
2	30 Morgan ERLER	JR	#6 Northwest Nazaı	37:02.40	3/1	5	74	Tori Houg, Mya Fry, Aliyah Taba, Amity		#3 Western Oregon	4:05.60		3/8
3	<b>39</b> Alexis PARKER	JR	#1 Western Washing{2	2}37:25.45	3/1			Deters					
4	<b>46</b> Danielle MCLAIN	SO	#1 Western Washing	3}37:46.03	3/1	6		Madison Vu, Kadence		#9 Saint Martin's	4:32.30		3/15
5	<b>48</b> Ella EDENS	SO	#1 Western Washing[4	37:55.42	3/1			Merritt, Mira					
6	53 Alanna PARKER	JR	#1 Western Washing[5	38:14.48	3/1			Jayarama, Kya Ramirez					
7	55 Anna PRUSSIAN	SO	#4 Seattle Pacific	38:15.88	3/1				,				
8	65 Ali CLIFTON	JR	#3 Western Oregon	38:56.85	3/1				_	en's High Jump		5.401/	
9	<b>70</b> Kendall CARTER	SO	#1 Western Washing	i} <b>39:11.39</b>	3/1	1		Emy NTEKPERE		#2 Central Washing	1.79m	5-10½	3/29
10	77 Payton CONOVER	FR	#2 Central Washing	39:33.49	3/8	2		Kora COOK	SO	•	1.70m	5-7	3/1
	W	'ome	en's 4x100 Relay	,				Miya KOCH	SR	#6 Northwest Nazai	1.67m	5-5¾	3/15
1	4 Elise Hopper, Zoe		#2 Central Washing	45.15	3/29	4		Amity DETERS	SR	#3 Western Oregon	1.66m	5-51/4	3/21
	Gonzales, E'lexis							Macy CLEMENS	SR	#3 Western Oregon {2	•	5-41/4	3/21
2	Hollis, Ashlyn Nielsen		#4 C	40.01	2/0			Karma WALKER	SO	#1 Western Washin { 2		5-21/4	3/8
2	83 Sophie Hanay, Johanna Brown,		#4 Seattle Pacific	48.81	3/8	6		Kylie GRIFFIN	JR	#3 Western Oregon {3	•	5-21/4	3/29
	Hannah Chang, Jada					6	90	Olivia BOYD	FR	, ,		5-21/4	3/25
	Sarrys					9		Amariyah CLAY	JR	#3 Western Oregon {5		5-1/2	3/21
3	Alyse Fountain,		#3 Western Oregon	50.07	3/29	10		Vivien LIESSFELD	SO		1.49m	4-10½	3/25
	Annika Morrow, Tori Houg, Jazmine							<u>-</u>		en's Pole Vault			
	Dotson					1		Lauryn MCGOUGH	SO	- U	4.05m	13-3½	3/29
							32	Sydney MOHLMAN	SO	•	3.65m	11-11¾	3/8
						3		Kaitlyn ASKAY		#4 Seattle Pacific	3.24m	10-7½	3/1
						4		Cariann BRYANT	SO			10-0	3/8
						5		Alexa MCGOWAN	FR	#3 Western Oregon	2.94m	9-73/4	3/1

5

7

Isabel ZAMORA-

Alecia LEMEZA

Kayley MORRISSEY

MERCADO

FR #3 Western Oregon

SO #3 Western Oregon {3} 2.79m

FR #6 Northwest Nazaı 2.54m

2.94m

9-73/4

9-13/4

3/29

3/29

3/15



## **Conference TFRI Event Summary**





	<b>GNAC</b> as of 4/1/2025 7:55:20 AM ET														
		W	'ome	en's Long Jump							Won	nen's Hammer			
1	11	Emy NTEKPERE			5.91m	19-4¾ (0.3)	3/29	1	42	2 Jocelyn SARIBAY	SR	#9 Saint Martin's	50.64m	166-2	3/8
2	45	Mya CAMPBELL	FR	#5 Alaska Anchorag	5.61m	18-5 (1.9)	3/22	2	4	7 Payton ELENBAAS	SR	#2 Central Washing	50.13m	164-6	3/29
3	73	Macy CLEMENS	SR	#3 Western Oregon	5.52m	18-1½ (1.9)	3/8	3	5	Zuzanna LINIEWSKI	SR	#8 Simon Fraser	49.49m	162-5	3/23
4	84	Nicole AVERY	JR	#1 Western Washin	5.45m	17-10¾ (0.0	3/8	4	68	B Destany HERBERT	SR	#6 Northwest Nazai	48.50m	159-2	3/15
5		Hannah	JR	#1 Western Washing{2	2} <b>5.39m</b>	17-81/4 (-1.6	3/22	5	9:	Kathryn CHAPIN	FR	#1 Western Washin	47.06m	154-5	3/15
		POLKINGHORN						6		Mara PARKS	JR	#1 Western Washin (2)	46.21m	151-7	3/15
6		Amariyah CLAY	JR	#3 Western Oregon {2		17-7½ (1.9)	3/8	7		Jaida GREEN	JR	#7 Montana StBilli	46.09m	151-3	3/27
7		Carley HUBER	SR	#2 Central Washing {2	2} <b>5.30m</b>	17-4¾ (0.0)	3/8	8		Jazmin MENDOZA	SR	#2 Central Washing {2}	45.23m	148-5	3/8
8		Vivien LIESSFELD	SO	#5 Alaska Anchorag{2	2} <b>5.24m</b>	17-21/4 (-1.0		9		Jordan ELDRIDGE	SR	#6 Northwest Nazai{2}	45.14m	148-1	3/22
9		Alyssa DUNCAN	JR	#9 Saint Martin's	5.10m	16-8¾ (-1.6	3/1	10		Hannah COOPER	SO	#7 Montana StBilli{2}	44.74m	146-10	3/15
10		Ayla DANNER-BUNN	SO	#1 Western Washing{3	3} <b>5.08mw</b>	16-8 (2.3)	3/8				Wo	men's Javelin			
		W	ome	en's Triple Jump				1	20	Emily POWERS	JR	#6 Northwest Nazai	43.30m	142-1	3/22
1	1	Emy NTEKPERE	SO	#2 Central Washing	13.26m	43-6 (0.2)	3/29	2	43	3 Jessica	FR	#1 Western Washing	39.98m	131-2	3/15
2	64	Tehya MOORE	JR	#2 Central Washing {2	2} <b>11.18m</b>	36-81/4 (-0.9	) 3/8			POLKINGHORN					
3	82	Alyssa DUNCAN	JR	#9 Saint Martin's	10.97m	36-0 (-1.4)	3/15	3	6	7 Lauryn MCGOUGH	SO	#2 Central Washing	38.05m	124-10	3/29
4		Ayla DANNER-BUNN	SO	#1 Western Washing	10.66mv	v 34-11¾ (3.8	3/8	4	7:	L Grace LAM TIANG	JR	#3 Western Oregon	37.93m	124-6	3/29
5		Rylee KILTGAARD	FR	#6 Northwest Nazaı	10.56m	34-7¾ (1.2)	3/15	5	80	Rylee ANDREWS	SO	#1 Western Washin <sub>{</sub> {2}	37.38m	122-8	3/29
6		Alyssa SANCHEZ	JR	#7 Montana StBilli	10.06m	33-1/4 (0.6)	3/22	6	98	Hannah COOPER	SO	#7 Montana StBilli	36.44m	119-7	3/27
7		Alecia LEMEZA	SO	#3 Western Oregon	10.00m	32-9¾ (0.1)	3/29	7	10	0 Bailey BOARD	FR	#2 Central Washing {2}	36.22m	118-10	3/8
8		Sadie WENDRING	SO	#3 Western Oregon {2	2} <b>9.99m</b>	32-9½ (0.0)	3/29	8		Vivien LIESSFELD	SO	#5 Alaska Anchorag	35.73m	117-3	3/25
9		Sophie HANAY	FR	#4 Seattle Pacific	9.97m	32-8½ (-0.3	3/1	9		Olivia BOYD	FR	#3 Western Oregon {2}	34.34m	112-8	3/25
		ı	Won	nen's Shot Put				10	)	Joy AYODEJI	FR	#2 Central Washing (3)	33.50m	109-11	3/8
1	4	Destany HERBERT	SR	#6 Northwest Nazaı	14.87m	48-91/2	3/22			И	/om	en's Heptathlon			
2	5	Jessica	FR	#1 Western Washing	14.59m	47-101/2	3/8	1	8	Macy CLEMENS	SR	#3 Western Oregon	4,639		3/21
		POLKINGHORN						2	1:	Amariyah CLAY	JR	#3 Western Oregon {2}	4,619		3/21
3	14	Kathryn CHAPIN	FR	#1 Western Washing{2	2} <b>14.21</b> m	46-71/2	3/22	3	19	Carley HUBER	SR	#2 Central Washing	4,313		3/8
4	33	Rylee ANDREWS	SO	#1 Western Washing{3	3} <b>13.13</b> m	43-1	3/29	4	2:	L Vivien LIESSFELD	SO	#5 Alaska Anchorag	4,303		3/25
5	37	Katie POTTS	SR	#1 Western Washing 4	}13.06m	42-101/4	3/29	5	2:	2 Amity DETERS	SR	#3 Western Oregon (3)	4,283		3/21
6	49	Mara PARKS	JR	#1 Western Washing[5	i} <b>12.92m</b>	42-43/4	3/22	6	3(	Nicole AVERY	JR	#1 Western Washing	4,002		3/8
7	56	Grace LAM TIANG	JR	#3 Western Oregon	12.79m	41-11½	3/29	7	38	3 Aaliyah TABA	FR	#3 Western Oregon (4)	3,809		3/25
8	59	Kamila SALANOA	FR	#2 Central Washing	12.76m	41-101/2	3/8	8	40	Joy AYODEJI	FR	#2 Central Washing {2}	3,687		3/8
9	81	Maddy GRANDBOIS	SR	#1 Western Washing 6	i} <b>12.54m</b>	41-13/4	3/29	9	49	Olivia BOYD	FR	#3 Western Oregon (5)	3,610		3/25
10	00	Hannah COOPED	02	#7 Mandana Ct. Dilli	12 /Em	40 101/	2/15								

10 53 Meggie KILCUP

FR #2 Central Washing {3}3,537

3/8

10	88 Hannah COOPER	SO	#7 Montana StBilli	12.45m	40-101/4	3/15					
Women's Discus											
1	<b>31</b> Katie POTTS	SR	#1 Western Washing	44.79m	147-0	3/22					
2	83 Payton ELENBAAS	SR	#2 Central Washing	41.19m	135-2	3/22					
3	86 Emma KWOK	SO	#6 Northwest Nazaı	<b>41.10</b> m	134-10	3/15					
4	Adriannah GALVAN	SO	#1 Western Washin (2)	38.65m	126-10	3/8					
5	Guinevere RYDBERG	JR	#3 Western Oregon	37.62m	123-5	3/8					
6	Jocelyn SARIBAY	SR	#9 Saint Martin's	37.20m	122-1	3/1					
7	Brenna BOARD	SR	#2 Central Washing {2	35.40m	116-2	3/29					
8	Isabella HOLMES	SR	#2 Central Washing [3]	34.65m	113-8	3/8					
9	Mattea MCCOLLY	SO	#7 Montana StBilli	34.12m	112-0	3/15					
10	Ellie PRAZER	SO	#2 Central Washing [4]	34.01m	111-7	3/8					



## **Conference TFRI Event Summary**



3/29

as of 4/1/2025 7:55:21 AM ET

Women's 10,000 Meters

34:25.64

1 3 Ana Patricia CAMPOS SR #2 Lee (Tenn.)

G3C 4/1/2023 1.33.21 AH E1												17111111	
		И	om/	en's 100 Meters				Women's 400 Meter Hurdles					
1	12	Yakubu BALIKIS	SR	#5 West Alabama	11.59	(1.5)	3/22	1	57	' Hilary UDECHUKWU	SR	#4 Mississippi Colle 1:04.54	3/29
2	50	Jordyn DORTCH	SO	#1 Alabama-Huntsv	11.96	(-1.6)	3/29	2	65	Hope COLLINS	FR	#1Alabama-Huntsv 1:04.94	3/29
3	63	Livia FISCHER	SO	#4 Mississippi Colle	12.01w	(3.2)	3/29	3		Ashanti SLAUGHTER	FR	#1 Alabama-Huntsv{2} 1:07.50	3/22
4		Mikia HUTCHINGS	SR	#5 West Alabama {2	12.26	(0.8)	3/22	4		Madison FLUGENCE	SO	#4 Mississippi Colle{2} 1:10.50	3/22
4		Deja HINES	FR	#1 Alabama-Huntsv{2	12.26	(1.4)	3/29	5		Chane DE BEER	JR	#6 Trevecca Nazare 1:10.88	3/22
6		Jydia FAUCETTE	SR	#2 Lee (Tenn.)	12.29	(1.7)	3/22	6		Nina WILLOUGHBY	SO	#6 Trevecca Nazare{2} 1:12.36	3/29
7		Keziah MICKLER	SO	#1 Alabama-Huntsv{3	12.32	(1.4)	3/29	7		Lauren DELLEZAY	SO	#3 Montevallo 1:13.56	3/15
8		Samantha BENNETT	FR	#3 Montevallo	12.49	(1.6)	3/9	8		Kiffin BRUN	SR	#3 Montevallo {2}1:18.87	3/22
9		Alana GREEN	JR	#4 Mississippi Colle{2	12.54	(-1.1)	3/22			И	/om	en's 800 Meters	
10		Hannah JACKSON	SO	#4 Mississippi Colle{3	12.64w	(2.4)	3/29	1	38	Estella CLEMONS	FR	#2 Lee (Tenn.) 2:13.37	3/22
		Wom	en's	100 Meter Hurd	les			2	42	! Katie BEAM	SO	#2 Lee (Tenn.) {2}2:13.78	3/22
1	22	Liz LANNOM	FR	#2 Lee (Tenn.)	14.29	(0.8)	3/22	3	61	. Augusta ARNOLD	SR	#5 West Alabama 2:15.36	3/29
2	30	Ivy TEACHEY	SO	#1 Alabama-Huntsv	14.42	(1.0)	3/29	4	64	Taylor BENOIT	JR	#4 Mississippi Colle 2:15.46	3/22
3	47	Madison FLUGENCE	SO	#4 Mississippi Colle	14.64w	(2.5)	3/9	5	68	Grace HAMPEL	JR	#1 Alabama-Huntsv 2:15.86	3/22
4	60	Katie GATES	SO	#4 Mississippi Colle{2	14.76w	(2.5)	3/9	6		Abi MOORE	FR	#2 Lee (Tenn.) {3} 2:18.83	3/22
5	64	Liezl THERON	SR	#2 Lee (Tenn.) {2	14.78	(0.7)	3/22	7		Sarah COTHRAN	FR	#1 Alabama-Huntsv{2}2:18.84	3/22
6		Gioia SCOPEL	JR	#7 Christian Brothe	15.13	(1.1)	3/22	8		Raegan HELDT	SR	#6 Trevecca Nazare 2:20.80	3/22
7		Ashanti SLAUGHTER	FR	#1 Alabama-Huntsv{2	15.24	(0.7)	3/29	9		Sarah TURNER	JR	#3 Montevallo 2:20.93	3/15
8		Hallie HARRELL	FR	#3 Montevallo	15.81	(1.2)	3/22	10		Sophia KNOX	SO	#1 Alabama-Huntsv{3} 2:21.21	3/22
9		Hope COLLINS	FR	#1 Alabama-Huntsv{3	15.85	(1.4)	3/22			W	ome	en's 1500 Meters	
10		Ane PEASLSY	JR	#2 Lee (Tenn.) {3	15.97	(0.5)	3/22	1	14	Lily HARE	SR	#2 Lee (Tenn.) 4:28.77	3/29
		W	om/	en's 200 Meters				2	15	Estella CLEMONS	FR	#2 Lee (Tenn.) {2}4:29.03	3/29
1	13	Yakubu BALIKIS	SR	#5 West Alabama	23.75	(-0.4)	3/22	3	52	. Taylor BENOIT	JR	#4 Mississippi Colle 4:37.36	3/22
2	39	Liz LANNOM	FR	#2 Lee (Tenn.)	24.35	(1.6)	3/22	4	77	' Katie BEAM	SO	#2 Lee (Tenn.) {3} <b>4:41.07</b>	3/22
3	53	Summer SUTHERLIN	FR	#1 Alabama-Huntsv	24.60w	(2.7)	3/29	5	96	Mercy LOMURIA	FR	#5 West Alabama 4:43.73	3/9
4		Aniya JOHNSON	SO	#1 Alabama-Huntsv{2	24.93	(0.8)	3/29	6		Tamsyn GIBBS	FR	#1 Alabama-Huntsv 4:46.99	3/22
5		Maddox MAYFIELD	FR	#2 Lee (Tenn.) {2	25.18w	(2.2)	3/22	7		Abi MOORE	FR	#2 Lee (Tenn.) {4} <b>4:47.08</b>	3/22
6		Ivy TEACHEY	SO	#1 Alabama-Huntsv{3	25.27	(0.8)	3/29	8		Lucy BARKER	FR	#1 Alabama-Huntsv{2}4:49.56	3/22
7		Livia FISCHER	SO	#4 Mississippi Colle	25.40	(1.2)	3/9	9		Ashlyn ILIFF	SR	#2 Lee (Tenn.) {5} <b>4:49.59</b>	3/22
8		Alana GREEN	JR	#4 Mississippi Colle{2	25.46	(1.5)	3/9	10		Natalie WARNER	SR	#3 Montevallo 4:51.21	3/15
9		Jydia FAUCETTE	SR		25.47	(1.2)	3/22			Wo	me	n's Steeplechase	
10		Samantha BENNETT	FR	#3 Montevallo	25.61	(1.2)	3/9	1	14	Ashlyn ILIFF	SR	#2 Lee (Tenn.) 11:02.37	3/29
		W	om/	en's 400 Meters				2	37	Tamsyn GIBBS	FR	#1 Alabama-Huntsv 11:26.92	3/28
1	44	Grace HAMPEL	JR	#1 Alabama-Huntsv	56.41		3/29	3	98	Abby WEIST	SR	#1 Alabama-Huntsv{2} 12:13.92	3/22
2	45	Aniya JOHNSON	SO	#1 Alabama-Huntsv{2	56.42		3/29	4		Elizabeth CAIN	SO	#1 Alabama-Huntsv{3} 12:40.85	3/22
3	75	Summer SUTHERLIN	FR	#1 Alabama-Huntsv{3	57.19		3/22			W	ome	en's 5000 Meters	
4	83	Augusta ARNOLD	SR	#5 West Alabama	57.35		3/22	1	10	Ana Patricia CAMPOS	SR	#2 Lee (Tenn.) 16:43.40	3/22
5	98	Hilary UDECHUKWU	SR	#4 Mississippi Colle	57.62		3/22	2	20	Lily HARE	SR	#2 Lee (Tenn.) {2} 16:52.59	3/22
6		Sarah COTHRAN	FR	#1 Alabama-Huntsv{4	59.29		3/29	3	64	Mercy LOMURIA	FR	#5 West Alabama 17:36.65	3/28
7		Livia FISCHER	SO	#4 Mississippi Colle{2			3/22	4	96	Taylor BENOIT	JR	#4 Mississippi Colle 17:52.27	3/1
8		Ann COBB	FR	#4 Mississippi Colle{3			3/22	5		Katie KRUEGER	SR	#2 Lee (Tenn.) {3} <b>18:07.83</b>	3/22
9		Alana GREEN	JR	#4 Mississippi Colle{4	•		3/9	6		Kinley HARRIS	FR	#4 Mississippi Colle{2} 18:11.27	3/1
10		Hannah JACKSON	SO	#4 Mississippi Colle{5	1:01.29		3/22	7		Shana SELLERS	JR	#4 Mississippi Colle{3} <b>18:13.69</b>	3/1
								8		Natalie WARNER	SR	#3 Montevallo 18:15.97	3/22
								9		Lucy BARKER	FR	#1 Alabama-Huntsv 18:20.07	3/28
								10		Lyndi CHAPMAN	FR	#2 Lee (Tenn.) {4} <b>18:21.78</b>	3/22

GSC



#2 Lee (Tenn.)

SO #2 Lee (Tenn.)

JR #3 Montevallo

SR #3 Montevallo

3.65m

3.40m

{2}3.50m

{2}**3.00m** 

11-113/4

11-5¾

11-13/4

3/22

3/22

3/22

3/15

**32** Brynn DEPINET

**54** Nicole COUNTER

Skylar SUGGITT

**84** Leah DENDY





				as of 4/1/2025 7:55:21 AM				
	W	omen's 4x100 Rela	У			W	'ome	en's Long Jump
1 <b>1</b>	7 Deja Hines, Summer Sutherlin, Keziah	#1 Alabama-Huntsv	46.22	3/29	1 2	<b>44</b> Madison FLUGENCE  Jadlyn	_	#4 Mississippi Colle 5.62m 18-51/4 (2.0) 3/ #1 Alabama-Huntsv 5.39m 17-81/4 (1.1) 3/2
	Mickler, Jordyn Dortch					DEBARDLABON		
2 <b>3</b>	<b>9</b> Mikia Hutchings,		47.24	3/22	3	Farrah HAWKINS Hallie HARRELL		#3 Montevallo 5.27mw 17-3½ (2.7) 3/1 #3 Montevallo {2}5.25m 17-2¾ (0.7) 3/1
	Gabriel Stephens, Erica Smith, Yakubu				5	Liz LANNOM		#2 Lee (Tenn.) 5.22m 17-1½ (0.0) 3/2
	Balikis				6	Hannah JACKSON		#4 Mississippi Colle{2}5.16m 16-11¼ (1.9 3/
3 <b>4</b>	<b>5</b> #Type!	#4 Mississippi Colle	47.58	3/9	7	Morgan MCCARTNEY		#3 Montevallo {3}4.96mw 16-31/4 (2.1) 3/1
4	Hallie Harrell, Zauren	#3 Montevallo	50.63	3/15	8	Kyla ROHLING	FR	#1 Alabama-Huntsv{2} 4.95m 16-3 (0.9) 3/2
	Burton, Libby Wright,	_			9	Kiffin BRUN		#3 Montevallo {4} 4.94mw 16-2½ (3.8) 3/1
_	Samantha Bennett	#C.T.	F0.40	2/45	10	Ann COBB	FR	#4 Mississippi Colle{3}4.91m 16-1½ (0.5) 3/
5	Chane De beer, Ava Skaggs, Nina	#6 Trevecca Nazare	52.46	3/15		W	ome	n's Triple Jump
	Willoughby, Jamelia				#3 Montevallo 11.15mw 36-7 (2.8) 3/1			
	Stovall				2	Jadlyn	so	#1 Alabama-Huntsv 10.56m 34-7¾ (0.0) 3/2
	W	omen's 4x400 Rela	y			DEBARDLABON		
1 1	<b>5</b> Deja Hines, Summer	#1 Alabama-Huntsv	3:46.79	3/29	3	Kiffin BRUN		#3 Montevallo {2} 10.24m 33-7¼ (1.1) 3/1
	Sutherlin, Grace Hampel, Jordyn				4	Alana COLEMAN		#1 Alabama-Huntsv{2} 10.16m 33-4 (1.7) 3/2
	Dortch				5	Morgan MCCARTNEY		#3 Montevallo {3} 10.07 mw 33-1/2 (3.6) 3/1
2 <b>3</b>	8 Livia Fischer, Ann	#4 Mississippi Colle	3:55.32	3/29	6	Alyssa PEREZ	SR	#3 Montevallo {4} 9.31 mw 30-6½ (2.5) 3/1
	Cobb, Alana Green,						_	nen's Shot Put
	Hilary Udechukwu		4:09.74		1	90 Emily WOLF	so	#3 Montevallo <b>12.43m</b> 40-9½ 3/1
3 <b>9</b>	1 Augusta Arnold,	Augusta Arnold, #5 West Alabama Jamaya Dancy,		3/1	2	95 A'Cynthia BROWN		#1 Alabama-Huntsv 12.37m 40-7 3/2
	Jamaya Dancy, Jordan Conner, Erica					100 Graice WAITE		#2 Lee (Tenn.) <b>12.32m</b> 40-5 3/2
	Smith				4	Rebekah ZWEERINK		#4 Mississippi Colle 11.44m 37-6½ 3/2
4	Chane De beer,	#6 Trevecca Nazare	4:16.50	3/29	5	Sarah TANG		#1 Alabama-Huntsv{2} 11.42m 37-5¾ 3/2
	Ximenia Acosta, Ava Skaggs, Raegan Heldt				6	Sydney WHITE		#2 Lee (Tenn.) {2} 11.32m 37-1¾ 3/2
5	Lauren Dellezay,	#3 Montevallo	4:27.55	3/15	7	McKenna JACKSON		#3 Montevallo {2} 11.28m 37-1/4 3/
J	Sarah Turner, Leah	Montevatto	4.21.33	3/13	8	Samara BRINKS		#2 Lee (Tenn.) {3}11.19m 36-8½ 3/2
	Dendy, Rachel Smith					TaNiyah THOMAS	SR	#1 Alabama-Huntsv{3}10.98m 36-¼ 3/2 #3 Montevallo {3}10.98m 36-¼ 3/
	W	omen's High Jump			9	Katie WILKERSON		(3)
1	Liezl THERON	SR #2 Lee (Tenn.)		73/4 3/22		20 Facility MCLE		men's Discus #3Montevallo 44.93m 147-5 3/1
2 <b>2</b>	<b>0</b> Liz LANNOM	FR #2 Lee (Tenn.) {	2} <b>1.66m</b> 5-	51/4 3/22		28 Emily WOLF		·
3 <b>6</b>	3 Zauren BURTON	SR #3 Montevallo	1.60m 5	3 3/9		32 Katie WILKERSON		#3 Montevallo {2} 44.52m 146-1 3/1 #1 Alabama-Huntsv 43.97m 144-3 3/2
3 <b>6</b>	3 Aniya JOHNSON	SO #1 Alabama-Huntsv	1.60m 5	3 3/22		40 TaNiyah THOMAS		<u> </u>
5	Gioia SCOPEL	JR #7 Christian Brothe	1.55m 5	-,		69 Graice WAITE		#2 Lee (Tenn.) 41.93m 137-7 3/2
6	Sydney WHITE		•	11½ 3/22		84 Rebekah ZWEERINK		#4 Mississippi Colle 41.11m 134-11 3/2
7	Morgan MCCARTNEY		2} <b>1.50m</b> 4-	11 3/9	7	Keva THOMAS Morgan THRIFT		
8	Alyssa PEREZ		3} <b>1.45m</b> 4-	-/ -	7	Hailey SMITH		#4 Mississippi Colle{3}38.71m 127-0 3/2 #1 Alabama-Huntsv{2}37.33m 122-6 3/2
8	Elizabeth HAYHURST		3} <b>1.45m</b> 4-	-,-	9	Kennedy THOMPSON		#4 Mississippi Colle{4}36.82m 120-10 3/2
8	Hallie HARRELL	FR #3 Montevallo {	3} <b>1.45m</b> 4-	9 3/9	10	Sarah TANG	_	#1 Alabama-Huntsv{3}35.12m 115-3 3/2
		/omen's Pole Vault			10	Sarah 1700	30	Transmita francovoj 35/12/11 3/2
1 2	5 Raegan MILLER	JR #1 Alabama-Huntsv	3.75m 1	2-3½ <b>3/29</b>				
				/ /				



## Conference TFRI Event Summary



GSC

as of 4/1/2025 7:55:21 AM ET

			Von	nen's Hammer								
1	79	Sarah TANG	SO	#1 Alabama-Huntsv 47.90m 157-2	3/29							
2	88	Emily WOLF	SO	#3 Montevallo 47.11m 154-7	3/22							
3	92	Hailey SMITH	JR	#1 Alabama-Huntsv{2}47.05m 154-5	3/22							
4		Samara BRINKS	JR	#2 Lee (Tenn.) 45.38m 148-11	3/22							
5		Kennedy THOMPSON	SO	#4 Mississippi Colle 43.21m 141-9	3/29							
6		Graice WAITE	FR	#2 Lee (Tenn.) {2}43.08m 141-4	3/22							
7		Kylie RINKE	JR	#1 Alabama-Huntsv{3}41.70m 136-10	3/29							
8		Rebekah ZWEERINK	FR	#4 Mississippi Colle{2}41.41m 135-11	3/29							
9		Sakari FAULKNER	SR	#4 Mississippi Colle{3}40.51m 132-11	3/22							
10		Keva THOMAS	FR	#4 Mississippi Colle{4}40.46m 132-9	3/29							
	Women's Javelin											
1	16	Aspen ARROWSMITH	SO	#1 Alabama-Huntsv 44.71m 146-8	3/22							
2	44	Elizabeth HAYHURST	JR	#3 Montevallo 39.87m 130-10	3/9							
3	61	Katie WILKERSON	FR	#3 Montevallo {2}38.59m 126-7	3/15							
4	64	Katelyn BROTHERS	SO	#3 Montevallo {3}38.40m 126-0	3/9							
5	69	Campbell JOHNSON	JR	#6 Trevecca Nazare 38.01m 124-9	3/29							
6	73	Hailey SMITH	JR	#1 Alabama-Huntsv{2}37.79m 124-0	3/29							
7		Sarah COTHRAN	FR	#1 Alabama-Huntsv{3}36.12m 118-6	3/22							
8		Libby WRIGHT	SO	#3 Montevallo {4}33.53m 110-0	3/15							
9		Sydney WHITE	SR	#2 Lee (Tenn.) 33.03m 108-5	3/22							
10		Claire SCHULTZ	FR	#1 Alabama-Huntsv{4}32.03m 105-1	3/22							
		W	om	en's Heptathlon								
1	16	Liz LANNOM	FR	#2 Lee (Tenn.) 4,452	3/22							
2	18	Sydney WHITE	SR	#2 Lee (Tenn.) {2} <b>4,397</b>	3/22							
3	80	Nina WILLOUGHBY	so	#6 Trevecca Nazare 2,639	3/22							







	Inc						ndepe	nde	nts	as of 4/1/2025 7:55:21 AM ET				
		W	/om	en's 100 Meters				Women's 5000 Meters						
1	86	Estefania RIVERA-	_	#1 UPR Rio Piedras	12.13	(0.5)	2/22	1	Chloe ROOK	JR	#3 West Florida 18:41.76		3/9	
		GONZALEZ						2	Ava BALDAUF	JR	#3 West Florida {2} 18:52.47		3/15	
2		Enith MAYSONET	SO			(-0.1)	2/22	3	Adley BURKES	so	#4 Auburn Montgon 19:11.36		3/29	
3		Claudia FERNANDEZ	SR	•		(1.5)	2/22	4	Emma MCGEE	FR	#4 Auburn Montgon{2} 19:16.62		3/29	
4		Briannyx	SO	#1 UPR Rio Piedras {4	<b>12.54</b>	(-4.3)	2/22	5	Megan ICKES	SO	#6 Gannon 19:17.09		3/29	
_		MALDONADO  Prianno PRESLEY	00	#9 Chayray	14.60	(-0.9)	2/20	6	Gabby JOURDAIN	SO	#8 USC Aiken 19:20.02		3/22	
5		Brianne PRESLEY	SO	, ,	14.69	(-0.9)	3/29	7	Victoria MARKHAM	SO	#7 Union (Tenn.) 19:22.68		3/15	
		_		100 Meter Hurd	-	(0.0)	0./00	8	Addi AGUAYO	SO	#7 Union (Tenn.) {2} 19:23.24		3/15	
1		Kamila OSORIO	SO		15.72	(0.0)	2/22	9	Lorena CAZORA	JR	#5 Georgia College 19:39.83		3/28	
2		Zulmarylee MORALES-OTERO	FR	#1 UPR Rio Piedras {2	<b>}16.97</b>	(-0.3)	2/22	10	Railey PRINS		#4 Auburn Montgor(3) 19:45.58		3/29	
3		Kintla PENN	FR	#2 Alaska	18.24	(0.2)	3/29		_	_	ı's 10,000 Meters			
		W	om/	en's 400 Meters				1	Yariana CATALA	SR	UPR Rio Piedras 42:39.94		2/22	
1	70	Victoria NIEVES	SR		57.05		2/22	2	Aniris ROMAN	SR	#1 UPR Rio Piedras [2] 43:29.75		2/22	
2		Valeria	JR		}58.09		2/22	3	Amanda LOPEZ	JR	#1 UPR Rio Piedras (3) 43:57.62		2/22	
		CARRASQUILLO					·	4	Kamila RODRIGUEZ	SR	#1 UPR Rio Piedras {4} 46:38.85		2/22	
3		Alondra MAS NET	FR	#1 UPR Rio Piedras {3	<b>}59.36</b>		2/22			ome	n's 4x100 Relay			
4		Camila ORTIZ	FR	#1 UPR Rio Piedras {4	<b>1:00.22</b>		2/22	1 3	2 Enith Maysonet		UPR Rio Piedras 47.08		2/22	
		Wom	en's	s 400 Meter Hurd	les				Rivera, Briannyx Maldonado, Claudia					
1		Carely TORRECH	FR	#1 UPR Rio Piedras	1:08.31		2/22		Fernandez, Estefania					
2		Valeria OCASIO	SR	#1 UPR Rio Piedras {2	<b>1:08.53</b>		2/22		Rivera-gonzalez					
3		Zulmarylee MORALES-OTERO	FR	#1 UPR Rio Piedras {3	<b>1:10.16</b>		2/22	1 2	Victoria Nieves Rios,	ome	#1 UPR Rio Piedras 3:52.13		2/22	
4		Kintla PENN	FR	#2Alaska	1:17.16		3/29	1 2	Alondra Mas Net,		UPR RIO PIEGIAS 3:52.13		2/22	
				en's 800 Meters					Camila Ortiz Ruiz,					
1	67	Teegan SILVA	JR		2:15.85		3/29		Valeria Carrasquillo					
2	•	Sierra HOWARD	FR		2:22.06		3/29		N	/om	en's High Jump			
3		Jayleann SERRANO	SR		2:23.36		2/22	1 2	7 Daniela ALEJANDO	SR	#1 UPR Rio Piedras 1.65m	5-5	2/22	
4		Jasmin HOLST	FR		}2:31.78		3/29	2 6	3 Carely TORRECH	FR		5-3	2/22	
5		Madison SCHUH	FR	•	}2:33.22		3/29	3	Wilmarie MCGRANTH		UPR Rio Piedras (3) 1.45m	4-9	2/22	
6		Anna LAVOIE	FR	#5 Georgia College	2:40.49		3/9		MARRER	-				
7		Maggie MAHONEY	FR	#6 Gannon	2:55.77		3/22				en's Long Jump			
			ome	en's 1500 Meters							UPR Rio Piedras 5.80m			
1		Lucca DUKE		#2Alaska	4:47.65		3/29	2 6	O Daniela ALEJANDO		#1 UPR Rio Piedras {2} 5.57m	18-3¼ (0.1)	2/22	
2		Chloe ROOK		#3 West Florida	4:54.11		3/29			Won	nen's Shot Put			
3		Dalines GONZALEZ		#1 UPR Rio Piedras	5:05.17		2/22	1	Gabriela SOTO	SR			2/22	
4		Sierra HOWARD			<b>}5:07.06</b>		3/15	2	Ilmarilys KERKADO		#1 UPR Rio Piedras {2} 10.54m	34-7	2/22	
5		Emily BOWERS		#6 Gannon	5:07.13		3/29	2	BERMUDE	CD	#1 LIDD Die Die dree (2) 0.25m	20. 41/	2/22	
6		Haven BEJNEROWICZ			5:11.30		3/28	3	Tatiana VIZCARRONDO	SR	UPR Rio Piedras {3}9.25m	30-41/4	2/22	
7		Alexis ABBETT			}5:12.10		3/29	4	Yeitza RIVERA PEREZ		#1 UPR Rio Piedras {4}8.60m	28-2¾	2/22	
8		Bailey KIRKLAND		#8 USC Aiken	5:12.49		3/22		The state of the s	14/0	men's Discus		_,	
9		Adley BURKES	SO	#4 Auburn Montgon	5:12.50		3/9	1	Clarmar RODRIGUEZ	_	#1 UPR Rio Piedras 32.40m	106-4	2/22	
10		Madison SCHUH	FR	#2 Alaska {2	}5:13.10		3/29	2	Ilmarilys KERKADO	JI	#1 UPR Rio Piedras {2} 30.85m		2/22	
		Wo	me	n's Steeplechase				_	BERMUDE		or it thor iculas (2)30.03III		2/22	
1		Alexandra NIEVES		#1 UPR Rio Piedras	12:53.89	)	2/22	3	Mileny RIVERA PEREZ		#1 UPR Rio Piedras {3} 24.85m	81-61/2	2/22	
2		RIOS		#1 LIDD Die Die der 10	142.07.50		2/22			Won	nen's Hammer			
2		Asalah FADI ABUHAIAH	50	#1 UPR Rio Piedras {2	13:27.50		2/22	1	Gabriela SOTO	SR			2/22	
								2	Yeitza RIVERA PEREZ		#1 UPR Rio Piedras {2} 24.62m	80-91/4	2/22	



**Conference TFRI Event Summary** 

WOMEN — 2025 Checkpoint #1, April 1



### Independents

as of 4/1/2025 7:55:21 AM ET

		Women's Javelin		
1	Yalimar NIEVES SOLIVERA	#1 UPR Rio Piedras 34.92m	114-7	2/22
2	Tatiana VIZCARRONDO	SR #1 UPR Rio Piedras {2}30.06m	98-7½	2/22



## **Conference TFRI Event Summary**



Lone Star

as of 4/1/2025 7:55:21 AM ET

	L							<b>.</b>
			W	om	en's 100 Meters			
1	1	4	Deborah	SO		(1.6)	3/22	1
	_		ACHEAMPONG					2
2	2	13	Grizell SCARLETT	SO	#6 Eastern New Mex 11.60c	<b>w</b> (11.57A) ( <mark>2.</mark>	3/30	3
3	3	43	Joy EGWU	JR	#4 Lubbock Christia 11.92	(1.6)	3/22	4
4	1		Brandi DRAKE	JR	#8 UT Tyler 11.93	(1.0)	3/29	5
	5		Leah BELFIELD	SR	#1 West Texas A&M {2} 11.98	(1.6)	3/22	6
	5		Cynai CHRISTOPHER	SR	#3 Texas A&M-King: 11.98v		3/22	7
	7		Hailee JANZEN	FR	#5 Midwestern Stat 12.02	(1.0)	3/22	8
	3		Anika BEUKES	SO	#4 Lubbock Christia{2}12.13	(1.6)	3/22	9
	9		Shackelia GREEN	JR	#2 Angelo State 12.14	(1.0)	3/8	10
1	U	100	Helena KLUTSEY- CARBOO	SO	#6 Eastern New Mex{2}12.170	(12.14A) ( <mark>2.</mark>	3/30	
1	0	100	Anne-Lie WAITE	FR	#4 Lubbock Christia(3)12.17	(1.7)	3/22	1
			Wome	en's	100 Meter Hurdles			2
	1	23	Bracie VAUGHN	JR	#8 UT Tyler 14.31v	v (2.6)	3/29	3
2	2	33	Maricia SPENCE	SR	#2 Angelo State 14.49	(0.3)	3/8	4
3	3	43	Isabel JAKOBSEN	so	#8 UT Tyler {2}14.60v	v (2.9)	3/22	5
2	4	55	Temitope ADENUGA	so	#1 West Texas A&M 14.69	(1.8)	3/22	7
į	5	56	Devyn ERICKSEN	FR	#6 Eastern New Mex 14.72	(0.6)	3/22	8
6	ŝ	59	Meadow HOUSMAN	SR	#7 Dallas Baptist 14.74v	v (2.9)	3/22	9
7	7	62	Taylor GONZALEZ	JR	#1 West Texas A&M {2} 14.77	(1.8)	3/22	10
8	3	97	Audrey WISTAIN	SR	#9 St. Edward's 15.04v	v (2.1)	3/22	10
ç	9	98	Lainey JERNIGAN	FR	#2 Angelo State {2}15.05	(0.3)	3/8	1
1	0		Janae KELLY	SR	#1 West Texas A&M (3) 15.07	(1.3)	3/29	2
			W	om	en's 200 Meters			3
1	1	3	Deborah	so	#1 West Texas A&M 23.24v	v (3.3)	3/22	4
-	2	10	ACHEAMPONG	SR	#3 Texas A&M-Kings 23.62v	v (4.0)	2/22	5
	<b>2</b>   3		Cynai CHRISTOPHER Grizell SCARLETT	SO	#3 Texas A&M-Kings 23.62v #6 Eastern New Mes 24.21	(0.1)	3/22	6
	, 1		Joy EGWU	JR	#4 Lubbock Christia 24.31v		3/22	7
	5		Oneika BRISSETT	FR	#3 Texas A&M-King{2}24.43v		3/29	8
	ŝ		Anne-Lie WAITE	FR	#4 Lubbock Christia{2}24.51v		3/22	9
-	7	50	Reanna ARGULLIN	SR	#4 Lubbock Christia(3)24.57v		3/22	10
8	3	67	Corinne THORPE	SR	#5 Midwestern Stat 24.70v	(	3/22	
ç	9	78	Hailee JANZEN	FR	#5 Midwestern Stat{2}24.76v		3/22	1
1	0	93	Jazmine MILLER	JR	#3 Texas A&M-King:{3}24.87v	v (4.0)	3/22	2
			W	om	en's 400 Meters			3
	1	1	Anna SALISBURY	SR	#4 Lubbock Christia 53.03		3/29	4
2	2	15	Nidhi SINGH	SR	#5 Midwestern Stat 55.13		3/22	5
3	3	26	Jozlyn ARANA	JR	#4 Lubbock Christia{2}55.63		3/22	
4	1	27	Elizabeth FLOREZ	SO	#4 Lubbock Christia(3) 55.70		3/22	
Ę	5	41	Hailey RODRIGUEZ	JR	#9 St. Edward's <b>56.39</b>		3/29	
6	ŝ	42	Reanna ARGULLIN	SR	#4 Lubbock Christia (4) 56.40		3/22	
-	7	49	Jazmine MILLER	JR	#3 Texas A&M-King: 56.56		3/29	
8	3	54	Trell'Kyrah WATKINS	JR	#5 Midwestern Stat{2}56.66		3/22	
Ş	9		Sakara WADE	FR	#3 Texas A&M-King:{2}57.22		3/22	
1	0	88	Katie BOSLEY	SO	#10 Oklahoma Christ 57.47		3/29	

		Wome	en's	s 400 Meter Hurdles								
1	9	Temitope ADENUGA	SO	#1 West Texas A&M 1:00.80	3/22							
2	12	Asana HAMIDU	JR	#1 West Texas A&M {2}1:01.00	3/22							
3	22	Shackelia GREEN	JR	#2 Angelo State 1:02.11	3/8							
4	28	Kaylee PRICE	FR	#2 Angelo State {2} 1:02.80	3/22							
5	33	Lainey JERNIGAN	FR	#2 Angelo State {3}1:03.00	3/22							
6	63	Taylor GONZALEZ	JR	#1 West Texas A&M {3}1:04.89	3/22							
7	64	Meadow HOUSMAN	SR	#7 Dallas Baptist 1:04.93	3/29							
8	87	Jesse SWAN	SO	#7 Dallas Baptist {2}1:05.70	3/29							
9	97	Brylee GUTIERREZ	FR	#2 Angelo State {4} 1:06.07	3/8							
10	100	Kendal BROWN	SO	#7 Dallas Baptist {3}1:06.34	3/29							
	Women's 800 Meters											
1	2	Abigail ABUGIRE	FR	#1 West Texas A&M 2:04.89	3/29							
2	7	Nidhi SINGH	SR	#5 Midwestern Stat 2:07.77	3/29							
3	15	Ellie FRYE	JR	#7 Dallas Baptist 2:10.36	3/29							
4	31	Maggie NEAL	FR	#5 Midwestern Stat{2}2:12.01	3/29							
5	50	Jessie HEATH	SO	#5 Midwestern Stat{3}2:14.52	3/22							
6	61	Macy COGBURN	FR	#8 UT Tyler 2:15.36	3/29							
7	69	Jadyn DANGERFIELD	JR	#5 Midwestern Stat {4} 2:15.97	3/22							
8	96	Kinley KITE	FR	#10 Oklahoma Christ 2:17.44	3/29							
9	97	Kailynn DENNEY	SO	#8 UT Tyler {2} 2:17.46	3/29							
10	98	Danielle GRAHAM	FR	#7 Dallas Baptist {2}2:17.58	3/29							
		Wo	ome	en's 1500 Meters								
1	43	Lesli SALAS	SO	#7 Dallas Baptist 4:35.66	3/29							
2	59	Kailynn DENNEY	SO	#8 UT Tyler 4:38.68	3/29							
3	60	Macy COGBURN	FR	#8 UT Tyler {2}4:38.72	3/29							
4	62	Kinley KITE	FR	#10 Oklahoma Christ 4:38.83	3/29							
5	64	Mia RIVERA	JR	#9 St. Edward's <b>4:39.06</b>	3/22							
6	66	Maya ESPINOSA	SR	#3 Texas A&M-King: 4:39.75	3/29							
7	90	Ivanova YANES	JR	#3 Texas A&M-King:{2}4:42.72	3/22							
8	93	Kaat DE STAERCKE	FR	#12 Cameron 4:43.33	3/8							
9		Juliana MERLO	JR	#9 St. Edward's {2}4:44.92	3/29							
10		Emily COLE	SR	#7 Dallas Baptist {2} <b>4:46.22</b>	3/22							
			me	n's Steeplechase								
1	1	Eliette CHAPUT	JR	#1 West Texas A&M 10:14.50	3/29							
2		Olivia WEIDER	JR	#4 Lubbock Christia 11:18.75	3/29							
3		Mary BROWN	SR	#2 Angelo State 11:27.01	3/22							
4	89	Chasity BENSON	FR	#2 Angelo State {2} 12:04.97	3/22							
5		Bucki SMITH	SO	#4 Lubbock Christia{2} 13:01.88	3/29							







		Lone	Star	as of 4	/1/2025 7:55:21 AM ET
W	omen's 5000 Meters		Wo	men's 4x400 Relay	
<ul><li>1 2 Sarah KOOMSON</li><li>2 3 Naomi ADDO</li><li>3 5 Kalkidan</li></ul>	SO #1 West Texas A&M 16:1  FR #1 West Texas A&M {2}16:2  SR #1 West Texas A&M {3}16:2	20.01 3/29	1 3 Asana Hamidu, Peace Nwaelehia, Abigail Abugire, Blessing Akintoye	#1 West Texas A&M	3:39.12 3/29
VINCENDEAU  4 82 Mia RIVERA  5 Jaycee LYONS	_	<b>3/29 3/29 3/22</b>	2 7 Elizabeth Florez, Joy Egwu, Anne-Lie Waite, Anna Salisbury	#4 Lubbock Christia	3:42.24 3/29
6 Aubrey LOZOYA 7 Emily COLE 8 Gracie LADNER	SR #7 Dallas Baptist 18:0	55.72     3/15       03.86     3/29       10.73     3/22	3 11 Jessie Heath, Trell'Kyrah Watkins, Maggie Neal, Nidhi Singh	#5 Midwestern Stat	3:44.47 3/29
9 KayCee KELLER  10 Grace PINEDA  Wo	SR #7 Dallas Baptist {2}18:1 FR #5 Midwestern Stat{2}18:2 men's 10,000 Meters		4 <b>25</b> Shackelia Green, Maricia Spence, Lainey Jernigan,	#2 Angelo State	3:51.23 3/29
1 6 Elise LEVEEL 2 14 Julie LAFARE 3 20 Ivanova YANES 4 21 Lexi MAUL	SR       #1       West Texas A&M (2) 35:3         JR       #1       West Texas A&M (2) 35:3         JR       #3       Texas A&M-King: 36:0         JR       #1       West Texas A&M (3) 36:1	09.64 3/29	Kylie Frush  5 <b>41</b> Yamila Cartwright, Hailey Rodriguez, Karly Weyand, Sarah Willson	#9 St. Edward's	3:56.03
5 44 Ella PANDO 6 68 Caroline WILDRICK 7 71 Finley HUNTING	JR       #5       Midwestern Stat       37:3         SR       #9 St. Edward's       39:0         SO       #8 UT Tyler       39:1	34.30     3/29       06.74     3/29       14.07     3/29	6 <b>50</b> Ellie Frye, Jesse Swan, Addyson Hulett, Danielle Graham	#7 Dallas Baptist	3:58.13 3/29
<ul><li>8 73 Gracie LADNER</li><li>9 83 Mariana SANCHEZ</li><li>10 85 Perla FLORES</li></ul>	SO #8 UT Tyler {2}39:1  JR #5 Midwestern Stat{2}39:5  JR #5 Midwestern Stat{3}39:5	50.78 3/22	7 <b>61</b> Jazmine Miller, Sophie Mossman, Valentina Torres, Liberty Medina	#3 Texas A&M-Kings	4:01.19 3/22
1 10 Peace Nwaelehia, Leah Belfield, Blessing Akintoye, Deborah Acheampong	#1 West Texas A&M 46.0	3/29	8 <b>63</b> Helena Klutsey- Carboo, Minerva Cerda-Hernandez, Meghan Rodriguez, Treasure Burrows	#6 Eastern New Me	<b>4:02.11</b> 3/22
2 21 Jodian Stewart, Riley Midgett, Gabriela Elizalde, Grizell Scarlett	#6 Eastern New Me) 46.4	43 3/22	9 Tamica Jooste, Kaat de Staercke, Gracie Ortiz, Terrionna Taylor	#12 Cameron	4:22.64 3/29
3 <b>24</b> Anika Beukes, Anna Salisbury, Jozlyn Arana, Joy Egwu	#4 Lubbock Christia 46.6	68 3/29	10 Nayeli Cobos, Jeanette Rivera, Isabella Medina, Veronika Garcia	#11 Western New Me	4:25.53
4 <b>25</b> Maricia Spence, Shackelia Green, Alliyah Harrison, Kylie Frush	#2 Angelo State 46.7	<b>71</b> 3/22	1 3 Madison ALEGRIA	omen's High Jump  SR #3 Texas A&M-Kings  SO #3 Texas A&M-Kings	
5 <b>27</b> Corinne Thorpe, Karissa Nixon, Jessie Heath, Hailee Janzen	#5 Midwestern Stat 46.7	73 3/22	<ul><li>2 10 Laila AHMED</li><li>2 10 Madison RAMOS</li></ul>	FR #10 Oklahoma Christ  JR #3 Texas A&M-King {2}	1.70m 5-7 3/29 1.70m 5-7 3/22
6 <b>58</b> Laniyah Curry, Katie Bosley, Mary Loftiss, Jamie Morgan	#10 Oklahoma Christ 48.0	3/29	6 45 Mara ANDRITSCH	JR #2 Angelo State  FR #1 West Texas A&M  FR #4 Lubbock Christia	1.65m     5-5     3/8       1.63m     5-4¼     3/22       1.60m     5-3     3/22
7 100 Ariyana Blackwell, Lucia Mendoza, Kyra Nunez, Jazmine Miller	#3 Texas A&M-King: 49.7	71 3/8	9 <b>86</b> Naomi KIMBLE	SO #4 Lubbock Christia SO #11 Western New Me FR #7 Dallas Baptist	1.60mA     5-3     3/30       1.59m     5-2½     3/22       1.58m     5-2¼     3/29



3 20 Karina ALVAREZ

8 **71** Alexandria TICE

10

**86** Abigail JONES

Federica DOZIO

**26** Devon WILLIAMS

34 Kaylea DEMETRIUS

43 Kamryn WILLIAMS

#### **USTFCCCA NCAA Division II Outdoor Track & Field**

### **Conference TFRI Event Summary**





						Lone	Lone Star as of 4/1/2					55:21 AM ET
	V	Vom	en's Pole Vault	t						Wo	men's Discus	
1 9	Kylyie PADEN	JR	#2 Angelo State	3.96m	12-11¾	3/8	1	4	Kennedy ULMER	JR	#6 Eastern New Mex 48.91mA 1	60-6 3/30
2 50	Camryn BARROS	SR	#2 Angelo State	{2} <b>3.55m</b>	11-7¾	3/8	2	8	Devon WILLIAMS	SR	#3 Texas A&M-King: 48.15m 1	58-0 3/22
3 <b>54</b>	Olivia MITCHELL	SO	#8 UT Tyler	3.50m	11-5¾	3/22	3	24	Tiamara HILL-	SR	#2 Angelo State 45.69m 1	49-11 3/8
4	Minerva CERDA-	SO	#6 Eastern New Mex	3.25mA	10-8	3/30			JOHNSON			
	HERNANDEZ		_				4		Alexandria TICE	JR		
4	Jillian HALFMANN	SO	Ü	{3} <b>3.25m</b>	10-8	3/8	5		Shelby ROBINSON		#4 Lubbock Christia 42.55mA 1	
6	Bella KENNEY	JR	#1 West Texas A&M		10-6	3/22	6		. Hope GRAY	JR	#1 West Texas A&M {2}42.47mA 1	
7	Drew GRELLHESL	so	#4 Lubbock Christia	3.15mA	10-4	3/30	7	62	Skyler DEMPSEY	SR	#4 Lubbock Christia {2}42.42mA 1	<b>39-2 3/30</b>
8	Katelyn BOHENSKY	SR	#2 Angelo State	{4} <b>3.05m</b>	10-0	3/22	8	74	Precious SILGUERO	SO	#3 Texas A&M-King:{2}41.72m 1	36-11 3/22
9	Hollis STOWE	FR	#4 Lubbock Christia	{2} <b>2.90mA</b>	9-61/4	3/30	9	81	. Abigail JONES	SR	#4 Lubbock Christia{3}41.45m 1	36-0 3/22
10	Kylie KNAPP	JR	#4 Lubbock Christia	{3} <b>2.75mA</b>	9-1/4	3/30	10	91	. Fedra FLORENTIN	SR	#2 Angelo State {2} 40.82 m 1	33-11 3/22
	И	om(	en's Long Jump	0					l l	Non	nen's Hammer	
1 10	Kylie FRUSH	JR	#2 Angelo State	5.93m	19-5½ (1.	0) 3/8	1	3	Marie SCHULER	JR	#2 Angelo State 60.01m 1	96-11 3/8
2 13	Afaf BENHADJA	so	#3 Texas A&M-Kings	5.90mw	19-4¼ (3.	5) 3/22	2	12	Esma PAJT	JR	#2 Angelo State {2} <b>55.13m</b> 1	80-11 3/8
3 18	Jazmin RAY	SR	#3 Texas A&M-Kings	{2} <b>5.79mw</b>	19-0 (2.5)	3/29	3	28	Hope GRAY	JR	#1 West Texas A&M 51.76m 1	69-10 3/22
4 22	2 Kailee BENTON	JR	#1 West Texas A&M	5.76mw	18-10¾ (2	2.8 3/22	4	38	Meadow GALLENTINE	JR	#1 West Texas A&M {2} 50.98m 1	67-3 3/22
5 <b>25</b>	Madison ALEGRIA	SR	#3 Texas A&M-Kings	{3} <b>5.70mw</b>	18-8½ (3.	<i>2)</i> 3/22	5	66	Jada SEWELL	SR	#1 West Texas A&M {3}48.58m 1	59-5 3/22
6 39	Mary LOFTISS	SO	#10 Oklahoma Christ	5.63mw	18-5¾ (3.	<i>2)</i> 3/29	6	69	Jha'Niah JOHNSON	JR	#6 Eastern New Mex 48.46mA 1	59-0 3/30
7 45	Maggie MORALES	JR	#2 Angelo State	{2} <b>5.61m</b>	18-5 (1.0)	3/8	7	71	. Abigail JONES	SR	#4 Lubbock Christia 48.29m 1	58-5 3/22
8 66	Maricia SPENCE	SR	#2 Angelo State	{3} <b>5.55mw</b>	18-2½ (2.	9) 3/22	8	82	Kamryn WILLIAMS	SO	#2 Angelo State {3}47.59m 1	56-2 3/8
9 77	Kyra NUNEZ	so	#3 Texas A&M-Kings	{4} <b>5.49m</b>	18-1/4 (0.6	3/8	9	86	Precious SILGUERO	SO	#3 Texas A&M-King: 47.17m 1	54-9 3/22
10 78	Gracie STEPHENS	FR	#2 Angelo State	{4} <b>5.48mw</b>	17-11¾ (3	3.3 3/22	10	98	Jenna LLOYD	JR	#3 Texas A&M-King:{2}46.71m 1	53-3 3/22
	W	ome	n's Triple Jum	p						Wo	men's Javelin	
1 2	Jazmin RAY	SR	#3 Texas A&M-Kings	12.73mv	N 41-9¼ (3.	1) 3/29	1	4	Federica DOZIO	FR	#2 Angelo State 48.69m 1	59-9 <b>3/29</b>
2 14	Audrey UZOUKWU	SR	#1 West Texas A&M	11.85mv	N 38-10½ (2	2.7 3/22	2	21	. Kennedy ULMER	JR	#6 Eastern New Mex 43.12mA 1	41-6 3/30
3 15	Celina THOMAS	so	#6 Eastern New Mex	11.84m	38-101/4 (2	1.5 3/22	3	52	Maricia SPENCE	SR	#2 Angelo State {2} 39.45m 1	29-5 3/22
4 19	Kylie FRUSH	JR	#2 Angelo State	11.78mv	N 38-7¾ (3.	5) 3/8	4		Deziree BOSQUEZ	SO	#6 Eastern New Mex{2}35.66m 1	17-0 3/22
5 <b>25</b>	Kennedy JOHNSON	FR	#5 Midwestern Stat	11.65mv	N 38-2¾ (3.	8) 3/22	5		Abbey BRADSHAW	SR	#7 Dallas Baptist 33.67m 1	
6 39	Maggie MORALES	JR	#2 Angelo State	{2} <b>11.46m</b>	37-71/4 (1.	4) 3/8	6		Kylie FRUSH	JR	#2 Angelo State {3} 32.25m 1	
7 59	Nicole CZERWINSKI	so	#1 West Texas A&M	{2} <b>11.22m</b>	36-9¾ (0.	9) 3/22	7		Danielle WILSON	so	#3 Texas A&M-King: 31.97m 1	04-11 3/29
8 70	Brooklyn LAMPRECHT	JR	#3 Texas A&M-Kings	{2} <b>11.14m</b> v	N 36-6¾ (3.	3) 3/8	8		Esparanza CRUZ	SO	#4 Lubbock Christia 31.77m 1	
9 73	Genesis CARTER	FR	#6 Eastern New Mex	{2} <b>11.08m</b>	36-41/4 (0.	8) 3/22	9		Elyssa BACK	FR	#4 Lubbock Christia(2) 29.75m 9	7-71/4 3/22
10 80	Gracie STEPHENS	FR	#2 Angelo State	{3} <b>11.01m</b>	36-1½ (-2	2.1) 3/8	10		Gracie STEPHENS	FR	#2 Angelo State {4} 29.23 m 9	)5-10¾ 3/8
			nen's Shot Put									,
1 6		SR	#2 Angelo State	14.57m	47-9¾	3/22						
	Jada SEWELL	SR	#1 West Texas A&M			3/30						
	THE STATE OF THE S	J.	Treat Texas Additi	2	•	5/50						

3/29

3/8

3/8

3/8

3/22

3/22

3/22

3/8

SO #3 Texas A&M-King: 13.69m 44-11

SR #3 Texas A&M-Kings{2}13.39m 43-1114

SO #3 Texas A&M-King:{3}13.07m 42-10¾

JR #1 West Texas A&M {3} 12.63m 41-51/4

SR #4 Lubbock Christia 12.46m 40-101/2

FR #2 Angelo State {3}12.23m 40-11/2

{2}**13.02m** 42-8¾

SO #2 Angelo State

48 Meadow GALLENTINE JR #1 West Texas A&M {2}12.94m 42-51/2



# **Conference TFRI Event Summary**



**Athletic** 

Women's 100 Meters Women's 400	Meter Hurdles
1 5 Diandrenique GAINES SR #1 Pittsburg State 11.43 (1.5) 3/28 1 14 Abigael REID SR #6 Em	poria State 1:01.13 3/28
2 15 Ta'Mijha NICHOLS SO #2 Washburn 11.62 (1.5) 3/28 2 53 Isabella DAVIE FR #6 Em	poria State {2}1:04.46 3/28
3 <b>20</b> Campbell BARTA <b>FR</b> #7 Northwest Misso <b>11.70</b> (0.5) <b>3/28</b> 3 <b>56</b> Ashley HEAVNER JR #2 Wa	shburn 1:04.49 3/28
4 37 McKenzie HAYSE FR #2 Washburn {2}11.89w (3.1) 3/28 4 65 Isabel VIKOLER SO #6 Em	poria State {3}1:04.94 3/28
5 <b>40</b> Kayvon NUBINE <b>FR</b> #1 Pittsburg State {2}11.90w (2.2) <b>3/28</b> 5 <b>74</b> Deriayah LEE SO #8 Cer	ntral Oklahom 1:05.24 3/22
6 42 Brooklynn HOLTMAN JR #5 Central Missouri 11.91w (3.7) 3/29 6 Kinzley CANTWELL FR #3 Mis	souri Souther 1:08.61 3/29
7 <b>47</b> Maya PATTISON <i>JR</i> #2 Washburn {3}11.94 (0.5) 3/28 7 Marrah SPRIGGS SO #2 Wa	shburn {2}1:15.69 3/28
8 49 Jaurdin MALLORY SO #7 Northwest Misso{2}11.95w (3.1) 3/28 8 Kaitlyn MOUSEL FR #4 Nel	oKearney 1:15.82 3/28
9 <b>50</b> Emily MEEKS	300 Meters
10 <b>54</b> Chloe SAENZ SR #7 Northwest Misso{3}11.97 (0.5) <b>3/28</b> 1 <b>13</b> Claire BRUENING SR #1 Pitt	sburg State 2:10.13 3/28
Women's 100 Meter Hurdles 2 30 Lydia MCGLOCKLIN JR #7 No.	thwest Misso 2:11.83 3/28
1 2 Kayvon NUBINE FR #1 Pittsburg State 13.60w (2.6) 3/28 3 Sisely MITCHELL FR #11 Rog	gers State 2:19.33 3/29
2 9 Blakelee WINN SR #1 Pittsburg State {2}13.98w (2.6) 3/28 4 Naiuri KREIN JR #2 Wa	shburn 2:21.31 3/28
3 16 Ashyiria SAVAGE JR #3 Missouri Souther 14.18 (2.0) 3/29 5 Ann-Marie DORSEY SO #11 Rog	gers State {2}2:23.56 3/29
4 17 Isabelle PETERS SR #1 Pittsburg State {3}14.20w (2.6) 3/28 6 Anna LINDSTROM JR #4 Nel	oKearney 2:25.16 3/28
5 32 Deriayah LEE SO #8 Central Oklahom 14.43w (3.1) 3/22 7 Kenzie GILLIAM FR #11 Rog	gers State {3}2:27.90 3/29
6 33 Kaylee JAMES JR #2 Washburn 14.49w (2.6) 3/28 8 Hailey SECREST JR #1 Pitt	sburg State {2}2:28.23 3/29
7 36 Aryah MOORE FR #3 Missouri Souther(2) 14.50 (2.0) 3/29 9 Emma BARTHOLOME FR #6 Em	poria State 2:28.32 3/28
	souri Westerr 2:28.38 3/29
9 Payton PHILLIPS SO #1 Pittsburg State {4}15.08w (3.0) 3/28 Women's 1	500 Meters
	sburg State <b>4:23.12c</b> (4:28.77A) 3/22
1 2 1000 0 1000 0 1000	shburn <b>4:40.76</b> 3/22
	souri Westerr 4:45.95 3/29
	thwest Misso 4:46.66 3/22
, , , , , , , , , , , , , , , , , , , ,	thwest Misso{2} 4:50.28 3/22
,	oKearney 4:52.64 3/28
5 <b>65</b> Sai BROOKINS- SO #8 Central Oklahom{2}2 <b>4.69</b> (1.8) 3/22 STOPAK	
	oKearney {2} <b>4:52.79</b> 3/28
6 <b>67</b> Chloe SAENZ SR #7 Northwest Misso <b>24.70</b> (1.8) <b>3/28</b> 8 Breelie MAURO SO #7 No	thwest Misso{3}4:52.84 3/22
7 <b>78</b> Emily MEEKS	souri Souther <b>4:52.86 3/28</b>
8 86 Kinleigh HALL JR #1 Pittsburg State {3}24.80 (1.8) 3/28 10 Brynn HIRSCHFELD JR #4 Nel	oKearney {3} <b>4:53.41</b> 3/28
9 Maya PATTISON JR #2 Washburn 24.96w (3.9) 3/28 Women's S	eeplechase
10 Kereser AUGUSTIN JR #2 Washburn {2}25.03w (3.9) 3/28 1 3 Eve WEBER SR #2 Wa	
	sburg State 10:55.52 3/28
	thwest Misso 11:38.33 3/28
	poria State 11:59.52 3/28
	thwest Misso{2} 12:15.92 3/22
4 <b>35</b> Sai BROOKINS- SO #8 Central Oklahom{2} <b>56.11</b> 3/22 <b>Women's 5</b>	000 Meters
FLEMING 1 1 Paige MULLEN SO #1 Pit	sburg State 16:11.62 3/28
5 <b>60</b> Isabella KUPKA JR #2 Washburn {2}56.78 2 19 Hannah GIBSON SO #1 Pitt	sburg State {2}16:52.18 3/28
6 Kinleigh HALL JR #1 Pittsburg State {2}58.14 3 40 Lorna RAE PIERCE FR #1 Pitt	sburg State {3}17:14.21 3/28
7 Barbara BENTUM FR #6 Emporia State 59.22 4 57 Lilah GENEL JR #3 Mis	souri Souther 17:33.62 3/28
	souri Southe(2) 17:35.76 3/28
	souri Southe(3) 17:37.42 3/28
10 Katelyn IONES SR #2Washburn (3)59.71 3/28	souri Southe(4) 17:55.06 3/28
	souri Westerr 17:57.38 3/29
9 Rayna KUCHARYSKI SO #11 Roy	gers State 18:06.05 3/29

10

Sisely MITCHELL

{2}**18:09.38** 

FR #11 Rogers State



Haven ZIMMERMAN SO #4 Neb.-Kearney {4}1.51m 4-11½

10





			MI	IAA	as of 4/1/2025 7:55:22 AM
Wo	men's 10,000 Meter	s			Women's Pole Vault
Erika BAKER	JR #1 Pittsburg State	42:25.55	3/28	1 2 Isabel DEMARCO	FR #2 Washburn 4.17m 13-81/4
W	omen's 4x100 Relay	•		1 2 Kyla DAVIS	SR #1 Pittsburg State 4.17m 13-81/4
3 Isabelle Peters,	#1 Pittsburg State	45.07	3/28	3 4 Annabeth BAALMANN	N JR #10 Fort Hays State 4.15m 13-71/4
Blakelee Winn,				4 6 Cannon BOOKER	FR #1 Pittsburg State {2}4.07m 13-41/4
Diandrenique Gaines, Kinleigh Hall				4 6 Isabelle PETERS	SR #1 Pittsburg State {2}4.07m 13-41/4
9 Ta'Mijha Nichols,	#2Washburn	45.99	3/28	6 12 Quincey TURNER	FR #1 Pittsburg State {4}3.87m 12-81/4
Alyssa Hutcherson,			-,	6 12 Mia MANLEY	JR #6 Emporia State 3.87m 12-81/4
Maya Pattison,				6 12 Reagan HOUSLEY	SO #2 Washburn {2} 3.87m 12-81/4
McKenzie Hayse	#0 Control Oldebory	47.25	2/20	9 <b>32</b> Kaira MANNIO	FR #5 Central Missouri 3.65m 11-1134
<b>40</b> Kerrigan Huynh, Treasure Vallerie, Sai	#8 Central Oklahon	47.35	3/29	9 <b>32</b> Haley SEXTON	FR #5 Central Missouri 3.65m 11-11¾
Brookins-Fleming,					Nomen's Long Jump
Genevieve Young	_			1 4 Blakelee WINN	SR #1 Pittsburg State 6.04m 19-9¾ (1.3)
<b>43</b> Aryah Moore, Morgan	#3 Missouri Souther	47.42	3/29	2 7 Marissa AUSTENE	FR #5 Central Missouri 5.97mw 19-7 (2.2)
Pork, Ashyiria Savage, Maggie Kauk				3 <b>26</b> Phebe THOMPSON	FR #5 Central Missouri {2} 5.69mw 18-8 (3.0)
<b>79</b> Reese Brown, Hallie	#7 Northwest Misso	48.66	3/28	3 <b>26</b> Campbell BARTA	FR #7 Northwest Misso 5.69m 18-8 (2.0)
Henfling, Emma			0/20	5 <b>37</b> Abbey HENRY	FR #9 Missouri Westerr 5.65mw 18-6½ (2.8)
Lundy, Krysta Abel				6 <b>45</b> Haley SAMPSON	JR #9 Missouri Westerr{2} <b>5.61mw</b> 18-5 (3.1)
W	omen's 4x400 Relay			7 <b>84</b> Maggie SALSBURY	FR #1 Pittsburg State {2}5.45mw 17-10¾ (2.6
Sai Brookins- Fleming, Kerrigan	#8 Central Oklahom	3:47.61	3/29	8 90 Aneesa ABDUL- HAMEED	SR #9 Missouri Westerr{3} <b>5.44mw</b> 17-10¼ (3.9
Huynh, Deriayah Lee, Treasure Vallerie				9 Aubree BELL	JR #5 Central Missouri [3] 5.39mw 17-8¼ (2.6)
33 Diandrenique Gaines,	#1 Pittsburg State	3:53.82	3/28	10 Payton PHILLIPS	SO #1 Pittsburg State {3}5.38m 17-8 (1.5)
Blakelee Winn,	Fittsburg State	3.33.62	3/20		Vomen's Triple Jump
Maggie Salsbury,				1 15 Theresa OSEI	FR #2Washburn 11.84m 38-10¼ (1.7
Payton Phillips				2 20 Kinley SMITH	SO #1 Pittsburg State 11.74mw 38-61/4 (2.3)
<b>42</b> Abigael Reid, Scarlett Begley, Barbara	#6 Emporia State	3:56.17	3/28	3 32 Renee NICHOL	SR #6 Emporia State 11.52mw 37-9½ (2.8)
Bentum, Isabella				4 34 Jayda HARRIS	JR #6 Emporia State {2} 11.49m 37-8½ (1.4)  JR #5 Central Missouri 11.48m 37-8 (2.0)
Davie				5 <b>36</b> Myah MORRIS	JR #5 Central Missouri 11.48m 37-8 (2.0)  FR #9 Missouri Westerr 11.26mw36-11½ (3.2)
Anna Lindstrom,	#4 NebKearney	4:14.06	3/28	<ul><li>6 <b>56</b> Abbey HENRY</li><li>7 <b>60</b> Brooklyn BAKER</li></ul>	FR #1 Pittsburg State {2}11.21m 36-9½ (1.1)
Koral Schmidt, Jordyn Wissing,					
Charis Robinson				4 4 44 4 6455	Women's Shot Put  SO #9 Missouri Westerr 15.50m 50-101/4
	omen's High Jump				
27 Haila LEAKE	FR #1 Pittsburg State	1.65m 5-5	3/28		FR #3 Missouri Souther 14.98m 49-1%
44 Coryn FAIR	FR #3 Missouri Souther	1.64m 5-4½	3/29	3 7 Briar GILLUM	SO #3 Missouri Southel {2} 14.51m 47-71/4
55 Tasia SADLER	FR #4 NebKearney	1.61m 5-31/4	3/28	4 9 Allyssa MAHONE	SR #9 Missouri Westerr{2} 14.48m 47-61/4
63 Bethany UMBARGER	FR #1 Pittsburg State {2		3/28	5 <b>24</b> Abby LASITER 6 <b>28</b> Lily NOVACEK	JR       #1 Pittsburg State       13.57m       44-61/4         JR       #4 NebKearney       13.21m       43-41/4
90 Naiuri KREIN	JR #2 Washburn	1.58m 5-21/4	3/28	7 <b>32</b> Adriel HOLLOWAY	JR     #4 NebKearney     13.21m     43-41/4       JR     #2 Washburn     13.14m     43-11/2
Sydney DAVIS		}1.56m 5-11/4	3/28	8 <b>42</b> Emma SEIDL	SR #6 Emporia State 13.03m 42-9
Lauren GERDES		} <b>1.56m</b> 5-11/4	3/28	9 <b>52</b> Kirsten WOMACK	SO #3 Missouri Southei{3}12.85m 42-2
Lily ZEIGLER	SO #6 Emporia State	1.55m 5-1	3/28	10 53 Ilaria VILLA	JR #2 Washburn {2} 12.83m 42-11/4
Kristen JONES	SO #5 Central Missouri	1.55m 5-1	3/29	TO 99 Harra VILLA	VI 12 174



# **Conference TFRI Event Summary**



MIAA

L						
			Wa	omen's Discus		
1	2	Ilaria VILLA	JR	#2 Washburn 51.73m	169-9	3/28
2	6	Emma SLADE	FR	#10 Fort Hays State 48.81m	160-2	3/28
3	11	Kirsten WOMACK	SO	#3 Missouri Souther 47.53m	155-11	3/28
4	14	Toree SLAVIK	SO	#4 NebKearney 46.92m	153-11	3/28
5	16	Brooklyn STAAB	SR	#4 NebKearney {2}46.15m	151-5	3/28
6	18	Briar GILLUM	SO	#3 Missouri Southe(2)46.02m	151-0	3/28
7	19	Jessica SAUNDERS	SR	#10 Fort Hays State {2}45.99m	150-11	3/28
8	22	Allyssa MAHONE	SR	#9 Missouri Westerr 45.80m	150-3	3/21
9	29	Michalee BROWNAWELL	SO	#4 NebKearney {3}44.92m	147-5	3/28
10	30	Lily NOVACEK	JR	#4 NebKearney {4}44.83m	147-1	3/28
		ı	Vor	nen's Hammer		
1	1	Lily NOVACEK	JR	#4 NebKearney 63.92m	209-9	3/28
2	10	Paola CASTALDI	SR	#2 Washburn 55.84m	183-3	3/28
3	12	Dailynn VANDEREN	FR	#3 Missouri Souther 55.13m	180-11	3/28
4	27	Allyssa MAHONE	SR	#9 Missouri Westerr 52.15m	171-1	3/21
5	33	Kirsten WOMACK	SO	#3 Missouri Southe(2)51.54m	169-1	3/28
6	36	Abby LASITER	JR	#1 Pittsburg State 51.31m	168-4	3/23
7	39	Madison VERMETTEN	JR	#6 Emporia State 50.88m	166-11	3/28
8	43	Addison HINTERWEGER	JR	#1 Pittsburg State {2}50.57m	165-11	3/23
9	44	Adriel HOLLOWAY	JR	#2 Washburn {2} 50.53m	165-10	3/28
10	45	Liberty BOOKER	JR	#10 Fort Hays State 50.51m	165-9	3/28
			Wo	men's Javelin		
1	1	Keilee JOHNSON	JR	#3 Missouri Souther 50.12m	164-5	3/28
2	2	Addison THROCKMORTON	FR	#5 Central Missouri 50.09m	164-4	3/29
3	3	Luisarys TOLEDO	JR	#7 Northwest Misso 49.19m	161-5	3/28
4	6	Olivia VANDERWEIDE	SO	#1 Pittsburg State 47.26m	155-1	3/23
5	10	Karsyn KANSLER	SO	#5 Central Missouri {2}47.02m	154-3	3/29
6	11	Ally FOX	SO	#5 Central Missouri {3}46.58m	152-10	3/29
7	15	Gracie RINER	FR	#1 Pittsburg State {2}44.95m	147-6	3/29
8	23	Blakelee WINN	SR	#1 Pittsburg State {3}42.85m	140-7	3/28
9	26	Shelby SOGAARD	JR	#1 Pittsburg State {4}42.00m	137-10	3/29
10	29	Marley SANDS	JR	#5 Central Missouri {4}41.37m	135-9	3/29
		W	om	en's Heptathlon		
1	3	Naiuri KREIN	JR	#2 Washburn 5,207		3/28
2	7	Kristen JONES	SO	#5 Central Missouri 4,654		3/29



#### WOMEN - 2025 Checkpoint #1, April 1 **Conference TFRI Event Summary**



#### **Mountain East**

						ипп	East		43 01 4/1/2023 1:55:227			
	W	'om	en's 100 Meters				Women's 400 Meter Hurdles					
1 86	Colette PATTI	SO		12.13w	(3.9)	3/21	1	100 Samantha CASH		#3 West Virginia We 1:06.34	3/29	
2	Candace MORRIS	SO	#7 West Virginia Sta	12.28	(-1.2)	3/22	2	Casey COLCOMBE	FR	#1 Point Park (Pa.) 1:07.54	3/22	
2	Diamond RUSH	SR	#1 Point Park (Pa.)	12.28	(1.6)	3/22	3	Jorden GOLDEN	FR	#3 West Virginia We{2} 1:08.62	3/22	
4	Valerie BOARDS	JR	#8 Frostburg State	12.49	(0.4)	3/29	3	Lotte ZETHOF	JR	#1 Point Park (Pa.) {2}1:08.62	3/29	
5	Zoe LEDET	SO	#7 West Virginia Sta{2	<b>12.61</b>	(-1.2)	3/22	5	Dunya VAN DEN	FR	#1 Point Park (Pa.) {3}1:09.35	3/22	
6	Jaime PRESTON	SO	#7 West Virginia Sta{3	<b>12.67</b>	(-1.2)	3/22		TOOREN				
7	Lydia CLARKE	FR	#2 Charleston (W.V-{2	} <b>12.69w</b>	(3.2)	3/21	6	Bella SKEENS	SO	#6 Glenville State 1:09.76	3/29	
8	Mya GRESCHNER	JR	#1 Point Park (Pa.) {2	<b>12.74</b>	(1.6)	3/22	7	Lindsay SIMMONS	SO	, , , , ,	3/29	
9	Shannon FARROW	SR	#10 Wheeling	12.82	(-0.7)	3/29	8	Madelyn CISAR		#4 West Liberty Sta 1:11.99	3/29	
10	Isabella MASTRIA	SO	#8 Frostburg State {2	<b>12.83</b>	(-1.2)	3/22	8	Taryn VELTRI		#3 West Virginia We{3}1:11.99	3/29	
	Wom	en's	100 Meter Hurd	lles			10	Carlee DILLARD		#3 West Virginia We{4} 1:14.94	3/29	
1	Minke ENGELBRECHT	SO	#2 Charleston (W.Va	15.13	(-1.7)	3/29			/om	en's 800 Meters		
2	Zoe MCDONALD	SO	#7 West Virginia Sta	15.22w	(2.9)	3/22	1	77 Natalie BARR	SO	#6 Glenville State 2:16.45	3/22	
3	Cassidy HAMMONDS	FR	#5 Concord	15.43w	(2.2)	3/22	2	Lauren TWYMAN	JR	#9 Davis and Elkins 2:19.01	3/22	
3	Emma ROEMER	SO	#1 Point Park (Pa.)	15.43	(1.4)	3/22	3	Jana SCHMID	SR	#1 Point Park (Pa.) 2:19.85	3/29	
5	Marissa SCOTT	so	#4 West Liberty Sta	15.76	(-0.9)	3/29	4	Emily WALLACE	SR		3/29	
6	Casey COLCOMBE	FR	#1 Point Park (Pa.) {2	<b>16.03</b>	(1.0)	3/22	5	Cameryn WHEELER	SO	#9 Davis and Elkins {2} 2:20.54	3/29	
7	Laura DELGADO DE	JR	#2 Charleston (W.V-{2	<b>16.21</b>	(-2.9)	3/21	6	Dakota JOHNSON	JR	#3 West Virginia We 2:21.89	3/29	
	TORRES					_	6	Marina BARAHONA	SR	#2 Charleston (W.V: 2:21.89	3/21	
8	Jorden GOLDEN	FR	-		(-2.9)	3/29	8	Savanna HARDMAN	JR	#9 Davis and Elkins {3} 2:22.19	3/29	
9	Ayanna WOODS	SO	Ů .		(-2.0)	3/29	9	Lindsey DILLON		#3 West Virginia We{2}2:22.63	3/29	
10	Sophie ABRAHAM		#4 West Liberty Sta {2	<b>16.87</b>	(-0.9)	3/29	10		JR	#1 Point Park (Pa.) {2}2:22.69	3/22	
			en's 200 Meters						_	en's 1500 Meters		
	Valerie BOARDS	JR	#8 Frostburg State	24.64w	(3.9)	3/29	1		JR	#2 Charleston (W.V: 4:34.51	3/29	
	Colette PATTI	SO	#2 Charleston (W.Va		(0.5)	3/29		72 Savanna HARDMAN	JR	#9 Davis and Elkins 4:40.54	3/29	
	Diamond RUSH	SR	#1 Point Park (Pa.)	24.75	(-2.0)	3/22	3	Jana SCHMID	SR	#1 Point Park (Pa.) 4:44.19	3/29	
4	Jaime PRESTON	SO		25.17	(-0.3)	3/29	4	Natalie BARR	SO	#6 Glenville State 4:44.34	3/22	
5	Maya CLARK	SO	#2 Charleston (W.V.{2	-	(0.2)	3/29	5	Madison WOOLWINE	SR	#2 Charleston (W.V.{2}4:45.40	3/21	
6	Jayla WOODS	FR	,	•	(-0.3)	3/29	6	Ella HESSON	SR	#9 Davis and Elkins {2} 4:46.43	3/29	
7	Antiya MCALISTER	SO	#7 West Virginia Sta{3		(-0.3)	3/29	7	Emily WALLACE	SR	#5 Concord 4:46.60	3/29	
8	Ayanna WOODS	SO	Ü		(0.4)	3/29	8	Lauren TWYMAN	SO	#9 Davis and Elkins (3) 4:47.56	3/29	
9	Cassidy HAMMONDS	FR		26.34	(2.3)	3/15	9		JR	#9 Davis and Elkins (4) 4:49.05	3/22	
10	Camila HOYA	SR	#2 Charleston (W.V-{3	;26.42W	(2.3)	3/21	10	Zoe BELSHAN	SO	#9 Davis and Elkins {5} 4:51.22	3/29	
1			en's 400 Meters	F.C. C.1		2/22	Ļ		-	n's Steeplechase	2/22	
	Candace MORRIS	SO	#7 West Virginia Sta			3/29		74 Ella HESSON		#9 Davis and Elkins 11:55.06	3/29	
	. Jayla WOODS	FR				3/29		81 Lotte ZETHOF	JR	#1 Point Park (Pa.) 11:59.40	3/29	
	Maya CLARK	SO SO	#2 Charleston (W.V:			3/29		86 Jenna BARNETT	FR		3/29	
	Jaime PRESTON	SO				3/29	4	Sierra TAYLOR	SO	#9 Davis and Elkins {2} 12:32.12	3/29	
5	Diamond RUSH	SR	#1 Point Park (Pa.)	58.32		3/22	5	Alina VALLENTGOED	FR	• •	3/29	
6	Brookelyn REYNOLDS			59.19		3/29	6	Ally HICKS		#4 West Liberty Sta 12:36.44	3/29	
7	Antiya MCALISTER	SO SO	#7 West Virginia Sta[4			3/29	7	Kate KELLY		#5 Concord 12:54.21	3/22	
8	Zoe LEDET	SO ED	#7 West Virginia Sta{5			3/29	8	Kristina LESHO	JR	#3 West Virginia We 13:09.89	3/29	
9	Paige MARNELL	FR	_			3/22	9	Charlotte MCGINNIS	SO SO	• • • • • • • • • • • • • • • • • • • •	3/15	
10	Deja Simone CURRY- BROWN	SO	#7 West Virginia Sta{6	71:01.35		3/29	10	Jessica WILLIAMS	30	#3 West Virginia We{2}13:34.14	3/29	



Lindsey Dillon, Reyna

Headley

#### **USTFCCCA NCAA Division II Outdoor Track & Field**

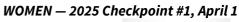




L					Mount	ain	East		as of 4/	/1/2025	7:55:22 <i>i</i>	AM ET
	W	om	en's 5000 Meters				V	Vom	en's High Jump			
1 4	9 Lauren TWYMAN	JR	#9 Davis and Elkins	17:26.45	3/29	1	8 Cierra PARKER			1.71m	5-71/4	3/22
2 <b>5</b>	<b>1</b> Leigha HALL	SR	#3 West Virginia We	17:26.94	3/22	2	20 Dunya VAN DEN	FR		1.66m	5-51/4	3/22
3	Allison PLASSIO	SR		18:11.67	3/29		TOOREN					
4	Lindsey DILLON	FR	#3 West Virginia We{2	<b>]18:42.47</b>	3/22	3	Tara PERRY	SR	#10 Wheeling	1.52m	4-11¾	3/29
5	Katy WALKUP	JR	#5 Concord	18:46.68	3/15	3	Hailey HARRIS	FR	#4 West Liberty Sta :	1.52m	4-113/4	3/29
6	Sterre KUIJPER	SR	#1 Point Park (Pa.) {2	19:04.50	3/29	5	Makayla RICE	JR	#1 Point Park (Pa.) {2}:	1.48m	4-101/4	3/29
7	Morgan LESNANSKY	JR	#4 West Liberty Sta	19:07.10	3/22	6	Bridgette KNAPP	JR	#6 Glenville State	1.47m	4-93/4	3/29
3	Madison CORNETT	SR	#5 Concord {2	19:19.30	3/22	7	Casey COLCOMBE	FR	#1 Point Park (Pa.) {3}	1.46m	4-91/2	3/22
9	Taylor HESS	FR	#3 West Virginia We{3	<b>19:36.40</b>	3/22	8	Kendall LILLY	FR	. ,	1.45m	4-9	3/1
.0	Amy TARCZA	SR	#8 Frostburg State	19:40.51	3/22	8	Jessica WILLIAMS	SO			4-9	3/22
	Wo	me	n's 10,000 Meter	'S		10	Emma ROEMER	SO	#1 Point Park (Pa.) {4}	1.42m	4-7¾	3/29
1 6	Madison CORNETT	SR		39:11.20	3/15		l.	Von	en's Pole Vault			
2 9	8 Morgan LESNANSKY	JR	#4 West Liberty Sta	40:30.41	3/29	1	<b>54</b> Keala MCCURRY	SR	#10 Wheeling	3.50m	11-5¾	3/29
3	Sarah TURNER	SO	#5 Concord {2	<b>}41:27.02</b>	3/15	2	Jordyn TAYLOR	FR		3.11m	10-21/2	3/22
4	Taylor HESS	FR	#3 West Virginia We	42:03.64	3/29	3	Clover STAMAT	FR	#3 West Virginia We	3.05m	10-0	3/29
5	Makayla CARTER	SO	#4 West Liberty Sta {2	<b>43:52.32</b>	3/29	3	Courtney HURST	FR	#10 Wheeling {2}:	3.05m	10-0	3/29
6	Madison LOOKER	SO	#3 West Virginia We{2	44:48.67	3/29	5	Ava CASH	FR		2.90m	9-61/4	3/29
7	Piper DOUGHTON	SO	#5 Concord {3	3}44:57.72	3/15	6	Abby MCDONOUGH	SO	#3 West Virginia We{2}	2.75m	9-1/4	3/29
	W	ome	en's 4x100 Relay	,		6	Reghan SIVIC	FR	#8 Frostburg State	2.75m	9-1/4	3/2
1 5	Maliah McCann-		#2 Charleston (W.Va	_	3/21	8	Marissa SCOTT	SO	#4 West Liberty Sta {2}	2.60m	8-61/4	3/29
	Coles, Alexandra		, , ,		-,	9	Sara LOWE	JR	#6 Glenville State {2}	2.45m	8-1/2	3/29
	Pekic, Maya Clark,					9	Bridgette KNAPP	JR	#6 Glenville State {2}	2.45m	8-1/2	3/29
` <b>-</b>	Colette Patti		#0 F th Ct - t -	47.00	2/20		И	Vom	en's Long Jump			
∠ 5	14 Isabella Mastria, Lucy Crowe, Erin Collins,	'	#8 Frostburg State	47.98	3/29	1	3 Ky'Ara ROSS	SO	#4 West Liberty Sta	6.13m	<b>20-1½</b> (-3	.0) 3/29
	Valerie Boards					2	26 Sierra LANHAM	JR	#4 West Liberty Sta {2}!	5.69m	18-8 (-3.4	3/29
3	Casey Colcombe,		#1 Point Park (Pa.)	50.03	3/22	3	73 Laura DELGADO DE	JR	#2 Charleston (W.Va	5.52m	18-1½ (1.	5) 3/29
	Diamond Rush,		_				TORRES					
	RaKeya Ellsberry, Emma Roemer					4	99 Isabella MASTRIA	SO		5.41m	17-9 (0.6)	
4	Rylyn Bielinski, Sierra		#4 West Liberty Sta	59.50	3/29	5	Sydney PFEIFFER	FR	, , ,		17-7½ (1.	
•	Davis, Leah Delaney,		west Liberty Sta	33.30	3/23	6	Emma ROEMER	SO	• • • • • • • • • • • • • • • • • • • •	5.36m	17-7 (-0.7	
	Pamela Kandrach					7	Kayla LEMKUS	SR	#2 Charleston (W.Va{3}		17-4¾ (1.	,
	W	omo	en's 4x400 Relay	,		8	Samantha CASH		#3 West Virginia We		17-41/4 (-1	
1 6	<b>9</b> Lucy Crowe, Erin		#8 Frostburg State	4:03.51	3/29	9	Lilly JACKSON	JR	_	4.98m	16-41/4 (0.	
	Collins, Isabella					10	Lucy CROWE	SO	#8 Frostburg State {2}		16-1¾ (1.	
	Mastria, Valerie Boards					10	Dunya VAN DEN TOOREN	FR	Point Park (Pa.) {2}	4.92m	16-1¾ (-1	.5) 3/29
2 8	3 Diamond Rush, Lotte		#1 Point Park (Pa.)	4:07.78	3/29			lom	anic Trinic Jump			
	Zethof, Makayla Rice,		r officer drik (r d.)	4.01.10	3/23	1	17 Laura DELGADO DE	JR	en's Triple Jump  #2 Charleston (W.Va	11 02m	29-03/-/-	1) 2/20
	Paige Marnell					1	TORRES	JK	#2 Charleston (w.v.	11.63111	38-974 (-0	/·±/ 3/23
3 <b>9</b>	Maya Clark, Camila		#2 Charleston (W.Va	4:09.87	3/21	2	Luchama LUBIN	SR	#1 Point Park (Pa.)	10.29m	33-91/4 (1.	.1) 3/2
	Hoya, Alexandra Pekic, Erica Davis					3	Reghan SIVIC	FR			33-5¾ (-2	
4 0	9 Cassidy Hammonds,		#5 Concord	4:11.35	2 <i>/</i> 22	4	Makayla RICE	JR	#1 Point Park (Pa.) {2}:			-
+ 9	Trina Lewis, Cierra		Concord	4:11.35	3/22	5	Emma ROEMER		#1 Point Park (Pa.) {3}			
	Parker, Emily Wallace					6	Tanais ROJAS		#1 Point Park (Pa.) {4}		32-6½ (0.	
5 10	00 Sofia Pancoast,		#3 West Virginia We	4:11.40	3/29	7	Ava HOFFMAN		#4 West Liberty Sta		30-2¾ (-2	
	Dakota Johnson,		•			•					•	-,-



# **Conference TFRI Event Summary**





#### **Mountain East**

L						. o a . i . c
			Wor	nen's Shot Put		
1	67	Janae SCOTT	JR	#6 Glenville State 12.68m	41-71/4	3/22
2		Pamela KANDRACH	FR	#4 West Liberty Sta 12.17m	39-111/4	3/29
3		Addy COTTRILL	JR	#6 Glenville State {2}12.07m	39-71/4	3/22
4		Mallory MCGINNIS	SO	#3 West Virginia We 11.94m	39-21/4	3/29
5		Abby MCKINNEY	JR	#2 Charleston (W.V: 11.78m	38-7¾	3/21
6		Victoria COLON	SO	#7 West Virginia Sta 11.42m	37-5¾	3/29
7		Ella NILSSON	SO	#2 Charleston (W.V.{2}11.30m	37-1	3/21
8		Sydney JOHNSON	FR	#8 Frostburg State 11.14m	36-6¾	3/29
9		Mallory CROWDER	SO	#2 Charleston (W.V:{3}11.04m	36-2¾	3/21
10		Keleigh CHRISMAN	FR	#6 Glenville State {3}10.81m	35-5¾	3/22
			Wo	omen's Discus		
1	21	Brooke BURNS	SR	#2 Charleston (W.Va 45.85m	150-5	3/29
2	77	Pamela KANDRACH	FR	#4 West Liberty Star 41.59m	136-6	3/22
3	78	Janae SCOTT	JR	#6 Glenville State 41.53m	136-3	3/22
4	93	Sierra DAVIS	SO	#4 West Liberty Sta {2}40.67m	133-5	3/22
5		Brianna BROWNING	JR	#6 Glenville State {2}35.55m	116-8	3/22
6		Mallory MCGINNIS	SO	#3 West Virginia We 34.21m	112-3	3/22
7		Sydney JOHNSON	FR	#8 Frostburg State 34.03m	111-8	3/22
8		Kalista MILNE	JR	#2 Charleston (W.V.{2}32.78m	107-7	3/21
9		Keleigh CHRISMAN	FR	#6 Glenville State {3}32.08m	105-3	3/29
10		Meagan POTICHER	SO	#5 Concord 31.68m	103-11	3/15
			Wor	nen's Hammer		
1	9	Brooke BURNS	SR	#2 Charleston (W.V: 56.14m	184-2	3/29
2		Ella NILSSON	SO	#2 Charleston (W.V.{2}46.38m	152-2	3/29
3		Addy COTTRILL	JR	#6 Glenville State 46.27m	151-10	3/29
4		Janae SCOTT	JR	#6 Glenville State {2}45.28m	148-7	3/29
5		Mallory CROWDER	SO	#2 Charleston (W.V (3) 44.15m	144-10	3/21
6		Haley NORRIS	JR	#4 West Liberty Sta 43.42m	142-6	3/29
7		Jacqualin LEAMAN	JR	#3 West Virginia We 43.01m	141-2	3/29
8		Sierra DAVIS	SO	#4 West Liberty Sta {2}41.67m	136-9	3/22
9		Pamela KANDRACH	FR	#4 West Liberty Sta (3) 41.55m	136-4	3/22
10		Abby MCKINNEY	JR	#2 Charleston (W.V (4) 40.38m	132-6	3/21
		_	Wo	men's Javelin		
1		Kalista MILNE	JR	#2 Charleston (W.Va 35.87m	117-8	3/29
2		Lilly JACKSON	JR	#5 Concord 35.07m	115-1	3/29
3		Trinity ORTIZ	SR	#10 Wheeling 33.20m	108-11	3/29
4		Lina SINGLE	SO	#1 Point Park (Pa.) 32.06m	105-2	3/22
5		Bailee EINSPAHR	SO	#3 West Virginia We 30.83m	101-2	3/22
6		Dunya VAN DEN TOOREN	FR	#1 Point Park (Pa.) {2}30.24m	99-21/2	3/29
7		Brooklyn LUCAS	FR	#4 West Liberty Sta 30.17m	98-11¾	3/29
8		Cassidy HAMMONDS	FR	#5 Concord {2} 29.65m	97-31/2	3/15
9		Addy COTTRILL	JR	#6 Glenville State 29.35m	96-3½	3/29
10		Gracie MCALLISTER	FR	#5 Concord {3}28.86m	94-81/4	3/15

	W	om	en's Heptathlon	
1	29 Cassidy HAMMONDS	FR	#5 Concord 4,107	3/22
2	<b>42</b> Dunya VAN DEN TOOREN	FR	#1 Point Park (Pa.) 3,754	3/29
3	<b>57</b> Emma ROEMER	SO	#1 Point Park (Pa.) {2}3,417	3/29
4	<b>58</b> Casey COLCOMBE	FR	#1 Point Park (Pa.) {3}3,411	3/29
5	73 Marimo AKITA	JR	#3 West Virginia We 2,900	3/29
6	<b>75</b> Hannah BOND	SR	#1 Point Park (Pa.) {4}2,881	3/29
7	81 Ashley MARTIN	FR	#4 West Liberty Sta 2,635	3/29
8	84 Luchama LUBIN	SR	#1 Point Park (Pa.) {5}2,487	3/29



# **Conference TFRI Event Summary**



**Athletic** 

						Northeast-10				as	as of 4/1/2025 7:55:23 AM ET		
	И	Vome	n's 100 Met	ers			Women's 5000 Meters						
1	Shareve BLAIR		#2 <mark>Adelphi</mark>	12.46	(0.6)	3/29	1	Josie THOMPSON	_	#1 New Haven	21:25.61		3/29
2	Lakay-Sha CLARKE	FR	#1 New Haven	12.91	(0.4)	3/29	2	Caleigh HOPKINS	so	#2 <mark>Adelphi</mark>	21:26.60		3/29
3	Sanai SPRINGER	FR	<sup>#2</sup> Adelphi	{2} <b>13.01</b>	(2.0)	3/29		Wa	men	's 10,000 Me	ters		
4	Imani MUDIAY	SO	#2 <mark>Adelphi</mark>	{3} <b>13.35</b>	(0.7)	3/29	1	Maya SUAREZ		#2 <mark>Adelphi</mark>	43:38.42		3/29
5	Crystal SARBLAH	so	#1 New Haven	{2} <b>13.53</b>	(-0.6)	3/29	2	Karen JACKSON	FR	#2Adelphi	{2} <b>43:38.54</b>		3/29
6	Hollisa LIBURD	SO	#1 New Haven	{3} <b>13.74</b>	(-0.6)	3/29	3	Maddie GERBY	SR	#2 <mark>Adelphi</mark>	{3} <b>44:54.96</b>		3/29
7	Ciara KONG	so	#2 <mark>Adelphi</mark>	{4} <b>13.85</b>	(0.7)	3/29	4	Maggie HANNAN		#2Adelphi	{4} <b>46:36.17</b>		3/29
8	Michaela SAVASTRA	SO	#1 New Haven	<b>{4}14.43</b>	(-0.1)	3/29		I//	ome	n's 4x100 Re	lav		
	Wom	en's	100 Meter H	urdles			1	<b>71</b> #Type!	_	#1 New Haven	48.48		3/29
1 1	Jada KAMTHA	SO	#1 New Haven	14.21	(1.9)	3/29	2	Valencia Beaubrun,		#2 Adelphi	50.36		3/29
2	Aniya BUSH	SO	#1 New Haven	{2} <b>15.27</b>	(1.9)	3/29		Amari Johnson,					
3	Lori MELVILLE	FR	#2 <mark>Adelphi</mark>	18.42	(-0.7)	3/29		Shareve Blair,					
	И	Vome	n's 200 Met	ers				Marissa Haye	_				
1	Lakay-Sha CLARKE		#1 New Haven	26.24w	(2.4)	3/29			_	n's 4x400 Re			
2	Fiona MALONEY	SR	#2 Adelphi	26.25w	(2.1)	3/29		<b>94</b> #Type!		#1 New Haven	4:10.33		3/29
3	Sanai SPRINGER		#2 Adelphi	{2} <b>26.89</b>	(1.6)	3/29	2	Joanna Weber, Eva		#2 <mark>Adelphi</mark>	4:26.21		3/29
4	Wilnye JOSEPH	FR	#1 New Haven	{2} <b>27.04</b>	(0.1)	3/29		Gonzalez, Sanai Springer, Cassandra					
5	Kayla ESPOSITO	so	#2 Adelphi	{3} <b>27.32</b>	(1.8)	3/29		Lucero					
6	Crystal SARBLAH		#1 New Haven	{3} <b>27.95</b>	(0.1)	3/29		V	Vome	n's High Jur	np		
7	Hollisa LIBURD	so	1 New Haven	{4} <b>28.69</b>	(0.1)	3/29	1	Wilnye JOSEPH	_	#1 New Haven	•	4-101/4	3/29
8	Miana QUINONEZ		#1 New Haven	{5} <b>29.23</b>	(0.2)	3/29	2	Miana QUINONEZ	FR	#1 New Haven	{2} <b>1.43m</b>	4-81/4	3/29
9	Ciara KONG	so	#2 Adelphi	<b>{4}29.32</b>	(0.8)	3/29		-		n's Long Jui			
10	Julia MILLER	JR	#2 Adelphi	{5} <b>29.43</b>	(0.4)	3/29	1	16 Valencia BEAUBRUN	_	#2 <mark>Adelphi</mark>	5.81mw	19-3/4 (3.1)	3/29
	И	Vome	n's 400 Met	ers				66 D'Jior DELISSER		#1 New Haven		18-2½ (-0.	
1	Rayniah MERCEDAT		*1 New Haven	59.82		3/29	3	Gabrielle TEEL		#1 New Haven		17-8¼ (-2.	
2	Fiona MALONEY		#2 Adelphi	1:00.95		3/29	4	Kayla ESPOSITO		#2 Adelphi	, ,	16-4½ (1.6	
3	Julia MILLER		#2 Adelphi	{2} <b>1:09.72</b>		3/29	5	Emily MAZZUCCO		#1 New Haven		15-7½ (0.:	-
			400 Meter H	• •			6	Mariama DIAKHATE		#1 New Haven	(-)	15-3½ (-1.	, .
1	Jada BONDS		#1 New Haven	1:10.90		3/29				n's Triple Ju			701-0
2	Deja HARRIS		New Haven	{2}1:11.27		3/29	1			#1 New Haven		37-7¾ (-2.	4) 2/20
3	Amari JOHNSON		#2 Adelphi	1:14.97		3/29	_	85 Aniya BUSH		#1 New Haven	{2}10.93m		-
4	Christina CROWLEY		#1 New Haven	{3} <b>1:17.10</b>		3/29	3	Shareve BLAIR		#2 Adelphi	10.46m		•
5	Gabriella CHAVEZ		New Haven	{4} <b>1:19.17</b>		3/29	4	Brooke FESSLER		#2 Adelphi	{2}10.00mw		
6	Emily MAZZUCCO		New Haven	{5} <b>1:19.64</b>		3/29	7					52 574 (61	7 3/23
	,		n's 800 Met			0/20	_			en's Shot Pu #1 New Haven	10.56m	24 73/	2/20
1	Eva GONZALEZ	_	#2 <mark>Adelphi</mark>	2:23.33		2/20	1	Ashley CRAIG			10.32m		3/29
2	Joanna WEBER		#2 <mark>Adelphi</mark> #2 <mark>Adelphi</mark>	2:23.33 {2} <b>2:32.28</b>		3/29	2	Madeline STALEY		#2 <mark>Adelphi</mark> #2 <mark>Adelphi</mark>			3/29
2	Isabella BOSTIC		#1 New Haven	2:32.99		3/29 3/29	3	Lori MELVILLE		#2 <mark>Adelphi</mark>	{2} <b>10.10m</b>	JJ-174	3/29
4	Kayley CATALANO		New Haven	{2} <b>2:41.07</b>			Ę			nen's Discus		400.6	
4						3/29	1	Anita HODGE		#1 New Haven	38.63m		3/29
1			1's 1500 Met	<del></del>		2/20	2	Lori MELVILLE		#2 <mark>Adelphi</mark>	35.22m		3/29
1	Elsie KAAS		New Haven	5:18.63		3/29	3	Madeline STALEY		#2 <mark>Adelphi</mark>	{2} <b>34.85m</b>		3/29
2	Angelina SCHILLING		New Haven	{2} <b>5:20.93</b>		3/29	4	Alanah WEAVER		*1 New Haven	{2} <b>33.62m</b>	110-4	3/29
3	Violet COYLE		New Haven	{3} <b>5:22.65</b>		3/29				en's Hamme			
			's Steeplech					80 Celine BOZUKLUIAN		#3 Southern Con			3/29
	30 Lucia KUTNER		#2 Adelphi	11:58.54		3/29	2	Jamison O'BRIEN		#1 New Haven	35.60m		3/29
2	Sumaira MAYAN		#2 <mark>Adelphi</mark>	{2} <b>12:36.06</b>		3/29	3	Payton BANFILL		#1 New Haven	{2} <b>29.57m</b>		3/29
3	Emma POLLOCK	FR	New Haven	13:56.81		3/29	4	Izma MIR	FR	#2 <mark>Adelphi</mark>	26.72m	87-8	3/29



**Conference TFRI Event Summary** 

WOMEN — 2025 Checkpoint #1, April 1



Northeast-10

	Women's Javelin											
1	Abigail CUNNINGHAM	FR	#1 New Haven	28.91m	94-101/4	3/29						
2	Gabrielle STAFFORD	FR	#2Adelphi	25.15m	82-61/4	3/29						



# **Conference TFRI Event Summary**



**Athletic** 

						NS	SIC	:			as of 4/1/2025 7:55:2	3 AM ET
	W	'om	en's 100 Meter	's					Wom	en's	3 400 Meter Hurdles	
1 16	Laila CLEARE	JR	#1 U-Mary	11.64	(1.4)	3/27	1	2	Morgan HERTZ	SR	#1 U-Mary 59.83	3/27
2 40	Renea TAYLOR	SR	#4 Northern State	11.90w	(2.1)	3/22	2	32	Renea TAYLOR	SR	#4 Northern State 1:02.96	3/22
3 <b>5</b> 0	Tionce WALROND	SO	#1 U-Mary	{2} <b>11.96</b>	(1.4)	3/27	3	46	Bernadette BELZER	SO	#1 U-Mary {2} 1:04.06	3/27
4 75	Summer KREBSBACH	JR	#8 Minot State	12.07w	(2.2)	3/22	4	62	Aspen ESLINGER	FR	#1 U-Mary {3}1:04.87	3/27
5 79	• Katie LAVATO	SR	#7 St. Cloud State	12.10	(0.5)	3/28	5	69	Anna TISCH	FR	#1 U-Mary {4} 1:05.15	3/27
6	Kendall BERG	JR	#1 U-Mary	{3} <b>12.34</b>	(1.4)	3/27	6	90	Elisabet OSK	SO	#4 Northern State {2}1:05.89	3/22
7	Camryn ADAMS	SO	#8 Minot State	{2} <b>12.42w</b>	(2.2)	3/22			JONSDOTTIR			
8	Micah BERNARD	SR	#1 U-Mary	<b>{4}12.47</b>	(1.4)	3/27	7		Reagan MURPHY	FR	#5 Wayne State (Ne 1:07.21 OT	3/28
9	Michelle MARQUARD	FR	#6 Southwest Minn	12.69w	(3.3)	3/28	8		Makayla ALLMARAS	FR	#1 U-Mary {5} 1:08.07	3/22
10	Elisabet OSK	SO	#4 Northern State	{2} <b>12.79</b>	(0.3)	3/22	9		Jada BACKES	FR	#6 Southwest Minn 1:08.08	3/28
	JONSDOTTIR						10		Anna RADER	JR	#1 U-Mary {6} 1:08.83	3/22
	Wom	en':	s 100 Meter Hu	rdles					W	/om	en's 800 Meters	
1 33	Renea TAYLOR	SR	#4 Northern State	14.49w	(2.2)	3/22	1	4	Elizabeth ACHESON	SR	#1 U-Mary 2:05.07c (2:05.	<sup>74A</sup> ) <b>3/29</b>
2 54	4 Makayla ALLMARAS	FR	#1 U-Mary	14.68	(1.9)	3/22	2	84	Bailey WRIDE	SO	#8 Minot State 2:16.74	3/22
3	Bernadette BELZER	SO	#1 U-Mary	{2} <b>15.47</b>	(0.0)	3/27	3		Miranda LAUVSTAD	JR	#3 Minnesota State 2:19.39	3/28
4	Allison WATTS	FR		15.59w	(2.5)	3/28	4		Kyra KUSNIEREK	JR	#6 Southwest Minn 2:24.95	3/28
5	Anna RADER	JR	#1 U-Mary	{3} <b>15.62</b>	(1.9)	3/22	5		Abbygail NUNEZ	FR	#7 St. Cloud State 2:26.01	3/28
6	Mille ROSAEG	SO	#9 Bemidji State	15.75w	(2.5)	3/28	6		Viktoriia ERMOLAEVA	SO	#3 Minnesota State {2} 2:26.04	3/28
7	Anna TISCH	FR	#1 U-Mary	{4} <b>16.06</b>	(1.5)	3/22	7		Avery MILES	SO	#4 Northern State 2:29.83	3/22
8	Jada BACKES	FR	#6 Southwest Minn	n{2} <b>16.20w</b>	(2.5)	3/28	8		Payton KEMNITZ	FR	#4 Northern State {2} 2:30.10	3/22
9	Addison CUMBOW	JR	#4 Northern State	{2} <b>16.23w</b>	(3.3)	3/22	9		Kaitlyn	FR	#5 Wayne State (Ne 2:30.24 OT	3/28
10	Makaylin	SR	#7 St. Cloud State	16.75w	(2.8)	3/15			BLOOMENRADER			
	CHRISTENSON	_					10		Brooke WETTERSTROM	JR	#6 Southwest Minn(2) 2:30.38	3/28
			en's 200 Meter							0100	en's 1500 Meters	
1 4		SO		23.31	(0.8)	3/27	1	40	Kristine KALTHOFF	SR		45A) <b>3/29</b>
2 5		SR		{2} <b>23.37</b>	(0.8)	3/27			Bailey WRIDE	SO	#8 Minot State 4:42.37	3/22
3 8		JR	#1 U-Mary	{3} <b>23.55</b>	(0.8)	3/27	3	01	Terez WYCKLENDT	JR	#1 U-Mary {2}4:52.43	3/22
	Tayen WERNER	FR	_	<b>{4}24.20</b>	(0.8)	3/27	4		Giselle JAHNER	FR	#1 U-Mary {3}4:56.13	3/22
	Gabriella APELIAN	FR		{5} <b>24.56</b>	(1.6)	3/27	5		Sophie RYLANCE	FR		3/28
	Morgan HERTZ	SR		{6} <b>24.60</b>	(0.8)	3/27	6		Holly FROMHERZ	SO	#1 U-Mary {4}5:02.02	3/22
	• Kelescia DOWNES	FR		{7} <b>24.65</b>	(0.8)	3/27	7		Maddie SWANSON	so	#2 Sioux Falls 5:03.04 OT	3/28
8	Kendall BERG	JR	-	{8} <b>24.96</b>	(0.8)	3/27			Emaleigh OLESIAK		#4 Northern State 5:04.85	3/22
9	Summer KREBSBACH		_	25.28	(1.5)	3/22	8		Maggie MCCARTHY	JR	#9 Bemidji State {2}5:06.96	3/28
10	Micah BERNARD		#1 U-Mary	{9} <b>25.43</b>	(1.6)	3/27	10		Alena DONAHUE		#7 St. Cloud State 5:07.37	3/28
			en's 400 Meter				10					3/20
1 5	_	SR	#1 U-Mary	54.45		3/27					n's Steeplechase	2/20
	1 Tayen WERNER	FR	-	{2} <b>55.53</b>		3/27			Madison MARCO		#6 Southwest Minn 11:39.05	3/28
	7 Kelescia DOWNES		#1 U-Mary	{3} <b>56.49</b>		3/27			Sidra SADOWSKY		#8 Minot State 11:41.26	3/22
	<b>3</b> Gabriella APELIAN		#1 U-Mary	<b>{4}57.23</b>		3/27		91	Alena DONAHUE	SO SO	#7 St. Cloud State 12:06.03	3/28
5	Sierra CLIFFORD	SR				3/28	4		Jolie DUGAN	SO		3/22
6	Mackenzie EVERSON		#2 Sioux Falls	59.33 01		3/28	5		Nicole REEVES	JR	#8 Minot State {2}13:10.53	3/22
7	Amber ROSEMEIER		#1 U-Mary	{5} <b>59.68</b>		3/22						
8	Kyanna COLLYMORE		#4 Northern State	1:00.19		3/22						
9	Zoey HOLMES	FR			т	3/28						
10	Grace BRANDT	SO	#1 U-Mary	<b>{6}1:00.34</b>		3/27						



10

Rainbow STANDS

#### **USTFCCCA NCAA Division II Outdoor Track & Field**

SR #6 Southwest Minn{2}1.56m 5-11/4

# **Conference TFRI Event Summary**





							N:	SIC				as o	of 4/1/2025	7:55:23 A	M ET
		Wo	ome	en's 5000 Mete	rs					V	Vom	en's Pole Vaul	t		
1	8	Ella BAKKEN	SR	#11 Augustana (S.D.	) 16:41.44		3/28	1	32	McKenna COMSTOCK			3.65m	11-11¾	3/28
2	15	Alyssa BECKER	SR	#1 U-Mary	16:48.94	c(17:15.35	A) 3/29	1	32	Peyton HANSON	SO	#2 Sioux Falls	3.65m	11-11¾	3/28
3	31	Kylie ANDERSON	JR	#10 Winona State	17:02.31	L	3/28	3	74	Romane MAUGEST	FR	#4 Northern State	3.45m	11-3¾	3/22
4	53	Andrijana FUNDAK	SR	#1 U-Mary	{2} <b>17:28.1</b> 3	c(17:55.57	A) 3/29	4		Gitte BELLEMANS	FR	#4 Northern State	{2} <b>3.30m</b>	10-9¾	3/22
5		Terez WYCKLENDT	JR	#1 U-Mary	{3} <b>18:09.1</b> 6	c(18:37.68	A) 3/29	4		Bekah WALZ	SO	#4 Northern State	{2} <b>3.30m</b>	10-93/4	3/22
6		Emery SMITH	JR	#8 Minot State	18:26.05	;	3/22	6		Olivia OLSON	SR	#9 Bemidji State	3.27m	10-83/4	3/28
7		Paulette DOMINGUEZ	SR	#8 Minot State	{2} <b>18:31.7</b> 0	)	3/22	7		Zoe RUSCHMEIER	JR	#6 Southwest Minn	3.12m	10-23/4	3/28
8		Giselle JAHNER	FR	#1 U-Mary	<b>{4}18:33.92</b>	c(19:03.08	A) 3/29	7		Michelle MARQUARD	FR	#6 Southwest Minn	3.12m	10-23/4	3/28
9		Alena DONAHUE	so	#7 St. Cloud State	19:15.28	3	3/15	9		Greta SNAZA	SR	#2 Sioux Falls	{3} <b>3.05m</b>	10-0	3/28
10		Macie LANGSTRAAT	SR	#6 Southwest Minr	19:16.28	3	3/28	10		Haley MAYER	FR	#1 U-Mary	2.75m	9-1/4	3/22
		Wo	me	n's 10,000 Met	ers					И	om/	en's Long Jum	р		
1	43	McKenna TAYLOR	SR	#10 Winona State	37:32.60	)	3/28	1	5	Miranda LAUVSTAD	JR	#3 Minnesota State	6.02mw	19-9 (3.9)	3/28
2	62	Madeline PALMER	JR	#10 Winona State	{2} <b>38:47.6</b> 9	)	3/28	2	18	Anna BRUNO	SO	#1U-Mary	5.79m	19-0 (1.0)	3/22
		Wo	ome	en's 4x100 Rela	ıv			3	66	Kailee KELLUM	SO	#5 Wayne State (Ne	5.55mw	18-2½ (3.	5) 3/28
1	68	Elisabet Osk		#4 Northern State	48.37		3/22	4	78	Tierney FAULK	SO	#2 Sioux Falls	5.48mw	17-11¾ (3	.5 3/28
		Jonsdottir, Renea					,	5		Lindsey KNEIFL	JR	#5 Wayne State (Ne	{2} <b>5.38mw</b>	17-8 (2.9)	3/28
		Taylor, Anna						6		Alexa POST	JR	#3 Minnesota State	{2} <b>5.34mw</b>	17-61/4 (2.	7) 3/28
		Skachenko, Kyanna Collymore						7		Myesha THOMPSON	SO	#7 St. Cloud State	5.22m	17-1½ (1.	0) 3/15
2	86	Jayla Patterson, Viola Okey-Ezealah, Zaria		#7 St. Cloud State	48.88		3/28	8		Madison HOCHSTETTER	FR	#2 Sioux Falls	{2} <b>5.03mw</b>	16-6 (3.5)	3/28
		Stapleton, Katie						9		Jayrn WARECJKA	FR	#5 Wayne State (Ne	e{3} <b>4.94mw</b>	16-2½ (3.	8) 3/28
		Lavato						10		Afton WRIDE	FR	#8 Minot State	4.93m	16-21/4 (0.0	0) 3/22
		Wo	ome	en's 4x400 Rela	ay .					W	ome	n's Triple Jum	р		
1	31	Tayen Werner,		#1 U-Mary	3:52.49		3/27	1	52	Anna NASSET	FR	#1U-Mary	11.30mv	37-1 (2.4)	3/27
		Gabriella Apelian, Bernadette Belzer,						2	73	Ella STEUSSY	SO	#2 Sioux Falls	11.08mv	36-4¼ (3	2) 3/28
		Sakena Massiah						3	88	Kendra KING	FR	#2 Sioux Falls	{2} <b>10.91mv</b>	35-9½ (3.	0) 3/28
2		Katie Lavato,		#7 St. Cloud State	4:20.75		3/15	4		Anna BRUNO	SO	#1 U-Mary	{2} <b>10.70m</b>	35-11/4 (1	1) 3/22
		Makaylin					-,	5		Afton WRIDE	FR	#8 Minot State	10.66m	34-11¾ (1	.8 3/22
		Christenson, Jenna						6		Amarise OKKEN	FR	#2 Sioux Falls	{3} <b>10.45mv</b>	34-3½ (2.	7) 3/28
		Marxhausen, Abbygail Nunez						7		Kayden CRONIN	FR	#4 Northern State	9.76mw	32-1/4 (2.4)	3/22
3		Josie Aitken,		#9 Bemidji State	4:23.64		3/28	8		Lelia BULLION	SO	#2 Sioux Falls	{4} <b>9.31mw</b>	30-6½ (2	2) 3/28
J		Makenna Frazier,		Beiliaji State	4.25.04		3/20				Wor	nen's Shot Put			
		Hailey Selly, Ava						1	30	Mony ANDERSEN	JR	#3 Minnesota State		43-21/2	3/28
		Werner						2	47	Nicole FLYNN	SR	#2 Sioux Falls	13.00m	42-8	3/28
		W	_	en's High Jum				3	50	Brooklyn KRUSE	SO	#5 Wayne State (Ne	12.89m	42-3½	3/28
1	17	Viktoriia ERMOLAEVA	SO		1.67m	5-5¾	3/28	4	58	Mikenna PATTRIN	SR	#9 Bemidji State	12.77m	41-10¾	3/28
		Dani MINSAAS	SO		1.66m	5-51/4	3/28	5	59	Kayla VANOSDEL	SR	#2 Sioux Falls	{2} <b>12.76m</b>	41-101/2	3/28
3	27	Jerrica PACHL	SR	#1 U-Mary	1.65m	5-5	3/22	6	62	Tobi PETERSON	FR	#2 Sioux Falls	{3} <b>12.74m</b>	41-9¾	3/28
3		Tayla DOBRENSKI	SO	#4 Northern State	1.65m	5-5	3/22	7	74	Delanie VANDRIEL	JR	#2 Sioux Falls	{4} <b>12.61m</b>	41-41/2	3/28
3	27	Makaylin CHRISTENSON	SR	#7 St. Cloud State	1.65m	5-5	3/28			Kami WADSWORTH Hannah		#2 Sioux Falls #7 St. Cloud State	{5} <b>12.54m 12.39m</b>	41-1¾	<b>3/28</b> 3/15
6	55	Abbi WEBB	SR	#2 Sioux Falls	{2} <b>1.61m</b>	5-31/4	3/28	3		BRUSKIEWICZ	-			. ,.	5,15
7	86	Christine SLEETER	SO	#6 Southwest Minr		5-21/2	3/28	10		Emma OSIER	SO	#3 Minnesota State	{2} <b>12.20m</b>	40-1/2	3/28
8	90	Miranda LAUVSTAD	JR	#3 Minnesota State	{2} <b>1.58m</b>	5-21/4	3/28	10		Nadia SANFORD		#6 Southwest Minn			3/28
8	90	Cameron JOHNSON	FR	#3 Minnesota State	{2} <b>1.58m</b>	5-21/4	3/28							'	
10		Erika IMDIEKE	FR	#2 Sioux Falls	{3} <b>1.56m</b>	5-11/4	3/28								

3/28



# **Conference TFRI Event Summary**



**/**thletic

NSIC

			Wo	men's Discus		
1	5	Reilly YOUNG	SR	#5 Wayne State (Ne 48.88m		3/28
2	25	Elise JENSEN	FR	#3 Minnesota State 45.63m	149-9	3/28
3	26	Delanie VANDRIEL	JR	#2 Sioux Falls 45.50m	149-4	3/28
4	34	Kamry LINDSEY	SR	#2 Sioux Falls {2}44.27m	145-3	3/28
5	41	Nicole FLYNN	SR	#2 Sioux Falls {3}43.95m	144-3	3/28
6	44	Brooklyn KRUSE	SO	#5 Wayne State (Ne{2}43.46m	142-7	3/28
7	59	Zayda PRIEBE	JR	#9 Bemidji State 42.63m		3/28
8	79	Jadyn HART	SO	#3 Minnesota State {2}41.47m	136-1	3/28
9	82	Nadia SANFORD	SR	#6 Southwest Minn 41.33m	135-7	3/28
10	84	Kami WADSWORTH	SO	#2 Sioux Falls {4} <b>41.11m</b>	134-11	3/28
		V	Von	nen's Hammer		
1	8	Lily BENEKE	SR	#3 Minnesota State 56.26m	184-7	3/28
2	29	Mony ANDERSEN	JR	#3 Minnesota State {2}51.66m	169-6	3/28
3	31	Hailey BAKER	SR	#5 Wayne State (Ne 51.55m	169-2	3/28
4	37	Reilly YOUNG	SR	#5 Wayne State (Ne{2}51.27m	168-3	3/28
5	52	Olivia SCHWARZROCK	JR	#5 Wayne State (Ne{3}49.79m	163-4	3/28
6	72	Lauren BIRD	SO	#3 Minnesota State {3}48.24m	158-3	3/28
7	75	Kamry LINDSEY	SR	#2 Sioux Falls 48.09m	157-10	3/28
8	90	McKenna MARKLE	SR	#5 Wayne State (Ne{4}47.09m	154-6	3/28
9		Taylor ARP	FR	#5 Wayne State (Ne{5}45.80m	150-3	3/28
10		Nadia SANFORD	SR	#6 Southwest Minn 44.94m	147-5	3/28
			Wo	men's Javelin		
1	37	Olivia BAUMBERGER	SR	#2 Sioux Falls 40.31m	132-3	3/28
2	60	Kami WADSWORTH	SO	#2 Sioux Falls {2} 38.76m	127-2	3/28
3	65	Kassidy SIEDOW	SR	#3 Minnesota State 38.25m	125-6	3/28
4	81	Anna BENDISH	SO	#1 U-Mary 37.30m	122-5	3/22
5	83	Mikenna PATTRIN	SR	#9 Bemidji State 37.06m	121-7	3/28
6		Trista BILDEN	FR	#9 Bemidji State {2}35.54m	116-7	3/28
7		Esther MILLER	SR	#3 Minnesota State {2} 35.04m	115-0	3/28
8		Maya SHORTER	SO	#3 Minnesota State {3} 34.90m	114-6	3/28
9		Ellie FEENEY	SO	#1 U-Mary {2}34.20m		3/22
10		Savannah REINKE	SO	#7 St. Cloud State 34.09m	111-10	3/15
		Wo	ome	en's Heptathlon		
1	1	Miranda LAUVSTAD	JR	#3 Minnesota State 5,529		3/28
2	4	Viktoriia ERMOLAEVA	so	#3 Minnesota State {2}5,174		3/28
3	24	Morgan SHELDON	JR	#4 Northern State 4,268		3/22
4	32	Alexa POST	JR	#3 Minnesota State (3) 3,941		3/28
5	36	Cameron JOHNSON	FR	#3 Minnesota State {4}3,814		3/28
6	60	Addison CUMBOW	JR	#4 Northern State {2}3,317		3/22
7	67	Jordan WEST	SO	#4 Northern State {3}3,219		3/22



# Conference TFRI Event Summary



PacWest

L									-			, ,	
		W	/om	en's 100 Mete	rs					Wom	en'	s 400 Meter Hurdles	
1	3	Nydia CHANCE	SO	#3 Fresno Pacific	11.30	(0.0)	2/22	1	1	Brianna GREEN	SR	#3 Fresno Pacific 59.01	3/22
2	11	Riley ALLEN	FR	#3 Fresno Pacific	{2} <b>11.58</b>	(0.0)	2/22	2	11	Avril MENDOZA	FR	#3 Fresno Pacific {2}1:00.98	2/22
3	17	Jasmyn CRAWFORD	SR	#1CUI	11.65	(1.4)	3/29	3	15	Sarah MCGARRY	FR	#5 Point Loma Naza 1:01.14	3/8
4	19	Iyanna FULLER	JR	#3 Fresno Pacific	{3} <b>11.66</b>	(0.0)	2/22	4	18	Jordyn BURKE	SR	#6 Vanguard (Calif.) 1:01.27	3/22
5	20	Trinity MILLER	SR	#2 Azusa Pacific	11.70	(1.4)	3/29	5	27	Eboselulu OMOFOMA	FR	#4 Biola (Calif.) 1:02.63	3/8
6	22	Ariana VERA	SR	#3 Fresno Pacific	<b>{4}11.71</b>	(0.0)	2/22	6	31	Makenna SULLIVAN	SR	#5 Point Loma Naza{2}1:02.92	2/22
7	23	Brianna GREEN	SR	#3 Fresno Pacific	{5} <b>11.73</b> w	(2.7)	3/1	7	35	Joley SPROUL	SR	#4 Biola (Calif.) {2} 1:03.29	3/29
7	23	Shaniya RANDOLPH	SO	#3 Fresno Pacific	<b>{5}11.73</b>	(0.0)	2/22	8	39	Reagan COLE	JR	#5 Point Loma Naza(3) 1:03.41	3/22
9	28	Nevaeh WILLIAMS	SO	#2 Azusa Pacific	{2} <b>11.80</b>	(1.4)	3/29	9	41	Millie BLEDSOE	SO	#5 Point Loma Naza{4} 1:03.70	3/15
10	31	Alayna VERNER	SR	#2 Azusa Pacific	{3} <b>11.82</b>	(1.1)	3/29	10	43	Hannah HANSON	SO	#4 Biola (Calif.) {3}1:03.97	3/8
		Wom	en's	s 100 Meter Hu	rdles					И	om/	en's 800 Meters	
1	5	Esther CONDE-	JR	#2 Azusa Pacific	13.69	(1.2)	3/29	1	5	Lina HANICH	SR	#7 Academy of Art 2:05.23	3/22
		TURPIN						2	12	Maggie WILLIAMS	JR	#4 Biola (Calif.) 2:10.02	3/29
2		Brianna GREEN	SR	#3 Fresno Pacific	13.82	(0.8)	2/22	3	26	Mattie WHIPPLE	FR	#3 Fresno Pacific 2:11.54	3/8
3		Eboselulu OMOFOMA			14.03	(1.6)	3/15	4	34	Grace SOUTHERN	SR	#7 Academy of Art {2}2:12.89	3/8
4	17	Alexis RANGER- DUNBAR	SR	#3 Fresno Pacific	{2} <b>14.20</b>	(2.0)	3/22	5	41	Megan CHARLEY	FR	#6 Vanguard (Calif.) 2:13.56	3/8
5	27	Hannah HANSON	so	#4 Biola (Calif.)	{2} <b>14.38</b>	(-0.2)	2/22	6	44	Eryn BURKE	SR	#6 Vanguard (Calif.)[2] 2:13.96	3/29
6		Giovana PELASCINI	so		14.39	(1.3)	3/29	7	45	Jori PARADIS	SR	#1 CUI 2:14.12	2/22
7		Avril MENDOZA	FR		{3} <b>14.53</b> w	(3.2)		8	48	Michaela ANDREWS	SR	#7 Academy of Art {3}2:14.41	3/22
			JR		. ,	(2.2)	3/1	9	63	Aubree GENTRY	JR	#5 Point Loma Naza 2:15.41	3/15
8		Maika CUENCA Millie BLEDSOE	SO	#7 Academy of Art  #5 Point Loma Naz		(-0.2)	3/29	10	70	Jessica KAMPMAN	SR	#2 Azusa Pacific 2:15.98	3/22
9				_		(2.0)	2/22 3/22			W	ome	en's 1500 Meters	
10	00	Erica WASEQ	JR	#9 Jessup (Calif.)	14.79	(2.0)	3/22	1	12	Lina HANICH	SR	#7 Academy of Art <b>4:27.00</b>	3/22
				en's 200 Mete		(2.2)		2	13	Jori PARADIS	SR	#1 CUI 4:28.64	3/28
		Jasmyn CRAWFORD	SR	#1 CUI	23.91	(0.8)	3/29	3	16	Grace SOUTHERN	SR	#7 Academy of Art {2}4:30.02	3/29
2		Trinity MILLER	SR	#2 Azusa Pacific	24.00	(0.7)	2/28	4	17	Olivia ALEXANDRE	SR	#2 Azusa Pacific 4:30.22	2/28
3		Nydia CHANCE	SO		24.13	(1.2)	3/29	5	27	Jessina MORALES	SR	#6 Vanguard (Calif.) 4:33.91	3/15
4		Sariyah COPELAND	SR		{2} <b>24.22</b>	(1.2)	3/22	6	28	Bethany MAPES	JR	#4 Biola (Calif.) 4:33.95	3/15
5		Nevaeh WILLIAMS	SO	#2 Azusa Pacific	{2} <b>24.30</b>	(0.8)	3/29	7	31	Jessica KAMPMAN	SR	#2 Azusa Pacific {2}4:34.20	3/8
6		Brooke DALGITY	SR	#6 Vanguard (Calif		(0.8)	3/29	8	35	Kate BARANSKI	SR	#6 Vanguard (Calif.){2} 4:34.68	3/15
7		Blanca GRANADOS	SR			(2.8)	3/22	9	47	Mattie WHIPPLE	FR	#3 Fresno Pacific 4:36.29	3/29
8		Juvonna CORNETTE	JR	#7 Academy of Art		(1.2)	3/22	10	48	Madeline REEVES	JR	#5 Point Loma Naza 4:36.88	3/15
9		Kenahdi HASLIP	SO	#3 Fresno Pacific	{3} <b>24.75</b>	(-0.2)	2/22			Wo	me	n's Steeplechase	
10	86	Shaniya RANDOLPH		#3 Fresno Pacific		(1.1)	3/1	1	21	Claudia VERA	JR		3/28
			om/	en's 400 Mete	rs			2	24	Lia MARKERT	SR		
1	2	Brianna GREEN	SR		53.77		3/29			Abigail HUNDLEY	JR		
2		Alayna VERNER	SR	#2 Azusa Pacific	54.69		2/28			Emily LITTLEFIELD	SO		
3	11	Eryn BURKE	SR				3/22	5		Zaila SMITH	JR		
4	12	Kenahdi HASLIP	SO				3/22			Karis BROWN		#4 Biola (Calif.) 11:47.42	,
5	13	Shaniya RANDOLPH	SO	#3 Fresno Pacific	{3} <b>55.07</b>		3/29			Janelle SANTOS	JR		
6	18	Angelica GOMES	FR				3/22	8		Caitlin CHEA	SO		
7	29	Mikiyla ROYAL	FR	#3 Fresno Pacific	<b>{4}55.90</b>		3/29	9		Alyssa STUMBO		#4 Biola (Calif.) {3}12:38.74	
8	30	Olivia ALEXANDRE	SR	#2 Azusa Pacific	{2} <b>55.95</b>		3/29	10		Elena EVEREST	JR		3/22
9	37	Ariana VERA	SR	#3 Fresno Pacific	{5} <b>56.18</b>		3/29					,	-,
10	40	Brooke DALGITY	SR	#6 Vanguard (Calif	.){2} <b>56.34</b>		3/8						



# Conference TFRI Event Summary



#### PacWest

		Wa	ome	en's 5000 Meter	'S	
1	9	Jessica KAMPMAN	SR	#2Azusa Pacific	16:43.15	3/21
2	11	Madeline REEVES	JR	#5 Point Loma Naza	16:44.46	3/22
3	18	Bethany MAPES	JR	#4 Biola (Calif.)	16:51.02	3/8
4	21	Taylor WHITFIELD	JR	#1CUI	16:54.63	3/8
5	36	Grace SOUTHERN	SR	#7 Academy of Art	17:06.09	3/22
6	38	Jori PARADIS	SR	#1CUI	{2} <b>17:08.79</b>	3/8
7	50	Lynette RUIZ	SR	#4 Biola (Calif.)	{2} <b>17:26.73</b>	3/8
8	52	Jessina MORALES	SR	#6 Vanguard (Calif.)	17:27.54	3/8
9	83	Emily LITTLEFIELD	SO	#1 CUI	<b>{3}17:44.74</b>	3/8
10	84	Jaina KANG	FR	#4 Biola (Calif.)	{3} <b>17:45.63</b>	3/8
		Wor	mei	n's 10,000 Mete	ers	
1	47	Audrey BARCENAS	JR	#1 CUI	37:53.90	3/8
2	64	Madyson NAKAMURA	FR	#6 Vanguard (Calif.)	38:54.78	3/8
3	82	Sydney SYDNEY	FR	#6 Vanguard (Calif.)	{2} <b>39:50.58</b>	3/8
4	99	Emily NOYES	FR	#6 Vanguard (Calif.)	{3} <b>40:32.61</b>	3/8
5		Isabelle ALBALADEJO	FR	#1 CUI	{2} <b>40:56.43</b>	3/8
6		Molly SANDRIDGE	SO	#8 Westmont (Calif.	42:21.22	3/28
7		Vanessa FLORES	JR	#6 Vanguard (Calif.)	{4} <b>42:44.34</b>	3/8

		Wor	men's 4x100 Relay	,	
1	5	Nydia Chance, Brianna Green, Shaniya Randolph, Ariana Vera	#3 Fresno Pacific	45.24	3/1
2	8	Ashanti Perkins, Kiayra Holmes, Nevaeh Williams, Trinity Miller	#2 Azusa Pacific	45.94	3/22
3	15	Jasmyn Crawford, Logan Nelson, Nataleah Yanez, Veronica Campbell	#1CUI	46.20	3/29
4	22	Jordyn Burke, Brooke Dalgity, Eryn Burke, Elizabeth Betten	#6 Vanguard (Calif.)	46.59	3/22
5	31	Tresley Love, Juvonna Cornette, Erine Collard, Jaylen Walker	#7 Academy of Art	47.03	3/8
6	37	Madi Simmers, Lily Gomez, Angelica Gomes, Blanca Granados	#5 Point Loma Naza	47.19	3/22
7	48	Grace Soberanis, Kennah Shaffer, Jaiden Rodrigues, Charlotte Williams	#8 Westmont (Calif.	47.60	3/22
8	49	Priscilla Jones, Audrey Mousa, Kailey Centers, Caden Hunter	#4 Biola (Calif.)	47.72	3/29
9		Caytlin Capulong, LaNicia Ellis, Vivian Rodrigues, Tatyana Robles	#10 Dominican (Calif	50.37	3/29
10		Erica Waseq, Paloma Baumert, Karsyn Leikauf, Aurora Osburn	#9 Jessup (Calif.)	51.13	3/22







			Pac	West	as	of 4/1/2025 7:55:	23 AM ET
Wo	men's 4x400 Relay	<b>V</b>			Women's Pole Vau	lt	
1 4 Sariyah Copeland, Brianna Green, Shaniya Randolph, Ariana Vera	#3 Fresno Pacific	3:40.88	3/22	<ol> <li>25 Brianne CAMARENA</li> <li>28 Peyton YOSHIDA</li> <li>28 Danielle GOULD</li> </ol>		za <b>3.75m</b> 12-33 za{2} <b>3.68m</b> 12-34	3/22
2 8 Trinity Miller, Kiayra Holmes, Olivia Alexandre, Alayna Verner	#2 Azusa Pacific	3:43.11	3/29	<ul> <li>4 44 Alexus SALAZAR</li> <li>5 50 Reanna MAROON</li> <li>6 54 Paloma BAUMERT</li> <li>7 84 Katherine HEEKIN</li> </ul>	FR #2 Azusa Pacific  SR #4 Biola (Calif.)  SO #9 Jessup (Calif.)  JR #5 Point Loma Na	3.60m 11-99 3.55m 11-79 3.50m 11-59 zz{4}3.40m 11-19	3/4 3/29 3/4 2/22
3 <b>16</b> Tresley Love, Lina Hanich, Michaela Andrews, Juvonna Cornette	#7 Academy of Art	3:47.36	3/22	<ul> <li>7 84 Katherine HEEKIN</li> <li>7 84 Bridget BOURDON</li> <li>9 Evanthia KOUTELIERIS</li> </ul>		3.40m 11-13	3/4 2/22
4 <b>20</b> Megan Charley, Elizabeth Betten, Eryn Burke, Brooke	#6 Vanguard (Calif.)	3:48.52	3/15	10 Nina NAVARETTE  1 Jasmyn CRAWFORI	SO #4 Biola (Calif.)  Women's Long Jun  D SR #1 CUI	•	3/15 3/4 (1.9) 3/8
Dalgity  5 24 Makenna Sullivan, Sarah McGarry, Angelica Gomes, Blanca Granados	#5 Point Loma Naza	3:51.09	3/15	<ul> <li>2 26 Eboselulu OMOFON</li> <li>3 33 Kennah SHAFFER</li> <li>4 54 Esther CONDETURPIN</li> </ul>			
6 <b>30</b> Ruby Bishop, Anna Tucker, Giovana Pelascini, Riley Norris	#1CUI	3:52.45	3/28	5 <b>71</b> Autumn MURRAY 6 <b>80</b> Jaylen WALKER 7 <b>90</b> Maika CUENCA	SO #4 Biola (Calif.)  FR #7 Academy of Art  JR #7 Academy of Art	t <b>5.47m</b> 17-11	3/4 (0.0) 3/29 1½ (0.6 3/22 0¼ (1.3 3/22
7 <b>34</b> Ariana Quintana, Hannah Hanson, Eboselulu Omofoma, Jaden Murray	#4 Biola (Calif.)	3:54.08	3/15	8 99 Rowan CEBULSKI 8 99 Ashley HUME 10 Sierra NELSON		za <b>5.41mw</b> 17-9 {2} <b>5.41m</b> 17-9	(2.2) 3/29
8 <b>59</b> Makenzie Fauver, Kennah Shaffer, Jaiden Rodrigues, Charlotte Williams	#8 Westmont (Calif.	4:00.73	3/22	<ul><li>1 20 Jaylen WALKER</li><li>2 27 Makenna SULLIVAN</li></ul>	Women's Triple Jun FR #7 Academy of Art N SR #5 Point Loma Na	t 11.74m 38-6	,
9 LaNicia Ellis, Bella Bueno, Sarah Chavez, Sienna Fassett	#10 Dominican (Calif	4:22.09	3/1	<ul><li>48 Eboselulu OMOFON</li><li>4 70 Zania RUFFIN</li><li>5 77 Kolena APANA</li></ul>	MA FR #4 Biola (Calif.) FR #2 Azusa Pacific FR #6 Vanguard (Cali	11.36m 37-39 11.14m 36-69 f.) 11.03m 36-29	3/4 (1.4) 3/8
Paloma Baumert, Jocelyn Pedretti, Hailey Hopkins, Erica Waseq	#9 Jessup (Calif.)	4:24.88	3/22	<ul><li>6 100 Aurora OSBURN</li><li>7 Kylie ROBERTS</li><li>8 Alexandra ORTIZ</li></ul>	FR #9 Jessup (Calif.) FR #3 Fresno Pacific  JR #1 CUI	10.78m 35-49 10.67mw35-1/4 10.59m 34-9	7/2 (1.8) 3/29 3 (3.0) 3/1 (0.0) 3/29
	omen's High Jump	<del></del>		9 Cami MARTIN	FR #1 CUI	{2} <b>10.58m</b> 34-83	-
	SR #2 Azusa Pacific		5-8½ 3/22	10 Nina NAVARETTE	SO #4 Biola (Calif.)  Women's Shot Pu		2 (0.0) 3/13
2 8 Nouhayla ERRAHILI 3 17 Telma KRISTJANSSON	SR #2Azusa Pacific { FR #1CUI	•	5-7 <sup>1</sup> / <sub>4</sub> 3/22 5-5 <sup>3</sup> / <sub>4</sub> 3/28	1 12 Molly OLSON 2 19 Esther CONDE-	SR #2 Azusa Pacific  JR #2 Azusa Pacific	14.36m 47-13 {2}13.71m 44-13	
<ul><li>4 20 Zania RUFFIN</li><li>55 Ashley HUME</li></ul>		•	5-5 <sup>1</sup> / <sub>4</sub> 3/8 5-3 <sup>1</sup> / <sub>4</sub> 3/22	TURPIN 3 29 Nevaeh DYER	FR #1CUI	13.20m 43-3	
	FR #4 Biola (Calif.)		5-31/4 3/8	4 <b>37</b> Julia PISENTI 5 <b>59</b> Jaelah BUTLER	SO #9 Jessup (Calif.) SR #6 Vanguard (Cali	<b>13.06m</b> 42-10 f.) <b>12.76m</b> 41-10	
	SO #5 Point Loma Naza  JR #1 CUI {		5-3 <sup>1</sup> / <sub>4</sub> 3/8 5-2 <sup>1</sup> / <sub>4</sub> 2/21	6 <b>97</b> Alexa HUME	JR #2 Azusa Pacific	{3} <b>12.34m</b> 40-6	
9 Autumn MURRAY			5-2 <sup>1</sup> / <sub>4</sub> 2/21 3/29	7 Jasmyn RIOS	SO #1 CUI	{2} <b>12.29m</b> 40-4	
		,	5-11/4 3/29	8 Laura BRENNAN 9 Hope WILLIS	SO #4 Biola (Calif.)  FR #4 Biola (Calif.)	12.15m 39-10 {2}12.03m 39-5	01/2 3/8
				10 Jocelyn PEDRETTI	SO #9 Jessup (Calif.)	{2}11.99m 39-4	

#### WOMEN - 2025 Checkpoint #1, April 1 **Conference TFRI Event Summary**



PacWest

			Wo	men's Discus			
1	3	Julia PISENTI	so	#9 Jessup (Calif.)	50.83m	166-9	3/22
2	13	Tayla CRENSHAW	SR	#1CUI	47.11m	154-7	3/29
3	15	Hannah RICHARDSON	JR	#2 Azusa Pacific	46.72m	153-4	3/8
4	36	Jocelyn PEDRETTI	so	#9 Jessup (Calif.)	{2} <b>44.05m</b>	144-6	3/29
5	43	Khaiya SIMPSON	SR	#1CUI	{2} <b>43.49m</b>	142-8	3/8
6	49	Whitney GRIFFITH	FR	#1CUI	{3} <b>43.06m</b>	141-3	2/22
7	54	Hope WILLIS	FR	#4 Biola (Calif.)	42.95m	140-11	2/22
8	70	Molly OLSON	SR	#2 Azusa Pacific	{2} <b>41.89m</b>	137-5	3/29
9		Leah GILMORE	so	#4 Biola (Calif.)	{2} <b>40.37m</b>	132-6	3/15
10		Ashley HEYER	so	#1CUI	{4} <b>38.61m</b>	126-8	3/29
		V	Von	nen's Hammer			
1	85	Casey DAVIS	SR	#3 Fresno Pacific	47.21m	154-11	3/29
2	87	Hannah RICHARDSON	JR	#2 Azusa Pacific	47.14m	154-8	2/28
3	93	Faith WINNINGHAM	so	#4 Biola (Calif.)	46.84m	153-8	2/22
4		Alexa HUME	JR	#2 Azusa Pacific	{2} <b>46.21m</b>	151-7	2/22
5		Jaelah BUTLER	SR	#6 Vanguard (Calif.	.) 46.05m	151-1	3/29
6		Khaiya SIMPSON	SR	#1CUI	45.89m	150-7	3/29
7		Luca ROMEO	JR	#3 Fresno Pacific	{2} <b>44.79m</b>	147-0	3/22
8		Tayla CRENSHAW	SR	#1 CUI	{2} <b>44.70m</b>	146-8	3/29
9		Ashley HEYER	SO	#1 CUI	{3} <b>44.07m</b>	144-7	3/29
10		Hope WILLIS	FR	#4 Biola (Calif.)	{2} <b>43.08m</b>	141-4	2/22
			14/0	men's Javelin			
			יטעע	men s Juvetin			
1	8	Luisa FISCHER	SR	#2 Azusa Pacific	47.15m	154-8	3/29
1 2					47.15m {2}42.65m	154-8 139-11	3/29 3/29
	24	Luisa FISCHER Esther CONDE-	SR	#2 Azusa Pacific			
2	24 27	Luisa FISCHER Esther CONDE- TURPIN	SR JR	#2 Azusa Pacific #2 Azusa Pacific	{2} <b>42.65m</b>	139-11	3/29
3	24 27 39	Luisa FISCHER Esther CONDE- TURPIN Julia PISENTI	SR JR SO	#2 Azusa Pacific #2 Azusa Pacific #9 Jessup (Calif.)	{2} <b>42.65m</b> <b>41.91m</b>	139-11 137-6	3/29
3 4	24 27 39 41	Luisa FISCHER Esther CONDE- TURPIN Julia PISENTI Whitney GRIFFITH	SR JR SO FR	#2 Azusa Pacific #2 Azusa Pacific #9 Jessup (Calif.) #1 CUI	{2}42.65m 41.91m 40.18m	139-11 137-6 131-10	3/29 3/29 3/29
2 3 4 5	24 27 39 41 42	Luisa FISCHER Esther CONDE- TURPIN Julia PISENTI Whitney GRIFFITH Emma HEIN	SR JR SO FR FR	#2 Azusa Pacific #2 Azusa Pacific #9 Jessup (Calif.) #1 CUI #2 Azusa Pacific	{2}42.65m 41.91m 40.18m {3}40.12m	139-11 137-6 131-10 131-8	3/29 3/29 3/29 3/29
2 3 4 5 6	24 27 39 41 42 49	Luisa FISCHER Esther CONDE- TURPIN Julia PISENTI Whitney GRIFFITH Emma HEIN Molly OLSON	SR JR SO FR FR SR	#2 Azusa Pacific #2 Azusa Pacific #9 Jessup (Calif.) #1 CUI #2 Azusa Pacific #2 Azusa Pacific	{2}42.65m 41.91m 40.18m {3}40.12m {4}40.07m	139-11 137-6 131-10 131-8 131-6	3/29 3/29 3/29 3/29 3/8
2 3 4 5 6 7	24 27 39 41 42 49 63	Luisa FISCHER Esther CONDE- TURPIN Julia PISENTI Whitney GRIFFITH Emma HEIN Molly OLSON G'nea PITT	SR JR SO FR FR FR	#2 Azusa Pacific #2 Azusa Pacific #9 Jessup (Calif.) #1 CUI #2 Azusa Pacific #2 Azusa Pacific #7 Academy of Art	{2}42.65m 41.91m 40.18m {3}40.12m {4}40.07m 39.60m	139-11 137-6 131-10 131-8 131-6 129-11	3/29 3/29 3/29 3/29 3/8 2/22
3 4 5 6 7 8	24 27 39 41 42 49 63 77	Luisa FISCHER Esther CONDE- TURPIN Julia PISENTI Whitney GRIFFITH Emma HEIN Molly OLSON G'nea PITT Hope WILLIS	SR JR SO FR FR FR FR	#2 Azusa Pacific  #2 Azusa Pacific  #9 Jessup (Calif.)  #1 CUI  #2 Azusa Pacific  #2 Azusa Pacific  #7 Academy of Art  #4 Biola (Calif.)	{2}42.65m 41.91m 40.18m {3}40.12m {4}40.07m 39.60m 38.52m	139-11 137-6 131-10 131-8 131-6 129-11 126-5	3/29 3/29 3/29 3/8 2/22 2/22
3 4 5 6 7 8 9	24 27 39 41 42 49 63 77	Luisa FISCHER Esther CONDE- TURPIN Julia PISENTI Whitney GRIFFITH Emma HEIN Molly OLSON G'nea PITT Hope WILLIS Harper FORSHEE Alexis SUMNER	SR JR SO FR FR FR FR FR FR SO	#2 Azusa Pacific  #2 Azusa Pacific  #9 Jessup (Calif.)  #1 CUI  #2 Azusa Pacific  #2 Azusa Pacific  #7 Academy of Art  #8 Biola (Calif.)  #1 CUI	{2}42.65m 41.91m 40.18m {3}40.12m {4}40.07m 39.60m 38.52m {2}37.69m {3}36.63m	139-11 137-6 131-10 131-8 131-6 129-11 126-5 123-8	3/29 3/29 3/29 3/8 2/22 2/22 3/8
3 4 5 6 7 8 9	24 27 39 41 42 49 63 77 92	Luisa FISCHER Esther CONDE- TURPIN Julia PISENTI Whitney GRIFFITH Emma HEIN Molly OLSON G'nea PITT Hope WILLIS Harper FORSHEE Alexis SUMNER	SR JR SO FR FR FR FR FR FR SO	#2 Azusa Pacific #2 Azusa Pacific #9 Jessup (Calif.) #1 CUI #2 Azusa Pacific #2 Azusa Pacific #7 Academy of Art #4 Biola (Calif.) #1 CUI	{2}42.65m 41.91m 40.18m {3}40.12m {4}40.07m 39.60m 38.52m {2}37.69m {3}36.63m	139-11 137-6 131-10 131-8 131-6 129-11 126-5 123-8	3/29 3/29 3/29 3/8 2/22 2/22 3/8
3 4 5 6 7 8 9	24 27 39 41 42 49 63 77 92	Luisa FISCHER Esther CONDE- TURPIN Julia PISENTI Whitney GRIFFITH Emma HEIN Molly OLSON G'nea PITT Hope WILLIS Harper FORSHEE Alexis SUMNER	SR JR SO FR FR FR FR SO DM	#2 Azusa Pacific  #2 Azusa Pacific  #9 Jessup (Calif.)  #1 CUI  #2 Azusa Pacific  #2 Azusa Pacific  #7 Academy of Art  #4 Biola (Calif.)  #1 CUI  #1 CUI  #1 CUI  #1 CUI  #1 CUI	41.91m 40.18m {3}40.12m {4}40.07m 39.60m 38.52m {2}37.69m {3}36.63m	139-11 137-6 131-10 131-8 131-6 129-11 126-5 123-8	3/29 3/29 3/29 3/29 3/8 2/22 2/22 3/8 3/29
3 4 5 6 7 8 9 10	24 27 39 41 42 49 63 77 92	Luisa FISCHER Esther CONDE- TURPIN Julia PISENTI Whitney GRIFFITH Emma HEIN Molly OLSON G'nea PITT Hope WILLIS Harper FORSHEE Alexis SUMNER Water Riley NORRIS	SR JR SO FR FR SR FR FR JR	#2 Azusa Pacific  #2 Azusa Pacific  #9 Jessup (Calif.)  #1 CUI  #2 Azusa Pacific  #2 Azusa Pacific  #7 Academy of Art  #4 Biola (Calif.)  #1 CUI  #1 CUI  #1 CUI  #1 CUI  #1 CUI	41.91m 40.18m 43]40.12m 4]40.07m 39.60m 38.52m {2}37.69m {3}36.63m	139-11 137-6 131-10 131-8 131-6 129-11 126-5 123-8	3/29 3/29 3/29 3/8 2/22 2/22 3/8 3/29
3 4 5 6 7 8 9 10	24 27 39 41 42 49 63 77 92	Luisa FISCHER Esther CONDE- TURPIN Julia PISENTI Whitney GRIFFITH Emma HEIN Molly OLSON G'nea PITT Hope WILLIS Harper FORSHEE Alexis SUMNER  Riley NORRIS Giovana PELASCINI	SR JR SO FR FR FR FR SO M JR SO	#2 Azusa Pacific  #2 Azusa Pacific  #9 Jessup (Calif.)  #1 CUI  #2 Azusa Pacific  #2 Azusa Pacific  #7 Academy of Art  #4 Biola (Calif.)  #1 CUI  #1 CUI  #1 CUI  #1 CUI  #1 CUI  #1 CUI	41.91m 40.18m {3}40.12m {4}40.07m 39.60m 38.52m {2}37.69m {3}36.63m 01 4,625 {2}4,574 4,572	139-11 137-6 131-10 131-8 131-6 129-11 126-5 123-8	3/29 3/29 3/29 3/8 2/22 2/22 3/8 3/29 2/21 3/14
3 4 5 6 7 8 9 10	24 27 39 41 42 49 63 77 92 10 13 14	Luisa FISCHER Esther CONDE- TURPIN Julia PISENTI Whitney GRIFFITH Emma HEIN Molly OLSON G'nea PITT Hope WILLIS Harper FORSHEE Alexis SUMNER  WC Riley NORRIS Giovana PELASCINI Maika CUENCA	SR JR SO FR FR SR FR FR SO JR SO JR	#2 Azusa Pacific  #3 Azusa Pacific  #9 Jessup (Calif.)  #1 CUI  #2 Azusa Pacific  #2 Azusa Pacific  #7 Academy of Art  #4 Biola (Calif.)  #1 CUI	41.91m 40.18m 43,40.12m {4},40.07m 39.60m 38.52m {2},37.69m {3},36.63m 71 4,625 {2},4,574 4,572 a 4,512	139-11 137-6 131-10 131-8 131-6 129-11 126-5 123-8	3/29 3/29 3/29 3/8 2/22 2/22 3/8 3/29 2/21 3/14 3/29
2 3 4 5 6 7 8 9 10 1 1 2 3 4	24 27 39 41 42 49 63 77 92 10 13 14 15 23	Luisa FISCHER Esther CONDE- TURPIN Julia PISENTI Whitney GRIFFITH Emma HEIN Molly OLSON G'nea PITT Hope WILLIS Harper FORSHEE Alexis SUMNER  We Riley NORRIS Giovana PELASCINI Maika CUENCA Rowan CEBULSKI	SR JR SO FR FR SR FR FR SO JR SO JR SO	#2 Azusa Pacific  #2 Azusa Pacific  #9 Jessup (Calif.)  #1 CUI  #2 Azusa Pacific  #2 Azusa Pacific  #7 Academy of Art  #1 CUI  #1 CUI	41.91m 40.18m 43,40.12m {4},40.07m 39.60m 38.52m {2},37.69m {3},36.63m 71 4,625 {2},4,574 4,572 a 4,512	139-11 137-6 131-10 131-8 131-6 129-11 126-5 123-8	3/29 3/29 3/29 3/8 2/22 2/22 3/8 3/29 2/21 3/14 3/29 3/29
2 3 4 5 6 7 8 9 10 1 2 3 4 5	24 27 39 41 42 49 63 77 92 10 13 14 15 23 25	Luisa FISCHER Esther CONDE- TURPIN Julia PISENTI Whitney GRIFFITH Emma HEIN Molly OLSON G'nea PITT Hope WILLIS Harper FORSHEE Alexis SUMNER WC Riley NORRIS Giovana PELASCINI Maika CUENCA Rowan CEBULSKI Reagan COLE	SR JR SO FR FR FR SO JR SO JR SO JR SO JR	#2 Azusa Pacific  #2 Azusa Pacific  #9 Jessup (Calif.)  #1 CUI  #2 Azusa Pacific  #7 Academy of Art  #8 Biola (Calif.)  #1 CUI  #1 CUI  #1 CUI  #1 CUI  #1 CUI  #7 Academy of Art  #8 Point Loma Naz  #5 Point Loma Naz	41.91m 40.18m {3}40.12m {4}40.07m 39.60m 38.52m {2}37.69m {3}36.63m 01 4,625 {2}4,574 4,572 2 4,512 2{2}4,275 4,265	139-11 137-6 131-10 131-8 131-6 129-11 126-5 123-8	3/29 3/29 3/29 3/8 2/22 2/22 3/8 3/29 2/21 3/14 3/29 3/29
3 4 5 6 7 8 9 10 1 2 3 4 5 6	24 27 39 41 42 49 63 77 92 10 13 14 15 23 25 35	Luisa FISCHER Esther CONDE- TURPIN Julia PISENTI Whitney GRIFFITH Emma HEIN Molly OLSON G'nea PITT Hope WILLIS Harper FORSHEE Alexis SUMNER  Riley NORRIS Giovana PELASCINI Maika CUENCA Rowan CEBULSKI Reagan COLE Jocelyn PEDRETTI	SR JR SO FR FR FR FR SO JR SO JR SO JR SO JR SO JR SO	#2 Azusa Pacific  #3 Azusa Pacific  #9 Jessup (Calif.)  #1 CUI  #2 Azusa Pacific  #7 Academy of Art  #4 Biola (Calif.)  #1 CUI  #1 CUI  #1 CUI  #1 CUI  #7 Academy of Art  #5 Point Loma Naz  #9 Jessup (Calif.)	41.91m 40.18m 43.40.12m {4}.40.07m 39.60m 38.52m {2}.37.69m {3}.36.63m 01 4,625 {2}.4,574 4,572 2 4,512 2 4,275 4,265	139-11 137-6 131-10 131-8 131-6 129-11 126-5 123-8	3/29 3/29 3/29 3/8 2/22 2/22 3/8 3/29 2/21 3/14 3/29 3/29 2/21
3 4 5 6 7 8 9 10 1 2 3 4 5 6 7	24 27 39 41 42 49 63 77 92 10 13 14 15 23 25 35	Luisa FISCHER Esther CONDE- TURPIN Julia PISENTI Whitney GRIFFITH Emma HEIN Molly OLSON G'nea PITT Hope WILLIS Harper FORSHEE Alexis SUMNER  Riley NORRIS Giovana PELASCINI Maika CUENCA Rowan CEBULSKI Reagan COLE Jocelyn PEDRETTI Miranda IRWIN	SR JR SO FR FR SR FR FR SO JR SO JR SO JR SO SR	#2 Azusa Pacific  #3 Azusa Pacific  #9 Jessup (Calif.)  #1 CUI  #2 Azusa Pacific  #2 Azusa Pacific  #7 Academy of Art  #4 Biola (Calif.)  #1 CUI  #1 CUI  #1 CUI  #1 CUI  #5 Point Loma Naz  #9 Jessup (Calif.)  #8 Westmont (Calif.)	41.91m 40.18m 43,40.12m {4},40.07m 39.60m 38.52m {2},37.69m {3},36.63m 71 4,625 {2},4,574 4,572 2 4,512 2{2},4,275 4,265 5. 3,845 {3},3,812	139-11 137-6 131-10 131-8 131-6 129-11 126-5 123-8	3/29 3/29 3/29 3/8 2/22 2/22 3/8 3/29 2/21 3/14 3/29 3/29 2/21 3/21



Megan VREELAND

10

FR #1 Flagler

1:04.59

3/30

#### **USTFCCCA NCAA Division II Outdoor Track & Field**

### **Conference TFRI Event Summary**



**Athletic** 

	`					P	3C			as	of 4/1/2025 7:5	55:24 AM ET
	И	Vom	en's 100 Meter	S				Wom	en's	400 Meter Hu	rdles	
1 8	36 Josalyn BRANCH		#2Augusta	12.13w	(2.8)	3/22	1	Aaliyah JORDAN		#1 Flagler	1:07.58	3/30
2 9	Nakhia	JR	#4 Columbus State	12.14	(0.2)	3/15	2	Ivorie SMITH	JR	#3 Clayton State	1:07.92	3/28
	MONTGOMERY						3	Liza VARNUM	SO	#4 Columbus State	1:08.83	3/22
3	Cayla BROWN	SR	#3 Clayton State	12.36	(1.8)	3/22	4	Sophia ALEXANDER	SR	#7 North Georgia	1:09.11	3/22
4	Payton KNOWLES	FR	#3 Clayton State	{2} <b>12.45</b> w	(2.7)	3/22	5	Tessa THOMPSON	FR	#1 Flagler	{2} <b>1:10.41</b>	3/8
5	Madison MITCHELL	FR	#2 Augusta	{2} <b>12.77w</b>	(2.7)	3/22	6	Anna PLUM	FR	#1 Flagler	{3} <b>1:10.62</b>	3/30
6	Destiny HANNA	JR	#3 Clayton State	{3} <b>12.80</b>	(1.8)	3/22	7	Janiya ENGLAND	SO	#2 Augusta	1:11.59	3/8
6	LeeAisha FORD	JR	#6 USC Beaufort (S.	12.80	(0.7)	3/22	8	Madison MILLER	SO	#1 Flagler	{4} <b>1:12.95</b>	3/30
8	Caalyn HYMAN	FR	#5 Lander	12.85	(0.8)	3/22	9	Sara MILLER	FR	#1 Flagler	{5} <b>1:13.82</b>	3/8
9	Azorria HIGGINS	FR	#4 Columbus State	{2} <b>12.88</b>	(-0.4)	3/15	10	Kaitlyn ALSTON	FR	#4 Columbus State	<b>2</b> {2} <b>1:15.78</b>	3/22
10	Chassidy LOCK	FR	#4 Columbus State	{3} <b>12.90</b>	(-0.8)	3/15		И	/om	en's 800 Mete	rs	
	Wom	en's	s 100 Meter Hui	rdles			1	11 Taylor STONE	_	#1 Flagler	2:09.36	3/29
1	Zoe ZINNIE	SO	#1 Flagler	15.76	(0.5)	3/8	_	25 Abigail MISCH	JR	#1 Flagler	{2} <b>2:11.47</b>	3/8
2	Courtney MCGOUGH	FR	#1 Flagler	{2} <b>16.40</b>	(0.1)	3/30		35 Ella STOUDENMIRE	SR	#7 North Georgia	2:12.99	3/22
3	Liza VARNUM	SO	#4 Columbus State	16.53	(-0.1)	3/15	4	Ivorie SMITH	JR	#3 Clayton State	2:19.80	3/28
4	Kaitlyn ALSTON	FR	#4 Columbus State	{2} <b>16.63</b>	(-0.1)	3/15	5	Ahlana FAILEY	JR	#3 Clayton State	{2} <b>2:20.91</b>	3/28
5	Syni LACY	SO	#4 Columbus State	<b>{3}17.44</b>	(1.8)	3/22	6	JaBresha PALMER	JR	#3 Clayton State	{3} <b>2:21.01</b>	3/28
6	Destiny LOVE	FR	#3 Clayton State	17.45w	(2.2)	3/28	7	Franzi MARTENS	FR		{3} <b>2:22.24</b>	3/30
7	Sara MILLER	FR	#1 Flagler	<b>{3}17.88</b>	(0.1)	3/30	8	Brie ANDREWS	FR	#2 Augusta	2:22.64	3/22
8	Rebekah KLOSSNER	SO	#2 Augusta	18.55w	(2.7)	3/22	9	Aubrey DISHMAN	FR	#7 North Georgia	{2} <b>2:23.26</b>	3/22
9	Kiersten THATCHER	SO	#5 Lander	19.15	(1.0)	3/22	10	Clemence TREGUER	JR	#1Flagler	<b>{4}2:23.44</b>	3/8
	И	Vom	en's 200 Meter.	s				W	ome	en's 1500 Mete	rs	,
1	Cayla BROWN	SR	#3 Clayton State	24.95w	(2.2)	3/28	1	5 Taylor STONE	SR		4:21.45	3/29
2	Nakhia	JR	#4 Columbus State	25.36	(1.0)	3/22		81 Abigail MISCH	JR	#1 Flagler	{2} <b>4:41.49</b>	3/8
	MONTGOMERY						3	Zoie MARCHANT	JR	#1 Flagler	{3} <b>4:47.59</b>	3/22
3	Josalyn BRANCH	SO	#2 Augusta	25.68w	(2.1)	3/22	4	Clemence TREGUER	JR	#1 Flagler	{4} <b>4:48.67</b>	3/8
4	Ziona HARRIS	SO	#3 Clayton State	{2} <b>25.70w</b>	(2.1)	3/22	5	Marissa KEMPF	SR	#1 Flagler	{5} <b>4:50.82</b>	3/8
5	Payton KNOWLES	FR	-	{3} <b>25.71</b>	(-1.2)	3/28	6	Iris THEUNIS	FR		{6} <b>4:51.27</b>	3/22
6	Rebecca OJI	FR	#3 Clayton State	{4} <b>26.16</b>	(1.7)	3/22	7	Eden GODDARD	JR	#1 Flagler	{7} <b>4:53.62</b>	3/8
7	LeeAisha FORD	JR	#6 USC Beaufort (S.	26.28w	(3.1)	3/22	8	Hope SINER	JR		{8} <b>4:54.40</b>	3/8
8	Madison MITCHELL	FR		{2} <b>26.34</b>	(1.4)	3/22	9	Grace GYETKO	JR	#2 Augusta	4:55.54	3/22
9	Caalyn HYMAN	FR		26.41	(-2.5)	3/22	10	Adi MYERS		#7 North Georgia	4:57.77	3/22
10	Ashanti LASTRAPES	SO	#3 Clayton State	{5} <b>26.68</b>	(0.8)	3/28				n's Steeplecho		
	И	Vom	en's 400 Meter	s			1	4 Emily MCBRIDE	_	#2 Augusta	10:45.74	3/29
1	Tymia WILLIS	FR	#5 Lander	58.20		3/22	2	Danielle THAYER	SO		{2} <b>12:20.17</b>	3/8
2	Ziona HARRIS	SO	#3 Clayton State	58.55		3/22	3	Maggie WELP	FR		12:26.06	3/22
3	Marley TATE	SO	#3 Clayton State	{2} <b>58.74</b>		3/28	4	Story ALEXANDER	SR		12:31.87	3/22
4	Rebecca OJI	FR	#3 Clayton State	{3}		3/22	5	Teagan LAMP	FR		{2} <b>12:43.56</b>	3/22
5	Maggie OLSEN	FR	#6 USC Beaufort (S.	1:00.46		3/8	6	Zoe ORDWAY	SR	#7 North Georgia	{3} <b>12:56.59</b>	3/22
6	Alesia JOHNSON	SR	#4 Columbus State	1:00.62		3/15	7	Swaye MOHLER	JR	#2 Augusta	{3} <b>13:13.78</b>	3/8
7	Kasey THOMPSON	FR	#6 USC Beaufort (S.	.{2} <b>1:02.58</b>		3/8			SO		{3}13:13.78 {4}13:38.92	
8	Brie ANDREWS	FR	#2 Augusta	1:02.77		3/8	8	Reese VANDEGRIFF	30	" North Georgia	[4] <b>13:36.92</b>	3/22
9	Akasia MILORD	so	#3 Clayton State	{4} <b>1:03.82</b>		3/22						



# **Conference TFRI Event Summary**



**Athletic** 

					PE	3C			as c	of 4/1/2025	7:55:24 AN	1 ET
	W	ome	en's 5000 Meter	rs			W	om	en's High Jum	p		
1 60	Emily MCBRIDE	SR		17:35.00	3/8	1	Tamiya MOBLEY	_	#5 Lander	1.46m	4-91/2	3/22
2 <b>67</b>	' Monique WHITEMAN	SR	#1 Flagler	17:38.25	3/29	2	Paige JUSTICE	FR	#2 Augusta	1.45m	4-9	3/22
3 <b>79</b>	Abigail MISCH	JR	#1 Flagler	{2} <b>17:43.70</b>	3/22	3	Riley WOLTERS	JR	#5 Lander	{2} <b>1.41m</b>	4-71/2	3/22
4	Chloe SMITH	JR	#1 Flagler	{3} <b>17:56.35</b>	3/22	3	McCayla WILLINGHAM	SR	#5 Lander	{2} <b>1.41m</b>	4-71/2	3/22
5	Madison KENNEDY	JR	#2 Augusta	{2} <b>17:56.69</b>	3/8	5	De'Andra BROWN	JR	#6 USC Beaufort (S	. 1.40m	4-7	3/22
6	Clemence TREGUER	JR	#1 Flagler	{ <b>4</b> } <b>18:15.15</b>	3/22	5	Zoe ZINNIE	SO	#1 Flagler	1.40m	4-7	3/8
7	Hope SINER	JR	#1 Flagler	{5} <b>18:27.17</b>	3/22	5	Sarah ARNOLD	SO	#4 Columbus State	1.40m	4-7	3/15
8	Carly FUEL	SO	#5 Lander	18:33.83	3/22	8	Liza VARNUM	SO	#4 Columbus State	{2} <b>1.35m</b>	4-5	3/15
9	Eden GODDARD	JR	#1 Flagler	{6} <b>18:35.57</b>	3/22	9	Kiersten THATCHER	SO	#5 Lander	{4} <b>1.16m</b>	3-91/2	3/22
10	Maria BIONDOLLILO	SO	#2 Augusta	{3} <b>18:43.46</b>	3/8		И	om/	en's Pole Vaul	t		
	Wo	mei	n's 10,000 Mete	rs		1	Sarah ARNOLD		#4 Columbus State		8-101/4	3/22
1 <b>41</b>	Enola SAVEL	SR	#1 Flagler	37:31.46	3/22	2	Allyson WOOLEVER	FR	#5 Lander	2.45m	8-1/2	3/22
	W	ome	en's 4x100 Rela	V		3	Kate CURRY	FR	#6 USC Beaufort (S	. 2.00m	6-63/4	3/8
1 55	Destiny Hanna,	<u> </u>	#3 Clayton State	48.00	3/22		W	ome	en's Long Jum	מ		
	Payton Knowles,				,	1 6	64 Nene AKAOSE		#2 Augusta	5.56m	18-3 (1.2)	3/22
	Jada Jenkins, Cayla					2	Maya JACKSON		#3 Clayton State	4.60m	15-11/4 (-0.7	3/28
2 22	Brown		#2 0ts	40.01	2/22	3	Kaitlyn ALSTON	FR		4.58m	15-1/2 (1.2)	3/22
2 <b>83</b>	Nene Akaose, Madison Mitchell,		#2 Augusta	48.81	3/22	4	De'Andra BROWN	JR	#6 USC Beaufort (S	. 4.44m	14-6¾ (1.7)	3/22
	Janiya England,					5	Jamelaah MOSLEY	FR	#4 Columbus State	{2} <b>4.34m</b>	14-3 (0.5)	3/22
	Josalyn Branch					6	Shania PINNOCK	SO	#4 Columbus State	{3} <b>4.21m</b>	13-9¾ (1.1)	3/22
3	De'Andra Brown,		#6 USC Beaufort (S.	52.63	3/8	7	Rebekah KLOSSNER	SO	#2Augusta	{2} <b>3.74m</b>	12-31/4 (0.2)	3/22
	Maggie Olsen, Selena Cobbs, Dionna Rivers						Wa	ome	en's Triple Jun	מו		
	•		onle Av400 Bole	1.		1 7	6 Deandra DOWNER	JR		•	36-3 (0.0)	3/22
1 63	Rebecca Oji, Ziona	OIIIE	en's 4x400 Rela #3 Clayton State	<u>y</u> 4:01.72	2/20	2	Kaitlyn ALSTON	FR	#4 Columbus State	{2} <b>10.17m</b>	33-4½ (1.6)	3/15
1 62	Harris, Ivorie Smith,		Clayton State	4:01.72	3/28	3	Maya JACKSON	SO	#3 Clayton State	9.96m	32-81/4 (-0.8	3/28
	Marley Tate					4	Jamelaah MOSLEY		#4 Columbus State	{3} <b>9.48m</b>	31-11/4 (-0.5	
2 <b>82</b>	Sophia Alexander,		#7 North Georgia	4:07.32	3/22			Von	nen's Shot Put			
	Aubrey Dishman, Adi					1	Jamia CLARK		#5 Lander	10.82m	35-6	3/22
	Myers, Ella Stoudenmire					2	Kayli MILLER		#4 Columbus State			3/22
3	Madison Mitchell,		#2 Augusta	4:15.46	3/8	3	Keeva TRACEY	FR	#2Augusta	10.29m	33-91/4	3/8
	Josalyn Branch,				•	4	Jakeira ANDERSON		#5 Lander	{2} <b>10.23m</b>	33-63/4	3/22
	Janiya England, Brie					5	Jala WILLIAMS	SO	#2 Augusta	{2} <b>10.17m</b>	33-41/2	3/22
4	Andrews		#5 Laurdan	4:10.10	2/22	6	Dana MCDANIEL	SO	#4 Columbus State			3/22
4	Tymia Willis, Tamiya Mobley, Keyonna		#5 Lander	4:18.12	3/22	7	Yiddisha LYLES	FR	#5 Lander	{3} <b>9.93m</b>	32-7	3/22
	Morgan, Kiersten					8	Carmen SPEARS	so	#5 Lander	{4} <b>8.87m</b>	29-11/4	3/22
	Thatcher					9	De'Andra BROWN	JR	#6 USC Beaufort (S	. 8.81m	28-11	3/8
5	Nakhia Montgomery,		#4 Columbus State	4:18.52	3/22	10	Kiersten THATCHER	SO	#5 Lander	{5} <b>8.16m</b>	26-91/4	3/22
	Liza Varnum, Amber Elder, Chassidy Lock							Wo	men's Discus			
6	Anna Plum, Sara		#1 Flagler	4:19.32	3/8	1	Jala WILLIAMS	SO	#2 Augusta	35.58m	116-9	3/8
	Miller, Tessa				,	2	Jakeira ANDERSON	FR	#5 Lander	35.30m	115-10	3/22
	Thompson, Megan					3	Kayli MILLER	SO	#4 Columbus State	35.14m	115-4	3/15
	Vreeland					4	Dana MCDANIEL	SO	#4 Columbus State	{2} <b>32.65m</b>	107-2	3/22
						5	Yiddisha LYLES	FR	#5 Lander	{2} <b>32.41m</b>	106-4	3/22
						6	Sophia STALFORD	JR	#6 USC Beaufort (S	. 32.00m	105-0	3/22
						7	Mya PETERSON	FR	#1 Flagler	25.64m	84-11/2	3/8
						8	Emma AVANT	JR	#5 Lander	{3} <b>25.61m</b>	84-1/4	3/22
						9	Carmen SPEARS	so	#5 Lander	{4} <b>24.10m</b>	79-1	3/22
						10	Elizabeth COVINGTON	FR	#5 Lander	{5} <b>23.77m</b>	78-0	3/22



# Conference TFRI Event Summary




**/**thletic

PBC

	V	Vor	nen's Hammer	•		
1	Dana MCDANIEL	SO	#4 Columbus State	35.83m	117-7	3/22
2	Kayli MILLER	SO	#4 Columbus State	{2} <b>35.78m</b>	117-5	3/15
3	Emma AVANT	JR	#5 Lander	34.98m	114-9	3/22
4	Sophia STALFORD	JR	#6 USC Beaufort (S	. 33.13m	108-9	3/22
5	Yiddisha LYLES	FR	#5 Lander	{2} <b>30.18m</b>	99-1/4	3/22
6	Jakeira ANDERSON	FR	#5 Lander	{3} <b>27.89m</b>	91-6	3/22
7	Carmen SPEARS	SO	#5 Lander	{4} <b>25.93m</b>	85-1	3/22
8	Elizabeth COVINGTON	FR	#5 Lander	{5} <b>23.10m</b>	75-91/2	3/22
		Wo	men's Javelin			
1	Mya PETERSON	FR	#1 Flagler	30.29m	99-41/2	3/8
2	Sara MILLER	FR	#1 Flagler	{2} <b>26.62m</b>	87-4	3/8
3	Keeva TRACEY	FR	#2 Augusta	25.77m	84-63/4	3/8
4	Yiddisha LYLES	FR	#5 Lander	23.67m	77-8	3/22
5	Brianna EGGLESTON	SO	#3 Clayton State	22.72m	74-6½	3/28
6	Katie LEA	SO	#5 Lander	{2} <b>19.91m</b>	65-4	3/22
7	Carmen SPEARS	so	#5 Lander	{3} <b>15.47m</b>	50-91/4	3/22
8	Elizabeth COVINGTON	FR	#5 Lander	{4} <b>12.14m</b>	39-10	3/22







	`					PS	AC	2			as c	of 4/1/2025 7:55:2	24 AM ET
	И	/on	en's 100 Meter	s					Wom	en':	s 400 Meter Hu	rdles	
1 84	Kiana YOUNG	JR		12.12w	(2.2)	3/29	1	2	29 Haley BRENNY		#10 Seton Hill	1:02.87	3/29
2	Aasly DE LEON	FR	#3 Millersville	12.21w	(2.7)	3/29	2	3	88 Madison MALCOLM	SO	#2 Shippensburg	1:03.40	3/29
3	Brook SMITH	SO	#6 Kutztown	{2} <b>12.24</b> w	(2.2)	3/29	3	5	Melanie BARGER	JR	#2 Shippensburg	{2} <b>1:04.43</b>	3/29
4	Mayah CHARITY	SR	#13 Pitt Johnstown	12.36	(-2.0)	3/29	4	8	2 Layla ROBERTSON	JR	#10 Seton Hill	{2} <b>1:05.56</b>	3/29
5	Regan JOHNSON	SR	#1 Slippery Rock	12.40w	(2.1)	3/22	5		Bella BROZESKI	so	#11 Indiana (Pa.)	1:06.77	3/29
6	Loreena MANSER	FR	#7 California (Pa.)	12.44	(-2.8)	3/29	6		Camryn PYLE	FR	#2 Shippensburg	{3} <b>1:06.89</b>	3/29
7	Jillian SYDNOR	FR	#3 Millersville	{2} <b>12.47</b>	(0.7)	3/29	7		Mackenzie HUSTON	JR	#9 Edinboro	1:06.90	3/29
8	Lily PALACIO-LEWIS	SR	#8 West Chester	12.48	(-1.2)	3/29	8		Cora HEILMAN	JR	#3 Millersville	1:07.56	3/29
9	Riley TIGHE	FR	#7 California (Pa.)	{2} <b>12.53</b> w	(2.1)	3/22	9		Natalie GENTZEL	JR	#5 Lock Haven	1:07.68	3/29
10	Emma LAUGHLIN	JR	#11 Indiana (Pa.)	12.61w	(2.1)	3/22	10		Makayla WEBER	JR	#5 Lock Haven	{2} <b>1:08.61</b>	3/22
	Wom	en'	s 100 Meter Hui	rdles					И	om/	en's 800 Meter	'S	
1 13	Sasha LEE	SR	#2 Shippensburg	14.09w	(2.6)	3/29	1	7	78 Riley TRENTOWSKI	FR	#4 East Stroudsbu	2:16.46	3/29
	Abby PARISE	FR	#12 Bloomsburg	14.65w	(2.7)	3/29	2	8	34 Nicole CARROLL	so	_	2:16.74	3/22
	Katelyn MURPHY	so	#3 Millersville	14.66	(1.1)	3/29	3	8	88 Aubrey SECHRIST	SR	#5 Lock Haven	{2} <b>2:17.09</b>	3/22
4 81	. Madeline NEWARK	JR	#9 Edinboro	14.94w	(3.5)	3/22	4		Gabriella FRALIN	SO	#7 California (Pa.)	2:18.58	3/29
5 84	Madison MALCOLM	SO	#2 Shippensburg	{2} <b>14.96</b> w	(2.6)	3/29	5		Nemani MOON	FR	#10 Seton Hill	2:19.24	3/29
6 <b>87</b>	Madeline IKELER	SO	#12 Bloomsburg	{2} <b>14.98</b> w	(2.7)	3/29	6		Deandra YOUNG	JR	#6 Kutztown	2:19.71	3/29
7 88	Chaley YOUNKIN	SR	#1 Slippery Rock	14.99w	(2.8)	3/22	7		Mackey DONOVAN	JR	#6 Kutztown	{2} <b>2:20.28</b>	3/29
8	Makayla SMITH	SO		15.16w	(3.1)	3/29	8		Jennifer CICHRA	JR	#1 Slippery Rock	2:20.75	3/29
9	Bryna KELLY		#11 Indiana (Pa.)	15.26	(-3.5)	3/29	9		Cora HEILMAN		#3 Millersville	2:21.05	3/29
10	Sabela ZABLACKIS	SR		{2} <b>15.38</b>	(0.3)	3/29	10		Abby STITZER		#14 Clarion	2:21.63	3/29
			en's 200 Meter							ome	en's 1500 Mete		
1 84	Loreena MANSER	FR		24.78	(0.0)	3/29	1		Kate PIPILO	_	#10 Seton Hill	4:44.49	3/29
2	Beth SCHEARER	so	#6 Kutztown	24.93	(2.0)	3/29	2		Kadi BAUER	SO	#9 Edinboro	4:44.91	3/29
3	Berna ZUKINA	JR	#9 Edinboro	25.05	(0.0)	3/29	3		Nicole CARROLL	so	#5 Lock Haven	4:46.57	3/22
4	Haley BRENNY	SR	#10 Seton Hill	25.34w	(2.2)	3/22	4		Payton FALKENSTEIN	SO	#4 East Stroudsbu	4:47.34	3/22
5	Jianna LONG	FR	#1 Slippery Rock	25.45	(-0.8)	3/29	5		Aubrey SECHRIST	SR	#5 Lock Haven	{2} <b>4:47.37</b>	3/22
6	Nemani MOON		#10 Seton Hill	{2} <b>25.56w</b>	(2.2)	3/22	6		Deandra YOUNG	JR	#6 Kutztown	4:48.72	3/29
6	Regan JOHNSON	SR	#1 Slippery Rock	{2} <b>25.56</b>	(0.5)	3/29	7		Jennifer CICHRA	JR	#1 Slippery Rock	4:52.01	3/22
8	Mayah CHARITY		#13 Pitt Johnstown	25.76	(0.0)	3/29	8		Rosalyn PEROZZI	so	#7 California (Pa.)	4:52.28	3/29
9	Raechel BONNER	SR		{2} <b>25.77</b>	(2.0)	3/29	9		Mackey DONOVAN	JR	#6 Kutztown	{2} <b>4:52.98</b>	3/29
10	Lily PALACIO-LEWIS		#8 West Chester	25.78	(-0.2)	3/23	10		Faith WILSON		#2 Shippensburg	4:53.68	3/29
	V		ien's 400 Meter						Wo		n's Steeplecha	ise	
1 19	Berna ZUKINA		#9 Edinboro	55.48		3/29	1		2 Anna IGIMS	_	#1 Slippery Rock	10:19.02	3/29
2 74	Alyssa WERT	JR	#2 Shippensburg	57.17		3/29	2	3	31 Sophia KNERR	SR	#6 Kutztown	11:22.61	3/29
	. Jianna LONG		#1 Slippery Rock	57.53		3/29			Morgan DENNISON	SR	#1 Slippery Rock	{2} <b>11:50.95</b>	3/29
4	Emily CALAMIA	JR		{2} <b>58.12</b>		3/29			3 Gwyn KEITH	SR	#11 Indiana (Pa.)	12:07.28	3/29
5	Loreena MANSER	FR		58.23		3/22	5		OS Claire HAUSER		#5 Lock Haven	12:09.06	3/22
6	Nemani MOON		#10 Seton Hill	58.26		3/22	6		99 Anessa PIGULA		#10 Seton Hill	12:14.68	3/29
7	Haley BRENNY			<b>{2}58.53</b>		3/22	7		Megan ELGRIM	JR	#4 East Stroudsbu		3/29
8	Cahsia PAGE		#11 Indiana (Pa.)	59.22		3/22	8		Breia MAYES	JR	#3 Millersville	12:16.11	3/29
9	Elizabeth SHULTZ		#5 Lock Haven	59.23		3/22	9		Ava BARKER		#13 Pitt Johnstown	12:21.48	3/29
10	Aaliyah CANCEL		#4 East Stroudsbur			3/29	10		Marissa MCDOUGALL		#4 East Stroudsbu		3/29
-	,	- 33		,			_3					(C ) =====	



### **Conference TFRI Event Summary**



PSAC

		Wo	ome	en's 5000 Mete	rs	
1	69	Kate SZEP	SR	#9 Edinboro	17:39.57	3/22
2		Madeline CURTIS	SR	#7 California (Pa.)	18:09.70	3/29
3		Amanda KELLY	JR	#12 Bloomsburg	18:19.42	3/29
4		Ellie GOLDBERG	JR	#8 West Chester	18:25.23	3/29
5		Katie SLIMON	SO	#9 Edinboro	{2} <b>18:32.54</b>	3/22
6		Hannah WEAVER	SR	#11 Indiana (Pa.)	18:35.96	3/29
7		Jocelyn WILSON	SO	#9 Edinboro	{3} <b>18:37.19</b>	3/22
8		Gwen LLOYD	SR	#5 Lock Haven	18:45.08	3/22
9		Lydia VALERIANO	JR	#1 Slippery Rock	18:52.31	3/22
10		Maddie GRILLO	SR	#1 Slippery Rock	{2} <b>18:52.56</b>	3/22
		Wor	ne	n's 10,000 Met	ers	
1	74	Victoria MATTIOLI	JR	#2 Shippensburg	39:25.63	3/29
2	75	Payton FALKENSTEIN	so	#4 East Stroudsbu	rı 39:29.18	3/29
3	76	Kiera WIMBUSH	SO	#4 East Stroudsbu	r <sub>!</sub> {2} <b>39:29.21</b>	3/29
4	79	Morgan HESS	JR	#2 Shippensburg	{2} <b>39:36.21</b>	3/29
5	80	Maura LENHART	SO	#6 Kutztown	39:40.58	3/29
6	95	Kaydence STRANGE	FR	#5 Lock Haven	40:16.58	3/22
7	100	Jaelyn D'AMELIO	SR	#6 Kutztown	{2} <b>40:33.21</b>	3/29
8		Krista JONES	SO	#5 Lock Haven	{2} <b>41:36.06</b>	3/22
9		Addison FARRER	FR	#5 Lock Haven	{3} <b>43:07.42</b>	3/22
10		Adra SCHELL	JR	#5 Lock Haven	<b>{4}45:04.97</b>	3/29

		Wom	ien's 4x100 Relay	,	
1	41	Kiana Young, Beth Schearer, Raechel Bonner, Brook Smith	#6 Kutztown	47.37	3/29
2	52	#Type!	#8 West Chester	47.92	3/29
3	63	Samantha Gilbert, Regan Johnson, Layne Miller, Jianna Long	#1 Slippery Rock	48.17	3/22
4	74	Mackenzie Huston, Madeline Newark, Maddison Doren, Berna Zukina	#9 Edinboro	48.53	3/29
4	74	Loreena Manser, Alessandra Peccon, Alice Etienne, Riley Tighe	#7 California (Pa.)	48.53	3/29
6	89	Aasly De Leon, Heather Lesinski, Chanel Hercules, Arianna Kouakou	#3 Millersville	49.08	3/29
7	94	Makayla Smith, Kristian Dorsett, Alyssa Vogt, Aaliyah Cancel	#4 East Stroudsbur	49.33	3/29
8	96	Sterlene Scott, Bryna Kelly, Emma Laughlin, Cahsia Page	#11 Indiana (Pa.)	49.54	3/22
9		Lillian Bradley, Elizabeth Shultz, Sydney Stahl, Samantha Trench	#5 Lock Haven	50.80	3/29
10		Mayah Charity, Ava Menzies, Carley Weimer, Rihanna Hillegas	#13 Pitt Johnstown	52.69	3/22



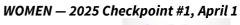




							PS	SAC				as	of 4/1/2025	7:55:24 <i>F</i>	AM ET
		We	ome	en's 4x400 Rel	ay					И	om/	en's Pole Vau	lt		
1	26	Haley Brenny,		#10 Seton Hill	3:51.88		3/29	1	30	Anna SCHUESSLER	FR	#7 California (Pa.)	3.66m	12-0	3/29
		Nemani Moon,						2	32	Annika HUMMEL	JR	#8 West Chester	3.65m	11-11¾	3/29
		Artemis Conaboy, Layla Robertson						2	32	Natalie HOLLAND	FR	#6 Kutztown	3.65m	11-11¾	3/29
2	40	Emily Calamia,		#2 Shippensburg	3:55.96		3/29	4	54	Kaylie GROFF	SO	#8 West Chester	{2} <b>3.50m</b>	11-5¾	3/29
		Melanie Barger,						4		Allison TAYLOR	JR	#1 Slippery Rock	3.50m	11-5¾	3/29
		Madison Malcolm, Alyssa Wert						4		Taylor FUNK	SO	#6 Kutztown	{2} <b>3.50m</b>	11-5¾	3/29
3	49	Aubrey Sydnor,		#3 Millersville	3:58.07		3/29	4		Carissa BENDER	SO	11 0	3.50m	11-5¾	3/29
3		Jillian Sydnor,		······································	3.30.01		3/23	8		Megan MALECKI	SR	#3 Millersville	3.40m	11-13/4	3/29
		Miranda Jimenez,						9		Reese RUGGIERO	SO SD	#4 East Stroudsbu	•	11-¼ 10-11¾	3/29
4	<b>F</b> 7	Brye Wojcik		#Elleskilleren	4:00.12		2/20			Grace PARRETT Hanna ZEILER	SR SR	#1 Slippery Rock #1 Slippery Rock	{2} <b>3.35m</b> {2} <b>3.35m</b>	10-1134	3/29 3/29
4	51	Natalie Gentzel, Nicole Carroll, Lillian		#5 Lock Haven	4:00.13		3/29	10	91					10-11/4	3/29
		Bradley, Elizabeth						1	22	Sasha LEE	SR	en's Long Jum #2Shippensburg	5.76m	18-10¾ (0	0 2/20
		Shultz								Baylee BLAUSER	JR		5.71m	18-83/4 (-2	
5	66	Kirsten Gross, Loreena Manser,		#7 California (Pa.)	4:02.59		3/29			Zariyah WHIGHAM		#2 Shippensburg		18-4½ (0.	
		Bekah Priano,						4		Devin HUBLER		#12 Bloomsburg	5.59m	18-41/4 (0.	-
		Alessandra Peccon						5		Shannon HARNETT		#4 East Stroudsbu		18-1 (1.2)	_
6	95	Jianna Long, Lydia		#1 Slippery Rock	4:10.39		3/29			Aleksandra BROZESKI			{2} <b>5.46m</b>	17-11 (-2.	
		Reed, Annasophia Stauffer, Shannon						7		Abby PARISE		#12 Bloomsburg	{2} <b>5.44m</b>	17-101/4 (0	
		McCullough						8	96	Nataiah ROBERTSON	so	#11 Indiana (Pa.)	5.42m	17-9½ (-0	0.1) 3/22
7	98	Aubrey Bonner, Alex		#4 East Stroudsbu	rı <b>4:11.21</b>		3/29	9		Cassidy DAVIS	so	#1 Slippery Rock	{3} <b>5.37m</b>	17-7½ (-2	.7) 3/29
		Chobany, Marissa						10		Anne GARDNER	FR	#2 Shippensburg	{3} <b>5.35mw</b>	17-6¾ (2.	8) 3/22
		McDougall, Riley Trentowski						10		Koschinya	SR	#10 Seton Hill	5.35m	17-6¾ (-0	.6) 3/29
8		Grace Bogacz, Anna		#11 Indiana (Pa.)	4:13.96		3/29			JEFFERSON					
		Kadlubek, Renee										en's Triple Jun	-		
		Simmonds, Alyssa Hoover						1		Sasha LEE		#2 Shippensburg		40-9¾ (0.	
9		#Type!		#8 West Chester	4:18.45		3/29	2		Shannon HARNETT	FR		•	39-9¾ (1.	
10		Caleigh Aigler,		#14 Clarion	4:20.29		3/29	3		Zariyah WHIGHAM	FR	11 5			-, -
		Breonna Buck, Ciara		<b>3.4.</b>			0,20	4		Delaney BEARD	SR	#6 Kutztown		38-3½ (0. 37-6 (0.6)	
		DiMauro, Abby Stitzer						5		Anne GARDNER Aleksandra BROZESKI	FR SR			36-11½ (-	-,
				en's High Jum	-			6 7		Katie PIESLAK	SR	#1 Slippery Rock #8 West Chester	11.26m	36-9 (0.0)	-,
1	5	Shannon HARNETT	FR	#4 East Stroudsbu	rı <b>1.73m</b>	5-8	3/29	7		Alice ETIENNE		#7 California (Pa.)		36-9 (0.1)	
2	10	Porschia BENNETT	FR	#4 East Stroudsbu	r <sub>{</sub> {2} <b>1.70m</b>	5-7	3/22	9		Autumn WYATT	JR	#1 Slippery Rock	{2}11.18m		
3	27	Madeline NEWARK	JR	#9 Edinboro	1.65m	5-5	3/22			Baylee BLAUSER	JR				
3	27	Reagan IRONS	SO		1.65m	5-5	3/29	10	00						7 3/23
5		Paige GRIFFITH	JR	#1 Slippery Rock	1.62m	5-3¾	3/29	1	40	Sarah HESSLER		nen's Shot Put #3 Millersville	13.05m	42.93/	3/29
6		Ashley LAUKUS	SO	#2 Shippensburg	1.60m	5-3	3/22			Sarah CORRIE	SR	#1 Slippery Rock	12.87m		3/29
6		Ally RICHWINE	JR	#2 Shippensburg	1.60m	5-3	3/22	3		Rebecca MARTIN	JR	#1 Slippery Rock	{2} <b>12.56m</b>		3/29
_		Sophia YARD	FR		{2} <b>1.60m</b>	5-3	3/22	4		ShanAnn SIMMONS	SR		12.38m		3/29
9		Samantha TRENCH	SO	#5 Lock Haven	{2} <b>1.58m</b>	5-21/4	3/29	5		Olivia HECKMAN	JR	#1 Slippery Rock	{3} <b>12.35</b> m		3/29
10	100	Cassidy DAVIS	SO	#1 Slippery Rock	{3} <b>1.57m</b>	5-1¾	3/29	6		Maddy DOWNS		#3 Millersville	{2} <b>12.24m</b>		3/29
								7		Makalya DECKER		#2 Shippensburg	{2} <b>12.12m</b>		3/29
								8		Clarissa DAVIS		#5 Lock Haven	11.98m		3/22
								9		Maddison HO		#14 Clarion	11.96m		3/29
								10		Autumn STEWART	so	#1 Slippery Rock	{4} <b>11.76m</b>		3/29



# **Conference TFRI Event Summary**





PSAC

			Wa	omen's Discus			
1	36	Sarah HESSLER	JR	#3 Millersville	44.05m	144-6	3/29
2	95	Maddy DOWNS	SR	#3 Millersville	{2} <b>40.63m</b>	133-4	3/29
3	96	Makalya DECKER	SR	#2 Shippensburg	40.62m	133-3	3/29
4		ShanAnn SIMMONS	SR	#2 Shippensburg	{2} <b>38.80m</b>	127-4	3/29
5		Maria CLARK	FR	#6 Kutztown	38.47m	126-3	3/29
6		Seya TRUJILLO	JR	#3 Millersville	{3} <b>38.14m</b>	125-2	3/29
7		Lauren BELLOWS	JR	#2 Shippensburg	{3} <b>37.81m</b>	124-1	3/22
8		Sydney HALE	SO	#1 Slippery Rock	37.58m	123-4	3/29
9		Payton BAUER	JR	#2 Shippensburg	{4} <b>37.10m</b>	121-9	3/29
10		Reese SKIBA	SO	#1 Slippery Rock	{2} <b>36.69m</b>	120-5	3/22
		V	Vor	nen's Hammer	-		
1	16	Samiyah LITTLE	SR	#4 East Stroudsbu	53.81m	176-7	3/22
2	21	Sarah HESSLER	JR	#3 Millersville	53.04m	174-0	3/29
3	56	Maddy DOWNS	SR	#3 Millersville	{2} <b>49.38m</b>	162-0	3/29
4	64	Seya TRUJILLO	JR	#3 Millersville	{3} <b>48.81m</b>	160-2	3/29
5	95	Lauren BELLOWS	JR	#2 Shippensburg	46.78m	153-6	3/29
6		Autumn STEWART	SO	#1 Slippery Rock	46.04m	151-1	3/29
7		Alyssa VANGORDER	JR	#5 Lock Haven	45.92m	150-8	3/22
8		Zhayria WASHINGTON	SR	#8 West Chester	45.07m	147-11	3/23
9		Madison FORINGER	JR	#14 Clarion	44.06m	144-7	3/29
10		Briannan ECKARD	SR	#12 Bloomsburg	42.98m	141-0	3/29
			Wo	men's Javelin			
1	7	Abby REASONER	SR	#2 Shippensburg	47.25m	155-0	3/29
2	14	Kelly LESZCYNSKI	JR	#12 Bloomsburg	46.27m	151-10	3/29
3	18	Hannah CASSNER	so	#2 Shippensburg	{2} <b>44.02m</b>	144-5	3/29
4	28	Kaylla WILLIAMS	SO	#11 Indiana (Pa.)	41.38m	135-9	3/22
5	33	Olivia SFORZA	SR	#4 East Stroudsbu	40.86m	134-1	3/22
6	38	Isabella BARTOLETTI	JR	#1 Slippery Rock	40.30m	132-3	3/22
7	40	Eden RUSH	so	#9 Edinboro	40.14m	131-9	3/29
8	50	Abbey` HENGST	SO	#12 Bloomsburg	{2} <b>39.56m</b>	129-10	3/29
9	57	Catherine MANCINO	SR	#2 Shippensburg	{3} <b>39.05m</b>	128-2	3/29
10	67	Autumn PETTINATO	SR	#14 Clarion	38.05m	124-10	3/29
		We	om	en's Heptathlo	n		
1	9	Madeline NEWARK	JR	#9 Edinboro	4,632		3/22
2	28	Ellie ZURO	so	#13 Pitt Johnstown	4,154		3/29
3	33	Koschinya JEFFERSON	SR	#10 Seton Hill	3,928		3/29
4	52	Madelyn MILLER	JR	#1 Slippery Rock	3,538		3/29
5	65	Leighanne SWAN	SO	#1 Slippery Rock	{2} <b>3,227</b>		3/29
6		Autumn WYATT	JR	#1 Slippery Rock	{3} <b>3,080</b>		3/29
7	77	Kate WALASAVAGE	JR	#1 Slippery Rock	{4} <b>2,813</b>		3/29







	,		F	MAC	as of 4/1/2025 7:55:25 AM ET
		Women's 100 Meters		Wome	en's 400 Meter Hurdles
1 8		JR #8 New Mexico High	<b>11.50</b> (1.6) 3/2		SO #5 Adams State 1:00.94c (1:00.83A) 3/30
2 <b>2</b>	7 Victoria FARINAS	SR #1 UC-Colorado Spr	11.79cw (11.76A) (2. 3/2	2 20 Allison COMER	SR #4 Colo. School of N 1:01.48c (1:01.37A) 3/28
3 <b>3</b> :	1 Rujeko MUNETSI	FR #8 New Mexico High	2}11.82 (1.6) 3/2	2 20 Kendall TIETJEN	JR #9 Black Hills State 1:01.48c (1:01.37A) 3/29
4	Madissyn MOORE	JR #1 UC-Colorado Spr{2	2} <b>12.20cw</b> (12.17A) ( <mark>2. <b>3/2</b></mark>	4 <b>37</b> Gigi DOUILLARD	SO #1 UC-Colorado Spr 1:03.36c (1:03.25A) 3/29
5	Danaya KINNARD	SO #1 UC-Colorado Spr{3	3} <b>12.21cw</b> (12.18A) ( <mark>2. <b>3/2</b>)</mark>	5 <b>54</b> Aani HARDESTY	SO #4 Colo. School of N{2}1:04.48c (1:04.37A) 3/28
6	Zane BULLOCK	SO #1 UC-Colorado Spr{4	1} <b>12.26c</b> (12.23A) (-0. 3/2	6 <b>80</b> Jessica SCHAFFER	FR #2 Colorado Mesa 1:05.43c (1:05.32A) 3/29
7	Gabi HUGGINS	SO #6 Western Colorad	12.29cw (12.26A) (2. 3/2	7 <b>81</b> Olivia LANGNER	FR #2 Colorado Mesa {2}1:05.54c (1:05.43A) 3/29
7	Addisyn LEEDS	FR #11 Fort Lewis	12.29cw (12.26A) (3. 3/2	8 <b>99</b> Abigail FREY	JR #1 UC-Colorado Spi{2}1:06.30c (1:06.19A) 3/29
9	Onanda LOWE	SO #8 New Mexico High	3) <b>12.32</b> (1.6) 3/2	2 9 Carlie DEBOER	FR #9 Black Hills State {2} 1:06.77c (1:06.66A) 3/22
10	Janise EVERETT	JR #3 CSU Pueblo	<b>12.34c</b> (12.31A) (-4. 3/2	2 10 Mara RODGERS	FR #7 MSU Denver 1:08.03c (1:07.92A) 3/28
	Wo	men's 100 Meter Huro	lles	W	omen's 800 Meters
1 1	Patreece CLARKE	JR #8 New Mexico High	<b>13.50</b> (1.8) 3/2	1 1 Helen BRAYBROOK	SR #3 CSU Pueblo 2:03.45c (2:04.11A) 3/29
2 4	7 Lisa SUTHERLAND	SO #4 Colo. School of N	<b>14.64c</b> (14.60A) (1. 3/2	2 2 3 Lieke HOOGSTEEN	JR #5 Adams State 2:04.95c (2:05.69A) 3/30
3 <b>5</b> 3	3 Avery WRIGHT	JR #4 Colo. School of M2	2} <b>14.67c</b> (14.63A) (1. 3/2	2 3 6 Leah KEISLER	JR #3 CSU Pueblo {2}2:05.31c (2:05.98A) 3/29
4 5	7 Maya RIES	SR #7 MSU Denver	<b>14.73c</b> (14.69A) (1. 3/2	2 4 8 Jessica SIMON	SR #5 Adams State {2}2:07.80c (2:08.56A) 3/30
5 64	4 Payton RODGERS	FR #1 UC-Colorado Spr	<b>14.78cw</b> (14.74A) (2. 3/2	5 <b>21</b> Brooke MILLER	JR #2 Colorado Mesa 2:10.83c (2:11.53A) 3/29
6	Katie THOMSON	JR #2 Colorado Mesa	<b>15.36cw</b> (15.32A) (2. 3/2	6 <b>38</b> Avary CATCHINGS	JR #4 Colo. School of N 2:13.37c (2:14.38A) 3/28
7	Rimari FACEY	SO #2 Colorado Mesa {2	2} <b>15.56cw</b> (15.52A) (3. 3/2	7 <b>51</b> Rachel GOODRICH	SR #1 UC-Colorado Spr 2:14.60c (2:15.32A) 3/29
8	Gigi DOUILLARD	SO #1 UC-Colorado Spr{2	2} <b>15.70cw</b> (15.66A) (2. 3/2	8 <b>52</b> Olivia SARGENT	FR #1 UC-Colorado Spi{2}2:14.61c (2:15.33A) 3/29
9	Abigail FREY		3} <b>15.94c</b> (15.90A) (1. 3/2		SR #5 Adams State {3}2:16.15c (2:16.88A) 3/22
10	Kyla RUZICH	FR #3 CSU Pueblo	<b>16.28cw</b> (16.24A) (3. 3/2	2 10 <b>86</b> Audrynn STREET	SR #7 MSU Denver 2:16.75c (2:17.48A) 3/29
		Women's 200 Meters		Wo	omen's 1500 Meters
1 1	2 Ashley BARRETT	JR #8 New Mexico High	<b>23.73w</b> (3.3) 3/2		JR #5 Adams State 4:21.02c (4:27.13A) 3/30
2 1	,	SO #8 New Mexico High [2			JR #3 CSU Pueblo 4:21.61c (4:27.23A) 3/22
	6 Rujeko MUNETSI	FR #8 New Mexico High			SR #5 Adams State {2}4:23.85c (4:30.02A) 3/30
4	Isila APKUP	SR #5 Adams State	<b>25.25cw</b> (25.18A) (3. 3/2		SR #3 CSU Pueblo {2}4:30.93c (4:36.75A) 3/22
5	Janise EVERETT	JR #3 CSU Pueblo	<b>25.33cw</b> (25.26A) (3. 3/2		SR #5 Adams State {3}4:31.59c (4:37.95A) 3/30
6	Naleia SOWELL	SR #7 MSU Denver	<b>25.46cw</b> (25.39A) (3. 3/2	· •	JR #2 Colorado Mesa 4:32.43c (4:38.28A) 3/22
7	Danaya KINNARD	SO #1 UC-Colorado Spr	<b>25.47cw</b> (25.40A) (3. 3/2		JR #2 Colorado Mesa {2}4:33.48c (4:39.36A) 3/29
8	Nellie WARTANIAN	FR #6 Western Colorad	25.63c (25.56A) (0. 3/2)	•	SR #5 Adams State {4}4:34.01c (4:40.42A) 3/30
9	Sophia LINDAUER	SR #2 Colorado Mesa	25.78cw (25.71A) (2. 3/2		SO #5 Adams State {5}4:34.04c (4:40.45A) 3/30
10	Addisyn LEEDS	FR #11 Fort Lewis	25.89c (25.82A) (-0. 3/2		SO #5 Adams State {6}4:34.45c (4:40.87A) 3/30
	-	Women's 400 Meters		•	men's Steeplechase
1 34	4 Alese SARTAIN	SR #5 Adams State	<b>56.10c</b> (55.99A) 3/2		SR #1 UC-Colorado Spr 10:58.00c(11:14.01A) 3/22
	8 Helen BRAYBROOK	SR #3 CSU Pueblo	<b>56.55c</b> (56.44A) 3/2		SO #1 UC-Colorado Spi{2}11:08.29c(11:24.55A) 3/22
	5 Janise EVERETT		2} <b>56.73c</b> (56.62A) <b>3/2</b>		SR #6 Western Colorad 11:14.14c(11:30.54A) 3/29
	9 Naleia SOWELL	SR #7 MSU Denver	57.04c (56.93A) 3/2	-	JR #1 UC-Colorado Spi{3}11:16.90c(11:33.37A) 3/22
	1 Sarah COHEN	_	2}57.06c (56.95A) 3/3		JR #1 UC-Colorado Spi{4}11:22.69c(11:39.30A) 3/22
	3 Gabrielle DUNICH	•	3/3 3/57.35c (57.24A) 3/2		FR #2 Colorado Mesa 11:29.62c(11:46.40A) 3/29
	6 Amoya JAMEISON	FR #8 New Mexico High	57.59 3/2	•	FR #7 MSU Denver 11:31.10c(11:47.91A) 3/22
8	Emma DIKKEN	SR #2 Colorado Mesa	57.79c (57.68A) 3/2		SO #6 Western Colorad{2} 11:40.94c(11:57.99A) 3/29
9	Rachel GOODRICH	SR #1 UC-Colorado Spr	58.28c (58.17A) 3/2		SO #1 UC-Colorado Spi{5}11:41.04c(11:58.09A) 3/22
10	Alyssa LOPEZ	SR #1 UC-Colorado Spr{2			FR #1 UC-Colorado Spi{6} 11:54.92c(12:12.31A) 3/22
10	Alyssa LOF LZ	oc-colorado spil	3/2	10 13 Elda PADOLTT	30-cotorado spi(o) 11.34.32(12.12.31A) 3/22







RMAC	as of 4/1/2025 7:55:25 AM ET

L						LZ IVI
		Wo	ome	en's 5000 Meters		
1	4	Anna FAUSKE	SR	#1 UC-Colorado Spr	<b>16:21.36c</b> (16:47.05A)	3/29
2	16	Margot THOMAS	SR	#3 CSU Pueblo	<b>16:49.55c</b> (17:15.98 <mark>A)</mark>	3/29
3	44	Kseniya NIKANOROV	JR	#1 UC-Colorado Spr{2	} <b>17:19.12c</b> (17:46.32 <mark>A)</mark>	3/29
4	45	Camille RENOU	SR	#3 CSU Pueblo {2	} <b>17:22.26c</b> (17:49.55 <mark>A)</mark>	3/29
5	47	Audrey BRUNKEN	so	#1 UC-Colorado Spr{3	} <b>17:24.47c</b> (17:51.81 <mark>A)</mark>	3/29
6	48	Sarah RENBERG	JR	#3 CSU Pueblo {3	} <b>17:25.69c</b> (17:53.07 <mark>A)</mark>	3/29
7	75	Kaya PILLIVANT	SO	#1 UC-Colorado Spr{4	} <b>17:41.15c</b> (18:08.93 <mark>A)</mark>	3/29
8	85	Madison BROSIG	FR	#1 UC-Colorado Spr{5	} <b>17:46.06c</b> (18:13.97 <mark>A)</mark>	3/29
9	97	Brooke MOSS	JR	#1 UC-Colorado Spr{6	} <b>17:53.00c</b> (18:21.09 <mark>A)</mark>	3/29
10		Maddie RUSZKIEWICZ	SO	#1 UC-Colorado Spr{7	} <b>18:03.98c</b> (18:32.36 <mark>A)</mark>	3/29
		Wor	mei	n's 10,000 Meter:	S	
1	1	Jenna RAMSEY- RUTLEDGE	SR	#4 Colo. School of N	32:31.16	3/29
2	13	Alliyah MOLINA	JR	#11 Fort Lewis	<b>35:34.64c</b> (36:41.09A)	3/22
3	22	Marissa BRUNO	SO	#7 MSU Denver	<b>36:30.33c</b> (37:38.51A)	3/22
4	26	Sarah RENBERG	JR	#3 CSU Pueblo	<b>36:47.53c</b> (37:56.25A)	3/22
5	27	Emma BERG	JR	#6 Western Colorad	<b>36:52.66c</b> (38:01.54A)	3/22
6	31	Gretchen SLATTUM	SR	#6 Western Colorad{2	37:03.27c(38:12.48A)	3/22
7	32	Lacey KUNZ	JR	#6 Western Colorad{3		3/22
8	36	Allyson HEIDEN	SR	#13 South Dakota Mi	<b>37:22.17c</b> (38:31.97A)	3/22
9		Emma FINCHUM	JR	#1 UC-Colorado Spr	<b>37:22.62c</b> (38:32.43A)	3/22
10	40	Abby BARTEL	SO	#1 UC-Colorado Spr{2	37:31.30c(38:41.38A)	3/22
		Wo	ome	en's 4x100 Relay		
1	14	Victoria Farinas, Zane Bullock, Danaya Kinnard, Madissyn Moore		#1 UC-Colorado Spr	<b>46.19c</b> (46.07A)	3/22
2	55	Maya Ries, Jessica Hobson, Naleia Sowell, Odone Omofoma		#7 MSU Denver	<b>48.00c</b> (47.88A)	3/22
3		#Type!		#10 Westminster (Ut	<b>53.81c</b> (53.69A)	3/28

		Wo	ome	en's 4x400 Relay	<u>_</u>		
1	10	Isila Apkup, Victoria Amiadamen, Alese Sartain, Jessica Simon		#5 Adams State	3:43.43c	(3:42.99A)	3/30
2	19	Gabrielle Dunich, Jadyn Herron, Leah Keisler, Helen Braybrook		#3 CSU Pueblo	3:47.83c	(3:47.39A)	3/29
3	55	Gigi Douillard, Alyssa Lopez, Rachel Goodrich, Lilyana Delagarza		#1 UC-Colorado Spr	3:59.56c	(3:59.12A <mark>)</mark>	3/29
4	58	Saraya Afrank, Jillian Brennan, Gracie Wilts, Kendall Tietjen		#9 Black Hills State	4:00.67c	(4:00.23A)	3/29
5	64	Madison Cook, Brooke Miller, Jordan Staniszewski, Emma Dikken		#2 Colorado Mesa	4:02.29c	(4:01.85A)	3/29
6	77	Jessica Hobson, Odone Omofoma, Mara Rodgers, Naleia Sowell		#7 MSU Denver	4:06.83c	(4:06.39A)	3/29
7		Josie Coulter, Janaya Mancell, Claire Peterson, Addisyn Leeds		#11 Fort Lewis	4:11.45c	(4:11.01A)	3/22
8		Penny Nichols, Nellie Wartanian, Kelia Portis, Meghan Benkendorf		#6 Western Colorad	4:13.84c	(4:13.40A)	3/29
		W	om	en's High Jump			
1	27	Bryn MCNAIR	FR	#14 Regis (Colo.)	1.65mA	5-5	3/22
2	50	Samantha BRETZ	SR	#6 Western Colorad	1.62mA	5-3¾	3/29
3	100	Dallis ROBINSON	SO	#1 UC-Colorado Spr	1.57mA	5-1¾	3/29
4		Rojrika CAMBELL	SO	#8 New Mexico High	1.56m	5-11/4	3/22
5		Kaelea GIBSON	JR	#2 Colorado Mesa	1.55mA	5-1	3/22
5		Hope MATTESON	SR	#2 Colorado Mesa	1.55mA	5-1	3/22
7		Kendall MORRISON	FR	#6 Western Colorad	•	4-11	3/22
8		Brianna SPENCER	JR	#1 UC-Colorado Spi{	•	4-9¾	3/29
8		Mary SCOGGINS	JR	#3 CSU Pueblo	1.47mA	4-9¾	3/29
8		Olivia LANGNER	FR	#2 Colorado Mesa {	3} <b>1.47mA</b>	4-93/4	3/29



Jennifer JARNAGIN SR #4 Colo. School of N(2) 12.08mA 39-734

SR #7 MSU Denver

Kamlle TSOSIE-NEZ SO #10 Westminster (Ut 11.85mA 38-101/2

9

**Lushous DAVIS** 

### **Conference TFRI Event Summary**





						RM	1A(	С			as of 4	l/1/2025 7:55:25 <i>l</i>	AM ET
	и	/on	en's Pole Vault							Wo	men's Discus		
1	15 Dale THOMPSON	SR		3.85mA	12-7½	3/22	1	1	7 Kitt RUPAR	SR	#4 Colo. School of N	<b>46.12mA</b> 151-4	3/28
2 2	25 Brooke PETERSON	JR	#1 UC-Colorado Spr 3	3.75mA	12-31/2	3/22	2	3	3 Christina PALMER	SR	#2 Colorado Mesa	<b>44.41mA</b> <i>145-9</i>	3/29
	14 Taylor HINDMAN	FR	#4 Colo. School of N{2}3	3.60mA	11-9¾	3/22	3	4	5 Kaiya GRAVES	SO	#2 Colorado Mesa {2	<b>43.28mA</b> <i>142-0</i>	3/29
4 !	54 Arabella CHEN	FR	#4 Colo. School of N{3}3	3.50mA	11-5¾	3/28	4	5	Kylie MAYER	FR	#2 Colorado Mesa {3	<b>43.02mA</b> <i>141-2</i>	3/29
5	74 Erin WEIBEL	JR	#9 Black Hills State 3	3.45mA	11-3¾	3/29	5	5	3 Katrina TRAHAN	FR	#6 Western Colorad	<b>42.98mA</b> 141-0	3/22
5	74 Phia EDWARDS	SO	#1 UC-Colorado Spr{2}3	3.45mA	11-3¾	3/22	6	5	6 Victoria MALAKI	JR	#1 UC-Colorado Spr	<b>42.86mA</b> <i>140-8</i>	3/22
7 9	Madeline OBUCHOWSKI	so	#4 Colo. School of N{4}3	3.35mA	10-11¾	3/28			<b>5</b> Febe WESSELS	JR	#3 CSU Pueblo	<b>42.18mA</b> <i>138-5</i>	3/29
0		FR	#9 Plack Hills State (2) 3	2.20m4	10-03/	2/20			3 Katherine HIGGINS	SR		<b>41.73mA</b> 136-11	3/29
8	Gretchen ADAMSKI Brekkan LOCKHART	SO				3/29			Cassidy GODDARD	FR	#9 Black Hills State	40.88mA <sup>134-2</sup>	3/29
10	Brianna SPENCER	JR	. ,			3/22 <b>3/29</b>	10	9	7 Augustine HANCOCK	JR	#2 Colorado Mesa {4	<b>40.57mA</b> <i>133-1</i>	3/29
10	Madison CLAUSE		_	3.15mA		3/23				Non	nen's Hammer		
10	Aaleiah PORTER-GYLL					3/29	1	9	Jennifer JARNAGIN	SR	#4 Colo. School of N	<b>57.74mA</b> 189-5	3/28
10	Lauryn BENNETT	FR				3/29	2		Abigail GILLESPIE	SR	#4 Colo. School of N{2	<b>57.51mA</b> <i>188-8</i>	3/28
10			,	J.IJIIIA	10 7	3/23	3	2	Augustine HANCOCK	JR	#2 Colorado Mesa	<b>53.48mA</b> <i>175-6</i>	3/29
1			en's Long Jump	. 044	10.6/1.6	2/20	4	2	3 Kitt RUPAR	SR	#4 Colo. School of N{3	<b>52.89mA</b> <i>173-6</i>	3/28
	9 Madissyn MOORE	JR				3/29	5	3	Rylee BLANTON	JR	#6 Western Colorad	<b>51.56mA</b> <i>169-2</i>	3/29
	Chisom OBIOHA	SR				3/22	6	4	1 Savannah JORGENS	JR	#1 UC-Colorado Spr	<b>50.68mA</b> 166-3	3/29
	33 Danaya KINNARD	SO				3/29	7	7	Victoria MALAKI	JR	#1 UC-Colorado Spi{2	<b>48.42mA</b> 158-10	3/29
	Gabi HUGGINS	SO	#6 Western Colorad 5			•	8	7	3 Katherine HIGGINS	SR	#3 CSU Pueblo	48.23mA <sup>158-3</sup>	3/29
	39 Chelsea HOWARD	JR	#1 UC-Colorado Spr{3}5				9	7	7 Lushous DAVIS	SR	#7 MSU Denver	<b>47.99mA</b> <i>157-6</i>	3/29
	71 Kyla RUZICH				18-1¾ (1.2	*	10	8	8 Christina PALMER	SR	#2 Colorado Mesa {2	<b>47.11mA</b> <i>154-7</i>	3/29
	99 Breauna SORENSEN	SO			17-9 (2.5)	3/22				Wo	men's Javelin		
8	Emma ALFORD	SO	#6 Western Colorad{2}5			-	1	1	7 Lindsey CURE	FR	#14 Regis (Colo.)	<b>44.46mA</b> <i>145-11</i>	3/22
8	Lily NIESLANIK	SR			17-7½ (0.0		2	2	5 Sophia PREITO	SR	#10 Westminster (Ut	<b>42.13m</b> 138-3	3/22
10	Kaitlyn PEARSON	FR		5.32MA	17-5 1/2 (0.1	) 3/22	3	3	2 Lauren O'CAMPO	SO	#5 Adams State	<b>41.21mA</b> <i>135-3</i>	3/30
			en's Triple Jump				4	5	5 Adisyn SCHENCK	JR	#13 South Dakota Mi	<b>39.17mA</b> <i>128-6</i>	3/22
	Camila SALVUCCI				39-11/4 (0.0	•	5	5	8 Keturah TEMPLEMAN	FR	#3 CSU Pueblo	<b>39.00mA</b> <i>128-0</i>	3/29
2 :	30 Rojrika CAMBELL	SO	#8 New Mexico High 1	11.55m	37-10¾ (1.	6 3/22	6	7	4 Kaiya GRAVES	SO	#2 Colorado Mesa	<b>37.76mA</b> <i>123-11</i>	3/22
		Noi	nen's Shot Put				7	9	1 Dyanna PARRA	FR	#1 UC-Colorado Spr	<b>36.65mA</b> <i>120-3</i>	3/22
1	8 Katherine HIGGINS	SR	#3 CSU Pueblo 1	14.50mA	47-7	3/29	8	9	4 Febe WESSELS	JR	#3 CSU Pueblo {2]	36.56mA 120-0	3/22
2	Febe WESSELS	JR	#3 CSU Pueblo {2}1	14.28mA	46-101/4	3/29	9		Brooklynn JONES	JR	#7 MSU Denver	<b>35.04mA</b> <i>115-0</i>	3/29
3 :	18 Kitt RUPAR	SR		13.76mA	45-1¾	3/22	10		Lindsey OSTERFELT	JR	#6 Western Colorad	<b>34.43mA</b> 113-0	3/29
4 2	27 Bailey YOUNG	JR		13.23mA	43-5	3/29			W	om	en's Heptathlon		
5 4	40 Christina PALMER	SR	#2 Colorado Mesa 1	13.05mA	42-9¾	3/29	1	5	1 Mia MCKAY	FR	#10 Westminster (Ut	3,557	3/14
6	78 Adisyn SCHENCK	JR	#13 South Dakota Mi 1	12.56m	41-21/2	3/28							
7 8	<b>34</b> Savannah JORGENS	JR	#1 UC-Colorado Spr{2}1	12.51mA	41-1/2	3/29							

3/28

3/28

12.06mA 39-6¾



Kennedy MCDONALD SO #2 Lenoir-Rhyne {3}58.87

10

# **Conference TFRI Event Summary**



**Athletic** 

							S	AC				as of	4/1/2025 7:55:25 A	M ET
		W	om	en's 100 Meter	rs					Wome	en's	s 400 Meter Hur	dles	
1	1	Alexis BROWN	JR	#2 Lenoir-Rhyne	11.13	(-0.1)	3/29	1	5	Sharonda PRIESTER	SO	#2 Lenoir-Rhyne	1:00.52	3/29
2	6	Jahzara HART	JR	#3 Tusculum	11.48cw	(11.45A) (2.	3/22	2	13	Hoyane ESPER	JR	#1 Wingate	1:01.10	3/29
3	45	Shanice COX	JR	#3 Tusculum	{2} <b>11.93cw</b>	(11.90A) (2	3/22	3	16	Dounia ROUTBI	JR	<b>#1</b> Wingate {	2} <b>1:01.22</b>	3/29
4	61	Kiera TAYLOR	JR	#3 Tusculum	{3} <b>12.00cw</b>	(11.97A) (2	3/22	4	47	Lidija DJOKIC	SR	#7 Lincoln Memoria	1:04.14	3/28
5	63	Sade DE SOUSA	SR	#8 Carson-Newma	n <b>12.01</b>	(1.7)	3/22	5		Nia OVERBY	so	#12 Limestone	1:06.87	3/22
6	70	Qitarah CASTLIN	FR	#3 Tusculum	{4} <b>12.04cw</b>	(12.01A) (2	3/22	6		Kori MOORE	FR	#3 Tusculum	1:07.13c (1:07.02A)	3/22
7	71	Zanetta UDO-OBONG	so	#2 Lenoir-Rhyne	{2} <b>12.05</b>	(0.4)	3/29	7		Kyra STANLEY	SR	<b>#1</b> Wingate {	3}1:07.14	3/22
8	72	Mallory	SR	#5 Catawba	12.06	(1.6)	3/22	8		Patience LISBON	FR	#13 Coker	1:07.98	3/22
		WITHERSPOON		#12.1		(0.4)	2 /22	9		Abby KWASNY	SO	#4 Anderson (S.C.)	1:08.42	3/22
		Hughasia FYFFE		#12 Limestone	12.09	(0.4)	3/22	10		Tatiana CHIGWEREWE	SO	#5 Catawba	1:08.69	3/29
10	79	Damyja ALEJANDRO- ORTIZ	JR	#2 Lenoir-Rhyne	{3} <b>12.10cw</b>	(12.07A) (2.	3/22			W	om	en's 800 Meters		
			an l	s 100 Meter Hu	rdloc			1	9	Mia CABRERA	JR	#1Wingate	2:07.99	3/29
1	12	Theresa GREEN-	JR			(14.00A) (3.	2/22	2	32	Evie BROOKS	SO	#1 Wingate {	2} <b>2:12.65</b>	3/29
1	12	WHITE	JK	Tusculum	14.04CW	(14.00A) (3.	· 3/22	3	57	Harper RUSSELL	SR	#7 Lincoln Memoria	2:14.98	3/28
2	24	Dounia ROUTBI	JR	#1Wingate	14.33	(0.4)	3/29	4	58	Eden BARNWELL	FR	#5 Catawba	2:15.09	3/29
		Diaman LEE	FR		{2} <b>14.34</b>	(0.8)	3/22	5	59	Theresa BROSTHAUS	SO	#7 Lincoln Memoria(	2} <b>2:15.21</b>	3/28
		Kori MOORE	FR		{2} <b>14.42cw</b>	(14.38A) (2.		6	73	Emma WHITAKER	JR	#4 Anderson (S.C.)	2:16.16	3/22
5	39	Sharonda PRIESTER	so	#2 Lenoir-Rhyne	14.56	(-2.0)	3/29	7	79	Jacie BEGLEY	FR	#7 Lincoln Memoria{	3} <b>2:16.50</b>	3/28
6	50	Hoyane ESPER	JR	_	<b>{3}14.66</b>	(-2.0)	3/29	8		Olivia OVERHOLT	JR	#2 Lenoir-Rhyne	2:17.74	3/29
		Mackenzie MORETINA	FR		14.91w	(2.9)	3/29	9		Baia TOUZA	FR	•	3} <b>2:18.07</b>	3/22
8	90	Patience LISBON	FR	#13 Coker	15.00	(0.7)	3/29	10		Riya KESHAW	SO	#1 Wingate {	4} <b>2:18.22</b>	3/22
9	95	Miranda MARR	SR	#2 Lenoir-Rhyne	{2} <b>15.03cw</b>	(14.99A) (3	3/22			Wo	ome	en's 1500 Meters	S	
10		Jessa KINDEL	SR	#4 Anderson (S.C.)	{2} <b>15.22</b>	(2.0)	3/29	1	2	Mia CABRERA	JR	#1Wingate	4:20.34	3/29
		W	om	en's 200 Meter	'S			2	8	Evie BROOKS	SO	#1 Wingate {	2} <b>4:23.79</b>	3/29
1	1	Alexis BROWN	JR		22.67	(2.0)	3/29	3	36	Natalie ALMOND	SO	#5 Catawba	4:34.70	3/29
2	24	Damyja ALEJANDRO-	JR		{2} <b>24.19</b>	(0.2)	3/29	4	51	Sira BO	JR		3} <b>4:37.09</b>	3/29
		ORTIZ						5	65	Riya KESHAW	SO	#1 Wingate {	4} <b>4:39.65</b>	3/22
3	37	Kori MOORE	FR	#3 Tusculum	24.33	(-1.1)	3/29	6		Emer MCGLYNN	JR	#5 Catawba {	2} <b>4:39.87</b>	3/29
4	50	Shanice COX	JR	#3 Tusculum	{2} <b>24.57c</b>	(24.50A) (1	3/22	7	76	Baia TOUZA	FR	#1 Wingate {	5} <b>4:40.89</b>	3/22
5	71	Efemena EGBERI	JR	#5 Catawba	24.73	(1.3)	3/22	8		Delaney ELLER		#11 Emory & Henry	4:45.17	3/29
6	78	Hayat ABDESELAM	FR	#1 Wingate	24.76	(0.0)	3/22	9		Caitlyn CHRISTIE	SO		<b>4:45.35c</b> (4:48.87A)	
7	86	Qitarah CASTLIN	FR	#3 Tusculum	{3} <b>24.80c</b>	(24.73A) (1	3/22	10		Reaghan CURDE	JR	#7 Lincoln Memoria	4:47.12	3/28
8	93	Sharonda PRIESTER	SO	#2 Lenoir-Rhyne	{3} <b>24.87cw</b>	(24.80A) (2.	3/22			Wo		n's Steeplechas	e	
9	95	Skylar SOUTHERN		#5 Catawba	{2} <b>24.89</b>	(-1.3)	3/22	1	34	Elizabeth KESSLER	SR	#2 Lenoir-Rhyne	11:25.31c(11:34.20A	1) 3/22
10		Kiera TAYLOR	JR	#3 Tusculum	{4} <b>24.97c</b>	(24.90A) (1.	3/22	2		Elise MCKINNEY	JR	#11 Emory & Henry	<b>12:44.71c</b> (12:54.63)	) 3/22
		W	om	en's 400 Meter	'S					Wo		en's 5000 Meters	\$	
1	20	Lacey BOOZER	SR	#4 Anderson (S.C.)	55.52		3/29	1	26	Madison CLAY	JR	#5 Catawba	17:01.13	3/22
2	24	Damyja ALEJANDRO- ORTIZ	JR	#2 Lenoir-Rhyne	55.62		3/29			Firdaouss HRICHE		#1 Wingate	17:01.45	3/29
2	26	Tashianna GRAY	SR	#2 Tue culum	EC 16		2/20			Grace BURRELL	JR		2}17:03.77	3/29
					56.16		3/29	4		Grace ROSE	SR	#7 Lincoln Memoria	17:34.37	3/28
		Jani DAY Natalie PINZAN	JR JR	#2 Lenoir-Rhyne #1 Wingate	{2} <b>56.22</b>		3/29	5		Kennedy ROUSH	SO	#4 Anderson (S.C.)	17:36.57	3/22
		Taylor WILSON	JR		56.63 {2} <b>57.55</b>		3/22		73	Delaney ELLER		#11 Emory & Henry	17:40.79c(17:55.79A	•
7		Efemena EGBERI	JR	#5 Catawba	57.68			7		Jenna PITTMAN	<i>SO</i>		18:09.74	3/22
		Trishanie WARNER	JR	#8 Carson-Newma			3/29	8		Beth LUDWICK	FR			3/22
8		Letsi BURGOS	FR		{2}58.79		3/22	9		Zoila SICILIA	SO	#2 Lenoir-Rhyne	<b>18:33.36c</b> (18:49.10A	•
10		Essence TERRY-	FR		{3} <b>58.87</b>		3/22	10		Weslyn MCINTOSH	50	#7 Lincoln Memoria{	Z} <b>18:34.32</b>	3/28
10		LONDON		villgate	(3)30.01		3/22							
10		I MCDONIE	~~		(0) =0 0=		2125							

3/29



# **Conference TFRI Event Summary**



**Athletic** 

				S	AC				as o	of 4/1/2025	7:55:25 A	M ET
	Wo	omen's 10,000 Mete	rs				W	om/	en's High Jum	p		
1 9	Madison CLAY	JR #5 Catawba	35:02.98	3/29	1	27	Assiya ELHAFYAN	SO	#1Wingate	1.65m	5-5	3/29
2 12	Laila ABOUZAID	SR #1 Wingate	35:27.48	3/29	1	27	Isabel FARUP	FR	#6 Newberry	1.65m	5-5	3/15
3 <b>19</b>	Kennedy ROUSH	SO #4 Anderson (S.C.)	36:00.96	3/29	3	63	Mia DIONISIO	SR	#6 Newberry	{2} <b>1.60m</b>	5-3	3/15
4 24	Hannah CAUDILL	SO #5 Catawba	[2] <b>36:41.30</b>	3/29	3	63	Valerie DAEHLER	SR	#1 Wingate	{2} <b>1.60m</b>	5-3	3/29
	W	omen's 4x100 Rela	v		3	63	Patricija NEMANYTE	SO	#2 Lenoir-Rhyne	1.60mA	5-3	3/22
1 1	Kiera Taylor, Shanice		44.91	3/29	6		Margaux SHELTON	SR	#1 Wingate	{3} <b>1.56m</b>	5-11/4	3/22
	Cox, Theresa Green-	_			7		Miranda MARR	SR	#2 Lenoir-Rhyne	{2} <b>1.55mA</b>	5-1	3/22
	White, Jahzara Hart	_			7		Dakota JERNIGAN	FR	#13 Coker	1.55m	5-1	3/15
2 18	Sharonda Priester,	#2 Lenoir-Rhyne	46.23	3/29	9		Raegan COX	FR	#9 UVa-Wise	1.50mA	4-11	3/22
	Damyja Alejandro- ortiz, Molly McGrath,				9		Kellie IVENS	JR	#8 Carson-Newman	1.50m	4-11	3/28
	Zanetta Udo-Obong				9		Georgia PIPER	JR	#4 Anderson (S.C.)	1.50m	4-11	3/29
3 <b>33</b>	Letsi Burgos, Mallory	#5 Catawba	47.12	3/22	9		Hope CRISTENSEN	SR	#11 Emory & Henry	1.50mA	4-11	3/22
	Witherspoon, Skylar	_			9		Kendall WHITEHEAD	SO	#8 Carson-Newman	1.50m	4-11	3/22
	Southern, Efemena				9		Jameria DAVIS	SO	#6 Newberry	{3} <b>1.50m</b>	4-11	3/15
	Egberi	na .		2/22			I/I	lom	en's Pole Vaul	†		
4 45	Naiobi White, Hayat Abdeselam, Chelsey	#1 Wingate	47.58	3/29	1	30	Avery MARSHALL	_	#4 Anderson (S.C.)	3.66m	12-0	3/29
	Thomas, Diaman Lee						Rylie JENKINS		#4 Anderson (S.C.)		11-8	3/22
5 <b>98</b>	Leiyana Rose,	#6 Newberry	49.60	3/29	3		Haley EDDINGER		#10 Mars Hill	3.35m	10-113/4	3/22
	Jameria Davis,						Kirsten LEONARD	SR	#4 Anderson (S.C.)		10-113/4	3/29
	Kamryn Adderton,				5		Jorja FOX	SO	#4 Anderson (S.C.)		10-81/4	3/22
C 00	Madalynn Williams	#0.1.D./ - 14/3	40.70	2/20	6		Tylee HEFNEY	FR	#8 Carson-Newman		10-0	3/28
6 99	Madison Outland, Destiny Ansley-	#9 UVa-Wise	49.70	3/28	7		Harper RAMSDALE	FR		3.04mA	9-11¾	3/22
	Cureton, Madison				8		Elsie OPDYKE		#1Wingate	2.96m	9-81/2	3/22
	Sutherland, Haley				9		Adair DUPREE	JR	#2 Lenoir-Rhyne	{2} <b>2.74mA</b>	8-11¾	3/22
	Faulkner				10		Addisen PETERSEN		#8 Carson-Newman		8-61/4	3/28
7	Aiyana Blakey, Kai	#11 Emory & Henry	50.14	3/29	10							0/20
	Thomas, Madison Ricketts, Mia Spangle	er			1	14	Sydney MCCARTY	SR	en's Long Jum #8 Carson-Newman		19-3½ (0.	7) 2/22
8	Simone Giggetts,	#10 Mars Hill	52.03	3/28		_	Brooke TAYLOR	JR	#8 Carson-Newman		18-73/4 (0.4	
	Alina Mueller, Amaya						Kimberley OWENS	SR	#2 Lenoir-Rhyne			,
	Casiano, Jimena				3				_		A18-3¼ (2.4 17-9¾ (0.4	
	Montero	#40.0 L		0/1=	4		Ally HOLMBERG Efemena EGBERI	JR	#1 Wingate #5 Catawba	5.43m	17-9 (2.1)	•
9	Jessica Martinez- Cruz, Patience	#13 Coker	52.15	3/15	5	99	Mathilde ETIENNE	SR	#2 Lenoir-Rhyne	5.41mw {2}5.35mw		
	Lisbon, Jael Stauffer,						Brooke VISSER		#8 Carson-Newman	. ,		,
	Massassi Maxwell-				6				#3 Tusculum	. ,		
	Smith				8		Agustina DITTRICH		#13 Coker		A17-5½ (2.1	,
	W	'omen's 4x400 Rela	У		9		Massassi MAXWELL- SMITH	JK	#13 Coker	5.25m	17-2¾ (1.0	2) 3/15
1 9	The state of the s	#2 Lenoir-Rhyne	3:43.37	3/29	10		Kimberly NAVARRETE	.IR	#1Wingate	{2} <b>5.22m</b>	17-1½ (0.2	2) 3/22
	Jani Day, Mathilde								en's Triple Jum			,
	Etienne, Damyja Alejandro-ortiz				1	12		_	#12 Limestone	•	39-½ (0.7)	) 2/22
2 14	Taylor Wilson,	#1Wingate	3:46.64	3/29			Leah DOTSON Ennessey SORRELLS		#12 Limestone #1 Wingate			
	Hoyane Esper,	· · · · · · · · · · · · · · · · · · ·	3110.01	3/23					#12 Limestone	11.82m {2}11.47mv	38-9½ (0.9	
	Dounia Routbi,						Tyleah MOORER Kendall WHITEHEAD					
	Natalie Pinzan							SO	#8 Carson-Newman		36-7½ (0.4	
							Raegan COX	FR			NA5-8 (2.1)	
					6		Mia SPANGLER		#11 Emory & Henry		35-7¾ (0.8	
					7		Kylie BRODT		#9 UVa-Wise	{2}10.75mv		
					8		Maggie LONG		#4 Anderson (S.C.)		35-1¾ (-0.	
					9		Amy JONATHAN		#1 Wingate	{2} <b>10.70m</b>		
					10		Braelynn STROUTH	FR	#9 UVa-Wise	{3} <b>10.64m</b>	34-11 (1.6	) 3/22



# **Conference TFRI Event Summary**



SAC

_							
		V	Vor	nen's Shot Put			
1	63	Danyell BOOKER	JR	#3 Tusculum	12.73m	41-91/4	3/29
2	93	Amber LAWLESS	JR	#1Wingate	12.38m	40-71/2	3/22
3		Ashley PARRISH	so	#7 Lincoln Memoria	11.99m	39-4	3/28
4		Nia ROGERS	SR	#9 UVa-Wise	11.89m	39-1/4	3/28
5		Kiori BUTLER	so	#6 Newberry	11.80m	38-8¾	3/15
6		Sarah WIMPEE	JR	#4 Anderson (S.C.)	11.47m	37-73/4	3/22
7		Ally HOLMBERG	so	#1 Wingate {2	}11.46m	37-71/4	3/22
8		Kylee ALVIS	JR	#7 Lincoln Memoria{2	}11.41m	37-51/4	3/28
9		Cierra WILLIAMS	JR	#10 Mars Hill	11.35m	37-3	3/22
10		ShaNadia MARSHALL	SR	#6 Newberry {2	}11.14m	36-6¾	3/29
			Wo	men's Discus			
1	64	Irma WATSON-PEREZ	SR	#6 Newberry	42.23m	138-7	3/29
2	67	Cierra WILLIAMS	JR	#10 Mars Hill	42.04m	137-11	3/22
3	76	Amber LAWLESS	JR	#1Wingate	41.67m	136-9	3/22
4		Judith VAQUERO	JR	#1 Wingate {2	}38.61m	126-8	3/29
5		Sarah WIMPEE	JR	#4 Anderson (S.C.)	36.57m	120-0	3/22
6		Ashley PARRISH	so	#7 Lincoln Memoria	36.38m	119-4	3/21
7		La'miya BLAKE	SR	#10 Mars Hill {2	}35.14m	115-4	3/22
8		Nia ROGERS	SR	#9 UVa-Wise	34.84m	114-4	3/28
9		Morgan REDFEARN	so	#1 Wingate {3	33.58m	110-2	3/22
10		Kylee ALVIS	JR	#7 Lincoln Memoria{2	33.15m	108-9	3/28
			/	a a sa la II a sa sa a sa			
		V	vor	nen's Hammer			
1	22	Andrea PASCUAL RIVERA	SR	#6 Newberry	52.91m	173-7	3/29
1		Andrea PASCUAL		#6 Newberry	52.91m }49.70m	173-7 163-1	3/29 3/29
		Andrea PASCUAL RIVERA	SR	#6 Newberry		163-1	
2		Andrea PASCUAL RIVERA Irma WATSON-PEREZ	SR SR	#6 Newberry {2	}49.70m	163-1	3/29
2		Andrea PASCUAL RIVERA Irma WATSON-PEREZ Amber HOGAN	SR SR SR	#6 Newberry {2	}49.70m 44.27mA	163-1 145-3 142-8	<b>3/29</b> 3/22
2 3 4		Andrea PASCUAL RIVERA Irma WATSON-PEREZ Amber HOGAN Ashley PARRISH	SR SR SR SO	#6 Newberry {2 #6 Newberry {2 #3 Tusculum #7 Lincoln Memoria	}49.70m 44.27mA 43.49m	163-1 145-3 142-8	3/29 3/22 3/28
2 3 4 5		Andrea PASCUAL RIVERA Irma WATSON-PEREZ Amber HOGAN Ashley PARRISH Savannah NIPPA	SR SR SR SO SR	#6 Newberry  #6 Newberry {2  #3 Tusculum  #7 Lincoln Memoria  #2 Lenoir-Rhyne	44.27mA 44.27mA 43.49m 42.03mA 41.53m	163-1 145-3 142-8 137-11	3/29 3/22 3/28 3/22
2 3 4 5 6		Andrea PASCUAL RIVERA Irma WATSON-PEREZ Amber HOGAN Ashley PARRISH Savannah NIPPA Nia ROGERS	SR SR SR SO SR SR	#6 Newberry  #6 Newberry {2  #3 Tusculum  #7 Lincoln Memoria  #2 Lenoir-Rhyne  #9 UVa-Wise	49.70m 44.27mA 43.49m 42.03mA 41.53m 41.41m	163-1 145-3 142-8 137-11 136-3	3/29 3/22 3/28 3/22 3/28
2 3 4 5 6 7		Andrea PASCUAL RIVERA Irma WATSON-PEREZ Amber HOGAN Ashley PARRISH Savannah NIPPA Nia ROGERS Nevaeh KERNS	SR SR SO SR SR JR	#6 Newberry {2 #3 Tusculum #7 Lincoln Memoria #2 Lenoir-Rhyne #9 UVa-Wise #7 Lincoln Memoria{2	49.70m 44.27mA 43.49m 42.03mA 41.53m 41.41m	163-1 145-3 142-8 137-11 136-3 135-11	3/29 3/22 3/28 3/22 3/28 3/21
2 3 4 5 6 7 8		Andrea PASCUAL RIVERA Irma WATSON-PEREZ Amber HOGAN Ashley PARRISH Savannah NIPPA Nia ROGERS Nevaeh KERNS Cate TURNER	SR SR SO SR SR JR SO	#6 Newberry  #6 Newberry {2  #3 Tusculum  #7 Lincoln Memoria  #2 Lenoir-Rhyne  #9 UVa-Wise  #7 Lincoln Memoria{2  #7 Lincoln Memoria{3	49.70m 44.27mA 43.49m 42.03mA 41.53m }41.41m }40.83m	163-1 145-3 142-8 137-11 136-3 135-11 134-0	3/29 3/22 3/28 3/22 3/28 3/21 3/28
2 3 4 5 6 7 8 9		Andrea PASCUAL RIVERA Irma WATSON-PEREZ Amber HOGAN Ashley PARRISH Savannah NIPPA Nia ROGERS Nevaeh KERNS Cate TURNER Sarah WIMPEE Amber LAWLESS	SR SR SR SO SR SR JR JR JR	#6 Newberry  #6 Newberry {2  #3 Tusculum  #7 Lincoln Memoria  #2 Lenoir-Rhyne  #9 UVa-Wise  #7 Lincoln Memoria{2  #7 Lincoln Memoria{3  #4 Anderson (S.C.)	49.70m 44.27mA 43.49m 42.03mA 41.53m }41.41m }40.83m 40.66m	163-1 145-3 142-8 137-11 136-3 135-11 134-0 133-5	3/29 3/22 3/28 3/22 3/28 3/21 3/28 3/22
2 3 4 5 6 7 8 9	53	Andrea PASCUAL RIVERA Irma WATSON-PEREZ Amber HOGAN Ashley PARRISH Savannah NIPPA Nia ROGERS Nevaeh KERNS Cate TURNER Sarah WIMPEE Amber LAWLESS	SR SR SR SO SR SR JR JR JR	#6 Newberry  #6 Newberry {2  #3 Tusculum  #7 Lincoln Memoria  #2 Lenoir-Rhyne  #9 UVa-Wise  #7 Lincoln Memoria{2  #7 Lincoln Memoria{3  #4 Anderson (S.C.)  #1 Wingate  men's Javelin	49.70m 44.27mA 43.49m 42.03mA 41.53m }41.41m }40.83m 40.66m	163-1 145-3 142-8 137-11 136-3 135-11 134-0 133-5	3/29 3/22 3/28 3/22 3/28 3/21 3/28 3/22
2 3 4 5 6 7 8 9	53	Andrea PASCUAL RIVERA Irma WATSON-PEREZ Amber HOGAN Ashley PARRISH Savannah NIPPA Nia ROGERS Nevaeh KERNS Cate TURNER Sarah WIMPEE Amber LAWLESS	SR SR SO SR SR JR JR VO	#6 Newberry  #6 Newberry {2  #3 Tusculum  #7 Lincoln Memoria  #2 Lenoir-Rhyne  #9 UVa-Wise  #7 Lincoln Memoria{2  #7 Lincoln Memoria{3  #4 Anderson (S.C.)  #1 Wingate  men's Javelin	349.70m 44.27mA 43.49m 42.03mA 41.53m 41.41m 40.83m 40.66m 38.87m	163-1 145-3 142-8 137-11 136-3 135-11 134-0 133-5 127-7	3/29 3/22 3/28 3/22 3/28 3/21 3/28 3/22 3/22
2 3 4 5 6 7 8 9 10	53	Andrea PASCUAL RIVERA Irma WATSON-PEREZ Amber HOGAN Ashley PARRISH Savannah NIPPA Nia ROGERS Nevaeh KERNS Cate TURNER Sarah WIMPEE Amber LAWLESS Ally HOLMBERG	SR SR SR SO SR SR JR SO JR JR SO SO	#6 Newberry  #6 Newberry {2  #3 Tusculum  #7 Lincoln Memoria  #2 Lenoir-Rhyne  #9 UVa-Wise  #7 Lincoln Memoria{2  #7 Lincoln Memoria{3  #4 Anderson (S.C.)  #1 Wingate  men's Javelin  #2 Wingate	\$49.70m 44.27mA 43.49m 42.03mA 41.53m \$41.41m \$40.83m 40.66m 38.87m	163-1 145-3 142-8 137-11 136-3 135-11 134-0 133-5 127-7	3/29 3/22 3/28 3/22 3/28 3/21 3/28 3/22 3/22
2 3 4 5 6 7 8 9 10	53	Andrea PASCUAL RIVERA Irma WATSON-PEREZ Amber HOGAN Ashley PARRISH Savannah NIPPA Nia ROGERS Nevaeh KERNS Cate TURNER Sarah WIMPEE Amber LAWLESS Ally HOLMBERG Kiori BUTLER	SR SR SR SO SR SR JR JR SO JR SO SO SO	#6 Newberry  #6 Newberry {2  #3 Tusculum  #7 Lincoln Memoria  #2 Lenoir-Rhyne  #9 UVa-Wise  #7 Lincoln Memoria{2  #7 Lincoln Memoria{3  #4 Anderson (S.C.)  #1 Wingate  men's Javelin  #1 Wingate  #6 Newberry	39.35m 349.70m 44.27mA 43.49m 42.03mA 41.53m 41.41m 40.66m 38.87m	163-1 145-3 142-8 137-11 136-3 135-11 134-0 133-5 127-7	3/29 3/22 3/28 3/22 3/28 3/21 3/28 3/22 3/22 3/22 3/22
2 3 4 5 6 7 8 9 10	53	Andrea PASCUAL RIVERA Irma WATSON-PEREZ Amber HOGAN Ashley PARRISH Savannah NIPPA Nia ROGERS Nevaeh KERNS Cate TURNER Sarah WIMPEE Amber LAWLESS Ally HOLMBERG Kiori BUTLER Braelynn STROUTH	SR SR SO SR SR JR SO JR SO FR SO SO FR	#6 Newberry  #6 Newberry {2  #3 Tusculum  #7 Lincoln Memoria  #2 Lenoir-Rhyne  #9 UVa-Wise  #7 Lincoln Memoria{2  #7 Lincoln Memoria{3  #4 Anderson (S.C.)  #1 Wingate  men's Javelin  #1 Wingate  #6 Newberry  #9 UVa-Wise	39.35m 36.31m 34.42m	163-1 145-3 142-8 137-11 136-3 135-11 134-0 133-5 127-7	3/29 3/22 3/28 3/22 3/28 3/21 3/28 3/22 3/22 3/22 3/29 3/28
2 3 4 5 6 7 8 9 10	53	Andrea PASCUAL RIVERA Irma WATSON-PEREZ Amber HOGAN Ashley PARRISH Savannah NIPPA Nia ROGERS Nevaeh KERNS Cate TURNER Sarah WIMPEE Amber LAWLESS Ally HOLMBERG Kiori BUTLER Braelynn STROUTH Miranda MARR	SR SR SR SO SR JR SO JR SO SO SO FR SR SR	#6 Newberry  #6 Newberry {2  #3 Tusculum  #7 Lincoln Memoria  #2 Lenoir-Rhyne  #9 UVa-Wise  #7 Lincoln Memoria{2  #7 Lincoln Memoria{3  #4 Anderson (S.C.)  #1 Wingate  men's Javelin  #1 Wingate  #6 Newberry  #9 UVa-Wise  #2 Lenoir-Rhyne	39.35m 34.42m 33.17mA	163-1 145-3 142-8 137-11 136-3 135-11 134-0 133-5 127-7 129-1 119-2 112-11 108-10	3/29 3/22 3/28 3/21 3/28 3/21 3/28 3/22 3/22 3/22 3/22 3/22 3/28 3/22
2 3 4 5 6 7 8 9 10	53	Andrea PASCUAL RIVERA Irma WATSON-PEREZ Amber HOGAN Ashley PARRISH Savannah NIPPA Nia ROGERS Nevaeh KERNS Cate TURNER Sarah WIMPEE Amber LAWLESS Ally HOLMBERG Kiori BUTLER Braelynn STROUTH Miranda MARR Alina MUELLER Lyniah KITT Kylee ALVIS	SR SR SR SO SR JR SO JR SO SO SO FR SR SR	#6 Newberry  #6 Newberry {2  #3 Tusculum  #7 Lincoln Memoria  #2 Lenoir-Rhyne  #9 UVa-Wise  #7 Lincoln Memoria{2  #4 Anderson (S.C.)  #1 Wingate  #6 Newberry  #9 UVa-Wise  #6 Newberry  #9 UVa-Wise  #10 Mars Hill  #13 Coker  #7 Lincoln Memoria	39.35m 36.31m 34.42m 32.57m 30.92m 30.01m	163-1 145-3 142-8 137-11 136-3 135-11 134-0 133-5 127-7 129-1 119-2 112-11 108-10 106-10	3/29 3/22 3/28 3/22 3/28 3/21 3/28 3/22 3/22 3/22 3/22 3/22 3/22 3/22
2 3 4 5 6 7 8 9 10 1 2 3 4 5 6	53	Andrea PASCUAL RIVERA Irma WATSON-PEREZ Amber HOGAN Ashley PARRISH Savannah NIPPA Nia ROGERS Nevaeh KERNS Cate TURNER Sarah WIMPEE Amber LAWLESS  Ally HOLMBERG Kiori BUTLER Braelynn STROUTH Miranda MARR Alina MUELLER Lyniah KITT	SR SR SR SO SR SR JR SO JR SO FR SO SO FR SR FR	#6 Newberry  #6 Newberry {2  #3 Tusculum  #7 Lincoln Memoria  #2 Lenoir-Rhyne  #9 UVa-Wise  #7 Lincoln Memoria{2  #4 Anderson (S.C.)  #1 Wingate  #6 Newberry  #9 UVa-Wise  #6 Newberry  #9 UVa-Wise  #10 Mars Hill  #13 Coker  #7 Lincoln Memoria  #1 Wingate	39.35m 36.31m 30.01m 30.01m 39.94m	163-1 145-3 142-8 137-11 136-3 135-11 134-0 133-5 127-7 129-1 119-2 112-11 108-10 106-10 101-6 98-5½ 98-2¾	3/29 3/28 3/28 3/21 3/28 3/21 3/28 3/22 3/22 3/22 3/22 3/22 3/15
2 3 4 5 6 7 8 9 10 1 2 3 4 5 6 7	53	Andrea PASCUAL RIVERA Irma WATSON-PEREZ Amber HOGAN Ashley PARRISH Savannah NIPPA Nia ROGERS Nevaeh KERNS Cate TURNER Sarah WIMPEE Amber LAWLESS Ally HOLMBERG Kiori BUTLER Braelynn STROUTH Miranda MARR Alina MUELLER Lyniah KITT Kylee ALVIS	SR SR SR SO SR SR SO JR SO JR SO SO FR SR SR SR JR	#6 Newberry  #6 Newberry {2  #3 Tusculum  #7 Lincoln Memoria  #2 Lenoir-Rhyne  #9 UVa-Wise  #7 Lincoln Memoria{2  #4 Anderson (S.C.)  #1 Wingate  #6 Newberry  #9 UVa-Wise  #6 Newberry  #9 UVa-Wise  #10 Mars Hill  #13 Coker  #7 Lincoln Memoria  #1 Wingate	39.35m 36.31m 34.42m 32.57m 30.92m 30.01m	163-1 145-3 142-8 137-11 136-3 135-11 134-0 133-5 127-7 129-1 119-2 112-11 108-10 106-10 101-6 98-5½ 98-2¾	3/29 3/28 3/28 3/21 3/28 3/21 3/28 3/22 3/22 3/22 3/29 3/28 3/22 3/25 3/21



# **Conference TFRI Event Summary**



*I ∧* thletic

		1							-		5 4 14 10 00 5 7	55.05.4M. <b>57</b>
							SI	AC			as of 4/1/2025 7	:55:25 AM ET
		W	om	en's 100 Meters					Wom	en'	s 400 Meter Hurdles	
1	25	Jayla KENNEDY	FR	#2 Clark Atlanta	11.77w	(2.3)	3/22	1	4 Nathalia ROWE	SR	#1 Albany State (Ga 1:00.42	3/22
2	29	Cadence CRAY	so	#1 Albany State (Ga	11.81w	(2.8)	3/22	2	58 Macada MCDONALD	SO	#10 Savannah State 1:04.66	3/30
3	43	JaTerralyn HAMILTON	FR	#6 Spring Hill (Ala.)	11.92	(1.6)	3/29	3	Myah THOMPSON	SO	#1 Albany State (Ga{2} 1:07.24	3/29
4	50	Dasia GILYARD	SR	#1 Albany State (Ga{2	} <b>11.96</b> w	(2.3)	3/22	4	Saniya SWAIN	SO	#10 Savannah State {2} 1:07.94	3/22
5	96	D'liyah AUSTELL	SR	#5 Fort Valley State	12.15	(2.0)	3/22	5	Genesis	JR	#2 Clark Atlanta 1:08.04	3/22
6		Xaria BASCOMBE	JR	#4 Benedict	12.21	(0.5)	3/22		WASHINGTON			
6		An'Janae	JR	#3 Tuskegee	12.21	(-1.6)	3/29	6	Kennedy WALKER	SO	, , , , ,	3/15
0		LATCHINSON	65	#7.0 · 1.0 ·	10.05	/2 7)	2/22	7	Caseyona HIGHT		#14 Allen (S.C.) 1:08.71	3/14
8		Skye LIVINGSTON	SR		12.25w	(2.7)	3/30	8	Asia NETTLES	FR		3/29
9		Jeniya LAWRENCE  Morgan GRAHAM	JR FR	#1 Albany State (Ga{3	12.36	(1.7)	3/8 3/22	9	Anyah STEVENSON Paige TURNER	FR JR	#7 Central State 1:10.12 #7 Central State {2}1:10.22	3/30 3/30
10		Ţ.				(1.0)	3/22	10				3/30
	20	Santiona FREEMAN	SR	s 100 Meter Hura #4 Benedict		(2.0)	2/22	1			en's 800 Meters	2/20
1		Briana MADISON		#5 Fort Valley State	14.56 14.80	(1.0)	3/22 <b>3/29</b>	1	Zenay RHANEY  Nathalia ROWE	SR SR	#1 Albany State (Ga 2:18.20 #1 Albany State (Ga{2}2:18.92	<b>3/29</b> 3/8
		Macada MCDONALD		#10 Savannah State	14.84	(1.4)	3/30	3	Akierah WALKER	JR	#3 Tuskegee 2:23.53	3/29
1		Jahkaya MCBURNEY		#3 Tuskegee	14.87	(0.7)	3/29	4	Lailah SELLERS	SO	#2 Clark Atlanta 2:24.47	3/29
5		Genesis		#2 Clark Atlanta	15.05	(0.0)	3/15	5	Cecilia LIGHT	JR	#6 Spring Hill (Ala.) 2:24.56	3/22
3	50	WASHINGTON	5/1	cturk Actured	15.05	()	3/13	6	Anaya MARTIN	SO	#3 Tuskegee {2}2:28.84	3/22
6		Anaiya HOUSEAL	so	#4 Benedict {2	}15.28w	(2.9)	3/29	7	Amaree HAMILTON	JR	#1 Albany State (Ga{3}2:30.07	3/29
7		Saniya SWAIN	so	#10 Savannah State {2	15.58	(1.4)	3/30	8	Termetrius STONE	SR	#1 Albany State (Ga[4] 2:33.23	3/22
8		Amira BROUSSARD	so	#3 Tuskegee {2	15.59	(0.7)	3/29	9	Ja'braisha LANE		#14 Allen (S.C.) 2:34.28	3/8
9		Myah THOMPSON	so	#1 Albany State (Ga	15.64	(0.0)	3/15	10	Azzaria BROWN	JR		3/22
9		Johnasia O'NEAL	so	#8 LeMoyne-Owen	15.64	(0.4)	3/22			om	en's 1500 Meters	,
		W	om	en's 200 Meters				1	Anaya MARTIN	SO		3/22
1	22	An'Janae	JR	#3 Tuskegee	24.15	(0.2)	3/29	2	Zenay RHANEY	SR	_	3/29
		LATCHINSON						3	Lailah SELLERS	so	#2 Clark Atlanta 5:20.13	3/29
		Shantel WILLIAMS	SR		24.72w	(2.2)	3/29	4	Akierah WALKER	JR	#3 Tuskegee {2}5:24.83	3/22
		Cadence CRAY	SO	, ,	24.77	(1.2)	3/8	5	Jamea LINDLEY	FR	#8 LeMoyne-Owen <b>5:25.04</b>	3/22
		JaTerralyn HAMILTON			24.79	(0.8)	3/29	6	Taylor FRANKLIN	FR	#1 Albany State (Ga{2}5:25.83	3/8
	100	Jayla KENNEDY	FR		24.92	(0.1)	3/15	7	Angela BITOK	JR	#12 Edward Waters ( 5:28.19	3/30
6		D'liyah AUSTELL		#5 Fort Valley State	24.94	(0.4)	3/29	8	Azzaria BROWN	JR	#1 Albany State (Ga{3}5:28.46	3/8
6		Anniyah WILLIAMS			24.94	(0.1)	3/15	9	Mercy KWAMBAI	SO	#4 Benedict 5:31.18	3/29
8		Jurnie HEMSLEY  Dasia GILYARD	SR	#7 Central State  #1 Albany State (Ga{2	24.96	(0.9)	3/30	10	Evelyn HERERRA	SO	#6 Spring Hill (Ala.) <b>5:32.59</b>	3/29
9		Kamora TAYLOR		#13 Miles	25.00	(0.1)	3/22 3/15		Wo	ome	n's Steeplechase	
10					25.00	(0.1)	3/13	1	Mariah HUSTON	JR	#7 Central State 12:40.24	3/30
	20			en's 400 Meters #1 Albany State (Ga	EE 70		2/20	2	Chanyah TAYLOR	SO	#7 Central State {2} 14:30.35	3/30
1		Nathalia ROWE	SR JR	-	55.72		3/29	3	Jayda BROOKS	FR	#2 Clark Atlanta 17:59.24	3/15
_		Karon WARREN Dasia GILYARD	SR		56.04		3/29	4	Truth REED	FR	#2 Clark Atlanta {2} 17:59.77	3/15
3		D'liyah AUSTELL		#5 Fort Valley State			3/8 <b>3/29</b>		W	om	en's 5000 Meters	
		Cadence CRAY	SO				3/8	1	Anaya MARTIN	SO	#3 Tuskegee 20:00.39	3/22
6	51	MyRajah RANKIN	SO	_ , , ,	57.73		3/29	2	Taylor FRANKLIN	FR	#1 Albany State (Ga 20:38.86	3/22
7		Anniyah WILLIAMS	JR		37.73		3/15	3	Angela BITOK	JR	#12 Edward Waters ( 21:10.40	3/8
8		Zhakeya HAWKINS		#9 Kentucky State {2			3/29	4	Genesis HARRELL	FR	#3 Tuskegee {2} 21:28.67	3/29
9		Measha JONES		#14 Allen (S.C.)	58.65		3/14	5	Mercy KWAMBAI	SO	#4 Benedict 22:25.54	3/29
10		Zenay RHANEY	SR				3/8	6	Faith CHEMUTAI		#11 Lane <b>22:45.33</b>	3/22
				, , , ,			,	7	Ivyn JEPKOSGEI		#12 Edward Waters ({2}22:49.67	3/8
								8	Shalyah TRESVANT		#3 Tuskegee {3}22:54.80	3/29
								9	Truth REED	FR	#2 Clark Atlanta 26:14.95	3/29

Zori CALDWELL

FR #2 Clark Atlanta

**{2}27:50.39** 







				SI	٩C			as of	4/1/2025	7:55:26 AN	И ET
	Woi	men's 10,000 Meter	'S			W	'om	en's High Jump			
	Taylor FRANKLIN	FR #1 Albany State (Ga	44:23.29	3/22	1	<b>63</b> Aquila KERR	SR	#5 Fort Valley State	1.60m	5-3	3/8
	Wa	omen's 4x100 Relay	,		1	63 Paris MCKINNON	FR	#12 Edward Waters (	1.60m	5-3	3/30
12	Dasia Gilyard,	#1 Albany State (Ga	_	3/29	1	63 Anaiya HOUSEAL	SO	#4 Benedict	1.60m	5-3	3/29
	Cadence Cray,	_			1	<b>63</b> Julianna KERN	SR	#1 Albany State (Ga	1.60m	5-3	3/8
	Taniyah Kelley, Jeniya Lawrence				5	Savannah SPARKS	FR	#13 Miles	1.55m	5-1	3/15
20	Morgan Graham,	#2 Clark Atlanta	47.20	3/29	6	Dalivia MCBRIDE	FR	#5 Fort Valley State{2	2} <b>1.50m</b>	4-11	3/8
30	Jayla Kennedy,	Clark Atlanta	41.20	3/29	6	Karma MOULTRIE	FR	#4 Benedict {2	2} <b>1.50m</b>	4-11	3/2
	Mariah Young,				8	Shynique MCGEE	JR	#2 Clark Atlanta	1.47m	4-9¾	3/2
	Anniyah Williams				9	Jadyn GRAYDON	FR	#2 Clark Atlanta {2	2} <b>1.45m</b>	4-9	3/2
57	Santiona Freeman,	#4 Benedict	48.04	3/22	9	Dariyah WEBB	FR	#8 LeMoyne-Owen	1.45m	4-9	3/2
	Shantel Williams, Xaria Bascombe,				9	De'Shell CARR	JR	#3 Tuskegee	1.45m	4-9	3/2
	Kiara Scott				9	Jazmine WALKER	SO	#1 Albany State (Ga{2	2} <b>1.45m</b>	4-9	3/
72	Kayla Trawick, Kaylin	#13 Miles	48.50	3/15		N	om/	en's Pole Vault			
	Robinson, Savannah			'	1	Ariana SPRINKLE	FR	#6 Spring Hill (Ala.)	2.50m	8-21/2	3/:
	Sparks, Kamora Taylor				2	Abigail REMICK	SR	#6 Spring Hill (Ala.) {2	2} <b>2.30m</b>	7-61/2	3/
01	Amira Broussard,	#3 Tuskegee	48.75	3/29	3	Makenzie BEASLEY	FR	#11 Lane	2.10m	6-10¾	3/1
01	An'Janae Latchinson,	Tuskegee	40.13	3/23		W	om	en's Long Jump			
	De'Shell Carr,				1	60 Morgan GRAHAM	_	#2 Clark Atlanta	5.57mw	18-31/4 (2.8)	3/1
	Jahkaya McBurney				2	69 Measha JONES	JR	#14 Allen (S.C.)	5.54m	18-21/4 (-1.0)	) 3/1
87	Aleczandrea Coffie,	#9 Kentucky State	48.95	3/29	3	84 De'Shell CARR	JR	#3 Tuskegee	5.45m	17-10¾ (0.0	3/2
	Jaaliyah Biggers, Samiyah Rembert,				4	Anyah STEVENSON	FR	_	5.21mw	17-1¼ (2. <mark>5)</mark>	3/3
	MyRajah Rankin				5	Malaya YOUNG	FR	#11 Lane	5.16m	16-11¼ (0.4	1 3/8
93	Briana Madison,	#5 Fort Valley State	49.28	3/22	6	Santiona FREEMAN	SR	#4 Benedict	5.15m	16-10¾ (0.8	3/1
	Ariyah Graham,				7	Tajana SIMS	SO	#8 LeMoyne-Owen	5.11m	16-91/4 (1.0)	3/1
	Bridgette Clarke, D'liyah Austell				8	Jaaliyah BIGGERS	SO	#9 Kentucky State	5.05m	16-7 (1.4)	3/2
95	Nasiya Thomas,	#10 Savannah State	49.53	3/30	9	Katelynn HODGES	SO	#5 Fort Valley State	4.97mw	16-3¾ (3.7)	3/2
93	Aneya Kight, Victoria	"10 Savaillian State	43.33	3/30	10	Kayla TRAWICK	SO	#13 Miles	4.96m	16-3¼ (1.8)	3/29
	Taylor, Samyah Berry					Wo	ome	en's Triple Jump	)		
	#Type!	#12 Edward Waters (	50.75	3/30	1	7 Jada DAVID	SR	#4 Benedict	12.24m	40-2 (1.7)	3/22
)	#Type!	#8 LeMoyne-Owen	50.94	3/22	2	9 Shynique MCGEE	JR	#2 Clark Atlanta	11.96m	39-3 (1.5)	3/1
	Wo	omen's 4x400 Relay	•		3	32 Tiana SMITH	JR	#6 Spring Hill (Ala.)	11.52mv	37-9½ (3.3)	3/1
23	Nathalia Rowe, Dasia	#1 Albany State (Ga	3:51.00	3/29	4	Taniyah KELLEY	SO	#1 Albany State (Ga	10.60m	34-9½ (-0.4)	3/2
	Gilyard, Cadence				5	Dyniah DAVIS		#11 Lane	10.48m	34-4¾ (0.3)	3/
	Cray, Kennedy Simmons				6	Isis LEWIS	JR	#2 Clark Atlanta {2	2} <b>10.33m</b> w	33-10¾ (2.4	3/1
25	Jayla Kennedy,	#2 Clark Atlanta	3:54.31	3/22	7	Saniya SWAIN	so	#10 Savannah State	9.98m	32-9 (-1.0)	3/2
33	Kiyami Zimmerman,	Clark Actanta	3.34.31	3/22	8	Teonia WHITELOW	JR	#11 <b>Lane</b> {2	2} <b>9.73mw</b>	31-111/4 (2.1	3/8
	Karon Warren,				9	Tejanae LIPTON	so	#14 Allen (S.C.)	9.25m	30-41/4 (-1.1	) 3/1
	Anniyah Williams	_					Nor	nen's Shot Put			
88	Amira Broussard, Asia Nettles, Jahkaya McBurney, Akierah	#3Tuskegee	4:09.18	3/22	1	30 Diamond RICHARDSON		#5 Fort Valley State	13.17m	43-21/2	3/
	Walker				2	<b>67</b> Yassmine CHAMBERS	JR	#4 Benedict	12.68m	41-71/4	3/2
	Azaniah White,	#5 Fort Valley State	4:15.07	3/22	3	Daneika WILLIAMSON	JR	#4 Benedict {2	2} <b>11.88m</b>	38-11¾	3/2
	Dalivia McBride,				4	Jayme REDMOND	SO	#2 Clark Atlanta	11.78m	38-7¾	3/
	Katelynn Hodges, D'liyah Austell				5	Cierra CRUSOE	so	#8 LeMoyne-Owen	11.59m	38-1/4	3/2
	Ferrin Westry,	#6 Spring Hill (Ala.)	4:23.93	3/29	6	Mykhayla CARROLL	JR	#1 Albany State (Ga	11.48m	37-8	3/
	JaTerralyn Hamilton,	"~ Spring fill (Ald.)	7.23.33	3/23	7	Paris STANTON	SR	#4 Benedict {3	3} <b>11.47m</b>	37-7¾	3/1
	Mariam Cosky, Lydia				8	Janih'ya CAMPBELL	FR	#2 Clark Atlanta {2	2} <b>11.28m</b>	37-1/4	3/
	Hamilton				9	Desire' POOLE	JR	#9 Kentucky State	11.12m	36-53/4	3/29
					9	Desire FOOLL	JI	"5 Rentucky State	11.12111	30 374	٠,



# **Conference TFRI Event Summary**



**Athletic** 

SIAC

			Wo	men's Discus	
1	20	Diamond	SR	#5 Fort Valley State 45.90m 150-7	3/22
		RICHARDSON			
2	38	Yassmine CHAMBERS	JR	#4 Benedict 44.03m 144-6	3/29
3		Desire' POOLE	JR	#9 Kentucky State <b>39.17m</b> 128-6	3/29
4		Jada JOSHUA	SO	#8 LeMoyne-Owen 38.18m 125-3	3/15
5		Mykhayla CARROLL	JR	#1 Albany State (Ga 37.76m 123-11	3/15
6		Dae'Janae HANNAH	SO	#2 Clark Atlanta 37.27m 122-4	3/15
7		Daneika WILLIAMSON	JR	#4 Benedict {2} 37.20m 122-1	3/29
8		Jacky BELTRAN	SO	#8 LeMoyne-Owen {2} <b>35.08m</b> 115-1	3/15
9		Cierra CRUSOE	SO	#8 LeMoyne-Owen {3} <b>33.82m</b> 111-0	3/15
10		Janih'ya CAMPBELL	FR	#2 Clark Atlanta {2} 33.74m 110-9	3/15
		U	Von	nen's Hammer	
1	51	Diamond RICHARDSON	SR	#5 Fort Valley State 49.90m 163-9	3/22
2		Mykhayla CARROLL	JR	#1 Albany State (Ga 46.02m 151-0	3/22
3		Paris STANTON	SR	#4 Benedict 44.80m 147-0	3/29
4		Yassmine CHAMBERS	JR	#4 Benedict {2}42.59m 139-9	3/15
5		Jayme REDMOND	SO	#2 Clark Atlanta 41.26m 135-5	3/9
6		Danielle WILSON	JR	#3 Tuskegee 40.83m 134-0	3/22
7		Daneika WILLIAMSON	JR	#4 Benedict {3}40.32m 132-4	3/29
8		Janih'ya CAMPBELL	FR	#2 Clark Atlanta {2} 36.49m 119-9	3/29
9		Dae'Janae HANNAH	SO	#2 Clark Atlanta {3} <b>35.15m</b> 115-4	3/9
10		Matealia HARPER	JR	#3 Tuskegee {2} 33.38m 109-6	3/22
			Wo	men's Javelin	
1	22	Zaniya RUSH	FR	#6 Spring Hill (Ala.) <b>42.90m</b> 140-9	3/1
2		Shynique MCGEE	JR	#2 Clark Atlanta 32.92m 108-0	3/29
3		Ariyah GRAHAM	FR	Fort Valley State 32.16m 105-6	3/8
4		Danielle WILSON	JR	#3 Tuskegee 31.71m 104-1	3/29
5		Serenity MITCHELL	FR	#3 Tuskegee {2} <b>31.50m</b> 103-4	3/29
6		Matealia HARPER	JR	#3 Tuskegee {3}31.14m 102-2	3/22
7		Claudia BILLEDEAUX	SO	#6 Spring Hill (Ala.) {2} <b>29.28m</b> 96-¾	3/15
8		Ariana SIMMONS	SO	#9 Kentucky State 28.35m 93-1/4	3/29
9		Aliyah JACKSON	JR	#2 Clark Atlanta {2}27.95m 91-8½	3/29
10		Tania HALL	SR	#5 Fort Valley State{2}27.77m 91-1½	3/8
		W	ome	en's Heptathlon_	
1	43	Shynique MCGEE	JR	#2 Clark Atlanta 3,732	3/29
2	79	Danielle THOMPSON	SO	#2 Clark Atlanta {2} <b>2,699</b>	3/29
3	82	Tyloni BAILEY	JR	#1 Albany State (Ga 2,595	3/29
3	82	Julianna KERN	SR	#1 Albany State (Ga 2,595	3/29
5	85	Jadyn GRAYDON	FR	#2 Clark Atlanta {3}2,437	3/29
6	86	Bailey ONEAL	SO	#1 Albany State (Ga{3}2,211	3/29



10

Nina RICHARDSON

#### **USTFCCCA NCAA Division II Outdoor Track & Field**

SR #1 Embry-Riddle (F\{2\}1:00.16

# **Conference TFRI Event Summary**





					Sun	shi	ine			as of	4/1/2025 7:5	5:26 AM ET
	V	Vom	en's 100 Meters					Wom	en's	400 Meter Huro	lles	
1	Shenya O'CONNELL	SR		2.23 (1.	7) 3/8	1	8	Allie MURPHY	JR	#2 Tampa	1:00.71	3/22
2	Mira AKAN	FR	#3 Lynn 12	2.24 (1.5	9) 2/28	2	26	Molly MORRIS	FR	#2 Tampa {2	2}1:02.60	3/22
3	Michala DANIELS	JR	#1 Embry-Riddle (F{2}12	2.36 (1.5	<b>3/28</b>	3	35	Kate CARTER	FR	#2 Tampa {3	3}1:03.29	3/22
4	Molly MORRIS	FR	#2 Tampa 12	.44 (0.0	o) <b>3/30</b>	4	45	Mira AKAN	FR	#3 Lynn	1:04.00	3/22
5	Chloe GREEN	so	#2 Tampa {2} <b>12</b>	.57 (1	1) 3/22	5	89	Lindsey KOWNICK	SO	#2 Tampa {4	1}1:05.88	3/30
6	Emma SMITH	FR	#3 Lynn {2}12	2.60 (1.5	9) 2/28	6	95	Kylie DAVIS	FR	#1 Embry-Riddle (F	1:06.03	3/22
7	Tessa BRAY	FR	#3 Lynn {3}12	2.61 (1.5	9) 2/28	7		Jaelynn ROSARIO	FR	#6 Barry	1:10.49	3/29
8	Sarah MARTINEZ	so	#2 Tampa {3}12	2.64 (0.5	9) 2/22	8		Brooke BOND	JR	#3 Lynn {2	2}1:11.32	2/22
9	Alexandria KEY	FR	#6 Barry 12	.69 (1.	9) 2/28	9		Davyn DREIBELBIS	so	#3 Lynn {3	3} <b>1:12.65</b>	3/8
10	Allie MURPHY	JR	#2 Tampa {4} 12	2.72 (0.4	4) 3/30	10	)	Sydney CASH	JR	#1 Embry-Riddle (FI	2}1:14.92	3/22
	Wom	en's	100 Meter Hurdle	s				И	/om	en's 800 Meters		
1 45	5 Allie MURPHY	JR	#2 Tampa 14	. <b>61</b> (1.	6) 3/22	1	20	Taylor ROTH	SO	#1 Embry-Riddle (F	2:10.69	3/28
2 60	Molly MORRIS	FR	#2 Tampa {2}14	.76w (2.2	2) 3/22	2	24	Kendra KRUEGER	SO	#2Tampa	2:11.20	3/22
3 <b>95</b>	5 Kate CARTER	FR	#2 Tampa {3} 15	.03w (2.2	2) 3/22	3	54	Allegra TRINER	FR	#1 Embry-Riddle (F {2	2}2:14.72	3/8
4	Helena HUYKE	JR	#1 Embry-Riddle (FI 15	. <b>22</b> (0	5) 3/8	4	55	Jill THORNING	so	#4 Nova Southeaste	2:14.75	2/28
5	Dejah SAUNDERS	SR	#1 Embry-Riddle (F(2)15	<b>5.25</b> (0	1) 3/8	5	71	Bella BUTLER	so	#4 Nova Southeast (2	2}2:16.10	3/22
6	Lindsey KOWNICK	SO	#2 Tampa {4} 15	<b>5.27</b> (-0.	.3) 3/30	6	89	Amberleigh	SR	#7 Palm Beach Atla	2:17.18	3/22
7	Michala DANIELS	JR	#1 Embry-Riddle (F{3}15	i.34 (0	1) 3/8			SORENSEN				
8	Mira AKAN	FR		<b>5.49</b> (0		7	91	Eden TOAL	SR	#4 Nova Southeast (	3} <b>2:17.33</b>	2/28
9	Brooklyn GOULD	SR		<b>.66</b> (0.1		8		Dominyka	SR	#7 Palm Beach Atla {2	2}2:18.46	3/22
10	Kylie DAVIS	FR						PETRASKAITE				
	,	Vom	en's 200 Meters		,	9		Hannah DIETE	FR		2}2:18.57	3/22
1	Shenya O'CONNELL	SR		i.30 (-0.	.2) 3/28	10	)	Nithya CHUMMAR	SR	, , ,		3/8
2	Liora BEST	FR			-, -				ome	en's 1500 Meters		
3	Sativa JAMES	FR			- /	1	23	Jill THORNING	SO		4:31.80	2/28
4	Sarah MARTINEZ	SO		<b>6.62</b> (0.8		2	58	Kendra KRUEGER	SO	#2Tampa	4:38.54	2/22
5	Mira AKAN	FR		6.69 (1.2	. ,	3	68	Campbell CALDWELL	JR	#2 Tampa {2	<u>2</u> } <b>4:39.92</b>	3/22
6	Tessa BRAY		#3 Lynn {2}25		-,-	4	69	Eden TOAL	SR	#4 Nova Southeaste{2	<u>2</u> } <b>4:40.06</b>	2/22
7	Lillian HICKS	SR	#2 Tampa {2}26			5	89	Amberleigh	SR	#7 Palm Beach Atla	4:42.55	3/22
8	Emma SMITH			i.09w (3				SORENSEN				
9	Kate CARTER		#2 Tampa {3}26		-1			Emma MUSSANTE	SR	#5 Florida Southerr	4:43.35	3/7
10	Chloe GREEN		#2 Tampa {4}26			7		Caitlin BEERY	JR	#5 Florida Southerr{2		3/22
10	Allie MURPHY	JR				8		Mackenzie KELLER	JR			3/8
10				.25 (6	-/ 2/22	9		Molly DEMARZO			3}4:48.00	3/22
1 50	Liora BEST	VOM FR	en's 400 Meters	. 62	2/0	10	)	Jessica LOMBARDO		#3 Lynn	4:48.42	3/8
	Allie MURPHY			i.63 '.15	3/8 3/22			Wo		n's Steeplechas		
	Sativa JAMES							Emily TUBBS		#1 Embry-Riddle (F	11:49.40	3/8
3		FR		.93	3/8	2	71	Bella ASCONE		#4 Nova Southeaste	11:53.44	3/22
4	Lillian HICKS	SR			3/30	3		Jessica LOMBARDO	FR	#3 Lynn	12:24.36	2/28
5	Emma SMITH		•	.43	3/8	4		Maggie RAGSDALE	SO	#4 Nova Southeaste{2	2}12:38.22	3/8
6	Marielle CLAYTON		#2 Tampa {3}59		2/22	5		Julian STANISH	FR	#6 Barry	13:26.14	3/8
7	Kate CARTER		#2 Tampa {4}59		3/30	6		Hope BRITTENHAM	FR	#6 Barry {2	2}14:25.33	3/8
8	Tatum LUNSFORD		#2 Tampa {5}59		3/30							
9	Bella BUTLER	50	#4 Nova Southeast {2}1:	00.06	3/8							

3/8



# **Conference TFRI Event Summary**



as of 4/1/2025 7:55:26 AM ET

**/**thletic

L							Sun	shi	ne	
		Wa	ome	n'	s 5000 Meters					
	22	Emma MUSSANTE	SR		Florida Southerr	16:57.11	2/22	1	43	Liora Best, Taylor
	25	Olivia HARP	SR		Tampa	16:59.83	3/28			Roth, Allegra Trine
	30	Campbell CALDWELL	JR	#2	Tampa {2	2}17:02.13	2/22			Nina Richardson
		Jill THORNING	SO		Nova Southeaste	17:02.84	2/22	2	51	Molly Morris, Kate
	43	Emily KRINEY	JR	#2	Tampa {3	3}17:17.31	3/22			Carter, Lillian Hick Allie Murphy
		Ellie FLUMAN	SR		Florida Southerr{2	•	2/22	3	66	Alijah Giustino,
	71	Lindsey VOLKMAN	so			1}17:40.43	3/7	3	•	Emma Smith,
	88	Grace REED	SO		Florida Southerr{	3}17:47.49	3/7			Angelina Howard,
		Rachel	JR		Florida Southerr{		3/7			Mira Akan
		HOCKENBERRY				,	-,	4	73	Sativa James, Kay
) !	93	Molly DEMARZO	SO	#2	Tampa {5	<b>17:50.03</b>	3/7			Wommack, Bella Butler, Jennifer
		Wo	mei	n's	10,000 Meter	'S				Greenfield
ı	11	Campbell CALDWELL	JR		Tampa	35:25.31	3/28	5		Caitlin Beery, Flav
		Emma MUSSANTE	SR		Florida Southerr	36:00.69	3/28			Almeida, Lylah
	34	Mya STAM	SR	#5	Florida Southerr{2	2}37:08.78	3/28			Mattingly, Jinia Johnson
		Ellie FLUMAN	SR	#5	Florida Southerr{3	3}37:31.64	3/28	6		
5	54	Leena SAIDI	SR		Nova Southeaste		3/22	О		Sadie Nordmeyer, Nella Petersen,
	58	Emma PFEIFFER	SO	#5	Florida Southerr{	1}38:17.98	3/22			Dominyka
	94	Kendall MATHIS	JR		Embry-Riddle (F		3/22			Petraskaite, Hann
: !	96	Kira CASANE	FR		Florida Southerr{5		3/22			Atwell
		Meghan MCNABB	SR		Nova Southeast (2	•	3/22			
					s 4x100 Relay			1	27	Jade TCHOUAWO
	61	Michala Daniels,	JIIIC		Embry-Riddle (F		3/8			NAYAP
	-	Shenya O'Connell,			Embry Riddle (1	40.13	3/0	2		Megan GRANT
		Liora Best, Nina								
		Richardson						1		Leilani SPRUILL
. (	69	Marielle Clayton,		#2	Tampa	48.38	3/7	2		Madeline AMPLEM
		Sarah Martinez, Lillian Hicks, Kate								
		Carter						1		Sierra COWARD
	76	Emma Smith, Mira		#3	Lynn	48.54	2/28			
		Akan, Tessa Bray,					•	1	3	Mikaela MILES
		Alijah Giustino								
		Kaylee Brushaber,		#4	Nova Southeaste	51.10	2/22	1		Sierra COWARD
		Mackenzie Wommack, Indica						2		Anaya SHRIDER
		James, Melissa						3		Jaelynn ROSARIO
		Mitjans						4		Emilia OLIVIERI
								4		RAMOS
								5		Sarah BAZILE
								1	F 7	Madison MORRIS
								1	51	Madison MORRIS

111	iie			as 01	4/1/2023	1.33.20 AN	1 - 1
		W	ome	en's 4x400 Relay	,		
1	43	Liora Best, Taylor Roth, Allegra Triner, Nina Richardson		#1 Embry-Riddle (F	3:56.66		3/8
2	51	Molly Morris, Kate Carter, Lillian Hicks, Allie Murphy		#2 <mark>Tampa</mark>	3:58.23		3/30
3	66	Alijah Giustino, Emma Smith, Angelina Howard, Mira Akan		#3 Lynn	4:02.59		2/28
4	73	Sativa James, Kayla Wommack, Bella Butler, Jennifer Greenfield		#4 Nova Southeaste	4:04.69		2/28
5		Caitlin Beery, Flavia Almeida, Lylah Mattingly, Jinia Johnson		#5 Florida Southern	4:11.60		3/7
6		Sadie Nordmeyer, Nella Petersen, Dominyka Petraskaite, Hannah Atwell		#7 Palm Beach Atla	4:20.33		2/22
		И	/om	en's High Jump			
1	27	Jade TCHOUAWOU NAYAP	FR	#1 Embry-Riddle (F	1.65m	5-5	3/8
2		Megan GRANT	SO	#1 Embry-Riddle (FI{	2} <b>1.55m</b>	5-1	3/8
		V	Von	en's Pole Vault			
1		Leilani SPRUILL	FR	#1 Embry-Riddle (F	3.01m	9-101/2	3/8
2		Madeline AMPLEMAN	FR	#1 Embry-Riddle (F {	2} <b>2.56m</b>	8-43/4	3/8
		M	lom	en's Long Jump			
1		Sierra COWARD	SR	#1 Embry-Riddle (F	5.13m	16-10 (0.4)	3/28
_				-			3/20
				en's Triple Jump		41 22/ /2 01	2/20
1	3	Mikaela MILES	JR	#1 Embry-Riddle (F	12.59m	41-3¾ (2.0)	3/28
				nen's Shot Put	_		
1		Sierra COWARD	SR		12.10m	39-8½	3/8
2		Anaya SHRIDER	FR	#1 Embry-Riddle (FI{2		32-10½	3/8
3		Jaelynn ROSARIO	FR	#6 Barry	7.92m	26-0	3/8
4		Emilia OLIVIERI RAMOS	JR	#3Lynn	7.25m	23-9½	3/8
5		Sarah BAZILE	FR	#6 Barry {2	2} <b>6.48m</b>	21-31/4	3/8
			Wa	omen's Discus			
1	57	Madison MORRIS	SR	#1 Embry-Riddle (F	42.68m	140-1	3/28
2		Anaya SHRIDER	FR	#1 Embry-Riddle (F	2} <b>36.53m</b>	119-10	3/22
3		Ally FUGATE	FR	#1 Embry-Riddle (F	3} <b>27.86m</b>	91-5	3/8
			Wor	nen's Hammer			
1	17	Kirsten ROLLE	SR	#1 Embry-Riddle (F	53.80m	176-6	3/28
2		Madison MORRIS	SR	#1 Embry-Riddle (F\{	2} <b>42.42m</b>	139-2	3/8
3		Hailey BRUCE	so	#1 Embry-Riddle (F	3} <b>38.29m</b>	125-8	3/8
4		Ally FUGATE	FR	#1 Embry-Riddle (F {-	4} <b>32.65m</b>	107-2	3/8
5		Anaya SHRIDER	FR	#1 Embry-Riddle (F	5} <b>31.56m</b>	103-7	3/8



**Conference TFRI Event Summary** 

WOMEN - 2025 Checkpoint #1, April 1



#### Sunshine

	Women's Javelin													
1	12	Maxime KIRSCHNER	SR	#1	Embry-Riddle (Fl 46.45m	152-5	3/28							
2	19	Hailey BRUCE	SO	#1	Embry-Riddle (F {2}43.73m	143-6	3/28							
3	89	Sierra COWARD	SR	#1	Embry-Riddle (F {3}36.74m	120-7	3/28							
4		Barrett CUTSHALL	SO	#1	Embry-Riddle (F {4}34.08m	111-10	3/8							