

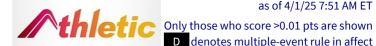
**JAV** 

30

Maggie SALSBURY

#### **USTFCCCA NCAA Division II Outdoor Track & Field**

# **National TFRI Team Summary**



as of 4/1/25 7:51 AM ET denotes multiple-event rule in affect

#### WOMEN - 2025 Checkpoint #1, April 1

**Pittsburg State** MIAA

#### unch

LW: 1

		MIAA						LVV	: 1
Event	NQR	Athlete	Yr	Season	Qual. Best	Date	Pl. Pts.	Bonus	TOTAL
Scored be	sts con	ne from CURRENT qualifying se	easo	n					
▶ 100m	5	Diandrenique GAINES	SR	11.43	(1.5)	3/28/25	22	1.77	23.77
▶ 100m	40	Kayvon NUBINE	FR	11.90w	(2.2)	3/28/25	0.25	0.00	0.25
▶ 100H	2	Kayvon NUBINE	FR	13.60w	(2.6)	3/28/25	28	3.00	31.00
▶ 100H	9	Blakelee WINN	SR	13.98w	(2.6)	3/28/25	14	1.15	15.15
▶ 100H	17	Isabelle PETERS	SR	14.20w	(2.6)	3/28/25	4.5	0.51	5.01
▶ 200m	9	Diandrenique GAINES	SR	23.61w	(3.1)	3/28/25	14	1.09	15.09
▶ 200m	20	Jamiya MORGAN	SR	24.12w	(3.1)	3/28/25	3	0.33	3.33
▶ 400m	24	Jamiya MORGAN	SR	55.62		3/28/25	1	0.34	1.34
▶ 800m	13	Claire BRUENING	SR	2:10.13		3/28/25	8	0.52	8.52
1500m	7	Kate STRADER	SR	4:23.12c	(4:28.77A)	3/22/25	18	1.71	19.71
Steeple	11	Marissa DICK	SR	10:55.52		3/28/25	10	0.96	10.96
▶ 5000m	1	Paige MULLEN	SO	16:11.62		3/28/25	30	3.42	33.42
▶ 5000m	19	Hannah GIBSON	SO	16:52.18		3/28/25	3.5	0.48	3.98
▶ 5000m	40	Lorna RAE PIERCE	FR	17:14.21		3/28/25	0.25	0.00	0.25
4x100	3	Isabelle Peters, Blakelee Winn, Diandrenique Gaines, Kinleigh Hall		45.07		3/28/25	26	3.25	29.25
4x400	33	Diandrenique Gaines, Blakelee Winn, Maggie Salsbury, Payton Phillips		3:53.82		3/28/25	0.55	0.00	0.55
HJ	27	Haila LEAKE	FR	1.65m	5-5	3/28/25	0.85	0.10	0.95
PV	2	Kyla DAVIS	SR	4.17m	13-81/4	3/28/25	28	2.57	30.57
▶ PV	6	Isabelle PETERS	SR	4.07m	13-41/4	3/28/25	20	1.60	21.60
PV	6	Cannon BOOKER	FR	4.07m	13-41/4	3/28/25	20	1.60	21.60
PV	12	Quincey TURNER	FR	3.87m	12-81/4	3/28/25	9	0.53	9.53
LJ	4	Blakelee WINN	SR	6.04m	19-9¾ (1.3)	3/28/25	24	1.88	25.88
<b>▶</b> TJ	20	Kinley SMITH	SO	11.74mw	38-6¼ (2.3)	3/28/25	3	0.34	3.34
▶ SP	24	Abby LASITER	JR	13.57m	44-61/4	3/29/25	1	0.17	1.17
DISC	42	Addison HINTERWEGER	JR	43.87m	143-11	3/29/25	0.2	0.00	0.20
► HT	36	Abby LASITER	JR	51.31m	168-4	3/23/25	0.4	0.00	0.40
▶ HT	43	Addison HINTERWEGER	JR	50.57m	165-11	3/23/25	0.175	0.00	0.18
<b>JAV</b>	6	Olivia VANDERWEIDE	SO	47.26m	155-1	3/23/25	20	1.56	21.56
<b>JAV</b>	15	Gracie RINER	FR	44.95m	147-6	3/29/25	6	0.77	6.77
<b>JAV</b>	23	Blakelee WINN	SR	42.85m	140-7	3/28/25	1.5	0.18	1.68
JAV	26	Shelby SOGAARD	JR	42.00m	137-10	3/29/25	0.9	0.00	0.90

FR **41.27m** 135-5

PITTSBURG STATE TFRI Team Total

3/28/25

0.7 0.00 **0.70** 

348.60

**West Texas A&M Lone Star** 

		Lone Star						LVV	1.0
Event	NQR	Athlete	Yr	Season	Qual. Best	Date	Pl. Pts.	Bonus	TOTAL
Scored bes	ts com	e from CURRENT qualifying se	asoı	n					
▶ 100m	4	Deborah ACHEAMPONG	SO	11.38	(1.6)	3/22/25	24	2.17	26.17
200m	3	Deborah ACHEAMPONG	SO	23.24w	(3.3)	3/22/25	26	2.19	28.19
▶ 400H	9	Temitope ADENUGA	SO	1:00.80		3/22/25	14	1.24	15.24
▶ 400H	12	Asana HAMIDU	JR	1:01.00		3/22/25	9	1.06	10.06
▶ 800m	2	Abigail ABUGIRE	FR	2:04.89		3/29/25	28	2.95	30.95
Steeple	1	Eliette CHAPUT	JR	10:14.50		3/29/25	30	5.12	35.12
▶ 5000m	2	Sarah KOOMSON	SO	16:17.42		3/29/25	28	2.89	30.89
▶ 5000m	3	Naomi ADDO	FR	16:20.01		3/29/25	26	2.65	28.65
▶ 5000m	5	Kalkidan VINCENDEAU	SR	16:25.06		3/29/25	22	2.20	24.20
10,000m	6	Elise LEVEEL	SR	34:45.06		3/29/25	20	1.57	21.57
10,000m	14	Julie LAFARE	JR	35:34.98		3/29/25	7	0.77	7.77
10,000m	21	Lexi MAUL	JR	36:16.03		3/29/25	2.5	0.41	2.91
▶ 4x100	10	Peace Nwaelehia, Leah Belfield, Blessing Akintoye, Deborah Acheampong		46.00		3/29/25	12	1.01	13.01
4x400	3	Asana Hamidu, Peace Nwaelehia, Abigail Abugire, Blessing Akintoye		3:39.12		3/29/25	26	0.35	26.35
HJ	45	Mara ANDRITSCH	FR	1.63m	5-41/4	3/22/25	0.125	0.00	0.13
LJ	22	Kailee BENTON	JR	5.76mw	18-10¾ (2.8)	3/22/25	2	0.38	2.38
TJ	14	Audrey UZOUKWU	SR	11.85mw	38-10½ (2.7)	3/22/25	7	0.54	7.54
<b>SP</b>	15	Jada SEWELL	SR	14.16mA	46-51/2	3/30/25	6	0.90	6.90
<b>SP</b>	48	Meadow GALLENTINE	JR	12.94m	42-51/2	3/22/25	0.05	0.00	0.05
DISC	50	Alexandria TICE	JR	43.02mA	141-2	3/30/25	0.01	0.00	0.01
▶ HT	28	Hope GRAY	JR	51.76m	169-10	3/22/25	0.8	0.00	0.80
▶ HT	38	Meadow GALLENTINE	JR	50.98m	167-3	3/22/25	0.3	0.00	0.30

# **National TFRI Team Summary**



as of 4/1/25 7:51 AM ET

#### WOMEN - 2025 Checkpoint #1, April 1

4

**Grand Valley State** 3 **GLIAC** 

**Fresno Pacific** PacWest

Ariana Vera

I W∙ 15

208.56

LW: 4

		GLIAC						LVV	. 4
Event	NQR	Athlete	Yr	Season	Qual. Best	Date	Pl. Pts.	Bonus	TOTAL
Scored bes	sts com	e from CURRENT qualifying se	aso	n					
100m	34	Taylor KYLE	SR	11.86	(1.5)	3/29/25	0.5	0.00	0.5
100H	10	Brooke BARKOCY	SR	14.00	(1.9)	3/29/25	12	1.07	13.0
100H	39	Destini DORKINS	JR	14.56w	(2.3)	3/29/25	0.275	0.00	0.2
400m	9	Addison WASHLER	SO	54.85		3/29/25	14	1.07	15.0
400m	17	Catherine GUCKENBERGER	SO	55.24		3/29/25	4.5	0.58	5.0
400m	22	Claire NEUMANN	FR	55.59		3/29/25	2	0.36	2.3
400H	24	Destini DORKINS	JR	1:02.51		3/29/25	1	0.27	1.2
800m	10	Lilly ALBERTS	JR	2:08.88		3/29/25	12	0.84	12.8
800m	17	Klaudia O'MALLEY	SR	2:10.51		3/29/25	4.5	0.43	4.9
800m	19	Addison WASHLER	SO	2:10.68		3/29/25	3.5	0.40	3.9
800m	22	Megan POSTMA	FR	2:11.13		3/29/25	2	0.30	2.3
800m	23	Natalie GRABER	SR	2:11.18		3/29/25	1.5	0.29	1.7
800m	26	Maria MITCHELL	JR	2:11.54		3/29/25	0.9	0.21	1.1
1500m	1	Klaudia O'MALLEY	SR	4:18.43		3/29/25	30	3.29	33.2
1500m	3	Natalie GRABER	SR	4:20.92		3/29/25	26	2.45	28.4
1500m	11	Maria MITCHELL	JR	4:26.90		3/29/25	10	0.88	10.8
Steeple	15	Jordyn HOPGOOD	JR	11:02.73		3/29/25	6	0.64	6.6
5000m	28	Maggie O'MALLEY	JR	17:01.58		3/29/25	0.8	0.21	1.0
5000m	39	Annika SANDMAN	FR	17:13.59		3/29/25	0.275	0.00	0.2
5000m	46	Maria WIDMANN	JR	17:24.19		3/29/25	0.1	0.00	0.1
10,000m	8	Anastasia TUCKER	SR	34:59.07		3/29/25	16	1.29	17.2
4x100	7	Catherine Guckenberger, Taylor Kyle, Jayla Graham, Alaina Diaz		45.85		3/29/25	18	1.30	19.3
4x400	13	Catherine Guckenberger, Claire Neumann, Addison Washler, Alaina Diaz		3:45.32		3/29/25	8	0.08	8.0
HJ	20	Heidi NEWHOUSE	FR	1.66m	5-51/4	3/29/25	3	0.24	3.2
HJ	20	Alexis WEBER	SO	1.66m	5-51/4	3/29/25	3	0.24	3.2
PV	10	Brooke BOWERS	FR	3.90m	12-91/2	3/29/25	12	0.66	12.6
SP	10	Mackenzie BOHRER	SR	14.43m	47-41/4	3/29/25	12	1.32	13.3
DISC	1	Erika BEISTLE	SR	60.46m	198-5	3/29/25	30	10.81	40.8
DISC	8	Margaret STEVENSON	SR	48.15m	158-0	3/29/25	16	1.00	17.0
	4	Shelby ULVEN	JR	59.64m	195-8	3/29/25	24	2.68	26.6
HT									

		Pacwest						LVV	: 15
Event	NQR	Athlete	Yr	Season	Qual. Best	Date	Pl. Pts.	Bonus	TOTAL
Scored b	ests coi	me from CURRENT qualifying se	aso	n					
100m	3	Nydia CHANCE	SO	11.30	(0.0)	2/22/25	26	2.90	28.90
▶ 100m	11	Riley ALLEN	FR	11.58	(0.0)	2/22/25	10	0.88	10.88
100m	19	Iyanna FULLER	JR	11.66	(0.0)	2/22/25	3.5	0.54	4.04
100m	22	Ariana VERA	SR	11.71	(0.0)	2/22/25	2	0.40	2.40
100m	23	Shaniya RANDOLPH	SO	11.73	(0.0)	2/22/25	1.5	0.34	1.84
100m	23	Brianna GREEN	SR	11.73w	(2.7)	3/1/25	1.5	0.34	1.84
▶ 100H	6	Brianna GREEN	SR	13.82	(0.8)	2/22/25 D	2	1.77	3.77
▶ 100H	17	Alexis RANGER-DUNBAR	SR	14.20	(2.0)	3/22/25	4.5	0.51	5.01
▶ 100H	38	Avril MENDOZA	FR	14.53w	(3.2)	3/1/25	0.3	0.00	0.30
▶ 200m	21	Nydia CHANCE	SO	24.13	(1.2)	3/29/25	2.5	0.32	2.82
200m	30	Sariyah COPELAND	SR	24.22	(1.2)	3/22/25	0.7	0.23	0.93
▶ 400m	2	Brianna GREEN	SR	53.77		3/29/25	28	3.08	31.08
▶ 400m	12	Kenahdi HASLIP	SO	55.02		3/22/25	9	0.86	9.86
▶ 400m	13	Shaniya RANDOLPH	SO	55.07		3/29/25	8	0.80	8.80
▶ 400m	29	Mikiyla ROYAL	FR	55.90		3/29/25	0.75	0.17	0.92
▶ 400m	37	Ariana VERA	SR	56.18		3/29/25	0.35	0.00	0.35
▶ 400H	1	Brianna GREEN	SR	59.01		3/22/25	30	3.58	33.58
▶ 400H	11	Avril MENDOZA	FR	1:00.98		2/22/25	10	1.08	11.08
▶ 800m	26	Mattie WHIPPLE	FR	2:11.54		3/8/25	0.9	0.21	1.11
1500m	47	Mattie WHIPPLE	FR	4:36.29		3/29/25	0.075	0.00	0.08
4x100	5	Nydia Chance, Brianna Green, Shaniya Randolph, Ariana Vera		45.24		3/1/25	22	2.75	24.75
4x400	4	Sariyah Copeland, Brianna Green, Shaniya Randolph,		3:40.88		3/22/25	24	0.25	24.25

FRESNO PACIFIC TFRI Team Total



# **National TFRI Team Summary**



as of 4/1/25 7:51 AM ET

#### WOMEN - 2025 Checkpoint #1, April 1

5	<b>Azusa Pacific</b>
	Doolllook

I W∙ 3

6	Washburn
•	MIAA



LW: 23
LVV. ZJ

		Pacwest						LVV	: 3
Event	NQR	Athlete	Yr	Season	Qual. Best	Date	Pl. Pts.	Bonus	TOTAL
Scored be	ests con	ne from CURRENT qualifying se	aso	n					
▶ 100m	20	Trinity MILLER	SR	11.70	(1.4)	3/29/25	3	0.42	3.42
▶ 100m	28	Nevaeh WILLIAMS	SO	11.80	(1.4)	3/29/25	0.8	0.14	0.94
▶ 100m	31	Alayna VERNER	SR	11.82	(1.1)	3/29/25	0.65	0.08	0.73
▶ 100H	5	Esther CONDE-TURPIN	JR	13.69	(1.2)	3/29/25	22	2.47	24.47
▶ 200m	18	Trinity MILLER	SR	24.00	(0.7)	2/28/25	4	0.47	4.47
200m	33	Nevaeh WILLIAMS	SO	24.30	(0.8)	3/29/25	0.55	0.14	0.69
▶ 400m	8	Alayna VERNER	SR	54.69		2/28/25	16	1.31	17.31
▶ 400m	30	Olivia ALEXANDRE	SR	55.95		3/29/25	0.7	0.14	0.84
1500m	17	Olivia ALEXANDRE	SR	4:30.22		2/28/25	4.5	0.52	5.02
1500m	31	Jessica KAMPMAN	SR	4:34.20		3/8/25	0.65	0.10	0.75
5000m	9	Jessica KAMPMAN	SR	16:43.15		3/21/25	14	0.98	14.98
4x100	8	Ashanti Perkins, Kiayra Holmes, Nevaeh Williams, Trinity Miller		45.94		3/22/25	16	1.13	17.13
4x400	8	Trinity Miller, Kiayra Holmes, Olivia Alexandre, Alayna Verner		3:43.11		3/29/25	16	0.16	16.16
HJ	3	Eliana SAUNDERS	SR	1.74m	5-81/2	3/22/25	26	2.30	28.30
HJ	8	Nouhayla ERRAHILI	SR	1.71m	5-71/4	3/22/25	16	1.21	17.21
HJ	20	Zania RUFFIN	FR	1.66m	5-51/4	3/8/25	3	0.24	3.24
PV	44	Alexus SALAZAR	FR	3.60m	11-9¾	2/22/25	0.15	0.00	0.15
▶ SP	12	Molly OLSON	SR	14.36m	47-11/2	3/22/25	9	1.15	10.15
▶ SP	19	Esther CONDE-TURPIN	JR	13.71m	44-11¾	3/29/25	3.5	0.34	3.84
DISC	15	Hannah RICHARDSON	JR	46.72m	153-4	3/8/25	6	0.44	6.44
<b>JAV</b>	8	Luisa FISCHER	SR	47.15m	154-8	3/29/25	16	1.50	17.50
JAV	24	Esther CONDE-TURPIN	JR	42.65m	139-11	3/29/25	1	0.12	1.12
<b>JAV</b>	41	Emma HEIN	FR	40.12m	131-8	3/29/25	0.225	0.00	0.23
<b>JAV</b>	42	Molly OLSON	SR	40.07m	131-6	3/8/25	0.2	0.00	0.20
		A	ZUS	A PACI	FIC TFRI	Team Tot	al	19	5.30

Event	NQR	Athlete	Yr	Seasor	n Qual. Best	Date	Pl. Pts.	Bonus	TOTAL
Scored be	ests com	e from CURRENT qualifying se	asoı	n					
▶ 100m	15	Ta'Mijha NICHOLS	SO	11.62	(1.5)	3/28/25	6	0.66	6.66
▶ 100m	37	McKenzie HAYSE	FR	11.89w	(3.1)	3/28/25	0.35	0.00	0.35
▶ 100m	47	Maya PATTISON	JR	11.94	(0.5)	3/28/25	0.075	0.00	0.08
▶ 100H	33	Kaylee JAMES	JR	14.49w	(2.6)	3/28/25	0.55	0.00	0.55
▶ 400m	16	Kereser AUGUSTIN	JR	55.20		3/28/25	5	0.63	5.63
Steeple	3	Eve WEBER	SR	10:42.08	}	3/28/25	26	2.11	28.11
• 4x100	9	Ta'Mijha Nichols, Alyssa Hutcherson, Maya Pattison, McKenzie Hayse		45.99		3/28/25	14	1.03	15.03
▶ PV	2	Isabel DEMARCO	FR	4.17m	13-81/4	3/28/25	28	2.57	30.57
<b>▶</b> PV	12	Reagan HOUSLEY	SO	3.87m	12-81/4	3/28/25	9	0.53	9.53
<b>▶</b> TJ	15	Theresa OSEI	FR	11.84m	38-101/4 (1.7)	3/28/25	6	0.52	6.52
<b>▶</b> SP	32	Adriel HOLLOWAY	JR	13.14m	43-11/2	3/28/25	0.6	0.00	0.60
DISC	2	Ilaria VILLA	JR	51.73m	169-9	3/28/25	28	3.44	31.44
<b>▶</b> HT	10	Paola CASTALDI	SR	55.84m	183-3	3/28/25	12	0.91	12.91
► HT	44	Adriel HOLLOWAY	JR	50.53m	165-10	3/28/25	0.15	0.00	0.15
<b>▶</b> HEPT	3	Naiuri KREIN	JR	5,207		3/28/25	26	3.25	29.25
			W	ASHBU	RN TFRI T	eam Tot	al	17	7.38



# **National TFRI Team Summary**



as of 4/1/25 7:51 AM ET Only those who score >0.01 pts are shown denotes multiple-event rule in affect

#### WOMEN - 2025 Checkpoint #1, April 1

7	<b>U-Mary</b>
•	NSIC

		NSIC						LW	: 16
Event	NQR	Athlete	Yr	Season	Qual. Best	Date	Pl. Pts.	Bonus	TOTAL
Scored b	ests com	e from CURRENT qualifying s	easo	n					
▶ 100m	16	Laila CLEARE	JR	11.64	(1.4)	3/27/25	5	0.60	5.60
▶ 100m	50	Tionce WALROND	SO	11.96	(1.4)	3/27/25	0.01	0.00	0.01
▶ 200m	4	Tionce WALROND	SO	23.31	(0.8)	3/27/25	24	1.95	25.95
▶ 200m	5	Sakena MASSIAH	SR	23.37	(0.8)	3/27/25	22	1.75	23.75
▶ 200m	8	Laila CLEARE	JR	23.55	(0.8)	3/27/25	16	1.22	17.22
▶ 200m	26	Tayen WERNER	FR	24.20	(0.8)	3/27/25	0.9	0.25	1.15
▶ 200m	49	Gabriella APELIAN	FR	24.56	(1.6)	3/27/25	0.025	0.00	0.03
▶ 400m	5	Sakena MASSIAH	SR	54.45		3/27/25	22	1.77	23.77
▶ 400m	21	Tayen WERNER	FR	55.53		3/27/25	2.5	0.40	2.90
▶ 400m	47	Kelescia DOWNES	FR	56.49		3/27/25	0.075	0.00	0.08
▶ 400H	2	Morgan HERTZ	SR	59.83		3/27/25	28	2.44	30.44
▶ 400H	46	Bernadette BELZER	SO	1:04.06		3/27/25	0.1	0.00	0.10
▶ 800m	4	Elizabeth ACHESON	SR	2:05.07c	(2:05.74A)	3/29/25	24	2.82	26.82
▶ 1500m	40	Kristine KALTHOFF	SR	4:35.53c	(4:41.45A)	3/29/25	0.25	0.00	0.25
▶ 5000m	15	Alyssa BECKER	SR	16:48.94	<b>c</b> (17:15.35A)	3/29/25	6	0.65	6.65
4x400	31	Tayen Werner, Gabriella Apelian, Bernadette Belzer, Sakena Massiah		3:52.49		3/27/25	0.65	0.00	0.65
HJ	27	Jerrica PACHL	SR	1.65m	5-5	3/22/25	0.85	0.10	0.95
LJ	18	Anna BRUNO	SO	5.79m	19-0 (1.0)	3/22/25	4	0.48	4.48
				U-MA	RY TFRI 1	eam Tot	al	17	0.79

#### **Central Washington** 8

**GNAC** 

Event	NQR	Athlete	Yr	Seasor	Qual. Best	Date	Pl. Pts.	Bonus	TOTAL
Scored b	ests com	e from CURRENT qualifying se	asoı	n					
▶ 100m	2	E'lexis HOLLIS	SR	11.27w	(2.3)	3/29/25	28	3.17	31.17
▶ 400H	34	Carley HUBER	SR	1:03.17		3/22/25	0.5	0.00	0.50
4x100	4	Elise Hopper, Zoe Gonzales, E'lexis Hollis, Ashlyn Nielsen		45.15		3/29/25	24	3.01	27.01
4x400	21	Donna Marie Harris, Elise Hopper, Carley Huber, Ashlyn Nielsen		3:48.53		3/29/25	2.5	0.02	2.52
HJ	1	Emy NTEKPERE	SO	1.79m	5-101/2	3/29/25	30	4.42	34.42
▶ PV	8	Lauryn MCGOUGH	SO	4.05m	13-31/2	3/29/25	16	1.44	17.44
LJ	11	Emy NTEKPERE	SO	5.91m	19-4¾ (0.3)	3/29/25	2	0.97	2.97
<b>▶</b> TJ	1	Emy NTEKPERE	SO	13.26m	43-6 (0.2)	3/29/25	30	6.38	36.38
<b>▶</b> HT	47	Payton ELENBAAS	SR	50.13m	164-6	3/29/25	0.075	0.00	0.08
HEPT	19	Carley HUBER	SR	4,313		3/8/25	3.5	0.18	3.68
<b>▶</b> HEPT	46	Joy AYODEJI	FR	3,687		3/8/25	0.1	0.00	0.10

**CENTRAL WASHINGTON TFRI Team Total** 

156.28

LW:

#### **Southwest Baptist** 9 GLVC

Event	NQR	Athlete	Yr	Seasor	n Qual. Best	Date	Pl. Pts.	Bonus	TOTAL
Scored b	ests com	e from CURRENT qualifying se	asoı	n					
▶ 200m	2	Collinique FARRINGTON	SR	23.00w	(2.6)	3/29/25	28	3.01	31.01
▶ 200m	6	Stephanique DEAN	JR	23.41w	(2.6)	3/29/25	20	1.61	21.61
▶ 200m	42	Laura DIXON	SO	24.42w	(2.6)	3/29/25	0.2	0.02	0.22
▶ 400m	38	Brianna LORD	SO	56.22		3/22/25	0.3	0.00	0.30
4x100	2	Stephanique Dean, Brianna Lord, Laura Dixon, Collinique Farrington		45.00		3/29/25	28	3.45	31.45
▶ 4x400	2	Stephanique Dean, Collinique Farrington, Brianna Lord, Laura Dixon		3:39.04		3/29/25	28	0.35	28.35
<b>JAV</b>	5	Alexis O'FARRELL	JR	47.67m	156-5	3/29/25	22	1.78	23.78
<b>JAV</b>	9	Savannah MANTHEY	SO	47.06m	154-5	3/29/25	14	1.46	15.46
		SOUTHW	/EST	T BAPT	IST TFRI 1	eam Tota	al	15	2.18



# **National TFRI Team Summary**



as of 4/1/25 7:51 AM ET

#### WOMEN - 2025 Checkpoint #1, April 1

**Oklahoma Baptist** 10 GAC

43

۸1.	 2	

		0/10						L V V	. 55
Event	NQR	Athlete	Yr	Seasor	Qual. Best	Date	Pl. Pts.	Bonus	TOTAL
Scored be	sts cor	ne from CURRENT qualifying s	easo	n					
▶ 100H	19	Valerie OLSON	SR	14.21	(-0.4)	3/29/25	3.5	0.49	3.99
▶ 200m	24	Valerie OLSON	SR	24.19	(1.4)	3/29/25	1	0.26	1.26
▶ 10,000m	5	Sophia STRANGE	SR	34:33.68		3/28/25	22	1.88	23.88
4x100	19	Asia Foster, Delaney Riekert, Deja Rose, Olivia Tate		46.24		3/29/25	3.5	0.56	4.06
4x400	32	Delaney Riekert, Olivia Tate, Mary McKey, Asia Foster		3:53.59		3/29/25	0.6	0.00	0.60
HJ	2	Jamora HORACE	JR	1.77m	5-9¾	3/29/25	28	3.57	31.57
LJ	6	Anisha HENDERSON	SR	6.01mw	19-8¾ (3.6)	3/29/25	20	1.67	21.67
<b>SP</b>	21	Altyn BARTLEY	so	13.65m	44-91/2	3/29/25	2.5	0.27	2.77
DISC	10	Jade BYRD	SR	48.02m	157-7	3/23/25	12	0.92	12.92
► HT	19	Jade BYRD	SR	53.56m	175-9	3/29/25	3.5	0.35	3.85
▶ HT	48	Altyn BARTLEY	SO	50.12m	164-5	3/29/25	0.05	0.00	0.05
HEPT	2	Valerie OLSON	SR	5,428		3/29/25	28	4.49	32.49
		OKLAH	OM	A RAPT	IST TERI 1	eam Tot	al	13	9 11

34

#### **Texas A&M-Kingsville** 11 **Lone Star**

LW:	45

Event	NQR	Athlete	Yr	Season	Qual. Best	Date	Pl. Pts.	Bonus	TOTAL
Scored be	sts come	from CURRENT qualifying se	aso	n					
▶ 200m	10	Cynai CHRISTOPHER	SR	23.62w	(4.0)	3/22/25	12	1.07	13.07
▶ 200m	43	Oneika BRISSETT	FR	24.43w	(2.8)	3/29/25	0.175	0.00	0.18
▶ 400m	49	Jazmine MILLER	JR	56.56		3/29/25	0.025	0.00	0.03
▶ 10,000m	20	Ivanova YANES	JR	36:09.64		3/29/25	3	0.46	3.46
HJ	3	Madison ALEGRIA	SR	1.74m	5-81/2	3/29/25	26	2.30	28.30
HJ	10	Afaf BENHADJA	SO	1.70m	5-7	3/8/25	12	0.92	12.92
HJ	10	Madison RAMOS	JR	1.70m	5-7	3/22/25	12	0.92	12.92
LJ	13	Afaf BENHADJA	SO	5.90mw	19-41/4 (3.5)	3/22/25	8	0.91	8.91
<b>▶</b> LJ	18	Jazmin RAY	SR	5.79mw	19-0 (2.5)	3/29/25	4	0.48	4.48
LJ	25	Madison ALEGRIA	SR	5.70mw	18-8½ (3.2)	3/22/25	0.95	0.17	1.12
<b>▶</b> TJ	2	Jazmin RAY	SR	12.73mw	41-9¼ (3.1)	3/29/25	28	3.71	31.71
<b>SP</b>	20	Karina ALVAREZ	SO	13.69m	44-11	3/29/25	3	0.32	3.32
<b>▶</b> SP	26	Devon WILLIAMS	SR	13.39m	43-111/4	3/8/25	0.9	0.00	0.90
SP	34	Kaylea DEMETRIUS	SO	13.07m	42-10¾	3/8/25	0.5	0.00	0.50
DISC	8	Devon WILLIAMS	SR	48.15m	158-0	3/22/25	16	1.00	17.00
		TEXAS A&M	-KI	NGSV <u>IL</u>	LE TFRI 1	eam T <u>ot</u> a	al	13	8.81

# **Cal State San Bernardino**

		CCAA						L١	V:
Event	NQR	Athlete	Yr	Seasor	Qual. Best	Date	Pl. Pts.	Bonus	TOTAL
Scored be	sts con	ne from CURRENT qualifying se	aso	n					
100m	7	Amari WEATHERFORD	SR	11.49w	(2.1)	3/28/25	18	1.41	19.41
▶ 100m	10	Hailey HUNT	SR	11.56	(1.5)	3/22/25	12	1.00	13.00
100m	29	Alexandra ACKERMAN	SR	11.81	(1.5)	3/22/25	0.75	0.11	0.86
▶ 200m	6	Amari WEATHERFORD	SR	23.41	(1.2)	3/22/25	20	1.61	21.61
200m	14	Hailey HUNT	SR	23.79	(1.2)	3/22/25	7	0.70	7.70
▶ 400m	6	Alexis WHITE	SR	54.67		3/22/25	20	1.35	21.35
Steeple	27	Jordan DENNERT	SO	11:18.54		3/28/25	0.85	0.12	0.97
4x100	6	Alexandra Ackerman, Coryssa Hope, Amari Weatherford, Hailey Hunt		45.26		3/22/25	20	2.69	22.69
4x400	6	Prishencia Nnoham, Coryssa Hope, Amari Weatherford, Alexis White		3:41.95		3/22/25	20	0.20	20.20
<b>SP</b>	17	Gianna FRANK	FR	13.79m	45-3	3/22/25	4.5	0.44	4.94
		CAL STATE SAN	DED	MADDI	NO TEDI	Toam Tota	~!	12	2 72



# **National TFRI Team Summary**



as of 4/1/25 7:51 AM ET

#### WOMEN - 2025 Checkpoint #1, April 1

Angelo State **13** 

5

	L	one Star						LW	l: 8
Event	NQR	Athlete	Yr	Season	Qual. Best	Date	Pl. Pts.	Bonus	TOTAL
Scored be	sts come	from CURRENT qualifying se	aso	n					
▶ 100H	33	Maricia SPENCE	SR	14.49	(0.3)	3/8/25	0.55	0.00	0.55
▶ 400H	22	Shackelia GREEN	JR	1:02.11		3/8/25	2	0.44	2.44
▶ 400H	28	Kaylee PRICE	FR	1:02.80		3/22/25	0.8	0.14	0.94
▶ 400H	33	Lainey JERNIGAN	FR	1:03.00		3/22/25	0.55	0.06	0.61
Steeple	38	Mary BROWN	SR	11:27.01		3/22/25	0.3	0.00	0.30
▶ 4x100	25	Maricia Spence, Shackelia Green, Alliyah Harrison, Kylie Frush		46.71		3/22/25	0.95	0.00	0.95
4x400	25	Shackelia Green, Maricia Spence, Lainey Jernigan, Kylie Frush		3:51.23		3/29/25	0.95	0.00	0.95
HJ	27	Kylyie PADEN	JR	1.65m	5-5	3/8/25	0.85	0.10	0.95
PV	9	Kylyie PADEN	JR	3.96m	12-11¾	3/8/25	14	0.91	14.91
PV	50	Camryn BARROS	SR	3.55m	11-7¾	3/8/25	0.01	0.00	0.01
LJ	10	Kylie FRUSH	JR	5.93m	19-5½ (1.0)	3/8/25	12	1.11	13.11
<b>▶</b> LJ	45	Maggie MORALES	JR	5.61m	18-5 (1.0)	3/8/25	0.125	0.00	0.13
<b>▶</b> TJ	19	Kylie FRUSH	JR	11.78mw	38-7¾ (3.5)	3/8/25	3.5	0.41	3.91
<b>▶</b> TJ	39	Maggie MORALES	JR	11.46m	37-7¼ (1.4)	3/8/25	0.275	0.00	0.28
<b>SP</b>	6	Fedra FLORENTIN	SR	14.57m	47-9¾	3/22/25	20	1.66	21.66
▶ SP	43	Kamryn WILLIAMS	SO	13.02m	42-8¾	3/8/25	0.175	0.00	0.18
DISC	24	Tiamara HILL-JOHNSON	SR	45.69m	149-11	3/8/25	1	0.14	1.14
▶ HT	3	Marie SCHULER	JR	60.01m	196-11	3/8/25	26	2.93	28.93
▶ HT	12	Esma PAJT	JR	55.13m	180-11	3/8/25	9	0.71	9.71
JAV	4	Federica DOZIO	FR	48.69m	159-9	3/29/25	24	2.33	26.33
		AN	IGE	LO STA	TE TFRI 1	Team Tot	al	12	7.97

Lewis **GLVC** 

			1						
Event	NQR	Athlete	Yr		Qual. Best	Date	Pl. Pts.	Bonus	TOTAL
Scored be	sts com	e from CURRENT qualifying se	asoı	n					
▶ 200m	39	Faith WYMAN	SR	24.35	(1.5)	3/29/25	0.275	0.09	0.36
▶ 200m	46	Rebecca CRAVEDI	SR	24.54	(1.5)	3/29/25	0.1	0.00	0.10
1500m	32	Anna KOZAK	SR	4:34.25		3/28/25	0.6	0.10	0.70
▶ 5000m	14	Sarah MAY	SR	16:45.10		3/28/25	7	0.87	7.87
▶ 5000m	24	Kate GUDERJAN	JR	16:58.86		3/28/25	1	0.29	1.29
▶ 5000m	37	Mary EDWARDS	SO	17:06.51		3/28/25	0.35	0.07	0.42
10,000m	2	Hannah SMRCKA	SR	33:38.71		3/28/25	28	3.46	31.46
10,000m	10	Naylah ALLEN	SR	35:07.60		3/28/25	12	1.14	13.14
▶ 10,000m	15	Madilyn CALLOWAY	JR	35:42.47		3/28/25	6	0.71	6.71
10,000m	16	Josephine BOBER	SR	35:45.64		3/28/25	5	0.68	5.68
▶ 4x100	26	Rebecca Cravedi, Faith Wyman, Katerina Kakaelaki, Denise Hernandez		46.72		3/22/25	0.9	0.00	0.90
▶ 4x400	46	Faith Wyman, Janellisa Oceguera, Rebecca Cravedi, Kristina Findley		3:56.95		3/29/25	0.1	0.00	0.10
HJ	6	Karmen KUROWICKA	SO	1.72m	5-7¾	3/29/25	20	1.49	21.49
PV	18	Brynlee KEERAN	JR	3.80m	12-51/2	3/29/25	4	0.24	4.24
<b>▶</b> LJ	8	Denise HERNANDEZ	JR	5.95mw	19-61/4 (2.6)	3/22/25	16	1.25	17.25
LJ	11	Katerina KAKAELAKI	FR	5.91mw	19-4¾ (2.9)	3/29/25	10	0.97	10.97
DISC	23	Aubrey BRINKMAN	JR	45.71m	150-0	3/22/25	1.5	0.14	1.64
				LEV	VIS TFRI T	eam Tota	ıl	12	4.32

**▶** SP

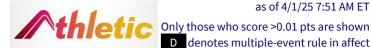
▶ SP

13

16

#### **USTFCCCA NCAA Division II Outdoor Track & Field**

# **National TFRI Team Summary**



as of 4/1/25 7:51 AM ET

denotes multiple-event rule in affect

3/28/25

3/28/25

3/28/25

3/28/25

#### WOMEN - 2025 Checkpoint #1, April 1

15	CSU	Pueb	lo

Leah Keisler, Helen Braybrook

**Adams State** 

Katherine HIGGINS

Febe WESSELS

25

:	40		

#### **Missouri Southern** MIAA

LW: 20

Event	NQR	Athlete	Yr	Seasor	n Qual. Best	Date	Pl. Pts.	Bonus	TOTAL
Scored b	ests com	e from CURRENT qualifying se	asor	1					
▶ 100H	16	Ashyiria SAVAGE	JR	14.18	(2.0)	3/29/25	5	0.54	5.54
▶ 100H	36	Aryah MOORE	FR	14.50	(2.0)	3/29/25	0.4	0.00	0.40
4x100	43	Aryah Moore, Morgan Pork, Ashyiria Savage, Maggie Kauk		47.42		3/29/25	0.175	0.00	0.18
HJ	44	Coryn FAIR	FR	1.64m	5-41/2	3/29/25	0.15	0.00	0.15
▶ SP	2	Dailynn VANDEREN	FR	14.98m	49-1¾	3/28/25	28	2.81	30.81
▶ SP	7	Briar GILLUM	SO	14.51m	47-71/4	3/28/25	18	1.51	19.51
DISC	11	Kirsten WOMACK	SO	47.53m	155-11	3/28/25	10	0.68	10.68

MISSOURI SOUTHERN TFRI Team Total

SO 46.02m 151-0

FR 55.13m 180-11

SO 51.54m 169-1

JR 50.12m 164-5

0.00 3.44 **33.44** 115.21

0.23

0.71

		RMAC					LW	: 40
Event	NQR	Athlete	Yr	Season Qual. Best	Date	Pl. Pts.	Bonus	TOTAL
Scored b	ests con	ne from CURRENT qualifying se	aso	n				
▶ 400m	48	Helen BRAYBROOK	SR	<b>56.55c</b> (56.44A)	3/22/25	0.05	0.00	0.05
▶ 800m	1	Helen BRAYBROOK	SR	2:03.45c (2:04.11A)	3/29/25	30	3.96	33.96
▶ 800m	6	Leah KEISLER	JR	<b>2:05.31c</b> (2:05.98A)	3/29/25	20	2.66	22.66
1500m	6	Jadyn HERRON	JR	<b>4:21.61c</b> (4:27.23A)	3/22/25	20	2.22	22.22
1500m	19	Margot THOMAS	SR	<b>4:30.93c</b> (4:36.75A)	3/22/25	3.5	0.45	3.95
▶ 1500m	49	Camille RENOU	SR	<b>4:36.90c</b> (4:42.85A)	3/22/25	0.025	0.00	0.03
▶ 5000m	16	Margot THOMAS	SR	<b>16:49.55c</b> (17:15.98A)	3/29/25	5	0.61	5.61
▶ 5000m	45	Camille RENOU	SR	<b>17:22.26c</b> (17:49.55A)	3/29/25	0.125	0.00	0.13
5000m	48	Sarah RENBERG	JR	<b>17:25.69c</b> (17:53.07A)	3/29/25	0.05	0.00	0.05
▶ 10,000m	26	Sarah RENBERG	JR	<b>36:47.53c</b> (37:56.25A)	3/22/25	0.9	0.14	1.04
4x400	19	Gabrielle Dunich, Jadyn Herron,		<b>3:47.83c</b> (3:47.39A)	3/29/25	3.5	0.03	3.53

CSU PUEBLO TFRI Team Total

3/29/25

3/29/25

SR 14.50mA 47-7

JR 14.28mA 46-101/4

119.75

16 1.49 **17.49** 

8 1.05



9.05

DISC

▶ HT

▶ HT

VAL •

18

12

1

18

**Lenoir-Rhyne** SAC

**Briar GILLUM** 

Dailynn VANDEREN

Kirsten WOMACK

Keilee JOHNSON

0.55

9.71

LW: 9

		RMAC						LW	1: 2
Event	NQR	Athlete	Yr	Season	Qual. Best	Date	Pl. Pts.	Bonus	TOTAL
Scored be	ests coi	me from CURRENT qualifying	seaso	n					
▶ 400m	34	Alese SARTAIN	SR	56.10c	(55.99A)	3/22/25	0.5	0.05	0.55
▶ 400H	10	Victoria AMIADAMEN	SO	1:00.94c	(1:00.83A)	3/30/25	12	1.12	13.12
▶ 800m	3	Lieke HOOGSTEEN	JR	2:04.95c	(2:05.69A)	3/30/25	26	2.91	28.91
▶ 800m	8	Jessica SIMON	SR	2:07.80c	(2:08.56A)	3/30/25	16	1.32	17.32
1500m	4	Maggie MCCLESKEY	JR	4:21.02c	(4:27.13A)	3/30/25	24	2.41	26.41
1500m	9	Brianna ROBLES	SR	4:23.85c	(4:30.02A)	3/30/25	14	1.50	15.50
1500m	21	Emily SCHOELLKOPF	SR	4:31.59c	(4:37.95A)	3/30/25	2.5	0.38	2.88
1500m	29	Fiona HAWKINS	SR	4:34.01c	(4:40.42A)	3/30/25	0.75	0.12	0.87
1500m	30	Megan GARRETT	SO	4:34.04c	(4:40.45A)	3/30/25	0.7	0.12	0.82
1500m	33	Haley HARKRIDER	so	4:34.45c	(4:40.87A)	3/30/25	0.55	0.08	0.63
4x400	10	Isila Apkup, Victoria Amiadamen, Alese Sartain, Jessica Simon		3:43.43c	(3:42.99A)	3/30/25	12	0.15	12.15
<b>JAV</b>	32	Lauren O'CAMPO	SO	41.21mA	135-3	3/30/25	0.6	0.00	0.60
	ADAMS STATE TFRI Team Total							11	9.75

Event	NQR	Athlete	Yr	Seasor	n Qual. Best	Date	Pl. Pts.	Bonus	TOTAL	
Scored bests come from CURRENT qualifying season										
▶ 100m	1	Alexis BROWN	JR	11.13	(-0.1)	3/29/25	30	4.47	34.47	
▶ 100H	39	Sharonda PRIESTER	SO	14.56	(-2.0)	3/29/25	0.275	0.00	0.28	
▶ 200m	1	Alexis BROWN	JR	22.67	(2.0)	3/29/25	30	4.18	34.18	
▶ 200m	24	Damyja ALEJANDRO-ORTIZ	JR	24.19	(0.2)	3/29/25	1	0.26	1.26	
▶ 400m	24	Damyja ALEJANDRO-ORTIZ	JR	55.62		3/29/25	1	0.34	1.34	
400m	38	Jani DAY	JR	56.22		3/29/25	0.3	0.00	0.30	

▶ 400H Sharonda PRIESTER SO 1:00.52 5 3/29/25 1.52 23.52 34 Steeple Elizabeth KESSLER SR 11:25.31c(11:34.20A) 3/22/25 0.5 0.00 0.50 4x100 Sharonda Priester, Damyja 46.23 3/29/25 0.58 18 4.58 Alejandro-ortiz, Molly McGrath, Zanetta Udo-Obong 4x400 Sharonda Priester, Jani Day, 3:43.37 3/29/25 14 0.15 **14.15** Mathilde Etienne, Damyja Alejandro-ortiz LENOIR-RHYNE TFRI Team Total 114.57



# **National TFRI Team Summary**



as of 4/1/25 7:51 AM ET

#### WOMEN - 2025 Checkpoint #1, April 1

**Minnesota State** 19 NSIC

LW: 5

14

Lee (Tenn.)

LW: 50

Event	NQR	Athlete	Yr	Seasor	n Qual. Best	Date	Pl. Pts.	Bonus	TOTAL
Scored b	ests com	e from CURRENT qual	ifying seaso	n					
<b>▶</b> HJ	17	Viktoriia ERMOLAEVA	SO	1.67m	5-5¾	3/28/25	4.5	0.39	4.89
<b>▶</b> LJ	5	Miranda LAUVSTAD	JR	6.02mw	19-9 (3.9)	3/28/25	22	1.74	23.74
▶ SP	30	Mony ANDERSEN	JR	13.17m	43-21/2	3/28/25	0.7	0.00	0.70
DISC	25	Elise JENSEN	FR	45.63m	149-9	3/28/25	0.95	0.12	1.07
<b>▶</b> HT	8	Lily BENEKE	SR	56.26m	184-7	3/28/25	16	1.10	17.10
▶ HT	29	Mony ANDERSEN	JR	51.66m	169-6	3/28/25	0.75	0.00	0.75
<b>▶</b> HEPT	1	Miranda LAUVSTAD	JR	5,529		3/28/25	30	5.06	35.06
► HEPT	4	Viktoriia ERMOLAEVA	SO	5,174		3/28/25	24	3.07	27.07
<b>▶</b> HEPT	32	Alexa POST	JR	3,941		3/28/25	0.6	0.00	0.60
► HEPT	36	Cameron JOHNSON	FR	3,814		3/28/25	0.4	0.00	0.40
MINNESOTA STATE TFRI Team Total								11	1.37

Wingate 20 SAC

Event	NQR	Athlete	Yr	Season	Qual. Best	Date	Pl. Pts.	Bonus	TOTAL
Scored be	sts com	e from CURRENT qualifying se	aso	n					
▶ 100H	24	Dounia ROUTBI	JR	14.33	(0.4)	3/29/25	1	0.26	1.26
▶ 100H	25	Diaman LEE	FR	14.34	(0.8)	3/22/25	0.95	0.25	1.20
▶ 100H	50	Hoyane ESPER	JR	14.66	(-2.0)	3/29/25	0.01	0.00	0.01
400m	50	Natalie PINZAN	JR	56.63		3/22/25	0.01	0.00	0.01
▶ 400H	13	Hoyane ESPER	JR	1:01.10		3/29/25	8	0.98	8.98
▶ 400H	16	Dounia ROUTBI	JR	1:01.22		3/29/25	5	0.87	5.87
▶ 800m	9	Mia CABRERA	JR	2:07.99		3/29/25	14	1.23	15.23
▶ 800m	32	Evie BROOKS	SO	2:12.65		3/29/25	0.6	0.00	0.60
1500m	2	Mia CABRERA	JR	4:20.34		3/29/25	28	2.64	30.64
1500m	8	Evie BROOKS	SO	4:23.79		3/29/25	16	1.52	17.52
▶ 5000m	27	Firdaouss HRICHE	FR	17:01.45		3/29/25	0.85	0.22	1.07
5000m	34	Grace BURRELL	JR	17:03.77		3/29/25	0.5	0.15	0.65
▶ 10,000m	12	Laila ABOUZAID	SR	35:27.48		3/29/25	9	0.84	9.84
▶ 4x100	45	Naiobi White, Hayat Abdeselam, Chelsey Thomas, Diaman Lee		47.58		3/29/25	0.125	0.00	0.13
▶ 4x400	14	Taylor Wilson, Hoyane Esper, Dounia Routbi, Natalie Pinzan		3:46.64		3/29/25	7	0.05	7.05
HJ	27	Assiya ELHAFYAN	SO	1.65m	5-5	3/29/25	0.85	0.10	0.95
TJ	18	Ennessey SORRELLS	SR	11.82m	38-9½ (0.9)	3/22/25	4	0.48	4.48
				WINGA	TE TFRI 1	eam Tot	al	10	5.49

Event	NQR	Athlete	Yr	Season	Qual. Best	Date	Pl. Pts.	Bonus	TOTAL
Scored be	sts com	e from CURRENT qualifying se	easo	n					
100H	22	Liz LANNOM	FR	14.29	(0.8)	3/22/25	2	0.34	2.34
▶ 200m	39	Liz LANNOM	FR	24.35	(1.6)	3/22/25	0.275	0.09	0.36
▶ 800m	38	Estella CLEMONS	FR	2:13.37		3/22/25	0.3	0.00	0.30
▶ 800m	42	Katie BEAM	SO	2:13.78		3/22/25	0.2	0.00	0.20
1500m	14	Lily HARE	SR	4:28.77		3/29/25	7	0.68	7.68
1500m	15	Estella CLEMONS	FR	4:29.03		3/29/25	6	0.65	6.65
Steeple	14	Ashlyn ILIFF	SR	11:02.37		3/29/25	7	0.65	7.65
▶ 5000m	10	Ana Patricia CAMPOS	SR	16:43.40		3/22/25	12	0.97	12.97
▶ 5000m	20	Lily HARE	SR	16:52.59		3/22/25	3	0.47	3.47
10,000m	3	Ana Patricia CAMPOS	SR	34:25.64		3/29/25	26	2.11	28.11
▶ HJ	6	Liezl THERON	SR	1.72m	5-73/4	3/22/25	20	1.49	21.49
HJ	20	Liz LANNOM	FR	1.66m	5-51/4	3/22/25	3	0.24	3.24
₽V	32	Brynn DEPINET	JR	3.65m	11-11¾	3/22/25	0.6	0.00	0.60
► HEPT	16	Liz LANNOM	FR	4,452		3/22/25	5	0.46	5.46
► HEPT	18	Sydney WHITE	SR	4,397		3/22/25	4	0.35	4.35
			1.5	E /TEN	N \ TED!	Toam Tot	I	10	/I QQ

# **National TFRI Team Summary**



as of 4/1/25 7:51 AM ET

#### WOMEN - 2025 Checkpoint #1, April 1

24

LW:

CUI 22 **PacWest** 

		acvest						LV	۷.
Event	NQR	Athlete	Yr	Season	Qual. Best	Date	Pl. Pts.	Bonus	TOTAL
Scored be	sts com	e from CURRENT qualifying se	easo	n					
▶ 100m	17	Jasmyn CRAWFORD	SR	11.65	(1.4)	3/29/25	4.5	0.57	5.07
▶ 100H	28	Giovana PELASCINI	SO	14.39	(1.3)	3/29/25	0.8	0.15	0.95
▶ 200m	17	Jasmyn CRAWFORD	SR	23.91	(0.8)	3/29/25 D	2	0.56	2.56
▶ 400H	50	Madison FEARON	JR	1:04.30		3/28/25	0.01	0.00	0.01
▶ 800m	45	Jori PARADIS	SR	2:14.12		2/22/25	0.125	0.00	0.13
1500m	13	Jori PARADIS	SR	4:28.64		3/28/25	8	0.69	8.69
Steeple	21	Claudia VERA	JR	11:08.56		3/28/25	2.5	0.45	2.95
Steeple	35	Emily LITTLEFIELD	SO	11:25.85		3/28/25	0.45	0.00	0.45
▶ 5000m	21	Taylor WHITFIELD	JR	16:54.63		3/8/25	2.5	0.41	2.91
▶ 5000m	38	Jori PARADIS	SR	17:08.79		3/8/25	0.3	0.01	0.31
10,000m	47	Audrey BARCENAS	JR	37:53.90		3/8/25	0.075	0.00	0.08
▶ 4x100	15	Jasmyn Crawford, Logan Nelson, Nataleah Yanez, Veronica Campbell		46.20		3/29/25	6	0.64	6.64
▶ 4x400	30	Ruby Bishop, Anna Tucker, Giovana Pelascini, Riley Norris		3:52.45		3/28/25	0.7	0.00	0.70
HJ	17	Telma KRISTJANSSON	FR	1.67m	5-5¾	3/28/25	4.5	0.39	4.89
LJ	1	Jasmyn CRAWFORD	SR	6.25m	20-61/4 (1.9)	3/8/25	30	3.93	33.93
▶ SP	29	Nevaeh DYER	FR	13.20m	43-3¾	3/8/25	0.75	0.00	0.75
DISC	13	Tayla CRENSHAW	SR	47.11m	154-7	3/29/25	8	0.56	8.56
DISC	43	Khaiya SIMPSON	SR	43.49m	142-8	3/8/25	0.175	0.00	0.18
DISC	49	Whitney GRIFFITH	FR	43.06m	141-3	2/22/25	0.025	0.00	0.03
<b>JAV</b>	39	Whitney GRIFFITH	FR	40.18m	131-10	3/29/25	0.275	0.00	0.28
<b>▶</b> HEPT	10	Riley NORRIS	JR	4,625		2/21/25	12	0.88	12.88
HEPT	13	Giovana PELASCINI	SO	4,574		3/14/25	8	0.71	8.71
<b>▶</b> HEPT	37	Leah POWICK	SR	3,812		2/21/25	0.35	0.00	0.35

**Central Missouri** 23 MIAA

LW: 34

Event	NQR	Athlete	Yr	Season	Qual. Best	Date	Pl. Pts.	Bonus	TOTAL
Scored b	ests come	from CURRENT qualifyin	g seasor	1					
▶ 100m	42	Brooklynn HOLTMAN	JR	11.91w	(3.7)	3/29/25	0.2	0.00	0.20
▶ 100m	50	Emily MEEKS	JR	11.96w	(3.7)	3/29/25	0.01	0.00	0.01
200m	26	Brooklynn HOLTMAN	JR	24.20w	(2.6)	3/29/25	0.9	0.25	1.15
▶ PV	32	Haley SEXTON	FR	3.65m	11-113/4	3/29/25	0.6	0.00	0.60
PV	32	Kaira MANNIO	FR	3.65m	11-11¾	3/29/25	0.6	0.00	0.60
LJ	7	Marissa AUSTENE	FR	5.97mw	19-7 (2.2)	3/29/25	18	1.39	19.39
LJ	26	Phebe THOMPSON	FR	5.69mw	18-8 (3.0)	3/29/25	0.9	0.13	1.03
<b>▶</b> TJ	36	Myah MORRIS	JR	11.48m	37-8 (2.0)	3/29/25	0.4	0.00	0.40
▶ JAV	2	Addison THROCKMORTON	FR	50.09m	164-4	3/29/25	28	3.42	31.42
<b>JAV</b>	10	Karsyn KANSLER	so	47.02m	154-3	3/29/25	12	1.44	13.44
<b>JAV</b>	11	Ally FOX	SO	46.58m	152-10	3/29/25	10	1.22	11.22
<b>JAV</b>	29	Marley SANDS	JR	41.37m	135-9	3/29/25	0.75	0.00	0.75
<b>JAV</b>	31	Kristen JONES	SO	41.24m	135-4	3/29/25	0.65	0.00	0.65
<b>JAV</b>	35	Laken MANNS	JR	40.68m	133-6	3/29/25	0.45	0.00	0.45
<b>JAV</b>	47	Cate COOPER	JR	39.72m	130-4	3/29/25	0.075	0.00	0.08
HEPT	7	Kristen JONES	so	4,654		3/29/25	18	0.99	18.99
		CEN	TRAL I	MISSOL	JRI TFRI 1	eam Tot	al	10	0.38

**CENTRAL MISSOURI TFRI Team Total** 

**12** 

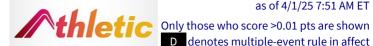
**Colo. School of Mines RMAC** 

Event	NQR	Athlete	Yr	Season	Qual. Best	Date	Pl. Pts.	Bonus	TOTAL
Scored be	sts com	e from CURRENT qualifying :	seaso	n					
▶ 100H	47	Lisa SUTHERLAND	SO	14.64c	(14.60A) (1.6)	3/22/25	0.075	0.00	0.08
▶ 400H	20	Allison COMER	SR	1:01.48c	(1:01.37A)	3/28/25	3	0.71	3.71
▶ 800m	38	Avary CATCHINGS	JR	2:13.37c	(2:14.38A)	3/28/25	0.3	0.00	0.30
10,000m	1	Jenna RAMSEY-RUTLEDGE	SR	32:31.16		3/29/25	30	5.51	35.51
PV	15	Dale THOMPSON	SR	3.85mA	12-71/2	3/22/25	6	0.45	6.45
PV	44	Taylor HINDMAN	FR	3.60mA	11-9¾	3/22/25	0.15	0.00	0.15
<b>▶</b> SP	18	Kitt RUPAR	SR	13.76mA	45-1¾	3/22/25	4	0.40	4.40
DISC	17	Kitt RUPAR	SR	46.12mA	151-4	3/28/25	4.5	0.26	4.76
▶ HT	6	Jennifer JARNAGIN	SR	57.74mA	189-5	3/28/25	20	1.77	21.77
▶ HT	7	Abigail GILLESPIE	SR	57.51mA	188-8	3/28/25	18	1.67	19.67
▶ нт	23	Kitt RUPAR	SR	52.89mA	173-6	3/28/25	1.5	0.19	1.69
COLO. SCHOOL OF MINES TFRI Team Total									8.50

LW: 12



# **National TFRI Team Summary**



as of 4/1/25 7:51 AM ET

denotes multiple-event rule in affect

#### WOMEN - 2025 Checkpoint #1, April 1

**Cal Poly Pomona 25** CCAA

25

									. 50
Event	NQR	Athlete	Yr	Season	Qual. Best	Date	Pl. Pts.	Bonus	TOTAL
Scored be	sts come	from CURRENT qualifying se	aso	n					
▶ 100H	3	Neshara SMITH	JR	13.65w	(2.1)	3/8/25	26	2.71	28.71
200m	35	Jessica JAMES	JR	24.31	(0.9)	2/28/25	0.45	0.13	0.58
▶ 400m	10	Jessica JAMES	JR	54.92		3/22/25	12	0.98	12.98
▶ 400H	44	Tianna JARDSTROM	SR	1:03.98		3/8/25	0.15	0.00	0.15
▶ 800m	29	Arissa HATCHER	JR	2:11.78		3/22/25	0.75	0.16	0.91
Steeple	8	Miranda PALACIOS	FR	10:51.31		3/8/25	16	1.25	17.25
Steeple	16	Galilea JIMENEZ	SO	11:03.80		3/28/25	5	0.60	5.60
Steeple	47	Julia BUTLER	JR	11:34.79		3/8/25	0.075	0.00	0.08
5000m	17	Vivian MARTINEZ	SO	16:50.36		3/21/25	4.5	0.57	5.07
▶ 5000m	23	Jade KINGSTON	FR	16:58.63		3/21/25	1.5	0.30	1.80
4x100	11	Trinity Moseby, Ta'Ahjah Fann, Jessica James, Hannah Luster		46.02		3/28/25	10	0.97	10.97
4x400	17	Trinity Moseby, Arissa Hatcher, Jordan Garcia, Jessica James		3:47.61		3/22/25	4.5	0.04	4.54
HJ	50	Aaliyah MENDOZA	JR	1.62m	5-3¾	3/28/25	0.01	0.00	0.01
PV	23	Isabelle CARREON	SR	3.78m	12-4¾	3/8/25	1.5	0.16	1.66
LJ	21	Neshara SMITH	JR	5.77m	18-11¼ (2.0)	2/28/25	2.5	0.41	2.91
LJ	45	Kelsey EHINLAIYE	JR	5.61mw	18-5 (2.6)	2/28/25	0.125	0.00	0.13
<b>▶</b> TJ	22	Natalie LIN	SR	11.71m	38-5 (0.0)	3/28/25	2	0.29	2.29
<b>▶</b> TJ	42	Ehinomen EGHOBOR	FR	11.44m	37-6½ (0.9)	3/22/25	0.2	0.00	0.20
		CAL PO	DLY	РОМО	NA TFRI T	eam Tot	al	9	5.83

26

**27** 

GAC

**Ashland** 

~	B. #	A.	~
<b>u</b> -	M	А	L.

LW:

Event	NQR	Athlete	Yr	Seasoi	n Qual. Best	Date	Pl. Pts.	Bonus	TOTAL
Scored b	ests com	e from CURRENT qualifying so	aso	n					
100m	14	Brianna CHENEVEY	SO	11.61w	(3.4)	3/30/25	7	0.70	7.70
4x100	29	Odessa Smith, Brianna Chenevey, Greta Barker, Hailey Rios		46.97		3/30/25	0.75	0.00	0.75
HJ	45	Abby WHEELER	JR	1.63m	5-41/4	3/30/25	0.125	0.00	0.13
▶ PV	43	Sarah MASUOKA	SR	3.64m	11-111/4	3/30/25	0.175	0.00	0.18
<b>▶</b> SP	2	Molly WINNER	SO	14.98m	49-1¾	3/30/25	28	2.81	30.81
<b>▶</b> SP	23	Kelsey KINSLEY	SR	13.59m	44-7	3/30/25	1.5	0.19	1.69
DISC	12	Jennifer PATRICK	FR	47.12m	154-7	3/30/25	9	0.56	9.56
► HT	2	Molly WINNER	SO	61.14m	200-7	3/30/25	28	3.67	31.67
<b>Н</b> Т	11	Kaylyn BARNETTE	SR	55.60m	182-5	3/30/25	10	0.82	10.82

**ASHLAND TFRI Team Total** 

93.31

**Harding** LW: 34

Event	NQR	Athlete	Yr	Seasor	Qual. Best	Date	Pl. Pts.	Bonus	TOTAL
Scored b	ests con	ne from CURRENT qualifying se	asoı	n					
▶ 400m	3	Tetiana KHARASHCHUK	FR	54.20		3/22/25	26	2.25	28.25
▶ 400m	46	Lisa RETAILLEAU	JR	56.43		3/22/25	0.1	0.00	0.10
▶ 400H	30	Lisa RETAILLEAU	JR	1:02.91		3/29/25	0.7	0.10	0.80
▶ 800m	40	Lisa RETAILLEAU	JR	2:13.43		3/1/25	0.25	0.00	0.25
Steeple	10	Josie PARKS	JR	10:52.71		3/29/25	12	1.15	13.15
• 4x400	12	Lisa Retailleau, Tetiana Kharashchuk, Jayden Bowman, Omolara Ogunmakinju		3:44.64		3/29/25	9	0.10	9.10
HJ	27	Ally CHEEK	SO	1.65m	5-5	3/1/25	0.85	0.10	0.95
HJ	27	Kiera BLANKINSHIP	SR	1.65m	5-5	3/22/25	0.85	0.10	0.95
<b>▶</b> PV	18	Karyna VEHNER	JR	3.80m	12-51/2	3/8/25	4	0.24	4.24
<b>PV</b>	18	Cadence SANSOM	JR	3.80m	12-51/2	3/8/25	4	0.24	4.24
<b>▶</b> LJ	15	Carly TUCKER	FR	5.83mw	19-1½ (3.9)	3/1/25	6	0.63	6.63
<b>▶</b> TJ	6	Hanna ONOFRIIEVA	SO	12.26m	40-2¾ (1.1)	3/22/25	20	1.67	21.67
<b>▶</b> TJ	39	Karyna VEHNER	JR	11.46m	37-71/4 (1.7)	3/8/25	0.275	0.00	0.28
DISC	48	Rachel MILLIKAN	FR	43.08m	141-4	3/22/25	0.05	0.00	0.05
<b>▶</b> HEPT	25	Carly TUCKER	FR	4,265		3/7/25	0.95	0.08	1.03
► HEPT	39	Kiera BARTLETT	FR	3,793		3/7/25	0.275	0.00	0.28
<b>▶</b> HEPT	41	Celeste PUGA	FR	3,766		3/7/25	0.225	0.00	0.23
				HADDI	NC TEDI 1			_	2 10

HARDING TFRI Team Total

# **National TFRI Team Summary**



as of 4/1/25 7:51 AM ET Only those who score >0.01 pts are shown denotes multiple-event rule in affect

#### WOMEN - 2025 Checkpoint #1, April 1

**Mount Olive** 28

12

nount otive				4			
Conference Carolina	S				LW	: 40	
Athlete	Yr	Season Qual. Best	Date	Pl. Pts.	Bonus	TOTAL	

	Event	NQR	Athlete	Yr	Seasor	n Qual. Best	Date	Pl. Pts.	Bonus	TOTAL
9	Scored b	ests come	from CURRENT qualifyin	g seasoi	า					
)	100m	37	LaSira NICHOLSON	JR	11.89w	(2.1)	3/22/25	0.35	0.00	0.35
)	100H	4	Channie JEFFERSON	JR	13.66w	(2.1)	3/29/25	24	2.65	26.65
)	200m	11	Futoria HARRIS	FR	23.68w	(2.7)	3/22/25	10	0.94	10.94
)	4x100	16	LaSira Nicholson, Futoria Harris, Heavan Roberts, Haniyyah Johnson		46.21		3/22/25	5	0.62	5.62
	LJ	26	Haniyyah JOHNSON	JR	5.69m	18-8 (1.0)	3/29/25	0.9	0.13	1.03
)	LJ	39	Channie JEFFERSON	JR	5.63mw	18-5¾ (2.2)	3/29/25	0.275	0.00	0.28
	LJ	49	Janara BRYANT	FR	5.60mw	18-4½ (2.7)	3/29/25	0.025	0.00	0.03
)	TJ	5	Janara BRYANT	FR	12.28m	40-3½ (0.0)	3/29/25	22	1.74	23.74
	TJ	11	Karla HORMAZABAL	SR	11.93mv	v 39-1¾ (2.6)	3/29/25	10	0.67	10.67
)	TJ	48	Keza GREEN	JR	11.36m	37-31/4 (1.6)	3/29/25	0.05	0.00	0.05
	HT	14	Elin RYDQVIST	SO	55.07m	180-8	3/22/25	7	0.70	7.70
)	HT	50	Kenisha BARNES	JR	49.92m	163-10	3/8/25	0.01	0.00	0.01
)	HEPT	45	Tylyia TRIGGS	SR	3,702		3/22/25	0.125	0.00	0.13

**MOUNT OLIVE TFRI Team Total** 87.18

Lincoln (Mo.) 29 **GLVC** 



LW: 13

16

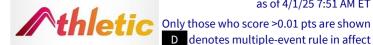
Event	NQR	Athlete	Yr	Seasor	n Qual. Best	Date	Pl. Pts.	Bonus	TOTAL
Scored be	ests come	from CURRENT qualifying se	aso	n					
▶ 100H	8	Aaliyannah ANDERSON	SO	13.96	(1.9)	3/29/25	16	1.23	17.23
200m	41	Aaliyannah ANDERSON	SO	24.39w	(3.1)	3/29/25	0.225	0.05	0.27
▶ 400m	50	Abigail BROOKS	SR	56.63		3/29/25	0.01	0.00	0.01
▶ 400H	6	Odeshia NANTON	SO	1:00.64		3/22/25	20	1.38	21.38
▶ 400H	7	Shevanae THOMAS	SR	1:00.66		3/29/25	18	1.37	19.37
▶ 4x100	20	Aaliyannah Anderson, Shantae George, Mattie Brown, Monea Carey		46.37		3/29/25	3	0.32	3.32
▶ 4x400	5	Abigail Brooks, Shevanae Thomas, Odeshia Nanton, Shantae George		3:41.57		3/29/25	22	0.21	22.21
LJ	39	Brittania INGRAM	SR	5.63m	18-5¾ (1.2)	3/22/25	0.275	0.00	0.28
▶TJ	42	Brittania INGRAM	SR	11.44m	37-6½ (0.0)	3/29/25	0.2	0.00	0.20
		LI	NC	OLN (M	O.) TFRI T	eam Tot	al	8	4.27

**Western Washington** 30

**GNAC** LW: 57

		011710						LVV.	51
Event	NQR	Athlete	Yr	Season	Qual. Best	Date	Pl. Pts.	Bonus	TOTAL
Scored be	sts cor	ne from CURRENT qualifying se	easo	n					
▶ 200m	37	Kennedy COOK	SO	24.33w	(3.3)	3/8/25	0.35	0.11	0.46
▶ 400m	4	Bec BENNETT	JR	54.25		3/22/25	24	2.15	26.15
▶ 400m	23	Kennedy COOK	SO	55.61		3/22/25	1.5	0.35	1.85
▶ 400H	42	Ari NGUYEN	so	1:03.73		3/22/25	0.2	0.00	0.20
▶ 800m	33	Mia CROCKER	SR	2:12.88		3/22/25	0.55	0.00	0.55
1500m	37	Mia CROCKER	SR	4:34.72		3/22/25	0.35	0.05	0.40
1500m	44	Emmy KROONTJE	JR	4:35.92		3/22/25	0.15	0.00	0.15
Steeple	22	Elie BASSETT	JR	11:09.19		3/22/25	2	0.42	2.42
Steeple	25	Laura HALSELL	JR	11:15.54		3/22/25	0.95	0.22	1.17
Steeple	33	Skye STENEHJEM	FR	11:23.46		3/22/25	0.55	0.00	0.55
Steeple	49	Ella EDENS	SO	11:36.06		3/8/25	0.025	0.00	0.03
10,000m	28	Emma SMITH	SR	36:58.80		3/1/25	0.8	0.04	0.84
10,000m	39	Alexis PARKER	JR	37:25.45		3/1/25	0.275	0.00	0.28
10,000m	46	Danielle MCLAIN	SO	37:46.03		3/1/25	0.1	0.00	0.10
10,000m	48	Ella EDENS	SO	37:55.42		3/1/25	0.05	0.00	0.05
▶ 4x400	45	Kennedy Cook, Annabelle Heiman, Hannah Polkinghorn, Ari Nguyen		3:56.84		3/22/25	0.125	0.00	0.13
HJ	10	Kora COOK	SO	1.70m	5-7	3/1/25	12	0.92	12.92
PV	32	Sydney MOHLMAN	SO	3.65m	11-11¾	3/8/25	0.6	0.00	0.60
▶ SP	5	Jessica POLKINGHORN	FR	14.59m	47-101/2	3/8/25	22	1.71	23.71
▶ SP	14	Kathryn CHAPIN	FR	14.21m	46-71/2	3/22/25	7	0.96	7.96
<b>▶</b> SP	33	Rylee ANDREWS	SO	13.13m	43-1	3/29/25	0.55	0.00	0.55
▶ SP	37	Katie POTTS	SR	13.06m	42-101/4	3/29/25	0.35	0.00	0.35
▶ SP	49	Mara PARKS	JR	12.92m	42-4¾	3/22/25	0.025	0.00	0.03
DISC	31	Katie POTTS	SR	44.79m	147-0	3/22/25	0.65	0.00	0.65
<b>JAV</b>	43	Jessica POLKINGHORN	FR	39.98m	131-2	3/15/25	0.175	0.00	0.18
► HEPT	30	Nicole AVERY	JR	4,002		3/8/25	0.7	0.00	0.70
		WESTERN I	NAS	HINGT	ON TFRI 1	eam Tot	al	8	2.95

# **National TFRI Team Summary**



as of 4/1/25 7:51 AM ET

denotes multiple-event rule in affect

#### WOMEN - 2025 Checkpoint #1, April 1

**Roberts Wesleyan** 31

**RMAC** 

**ECC** LW: 23

Event	NQR	Athlete	Yr	Seasor	n Qual. Best	Date	Pl. Pts.	Bonus	TOTAL				
Scored	Scored bests come from CURRENT qualifying season												
▶ PV	1	Brynn KING	SR	4.75m	15-7	3/29/25	30	9.43	39.43				
▶PV	5	Sarah FERGUSON	SO	4.12m	13-61/4	3/19/25	22	2.01	24.01				
₽V	16	Karis KRAF	FR	3.82m	12-61/4	3/19/25	5	0.32	5.32				
▶PV	16	Alexandrea ROBERTSON	FR	3.82m	12-61/4	3/19/25	5	0.32	5.32				
BODERTO WEST EVAN TERLET TO THE													

#### ROBERTS WESLEYAN TFRI Team Total

**32** 

#### **New Mexico Highlands RMAC**

LW: 53

69.54

21

Event	NQR	Athlete	Yr	Season	Qual. Best	Date	Pl. Pts.	Bonus	TOTAL
Scored I	bests com	e from CURRENT qualifying se	aso	n					
100m	8	Ashley BARRETT	JR	11.50	(1.6)	3/22/25	16	1.35	17.35
100m	31	Rujeko MUNETSI	FR	11.82	(1.6)	3/22/25	0.65	0.08	0.73
100H	1	Patreece CLARKE	JR	13.50	(1.8)	3/22/25	30	3.61	33.61
200m	12	Ashley BARRETT	JR	23.73w	(3.3)	3/22/25	9	0.83	9.83
200m	15	Kacian POWELL	SO	23.84w	(2.4)	3/22/25	6	0.64	6.64
200m	46	Rujeko MUNETSI	FR	24.54w	(3.2)	3/22/25	0.1	0.00	0.10
LJ	33	Chisom OBIOHA	SR	5.66mw	18-7 (2.7)	3/22/25	0.55	0.03	0.58
TJ	30	Rojrika CAMBELL	SO	11.55m	37-10¾ (1.6)	3/22/25	0.7	0.01	0.71

**NEW MEXICO HIGHLANDS TFRI Team Total** 

**UC-Colorado Springs** 33

Event	NQR	Atmete	11	Seuson Qual. Dest	Date	Pl. PlS.	Somus	IUIAL
Scored b	ests come	e from CURRENT qualifying s	easoı	1				
100m	27	Victoria FARINAS	SR	<b>11.79cw</b> (11.76A) (2.9)	3/29/25	0.85	0.17	1.02
▶ 400H	37	Gigi DOUILLARD	SO	1:03.36c (1:03.25A)	3/29/25	0.35	0.00	0.35
Steeple	13	Rachel RICHTMAN	SR	<b>10:58.00c</b> (11:14.01A)	3/22/25	8	0.80	8.80
▶ Steeple	20	Audrey BRUNKEN	SO	<b>11:08.29c</b> (11:24.55A)	3/22/25	3	0.45	3.45
Steeple	26	Molly BREUER	JR	<b>11:16.90c</b> (11:33.37A)	3/22/25	0.9	0.17	1.07
▶ Steeple	32	Brooke MOSS	JR	<b>11:22.69c</b> (11:39.30A)	3/22/25	0.6	0.00	0.60
▶ 5000m	4	Anna FAUSKE	SR	<b>16:21.36c</b> (16:47.05A)	3/29/25	24	2.53	26.53
▶ 5000m	44	Kseniya NIKANOROV	JR	<b>17:19.12c</b> (17:46.32A)	3/29/25	0.15	0.00	0.15
▶ 5000m	47	Audrey BRUNKEN	SO	<b>17:24.47c</b> (17:51.81A)	3/29/25	0.075	0.00	0.08
▶ 10,000m	38	Emma FINCHUM	JR	<b>37:22.62c</b> (38:32.43A)	3/22/25	0.3	0.00	0.30
▶ 10,000m	40	Abby BARTEL	SO	<b>37:31.30c</b> (38:41.38A)	3/22/25	0.25	0.00	0.25
4x100	14	Victoria Farinas, Zane Bullock, Danaya Kinnard, Madissyn Moore		<b>46.19c</b> (46.07A)	3/22/25	7	0.65	7.65
PV	25	Brooke PETERSON	JR	<b>3.75mA</b> 12-3½	3/22/25	0.95	0.03	0.98
LJ	9	Madissyn MOORE	JR	<b>5.94mA</b> 19-6 (1.6)	3/29/25	14	1.18	15.18

**UC-COLORADO SPRINGS TFRI Team Total** 

SO 5.66mA 18-7 (0.0)

JR 13.23mA 43-5

JR 50.68mA 166-3

JR **5.63mA** 18-5¾ (0.0)

68.34

0.03

0.00

33

39

27

41

▶ LJ

LJ

▶ SP

▶ HT

**Tusculum** 

Danaya KINNARD

Chelsea HOWARD

Savannah JORGENS

**Bailey YOUNG** 

0.55

0.225

3/29/25

3/29/25

3/29/25

3/29/25

0.58

0.85

0.23

Event	NQR	Athlete	Yr	Season	Qual. Best	Date	Pl. Pts.	Bonus	TOTAL
Scored b	ests com	e from CURRENT qualifying se	asoı	n					
▶ 100m	6	Jahzara HART	JR	11.48cw	(11.45A) (2.1)	3/22/25	20	1.47	21.47
▶ 100m	45	Shanice COX	JR	11.93cw	(11.90A) (2.1)	3/22/25	0.125	0.00	0.13
▶ 100H	12	Theresa GREEN-WHITE	JR	14.04cw	(14.00A) (3.1)	3/22/25	9	0.92	9.92
▶ 100H	30	Kori MOORE	FR	14.42cw	(14.38A) (2.2)	3/22/25	0.7	0.10	0.80
▶ 200m	37	Kori MOORE	FR	24.33	(-1.1)	3/29/25	0.35	0.11	0.46
▶ 200m	50	Shanice COX	JR	24.57c	(24.50A) (1.5)	3/22/25	0.01	0.00	0.01
▶ 400m	36	Tashianna GRAY	SR	56.16		3/29/25	0.4	0.01	0.41
4x100	1	Kiera Taylor, Shanice Cox, Theresa Green-White, Jahzara Hart		44.91		3/29/25	30	3.72	33.72
			T	USCULI	JM TFRI T	eam Tot	al	6	6.92



# **National TFRI Team Summary**



as of 4/1/25 7:51 AM ET

denotes multiple-event rule in affect

#### WOMEN - 2025 Checkpoint #1, April 1

**Shippensburg** 35

**PSAC** LW:

Event	NQR	Athlete	Yr	Seasoi	n Qual. Best	Date	Pl. Pts.	Bonus	TOTAL
Scored b	ests com	e from CURRENT qualifying s	easo	n					
▶ 100H	13	Sasha LEE	SR	14.09w	(2.6)	3/29/25	8	0.73	8.73
▶ 400H	38	Madison MALCOLM	SO	1:03.40		3/29/25	0.3	0.00	0.30
▶ 4x400	40	Emily Calamia, Melanie Barger, Madison Malcolm, Alyssa Wert		3:55.96		3/29/25	0.25	0.00	0.25
LJ	22	Sasha LEE	SR	5.76m	18-10¾ (0.0)	3/29/25	2	0.38	2.38
<b>▶</b> LJ	49	Zariyah WHIGHAM	FR	5.60m	18-4½ (0.0)	3/29/25	0.025	0.00	0.03
<b>▶</b> TJ	4	Sasha LEE	SR	12.44m	40-9¾ (0.0)	3/29/25	24	2.29	26.29
<b>▶</b> TJ	23	Zariyah WHIGHAM	FR	11.68m	38-4 (0.2)	3/29/25	1.5	0.24	1.74
<b>▶</b> TJ	46	Anne GARDNER	FR	11.43m	37-6 (0.6)	3/29/25	0.1	0.00	0.10
JAV	7	Abby REASONER	SR	47.25m	155-0	3/29/25	18	1.56	19.56
<b>JAV</b>	18	Hannah CASSNER	SO	44.02m	144-5	3/29/25	4	0.50	4.50
		SH	IPP	ENSBU	RG TFRI T	eam Tot	tal	6	3.88

**Cal State San Marcos** 36

**CCAA** LW: 53

Event	NQR	Athlete	Yr	Season	Qual. Best	Date	Pl. Pts.	Bonus	TOTAL
Scored be	ests con	ne from CURRENT qualifying se	aso	n					
▶ 100H	42	Shaylee MUTKA	SO	14.59	(2.0)	3/28/25	0.2	0.00	0.20
400m	6	Rasha BADRANI	JR	54.67		3/28/25	20	1.35	21.35
▶ 400H	3	Rasha BADRANI	JR	59.97		3/28/25	26	2.25	28.25
10,000m	17	Kelsi HART	FR	35:49.82		3/8/25	4.5	0.64	5.14
10,000m	25	Angela MCMANUS	JR	36:43.33		3/8/25	0.95	0.17	1.12
4x400	22	Kristin Cole, Rasha Badrani, Clara Haungs, Adriana Hewitt		3:49.77		3/28/25	2	0.00	2.00
HJ	27	Samone CABLE	FR	1.65m	5-5	2/28/25	0.85	0.10	0.95
LJ	32	Autumn SHOMAKER	FR	5.67m	18-71/4 (1.6)	3/28/25	0.6	0.06	0.66
<b>▶</b> TJ	27	Jordyn BROOKS	SO	11.59m	38-1/4 (1.0)	3/29/25	0.85	0.08	0.93
<b>JAV</b>	45	Rachelle ZILAVEC	SR	39.77m	130-6	3/8/25	0.125	0.00	0.13
		CAL STATE	SAN	I MARC	OS TFRI 1	eam Tota	al	6	0.73

**East Stroudsburg PSAC** 

LW:

	Event	NQR	Atmete	11	Season	i Qual. Best	Date	Pl. Pls.	Bonus	IUIAL		
S	Scored bests come from CURRENT qualifying season											
•	HJ	5	Shannon HARNETT	FR	1.73m	5-8	3/29/25	22	1.88	23.88		
•	HJ	10	Porschia BENNETT	FR	1.70m	5-7	3/22/25	12	0.92	12.92		
	TJ	8	Shannon HARNETT	FR	12.13m	39-9¾ (1.1)	3/22/25	16	1.23	17.23		
•	HT	16	Samiyah LITTLE	SR	53.81m	176-7	3/22/25	5	0.40	5.40		
•	JAV	33	Olivia SFORZA	SR	40.86m	134-1	3/22/25	0.55	0.00	0.55		

#### EAST STROUDSBURG TFRI Team Total

59.98

**Academy of Art** 38

25

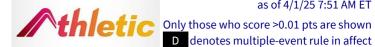
LW: 13

**PacWest** 

Event	NQR	Athlete	Yr	Seasor	Qual. Best	Date	Pl. Pts.	Bonus	TOTAL	
Scored be	ests com	e from CURRENT qualifying se	asoı	n						
▶ 100m	37	Juvonna CORNETTE	JR	11.89	(1.5)	3/22/25	0.35	0.00	0.35	
▶ 100H	43	Maika CUENCA	JR	14.60w	(2.2)	3/29/25	0.175	0.00	0.18	
▶ 800m	5	Lina HANICH	SR	2:05.23		3/22/25	22	2.71	24.71	
▶ 800m	34	Grace SOUTHERN	SR	2:12.89		3/8/25	0.5	0.00	0.50	
▶ 800m	48	Michaela ANDREWS	SR	2:14.41		3/22/25	0.05	0.00	0.05	
▶ 1500m	12	Lina HANICH	SR	4:27.00		3/22/25	9	0.87	9.87	
▶ 1500m	16	Grace SOUTHERN	SR	4:30.02		3/29/25	5	0.54	5.54	
▶ 5000m	36	Grace SOUTHERN	SR	17:06.09		3/22/25	0.4	0.09	0.49	
▶ 4x100	31	Tresley Love, Juvonna Cornette, Erine Collard, Jaylen Walker		47.03		3/8/25	0.65	0.00	0.65	
▶ 4x400	16	Tresley Love, Lina Hanich, Michaela Andrews, Juvonna Cornette		3:47.36		3/22/25	5	0.04	5.04	
<b>▶</b> TJ	20	Jaylen WALKER	FR	11.74m	38-61/4 (1.0)	3/22/25	3	0.34	3.34	
<b>JAV</b>	49	G'nea PITT	FR	39.60m	129-11	2/22/25	0.025	0.00	0.03	
► HEPT	14	Maika CUENCA	JR	4,572		3/29/25	7	0.71	7.71	
	ACADEMY OF ART TERI Team Total									



# **National TFRI Team Summary**



as of 4/1/25 7:51 AM ET

denotes multiple-event rule in affect

#### WOMEN - 2025 Checkpoint #1, April 1

12

**Lubbock Christian** 39

**Lone Star** LW:

Event	NQR	Athlete	Yr	Season	Qual. Best	Date	Pl. Pts.	Bonus	TOTAL
Scored be	ests com	e from CURRENT qualifying se	aso	n					
▶ 100m	43	Joy EGWU	JR	11.92	(1.6)	3/22/25	0.175	0.00	0.18
▶ 200m	35	Joy EGWU	JR	24.31w	(3.3)	3/22/25	0.45	0.13	0.58
▶ 200m	45	Anne-Lie WAITE	FR	24.51w	(2.4)	3/22/25	0.125	0.00	0.13
▶ 200m	50	Reanna ARGULLIN	SR	24.57w	(3.3)	3/22/25	0.01	0.00	0.01
▶ 400m	1	Anna SALISBURY	SR	53.03		3/29/25	30	4.55	34.55
▶ 400m	26	Jozlyn ARANA	JR	55.63		3/22/25	0.9	0.34	1.24
▶ 400m	27	Elizabeth FLOREZ	SO	55.70		3/22/25	0.85	0.29	1.14
▶ 400m	42	Reanna ARGULLIN	SR	56.40		3/22/25	0.2	0.00	0.20
Steeple	28	Olivia WEIDER	JR	11:18.75		3/29/25	0.8	0.11	0.91
▶ 4x100	24	Anika Beukes, Anna Salisbury, Jozlyn Arana, Joy Egwu		46.68		3/29/25	1	0.00	1.00
▶ 4x400	7	Elizabeth Florez, Joy Egwu, Anne-Lie Waite, Anna Salisbury		3:42.24		3/29/25	18	0.19	18.19

LUBBOCK CHRISTIAN TFRI Team Total 58.13

**Southern Wesleyan (S.C.)** 40

**Conference Carolinas** LW:

Event	NQR	Athlete	Yr	Season Qual. Best	Date	Pl. Pts.	Bonus	TOTAL
Scored be	ests con	ne from CURRENT qualifying se	asoı	n				
▶ 100H	50	TraVon LAY	SR	<b>14.66w</b> (2.9)	3/29/25	0.01	0.00	0.01
4x400	1	Kyla	SR	1:08.72	3/22/25	30	27.42	57.42
		SOUTHERN WES	LE	YAN (S.C.) TFRI T	eam Tota	ıl	5	7.43

# 41

**Missouri Western MIAA** LW: 29

Event	NQR	Athlete	Yr	Seasor	Qual. Best	Date	Pl. Pts.	Bonus	TOTAL		
Scored bests come from CURRENT qualifying season											
<b>▶</b> LJ	37	Abbey HENRY	FR	5.65mw	18-6½ (2.8)	3/29/25	0.35	0.00	0.35		
LJ	45	Haley SAMPSON	JR	5.61mw	18-5 (3.1)	3/29/25	0.125	0.00	0.13		
▶ SP	1	Makenzie GARR	SO	15.50m	50-101/4	3/21/25	30	4.64	34.64		
▶ SP	9	Allyssa MAHONE	SR	14.48m	47-61/4	3/29/25	14	1.44	15.44		
DISC	22	Allyssa MAHONE	SR	45.80m	150-3	3/21/25	2	0.17	2.17		
▶ HT	27	Allyssa MAHONE	SR	52.15m	171-1	3/21/25	0.85	0.02	0.87		
MISSOURI WESTERN TFRI Team Total								5	3.59		

Embry-Riddle (Fla.) 42

Sunshine

LW: 45

LW:

e from CURRENT qualifying sec Liora BEST Taylor ROTH Liora Best, Taylor Roth, Allegra Triner, Nina Richardson	FR	56.63 2:10.69 3:56.66		3/8/25 <b>3/28/25</b> 3/8/25	0.01 3 0.175	0.00 0.39 0.00	0.01 3.39 0.18
Taylor ROTH Liora Best, Taylor Roth, Allegra		2:10.69		3/28/25	3	0.39	3.39
Liora Best, Taylor Roth, Allegra	SO					0.00	
		3:56.66		3/8/25	0.175	0.00	0.18
Jade TCHOUAWOU NAYAP	FR	1.65m	5-5	3/8/25	0.85	0.10	0.95
Mikaela MILES	JR	12.59m	41-3¾ (2.0)	3/28/25	26	3.01	29.01
Kirsten ROLLE	SR	53.80m	176-6	3/28/25	4.5	0.40	4.90
Maxime KIRSCHNER	SR	46.45m	152-5	3/28/25	9	1.19	10.19
Hailey BRUCE	SO	43.73m	143-6	3/28/25	3.5	0.42	3.92
	Kirsten ROLLE Maxime KIRSCHNER	Kirsten ROLLE SR Maxime KIRSCHNER SR	Kirsten ROLLE SR 53.80m Maxime KIRSCHNER SR 46.45m	Kirsten ROLLE         SR 53.80m         176-6           Maxime KIRSCHNER         SR 46.45m         152-5	Kirsten ROLLE         SR 53.80m         176-6         3/28/25           Maxime KIRSCHNER         SR 46.45m         152-5         3/28/25	Kirsten ROLLE         SR 53.80m         176-6         3/28/25         4.5           Maxime KIRSCHNER         SR 46.45m         152-5         3/28/25         9	Kirsten ROLLE         SR 53.80m         176-6         3/28/25         4.5         0.40           Maxime KIRSCHNER         SR 46.45m         152-5         3/28/25         9         1.19

**Neb.-Kearney** 43

MIAA

Event	NQR	Athlete	Yr	Seasor	n Qual. Best	Date	Pl. Pts.	Bonus	TOTAL
Scored b	ests com	e from CURRENT qualifying	g seasor	1					
▶ PV	44	Megyn SCOTT	FR	3.60m	11-9¾	3/28/25	0.15	0.00	0.15
₽V	44	Greta GALBRAITH	FR	3.60m	11-9¾	3/28/25	0.15	0.00	0.15
₽V	44	Samantha SCHEMPER	SR	3.60m	11-9¾	3/28/25	0.15	0.00	0.15
<b>▶</b> SP	28	Lily NOVACEK	JR	13.21m	43-41/4	3/28/25	0.8	0.00	0.80
DISC	14	Toree SLAVIK	SO	46.92m	153-11	3/28/25	7	0.50	7.50
DISC	16	Brooklyn STAAB	SR	46.15m	151-5	3/28/25	5	0.27	5.27
DISC	29	Michalee BROWNAWELL	SO	44.92m	147-5	3/28/25	0.75	0.00	0.75
DISC	30	Lily NOVACEK	JR	44.83m	147-1	3/28/25	0.7	0.00	0.70
DISC	35	Madison SMITH	FR	44.24m	145-2	3/28/25	0.45	0.00	0.45
► HT	1	Lily NOVACEK	JR	63.92m	209-9	3/28/25	30	5.50	35.50
<b>JAV</b>	34	Hanna STEWART	JR	40.76m	133-9	3/28/25	0.5	0.00	0.50
			NEB	KEARN	IEY TFRI 1	eam Tot	al	5	1.93



# **National TFRI Team Summary**



Only those who score >0.01 pts are shown denotes multiple-event rule in affect

as of 4/1/25 7:51 AM ET

44.04

| \//·

#### WOMEN - 2025 Checkpoint #1, April 1

**Fort Hays State** 44 **MIAA** 

\//·	57	
LVV.	J 1	

Event	NQR	Athlete	Yr	Seasor	n Qual. Best	Date	Pl. Pts.	Bonus	TOTAL
Scored b	ests com	e from CURRENT qualifying se	aso	1					
PV	4	Annabeth BAALMANN	JR	4.15m	13-71/4	3/28/25	24	2.33	26.33
DISC	6	Emma SLADE	FR	48.81m	160-2	3/28/25	20	1.38	21.38
DISC	19	Jessica SAUNDERS	SR	45.99m	150-11	3/28/25	3.5	0.22	3.72
► HT	45	Liberty BOOKER	JR	50.51m	165-9	3/28/25	0.125	0.00	0.13
<b>▶</b> HT	46	Emma SLADE	FR	50.35m	165-2	3/28/25	0.1	0.00	0.10

#### FORT HAYS STATE TFRI Team Total 51.66

Hillsdale 45 **G-MAC** 



LW: 29

48.82

16

Event	NQR	Athlete	Yr	Season	Qual. Best	Date	Pl. Pts.	Bonus	TOTAL
Scored be	sts com	e from CURRENT qualifying se	aso	n					
200m	50	Eleanor MINNING	JR	24.57	(0.6)	3/30/25	0.01	0.00	0.01
▶ 800m	28	Reese DRAGOVICH	SR	2:11.72c	(2:12.11A)	3/22/25	0.8	0.17	0.97
1500m	10	Evyn HUMPHREY	FR	4:26.21		3/29/25	12	0.99	12.99
Steeple	41	Anna ROBERTS	JR	11:29.69		3/29/25	0.225	0.00	0.23
▶ 5000m	7	Allison KUZMA	FR	16:40.09		3/29/25	18	1.16	19.16
PV	10	Tara TOWNSEND	JR	3.90m	12-91/2	3/29/25	12	0.66	12.66
PV	23	Katie CLIFFORD	SR	3.78m	12-4¾	3/29/25	1.5	0.16	1.66
► HT	31	Katie SAYLES	SR	51.55m	169-2	3/21/25	0.65	0.00	0.65
<b>▶</b> HT	34	Juliet BERNARD	SR	51.37m	168-7	3/21/25	0.5	0.00	0.50

#### **Eastern New Mexico** 46

**Lone Star** LW:

HILLSDALE TFRI Team Total

Event	NQR	Athlete	Yr	Season	Qual. Best	Date	Pl. Pts.	Bonus	TOTAL
Scored b	ests com	e from CURRENT qualifying se	aso	n					
▶ 100m	13	Grizell SCARLETT	SO	11.60cw	(11.57A) (2.8)	3/30/25	8	0.76	8.76
▶ 200m	29	Grizell SCARLETT	SO	24.21	(0.1)	3/22/25	0.75	0.24	0.99
• 4x100	21	Jodian Stewart, Riley Midgett, Gabriela Elizalde, Grizell Scarlett		46.43		3/22/25	2.5	0.23	2.73
<b>▶</b> TJ	15	Celina THOMAS	SO	11.84m	38-101/4 (1.5)	3/22/25	6	0.52	6.52
DISC	4	Kennedy ULMER	JR	48.91mA	160-6	3/30/25	24	1.44	25.44
<b>JAV</b>	21	Kennedy ULMER	JR	43.12mA	141-6	3/30/25	2.5	0.25	2.75
		EASTERN	NE	W MEXI	CO TFRI T	eam Tot	al	4	7.19

#### **Ouachita Baptist GAC**

LW: Event NOR Yr Season Oual. Best Pl. Pts. Bonus TOTAL Scored bests come from CURRENT qualifying season ▶ 100H Belle LINDSEY 3/29/25 28 SO 14.39 (1.1)0.15 0.95 0.8 ▶ 400H **Belle LINDSEY** SO 1:04.16 3/29/25 0.025 0.00 0.03 Steeple Kate NACHTIGAL JR 10:48.83 3/20/25 20 1.42 21.42 Elise KNIGHT Steeple JR 11:05.88 3/1/25 0.53 4.53 ▶ Steeple 19 Macie CASH SR 11:07.99 3/29/25 3.5 0.46 3.96 ▶ 10,000m 23 Mackenzie DAVIS SR 36:38.24 3/20/25 1.5 0.21 1.71 ▶ 10,000m 35 Allison HYLKEMA JR 37:17.47 3/20/25 0.45 0.00 0.45 4x400 3:55.14 0.35 37 Anna Woolsey, Laynie White, 3/20/25 0.35 0.00 Angie Rojas, Joey Babel **▶** HEPT Belle LINDSEY SO 4,600 3/7/25 0.78 12 9 9.78 **▶** HEPT Laynie WHITE SR 4,199 3/7/25 0.85 0.00 0.85

OUACHITA BAPTIST TFRI Team Total


#### **Midwestern State** 48

**Lone Star** 

		Lone Star					L V	۷.	
Event	NQR	Athlete	Yr	Season Qual. Best	Date	Pl. Pts.	Bonus	TOTAL	
Scored be	sts con	ne from CURRENT qualifying se	easo	n					
▶ 400m	15	Nidhi SINGH	SR	55.13	3/22/25	6	0.72	6.72	
▶ 800m	7	Nidhi SINGH	SR	2:07.77	3/29/25	18	1.33	19.33	
▶ 800m	31	Maggie NEAL	FR	2:12.01	3/29/25	0.65	0.11	0.76	
▶ 800m	50	Jessie HEATH	so	2:14.52	3/22/25	0.01	0.00	0.01	
10,000m	44	Ella PANDO	JR	37:34.30	3/29/25	0.15	0.00	0.15	
4x100	27	Corinne Thorpe, Karissa Nixon, Jessie Heath, Hailee Janzen		46.73	3/22/25	0.85	0.00	0.85	
▶ 4x400	11	Jessie Heath, Trell'Kyrah Watkins, Maggie Neal, Nidhi Singh		3:44.47	3/29/25	10	0.11	10.11	
TJ	25	Kennedy JOHNSON	FR	<b>11.65mw</b> 38-2¾ (3.8)	3/22/25	0.95	0.19	1.14	
MIDWESTERN STATE TFRI Team Total									



# **National TFRI Team Summary**



as of 4/1/25 7:51 AM ET

LW:

denotes multiple-event rule in affect

#### WOMEN - 2025 Checkpoint #1, April 1

Albany State (Ga.) 49 SIAC

LW: 40

38.77

Event	NQR	Athlete	Yr	Season	Qual. Best	Date	Pl. Pts.	Bonus	TOTAL
Scored b	ests com	e from CURRENT qualifying se	easo	n					
▶ 100m	29	Cadence CRAY	SO	11.81w	(2.8)	3/22/25	0.75	0.11	0.86
▶ 100m	50	Dasia GILYARD	SR	11.96w	(2.3)	3/22/25	0.01	0.00	0.01
▶ 400m	28	Nathalia ROWE	SR	55.72		3/29/25	0.8	0.28	1.08
▶ 400H	4	Nathalia ROWE	SR	1:00.42		3/22/25	24	1.65	25.65
4x100	12	Dasia Gilyard, Cadence Cray, Taniyah Kelley, Jeniya Lawrence		46.18		3/29/25	9	0.67	9.67
• 4x400	23	Nathalia Rowe, Dasia Gilyard, Cadence Cray, Kennedy Simmons		3:51.00		3/29/25	1.5	0.00	1.50

ALBANY STATE (GA.) TFRI Team Total

#### **Point Loma Nazarene 50**

**PacWest** 

F	MOD	Athlete	V	C	Over Deet	Dete	DI Die	D =	TOTAL
Event	NQR	1.0	Yr		Qual. Best	Date	PI. PTS.	Bonus	TOTAL
		e from CURRENT qualifying							
▶ 200m	48	Blanca GRANADOS	SR	24.55w	(2.8)	3/22/25	0.05	0.00	0.05
▶ 400m	18	Angelica GOMES	FR	55.32		3/22/25	4	0.53	4.53
▶ 400H	15	Sarah MCGARRY	FR	1:01.14		3/8/25	6	0.94	6.94
▶ 400H	31	Makenna SULLIVAN	SR	1:02.92		2/22/25	0.65	0.09	0.74
▶ 400H	39	Reagan COLE	JR	1:03.41		3/22/25	0.275	0.00	0.28
▶ 400H	41	Millie BLEDSOE	SO	1:03.70		3/15/25	0.225	0.00	0.23
▶ 1500m	48	Madeline REEVES	JR	4:36.88		3/15/25	0.05	0.00	0.05
▶ 1500m	50	Aubree GENTRY	JR	4:37.01		3/22/25	0.01	0.00	0.01
Steeple	e 24	Lia MARKERT	SR	11:15.48		3/22/25	1	0.22	1.22
▶ 5000m	11	Madeline REEVES	JR	16:44.46		3/22/25	10	0.91	10.91
▶ 4x100	37	Madi Simmers, Lily Gomez, Angelica Gomes, Blanca Granados		47.19		3/22/25	0.35	0.00	0.35
▶ 4x400	24	Makenna Sullivan, Sarah McGarry, Angelica Gomes, Blanca Granados		3:51.09		3/15/25	1	0.00	1.00
▶ PV	25	Brianne CAMARENA	SR	3.75m	12-31/2	2/22/25	0.95	0.03	0.98
▶ PV	28	Danielle GOULD	SO	3.68m	12-¾	3/22/25	0.8	0.00	0.80
▶ PV	28	Peyton YOSHIDA	SR	3.68m	12-¾	3/22/25	0.8	0.00	0.80
<b>▶</b> TJ	27	Makenna SULLIVAN	SR	11.59m	38-1/4 (1.1)	3/15/25	0.85	0.08	0.93
▶ HEPT	15	Rowan CEBULSKI	so	4,512		3/29/25	6	0.59	6.59
► HEPT	23	Reagan COLE	JR	4,275		3/29/25	1.5	0.10	1.60
		POINTLO	MAN	AZADE	NE TEDI 1	Foam Tot	al.	2	8 00

POINT LOMA NAZARENE TFRI Team Total

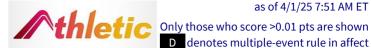
**Flagler 51 PBC** 

	1/	M	۰
ᆫ	٧	٧	٠

Event	NQR	Athlete	Yr	Season Qual. Best	Date	Pl. Pts.	Bonus	TOTAL
Scored be	ests con	ne from CURRENT qualifying se	asoı	n				
▶ 800m	11	Taylor STONE	SR	2:09.36	3/29/25	10	0.68	10.68
▶ 800m	25	Abigail MISCH	JR	2:11.47	3/8/25	0.95	0.22	1.17
▶ 1500m	5	Taylor STONE	SR	4:21.45	3/29/25	22	2.27	24.27
10,000m	41	Enola SAVEL	SR	37:31.46	3/22/25	0.225	0.00	0.23
				FLAGLER TFRIT	3	6.35		



## **National TFRI Team Summary**



as of 4/1/25 7:51 AM ET

denotes multiple-event rule in affect

#### WOMEN - 2025 Checkpoint #1, April 1

LW:

35.32

5	2	Chico State			•	LW:	29		
Event	NQR		Yr	Season Qual. Best	Date	Pl. Pts.			
		f							

Event	NQR	Athlete	Yr	Season	Qual. Best	Date	Pl. Pts.	Bonus	TOTAL
Scored be	sts com	e from CURRENT qualifying se	aso	n					
Steeple	45	Olivia BESCHORNER	FR	11:32.73		3/22/25	0.125	0.00	0.13
▶ 5000m	6	Della MOLINA	SO	16:32.76		3/22/25	20	1.59	21.59
▶ 5000m	12	Iresh MOLINA	SO	16:44.55		3/22/25	9	0.90	9.90
4x400	44	Danielle Bacon, Sidney Garcia, Kaitlyn Gonzales, Madi Monroe		3:56.78		3/22/25	0.15	0.00	0.15
HJ	27	Allie GOETZ	FR	1.65m	5-5	2/23/25	0.85	0.10	0.95
HEPT	20	Natalie MUSE	SR	4,312		2/21/25	3	0.18	3.18
HEPT	40	Annabelle LOW	JR	3,773		2/21/25	0.25	0.00	0.25

#### 36.14 CHICO STATE TFRI Team Total

#### **Northwest Nazarene 53 GNAC**

Event	NQR	Athlete	Yr	Season Qual. Best		Date	Pl. Pts.	Bonus	TOTAL		
Scored bests come from CURRENT qualifying season											
▶ 10,000m	30	Morgan ERLER	JR	37:02.40		3/1/25	0.7	0.01	0.71		
HJ	17	Miya KOCH	SR	1.67m	5-5¾	3/15/25	4.5	0.39	4.89		
<b>SP</b>	4	Destany HERBERT	SR	14.87m	48-91/2	3/22/25	24	2.42	26.42		
<b>▶</b> JAV	20	Emily POWERS	JR	43.30m	142-1	3/22/25	3	0.30	3.30		

#### **Western Oregon 54**

**GNAC** LW:

NORTHWEST NAZARENE TFRI Team Total

Event	NQR	Athlete	Yr	Season	Qual. Best	Date	Pl. Pts.	Bonus	TOTAL
Scored be	ests com	e from CURRENT quali	ifying seasoı	n					
Steeple	36	Olivia FLACK	SR	11:26.30		3/22/25	0.4	0.00	0.40
▶ 5000m	35	Kyla POTRATZ	SO	17:04.29		3/22/25	0.45	0.14	0.59
HJ	20	Amity DETERS	SR	1.66m	5-51/4	3/21/25	3	0.24	3.24
HJ	45	Macy CLEMENS	SR	1.63m	5-41/4	3/21/25	0.125	0.00	0.13
<b>▶</b> HEPT	8	Macy CLEMENS	SR	4,639		3/21/25	16	0.93	16.93
HEPT	11	Amariyah CLAY	JR	4,619		3/21/25	10	0.86	10.86
<b>▶</b> HEPT	22	Amity DETERS	SR	4,283		3/21/25	2	0.12	2.12
HEPT	38	Aaliyah TABA	FR	3,809		3/25/25	0.3	0.00	0.30
► HEPT	49	Olivia BOYD	FR	3,610		3/25/25	0.025	0.00	0.03
			WESTERN	IOPEG	ON TERI 1	eam Tot	al	3	<b>4</b> 58

<b>55</b>	Cal State LA
33	CCAA

LW: 29

Event	NQR	Athlete	Yr	Seasor	Qual. Best	Date	Pl. Pts.	Bonus	TOTAL
Scored b	ests con	ne from CURRENT qualifying se	asor	1					
• 4x400	36	Dalia Roma, Destiny Moedano, Paula Romo, Emmerson Wiggins		3:54.45		2/22/25	0.4	0.00	0.40
LJ	1	Jonon YOUNG	SO	6.25m	20-61/4 (0.0)	3/8/25	30	3.93	33.93

CAL STATE LA TFRI Team Total

**Slippery Rock 56 PSAC** 

MIAA



LW: 53

34.33

Event	NQR	Athlete	Yr	Seasor	Qual. Best	Date	Pl. Pts.	Bonus	TOTAL
Scored be	ests con	ne from CURRENT qualifying	seasor	1					
Steeple	2	Anna IGIMS	SR	10:19.02		3/29/25	28	4.61	32.61
HJ	50	Paige GRIFFITH	JR	1.62m	5-3¾	3/29/25	0.01	0.00	0.01
LJ	24	Baylee BLAUSER	JR	5.71m	18-8¾ (-2.1)	3/29/25	1	0.20	1.20
JAV	38	Isabella BARTOLETTI	JR	40.30m	132-3	3/22/25	0.3	0.00	0.30
		S	ng season  SR 10:19.02 3/29/25 28  JR 1.62m 5-3¾ 3/29/25 0.01  JR 5.71m 18-8¾ (-2.1) 3/29/25 1				3	4.12	

# **Northwest Missouri**

LW: 11

Pl. Pts. Bonus TOTAL

Yr Season Qual. Best

cored bes	sts come	e from CURRENT qualifying se	asoı	1					
100m	20	Campbell BARTA	FR	11.70	(0.5)	3/28/25	3	0.42	3.42
100m	49	Jaurdin MALLORY	SO	11.95w	(3.1)	3/28/25	0.025	0.00	0.03
800m	30	Lydia MCGLOCKLIN	JR	2:11.83		3/28/25	0.7	0.15	0.85
LJ	26	Campbell BARTA	FR	5.69m	18-8 (2.0)	3/28/25	0.9	0.13	1.03
JAV	3	Luisarys TOLEDO	JR	49.19m	161-5	3/28/25	26	2.72	28.72

NORTHWEST MISSOURI TFRI Team Total 34.04



# **National TFRI Team Summary**



Only those who score >0.01 pts are shown denotes multiple-event rule in affect

#### WOMEN - 2025 Checkpoint #1, April 1

**Tampa 58 Sunshine** 

LW:

Event	NQR	Athlete	Yr	Season	Qual. Best	Date	Pl. Pts.	Bonus	TOTAL
Scored b	ests com	e from CURRENT qualifyir	ig seasoi	n					
▶ 100H	45	Allie MURPHY	JR	14.61	(1.6)	3/22/25	0.125	0.00	0.13
▶ 400H	8	Allie MURPHY	JR	1:00.71		3/22/25	16	1.32	17.32
▶ 400H	26	Molly MORRIS	FR	1:02.60		3/22/25	0.9	0.23	1.13
▶ 400H	35	Kate CARTER	FR	1:03.29		3/22/25	0.45	0.00	0.45
▶ 800m	24	Kendra KRUEGER	so	2:11.20		3/22/25	1	0.28	1.28
▶ 5000m	25	Olivia HARP	SR	16:59.83		3/28/25	0.95	0.26	1.21
▶ 5000m	30	Campbell CALDWELL	JR	17:02.13		2/22/25	0.7	0.20	0.90
▶ 5000m	43	Emily KRINEY	JR	17:17.31		3/22/25	0.175	0.00	0.18
▶ 10,000m	11	Campbell CALDWELL	JR	35:25.31		3/28/25	10	0.86	10.86
									<u> </u>

TAMPA TFRI Team Total 33.45

Jessup (Calif.) **59** 

**PacWest** LW:

Event	NQR	Athlete	Yr	Season	ı Qual. Best	Date	Pl. Pts.	Bonus	TOTAL
Scored b	ests com	e from CURRENT qual	ifying season	1					
<b>▶</b> SP	37	Julia PISENTI	SO	13.06m	42-101/4	3/15/25	0.35	0.00	0.35
DISC	3	Julia PISENTI	so	50.83m	166-9	3/22/25	26	2.68	28.68
DISC	36	Jocelyn PEDRETTI	SO	44.05m	144-6	3/29/25	0.4	0.00	0.40
<b>JAV</b>	27	Julia PISENTI	so	41.91m	137-6	3/29/25	0.85	0.00	0.85
<b>▶</b> HEPT	25	Jocelyn PEDRETTI	SO	4,265		2/21/25	0.95	0.08	1.03
			JESSU	P (CALI	F.) TFRI	Team Tot	al	3	1.31

**Bowie State 60** 

CIAA LW:

Event	NQR	Athlete	Yr	Seasoi	n Qual. Best	Date	Pl. Pts.	Bonus	TOTAL
Scored b	ests cor	ne from CURRENT quali	fying seasor	1					
<b>▶</b> SP	11	Yassine KAMARA	JR	14.39m	47-21/2	3/29/25	10	1.23	11.23
DISC	7	Yassine KAMARA	JR	48.35m	158-8	3/29/25	18	1.11	19.11
			ROM	VIF STA	TE TEDI 1	Team Tota	al .	3	0.34

**Indianapolis 61 GLVC** 

as of 4/1/25 7:51 AM ET

LW: 17

Event	NQR	Athlete	Yr	Seasor	n Qual. Best	Date	Pl. Pts.	Bonus	TOTAL
Scored b	ests com	e from CURRENT qualifyir	ng seasor	1					
₽V	32	Mackenzie VANBIBBER	JR	3.65m	11-11¾	3/30/25	0.6	0.00	0.60
<b>▶</b> SP	37	Faith HENSEL	JR	13.06m	42-101/4	3/30/25	0.35	0.00	0.35
<b>SP</b>	44	Loria SNOWDEN	FR	13.01m	42-81/4	3/30/25	0.15	0.00	0.15
DISC	47	Zoe PENTECOST	SR	43.10m	141-5	3/30/25	0.075	0.00	0.08
<b>▶</b> HT	5	Zoe PENTECOST	SR	59.28m	194-6	3/30/25	22	2.47	24.47
► HT	18	Audra HOGAN	SR	53.79m	176-6	3/30/25	4	0.40	4.40
<b>▶</b> HT	40	MaKenna MASCHINO	SR	50.82m	166-9	3/30/25	0.25	0.00	0.25

INDIANAPOLIS TFRI Team Total

30.30

Biola (Calif.) **62 PacWest** 


Event	NQR	Athlete	Yr	Season	Qual. Best	Date	Pl. Pts.	Bonus	TOTAL
Scored be	ests com	e from CURRENT qualifying s	easo	n					
▶ 100H	11	Eboselulu OMOFOMA	FR	14.03	(1.6)	3/15/25	10	0.96	10.96
▶ 100H	27	Hannah HANSON	SO	14.38	(-0.2)	2/22/25	0.85	0.17	1.02
▶ 400H	27	Eboselulu OMOFOMA	FR	1:02.63		3/8/25	0.85	0.22	1.07
▶ 400H	35	Joley SPROUL	SR	1:03.29		3/29/25	0.45	0.00	0.45
▶ 400H	43	Hannah HANSON	SO	1:03.97		3/8/25	0.175	0.00	0.18
▶ 800m	12	Maggie WILLIAMS	JR	2:10.02		3/29/25	9	0.54	9.54
1500m	28	Bethany MAPES	JR	4:33.95		3/15/25	0.8	0.13	0.93
5000m	18	Bethany MAPES	JR	16:51.02		3/8/25	4	0.53	4.53
5000m	50	Lynette RUIZ	SR	17:26.73		3/8/25	0.01	0.00	0.01
4x100	49	Priscilla Jones, Audrey Mousa, Kailey Centers, Caden Hunter		47.72		3/29/25	0.025	0.00	0.03
4x400	34	Ariana Quintana, Hannah Hanson, Eboselulu Omofoma, Jaden Murray		3:54.08		3/15/25	0.5	0.00	0.50
PV	50	Reanna MAROON	SR	3.55m	11-7¾	3/29/25	0.01	0.00	0.01
LJ	26	Eboselulu OMOFOMA	FR	5.69m	18-8 (1.6)	3/29/25	0.9	0.13	1.03
TJ	48	Eboselulu OMOFOMA	FR	11.36m	37-31/4 (0.5)	3/15/25	0.05	0.00	0.05
		F	RIOI	A (CALI	F.) TFRI T	eam Tot	al	3	0.30



66

#### **USTFCCCA NCAA Division II Outdoor Track & Field**

# **National TFRI Team Summary**



as of 4/1/25 7:51 AM ET

LW:

denotes multiple-event rule in affect

#### WOMEN - 2025 Checkpoint #1, April 1

**West Liberty State** 63

**Mountain East** LW:

Event	NQR	Athlete	Yr	Seaso	n Qual. Best	Date	Pl. Pts. E	Bonus	TOTAL
Scored b	ests com	e from CURRENT qualifying s	easor	1					
<b>▶</b> LJ	3	Ky'Ara ROSS	SO	6.13m	20-1½ (-3.0)	3/29/25	26	2.70	28.70
LJ	26	Sierra LANHAM	JR	5.69m	18-8 (-3.4)	3/29/25	0.9	0.13	1.03
		WEST L	IBER	TY STA	ATE TFRI T	eam Tota	ıl	2	9.73

**UW-Parkside** 64

**GLIAC** LW:

Event	NQR	Athlete	Yr	Season	Qual. Best	Date	Pl. Pts.	Bonus	TOTAL
Scored be	ests con	ne from CURRENT qualifying se	asoı	n					
Steeple	7	Johanna EBERT	FR	10:50.48		3/28/25	18	1.31	19.31
▶ 5000m	13	Abbi STEINER	SO	16:44.58		3/28/25	8	0.90	8.90
HJ	45	Nailah TAYLOR	SO	1.63m	5-41/4	3/29/25	0.125	0.00	0.13
<b>▶</b> TJ	26	Essence BURROWS	FR	11.63m	38-2 (1.4)	3/29/25	0.9	0.15	1.05
UW-PARKSIDE TFRI Team Total									9.38

**North Greenville** 65

**Conference Carolinas** LW:

Event	NQR	Athlete	Yr	Season	Qual. Best	Date	Pl. Pts.	Bonus	TOTAL
Scored b	ests con	ne from CURRENT qualifying se	aso	n					
200m	16	Hannah HILL	SR	23.88	(1.3)	3/22/25	5	0.60	5.60
LJ	49	Hannah HILL	SR	5.60mw	18-4½ (2.5)	3/22/25	0.025	0.00	0.03
JAV	48	Hannah HILL	SR	39.68m	130-2	3/22/25	0.05	0.00	0.05
► HEPT	6	Hannah HILL	SR	4,973		3/22/25	20	2.25	22.25
		NORTH	GR	EENVIL	LE TFRI T	eam Tot	al	2	7.92

LW:

			<b>ILLINOIS-SPR</b>	INGFIELD TFRI	Team Tot	al	2	6.80
10,000m	49	Jordan SERRAHN	SR	37:58.45	3/28/25	0.025	0.00	0.03
10,000m	29	Kaleigh INNISS	JR	37:00.25	3/28/25	0.75	0.03	0.78
10,000m	4	Maddie MILLER	JR	34:29.52	3/28/25	24	2.00	26.00
Scored be	sts co	me from CURRENT	qualifying seaso	n				
Event	NQR	Athlete	Yr	Season Qual. Best	Date	Pl. Pts.	Bonus	TOTAL

**Illinois-Springfield** 

**Augusta PBC** 

> Pl. Pts. Bonus TOTAL Yr Season Oual. Best

Scored bests come from CURRENT qualifying season ▶ Steeple **Emily MCBRIDE** SR 10:45.74 3/29/25 24 1.73 **25.73 AUGUSTA TFRI Team Total** 25.73

Maryville (Mo.) 68

**GLVC** LW:

Event	NQR	Athlete	Yr	Seasor	Qual. Best	Date	Pl. Pts.	Bonus	TOTAL
Scored be	ests con	ne from CURRENT qualifying se	asor	า					
▶ 100m	9	Sarai BROWN	JR	11.53w	(3.7)	3/29/25	14	1.17	15.17
▶ 4x100	12	Makayla Myers, Sarai Brown, Chloe Davis, Emoni Owens		46.18		3/29/25	9	0.67	9.67
<b>▶</b> SP	34	Julia HAHN	JR	13.07m	42-10¾	3/22/25	0.5	0.00	0.50
▶ SP	44	Liz VERMILLION	JR	13.01m	42-81/4	3/29/25	0.15	0.00	0.15
<b>JAV</b>	46	Ayne HELD	FR	39.73m	130-4	3/29/25	0.1	0.00	0.10

MARYVILLE (MO.) TFRI Team Total

25.60

LW: 23

**Seattle Pacific** 69 **GNAC** 

Event Yr Season Qual. Best Pl. Pts. Bonus TOTAL Athlete Scored bests come from CURRENT qualifying season Hannah CHANG ▶ 100H 37 JR **14.51** 3/22/25 0.35 0.00 0.35 ▶ 1500m 38 Annika ESVELT SR 4:35.05 3/29/25 0.01 ▶ Steeple Mava EWING JR 10:48.00 3/8/25 1.50 23.50 ▶ 5000m Maya EWING JR 17:02.09 3/22/25 0.20 0.95 4x400 Hannah Chang, Johanna 3:57.43 3/22/25 0.075 0.00 0.08 Brown, Sophie Hanay, Jada Sarrys

SEATTLE PACIFIC TFRI Team Total

25.18



# **National TFRI Team Summary**



as of 4/1/25 7:51 AM ET Only those who score >0.01 pts are shown denotes multiple-event rule in affect

#### WOMEN - 2025 Checkpoint #1, April 1

Wayne State (Neb.) **70** 

**NSIC** LW:

Event	NQR	Athlete	Yr	Seasor	n Qual. Best	Date	Pl. Pts.	Bonus	TOTAL
Scored b	ests com	e from CURRENT qualifying se	aso	n					
<b>SP</b>	50	Brooklyn KRUSE	SO	12.89m	42-31/2	3/28/25	0.01	0.00	0.01
DISC	5	Reilly YOUNG	SR	48.88m	160-5	3/28/25	22	1.42	23.42
DISC	44	Brooklyn KRUSE	SO	43.46m	142-7	3/28/25	0.15	0.00	0.15
► HT	31	Hailey BAKER	SR	51.55m	169-2	3/28/25	0.65	0.00	0.65
▶ HT	37	Reilly YOUNG	SR	51.27m	168-3	3/28/25	0.35	0.00	0.35
		WAYNE:	STA	TE (NE	B.) TFRI 1	eam Tot	al	2	4.58

### WAYNE STATE (NEB.) TFRI Team Total

**Southern Nazarene** 

**GAC** LW:

Event	NQR	Athlete	Yr	Seasor	n Qual. Best	Date	Pl. Pts.   E	3onus	TOTAL
Scored b	ests con	ne from CURRENT qu	ialifying season	1					
HJ	50	Abriel THRASH	so	1.62m	5-3¾	3/29/25	0.01	0.00	0.01
► HEPT	5	Abriel THRASH	so	4,996		3/29/25	22	2.34	24.34
		c	CUTHERN N	Λ7ΛDE	NE TEDI	Toam Tot	al	2	1 25

#### **Charleston (W.Va.) 72**

**Mountain East** LW:

Event	NQR	Athlete	Yr	Seasor	Qual. Best	Date	Pl. Pts.	Bonus	TOTAL
Scored be	ests com	e from CURRENT qualifying se	aso	n					
▶ 1500m	34	Beth SYKES	JR	4:34.51		3/29/25	0.5	0.07	0.57
TJ	17	Laura DELGADO DE TORRES	JR	11.83m	38-9¾ (-0.1)	3/29/25	4.5	0.50	5.00
DISC	21	Brooke BURNS	SR	45.85m	150-5	3/29/25	2.5	0.18	2.68
► HT	9	Brooke BURNS	SR	56.14m	184-2	3/29/25	14	1.05	15.05
		CHARLES	STO	N (W.V	A.) TFRI T	eam Tota	al	2	3.30

#### Vanguard (Calif.) **73**

PacWest

Event	NQR	Athlete	Yr	Seaso	n Qual. Best	Date	Pl. Pts.	Bonus	TOTAL
Scored b	ests com	e from CURRENT qualifying s	easo	n					
▶ 200m	44	Brooke DALGITY	SR	24.45	(0.8)	3/29/25	0.15	0.00	0.15
▶ 400m	11	Eryn BURKE	SR	54.94		3/22/25	10	0.96	10.96
▶ 400m	40	Brooke DALGITY	SR	56.34		3/8/25	0.25	0.00	0.25
▶ 400H	18	Jordyn BURKE	SR	1:01.27		3/22/25	4	0.83	4.83
▶ 800m	41	Megan CHARLEY	FR	2:13.56		3/8/25	0.225	0.00	0.23
▶ 800m	44	Eryn BURKE	SR	2:13.96		3/29/25	0.15	0.00	0.15
▶ 1500m	27	Jessina MORALES	SR	4:33.91		3/15/25	0.85	0.13	0.98
▶ 1500m	35	Kate BARANSKI	SR	4:34.68		3/15/25	0.45	0.05	0.50
▶ 4x100	22	Jordyn Burke, Brooke Dalgity, Eryn Burke, Elizabeth Betten		46.59		3/22/25	2	0.08	2.08
• 4x400	20	Megan Charley, Elizabeth Betten, Eryn Burke, Brooke Dalgity		3:48.52		3/15/25	3	0.02	3.02
		VANG	IΔR	D (CAL	IF.) TFRI 1	eam Tot	al	2	3.15

**Fayetteville State 74** 

CIAA

29 LW: 45

Event	NQR	Athlete	Yr	Seasor	Qual. Best	Date	Pl. Pts.	Bonus	TOTAL
Scored b	ests com	e from CURRENT qualifying se	asor	1					
▶ 200m	32	Janya MOORE	SO	24.23w	(2.7)	3/22/25	0.6	0.22	0.82
▶ 4x100	30	Malaysia Barber, Janya Moore, Ziyah Etchison, Ronee Tudor		46.98		3/22/25	0.7	0.00	0.70
HJ	15	Domanique KNOWLES	SR	1.68m	5-6	3/22/25	6	0.53	6.53
TJ	9	Domanique KNOWLES	SR	11.96m	39-3 (0.5)	3/22/25	14	0.73	14.73
		FAYETTI	VIL	LE STA	TE TFRI T	eam Tota	al	2	2.77



# **National TFRI Team Summary**



as of 4/1/25 7:51 AM ET

LW:

denotes multiple-event rule in affect

#### WOMEN - 2025 Checkpoint #1, April 1

#### **Wayne State (Mich.) 75**

**GLIAC** LW:

Event	NQR	Athlete	Yr	Season Qual. Best	Date	Pl. Pts.	Bonus	TOTAL
Scored be	sts com	e from CURRENT qualifying se	aso	n				
▶ 400H	25	Keneisha THOMAS	SO	1:02.59	3/29/25	0.95	0.23	1.18
▶ 10,000m	7	Reagan JUSTICE	SR	34:52.00	3/28/25	18	1.42	19.42
▶ 10,000m	37	Annalee MISCH	SR	37:22.61	3/28/25	0.35	0.00	0.35
4x100	35	Elyse Miller, Avery Wilson, Hanne Bastiaansen, Rachel Overgaard		47.16	3/29/25	0.45	0.00	0.45
4x400	29	Makenzie Wellner, Avery Wilson, Renae Kutcha, Elyse Miller		3:52.29	3/29/25	0.75	0.00	0.75

WAYNE STATE (MICH.) IFRI TEAM TOTAL 22	<b>WAYNE STATE</b>	(MICH.) TFRI Team Total	22.1
--	--------------------	-------------------------	------

**Benedict 76** 

SIAC LW:

Event	NQR	Athlete	Yr	Season	Qual. Best	Date	Pl. Pts.	Bonus	TOTAL
Scored b	ests com	e from CURRENT qualifying se	asor	n					
▶ 100H	39	Santiona FREEMAN	SR	14.56	(2.0)	3/22/25	0.275	0.00	0.28
<b>▶</b> TJ	7	Jada DAVID	SR	12.24m	40-2 (1.7)	3/22/25	18	1.60	19.60
DISC	38	Yassmine CHAMBERS	JR	44.03m	144-6	3/29/25	0.3	0.00	0.30
			_			_	_		

BENEDICT TFRI Team Total	20.18

**PSAC** 

# **Edinboro**



43

LW: 34

Event	NQR	Athlete	Yr	Seasor	Qual. Best	Date	Pl. Pts.	Bonus	TOTAL
Scored be	ests com	e from CURRENT qualify	ing seaso	n					
▶ 400m	19	Berna ZUKINA	JR	55.48		3/29/25	3.5	0.43	3.93
HJ	27	Madeline NEWARK	JR	1.65m	5-5	3/22/25	0.85	0.10	0.95
JAV	40	Eden RUSH	SO	40.14m	131-9	3/29/25	0.25	0.00	0.25
HEPT	9	Madeline NEWARK	JR	4,632		3/22/25	14	0.91	14.91
			E	DINBO	RO TFRI	Team Tota	al	2	0.03

#### **Emporia State 78**

MIAA

Event	NQR	Athlete	Yr	Season Qu	ual. Best	Date	Pl. Pts.	Bonus	TOTAL
Scored b	ests com	e from CURRENT qualifying se	asoı	n					
▶ 400H	14	Abigael REID	SR	1:01.13		3/28/25	7	0.95	7.95
▶ 4x400	42	Abigael Reid, Scarlett Begley, Barbara Bentum, Isabella Davie		3:56.17		3/28/25	0.2	0.00	0.20
PV	12	Mia MANLEY	JR	3.87m 12	2-81/4	3/28/25	9	0.53	9.53
<b>T</b> J	32	Renee NICHOL	SR	11.52mw 37	7-9½ (2.8)	3/28/25	0.6	0.00	0.60
<b>▶</b> TJ	34	Jayda HARRIS	JR	<b>11.49m</b> 37	7-8½ (1.4)	3/28/25	0.5	0.00	0.50
<b>▶</b> SP	42	Emma SEIDL	SR	13.03m 42	2-9	3/28/25	0.2	0.00	0.20
DISC	38	Madison VERMETTEN	JR	<b>44.03m</b> 14	44-6	3/28/25	0.3	0.00	0.30
▶ HT	39	Madison VERMETTEN	JR	<b>50.88m</b> 16	66-11	3/28/25	0.275	0.00	0.28
		FM	PO	RIA STATI	F TFRI T	eam Tot	al	1	9.56

#### Alabama-Huntsville **79** GSC

LW:

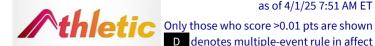
Event	NQR	Athlete	Yr	Seasor	n Qual. Best	Date	Pl. Pts.	Bonus	TOTAL
Scored be	sts com	e from CURRENT qualifying se	aso	n					
100m	50	Jordyn DORTCH	SO	11.96	(-1.6)	3/29/25	0.01	0.00	0.01
▶ 100H	30	Ivy TEACHEY	SO	14.42	(1.0)	3/29/25	0.7	0.10	0.80
▶ 400m	44	Grace HAMPEL	JR	56.41		3/29/25	0.15	0.00	0.15
▶ 400m	45	Aniya JOHNSON	SO	56.42		3/29/25	0.125	0.00	0.13
Steeple	37	Tamsyn GIBBS	FR	11:26.92		3/28/25	0.35	0.00	0.35
▶ 4x100	17	Deja Hines, Summer Sutherlin, Keziah Mickler, Jordyn Dortch		46.22		3/29/25	4.5	0.60	5.10
4x400	15	Deja Hines, Summer Sutherlin, Grace Hampel, Jordyn Dortch		3:46.79		3/29/25	6	0.05	6.05
PV	25	Raegan MILLER	JR	3.75m	12-31/2	3/29/25	0.95	0.03	0.98
DISC	40	TaNiyah THOMAS	SR	43.97m	144-3	3/22/25	0.25	0.00	0.25
<b>JAV</b>	16	Aspen ARROWSMITH	SO	44.71m	146-8	3/22/25	5	0.70	5.70
		ALABAMA:	-HU	NTSVIL	LE TFRI 1	eam Tot	al	1	9.51

#### **William Jewell** 80 **GLVC**

LW: Pl. Pts. Bonus TOTAL Yr Season Qual. Best Athlete Date Scored bests come from CURRENT qualifying season Caroline MAYES JR 13.89w (2.6) 3/28/25 18 1.50 **19.50** WILLIAM JEWELL TFRI Team Total 19.50



## **National TFRI Team Summary**



as of 4/1/25 7:51 AM ET

LW:

14 0.73 **14.73** 

0.18

17.46

0.00

0.175

denotes multiple-event rule in affect

#### WOMEN - 2025 Checkpoint #1, April 1

8	<b>81</b> West Alabama						
		GSC				LW:	33
Event	NQR	Athlete	Yr	Season Qual. Best	Date	Pl. Pts. Bonus	TOTAL

Event	NQR	Athlete	Yr	Seaso	on Qual. Best	Date	Pl. Pts.	Bonus	TOTAL
Scored b	ests con	ne from CURRENT qualifying se	asoı	า					
▶ 100m	12	Yakubu BALIKIS	SR	11.59	(1.5)	3/22/25	9	0.82	9.82
▶ 200m	13	Yakubu BALIKIS	SR	23.75	(-0.4)	3/22/25	8	0.78	8.78
4x100	39	Mikia Hutchings, Gabriel Stephens, Erica Smith, Yakubu Balikis		47.24		3/22/25	0.275	0.00	0.28

82	Catawba	

SAC LW:

WEST ALABAMA TFRI Team Total

Event	NQR	Athlete	Yr	Season Qual. Best	Date	Pl. Pts.	Bonus	TOTAL
Scored be	sts com	e from CURRENT qualifying se	aso	n				
▶ 1500m	36	Natalie ALMOND	SO	4:34.70	3/29/25	0.4	0.05	0.45
▶ 5000m	26	Madison CLAY	JR	17:01.13	3/22/25	0.9	0.23	1.13
10,000m	9	Madison CLAY	JR	35:02.98	3/29/25	14	1.22	15.22
▶ 10,000m	24	Hannah CAUDILL	SO	36:41.30	3/29/25	1	0.19	1.19
4x100	33	Letsi Burgos, Mallory Witherspoon, Skylar Southern, Efemena Egberi		47.12	3/22/25	0.55	0.00	0.55

CA	17	41	VE	84	H	BR.	ı :	Team	Total	18	3.54

**Tiffin** 83 **G-MAC** 



LW: 23

60

**▶** TJ

**▶** HEPT

9

43

18.88

Event	NQR	Athlete	Yr	Seasor	Qual. Best	Date	Pl. Pts.	Bonus	TOTAL
cored b	ests con	ne from CURRENT qualifying	seaso	n					
100H	46	Alena CHANEY	SR	14.63	(1.1)	3/30/25	0.1	0.00	0.10
200m	33	Nevaeh LEWIS	FR	24.30	(0.6)	3/30/25	0.55	0.14	0.69
800m	14	Ines MACADAM	SR	2:10.23		3/29/25	7	0.49	7.49
1500m	22	Ines MACADAM	SR	4:31.62		3/29/25	2	0.37	2.37
HJ	15	C'airra CARTER	SR	1.68m	5-6	3/30/25	6	0.53	6.53
PV	32	Makayla MAY	SO	3.65m	11-11¾	3/30/25	0.6	0.00	0.60
SP	34	Kaitlyn GUM	SO	13.07m	42-10¾	3/30/25	0.5	0.00	0.50
HT	49	Kaitlyn GUM	SO	50.06m	164-3	3/30/25	0.025	0.00	0.03
				TIFI	FIN TFRI T	eam Tot	al	1	8.31

Concord 84

**Mountain East** 

Event	NOR	Athlete	Vr	Seaso	n Oual. Best	Date	Pl. Pts.	Ronus	TOTAL
					, eaan Boot	Date		201140	
Scored b	oests com	e from CURRENT qualifying s	easo	1					
HJ	8	Cierra PARKER	FR	1.71m	5-71/4	3/22/25	16	1.21	17.21
▶ HEPT	29	Cassidy HAMMONDS	FR	4,107		3/22/25	0.75	0.00	0.75
				CONCO	RD TFRI 1	eam Tota	al .	1	7.96

**Clark Atlanta** 85 SIAC

LW: Athlete Yr Season Qual. Best Pl. Pts. Bonus TOTAL Event Scored bests come from CURRENT qualifying season 100m Jayla KENNEDY FR 11.77w (2.3) 3/22/25 0.95 0.22 1.17 ▶ 400m 33 Karon WARREN JR 56.04 0.55 0.64 3/29/25 0.09 ▶ 4x100 38 Morgan Graham, Jayla 47.20 3/29/25 0.3 0.00 0.30 Kennedy, Mariah Young, **Annivah Williams** 4x400 3:54.31 35 Jayla Kennedy, Kiyami 3/22/25 0.45 0.00 0.45 Zimmerman, Karon Warren, **Anniyah Williams** 

CLARK ATLANTA TFRI Team Total

3/15/25

3/29/25

JR 11.96m 39-3 (1.5)

JR 3,732

Augustana (S.D.) 86 NSIC

Shynique MCGEE

Shynique MCGEE

		NSIC					LV	V:
Event	NQR	Athlete	Yr	Season Qual. Best	Date	Pl. Pts.	Bonus	TOTAL
Scored be	ests con	ne from CURRENT qualifying se	asoı	n				
▶ 5000m	8	Ella BAKKEN	SR	16:41.44	3/28/25	16	1.08	17.08
		AUGU	STA	ANA (S.D.) TFRI 1	eam Tota	al	1	7.08



88

#### **USTFCCCA NCAA Division II Outdoor Track & Field**

# **National TFRI Team Summary**



as of 4/1/25 7:51 AM ET

12.74

denotes multiple-event rule in affect

#### WOMEN - 2025 Checkpoint #1, April 1

**Davenport (Mich.)** 87

**GLIAC** LW:

Event	NQR	Athlete	Yr	Season	Qual. Best	Date	Pl. Pts.	Bonus	TOTAL
Scored be	sts con	ne from CURRENT qualifying se	aso	n					
▶ 100m	34	Julia TUURI	SR	11.86w	(2.7)	3/30/25	0.5	0.00	0.50
Steeple	9	Ella BARYO	SR	10:52.14		3/28/25	14	1.19	15.19
▶ 4x100	44	Arrionnna Wallace, Jakya Mack- Smith, Jaiden Young, Julia Tuuri		47.55		3/30/25	0.15	0.00	0.15
DISC	46	Jayla PROCTER	SO	43.17m	141-8	3/21/25	0.1	0.00	0.10
		DAVENI	POR	RT (MICI	H.) TFRI 1	Team Tota	al	1	5.94

### **Oklahoma Christian**

**Lone Star** LW:

Event	NQR	Athlete	Yr	Season	Qual. Best	Date	Pl. Pts.	Bonus	TOTAL
Scored b	ests com	e from CURRENT qualifying se	asoı	1					
HJ	10	Laila AHMED	FR	1.70m	5-7	3/29/25	12	0.92	12.92
LJ	39	Mary LOFTISS	SO	5.63mw	18-5¾ (3.2)	3/29/25	0.275	0.00	0.28
		OKLAHOM	A C	HRISTI	AN TFRI T	eam Tot	al	1	3.19

### 89 CCA

**32** 

anistaus State	lacktriangle	3.
NA .	LW:	57

Event	NQR	Athlete	Yr	Season	Qual. Best	Date	Pl. Pts.	Bonus	TOTAL
Scored b	ests com	e from CURRENT qua	lifying season	1					
▶ 100m	26	Rionna WALLACE	JR	11.78w	(2.7)	3/1/25	0.9	0.19	1.09
▶ 400H	18	Mila REAL	SO	1:01.27		3/29/25	4	0.83	4.83
▶ 800m	16	Annie WILD	SO	2:10.37		3/29/25	5	0.46	5.46
▶ 800m	49	Crystal HERNANDEZ	SO	2:14.42		2/22/25	0.025	0.00	0.03
1500m	39	Tessa VASQUEZ	SO	4:35.08		3/29/25	0.275	0.01	0.29
1500m	46	Crystal HERNANDEZ	SO	4:35.95		3/29/25	0.1	0.00	0.10
▶ 5000m	41	Yahaira ZUNIGA	SR	17:16.75		3/1/25	0.225	0.00	0.23
▶ нт	25	Alexis NINO	JR	52.50m	172-3	3/1/25	0.95	0.10	1.05
			STANISLA	US STA	TE TFRI 1	eam Tot	al	1	3.07

#### **Alaska Anchorage** 90 **GNAC**

LW: Pl. Pts. Bonus TOTAL Event NOR Yr Season Oual. Best Scored bests come from CURRENT qualifying season ▶ 100H Liv HEITE 3/8/25 7 0.70 SO 14.10 (0.3)7.70 ▶ 400H 23 Liv HEITE SO 1:02.30 3/29/25 0.36 1.86 ▶ 1500m Ryann SMITH FR 4:35.54 3/22/25 0.225 0.00 0.23 Steeple Avery WILLIAMSON JR 11:31.20 3/22/25 0.175 0.00 0.18 ▶ LJ 45 Mya CAMPBELL FR 5.61m 18-5 (1.9) 3/22/25 0.125 0.00 0.13 **▶** HEPT Vivien LIESSFELD 2.5 0.16 21 SO 4,303 3/25/25 2.66

#### ALASKA ANCHORAGE TFRI Team Total

**Ferris State** 91 **GLIAC** 

LW:

Event	NQR	Athlete	Yr	Season Qual. Best	Date	Pl. Pts.	Bonus	TOTAL
Scored be	ests con	ne from CURRENT qualify	ing season	1				
Steeple	12	Whitney FARRELL	JR	10:57.68	3/28/25	9	0.82	9.82
			FERE	RIS STATE TFRI T	Team Tota	al		9.82


#### Colorado Mesa 92

**RMAC** 

Event	NQR	Athlete	Yr	Season Qual. Best	Date	Pl. Pts.	Bonus	TOTAL
Scored be	sts com	e from CURRENT qualifying s	easoı	n				
▶ 800m	21	Brooke MILLER	JR	2:10.83c (2:11.53A)	3/29/25	2.5	0.36	2.86
▶ 1500m	24	Brooke MILLER	JR	<b>4:32.43c</b> (4:38.28A)	3/22/25	1	0.29	1.29
▶ 1500m	26	Megan HODGES	JR	<b>4:33.48c</b> (4:39.36A)	3/29/25	0.9	0.18	1.08
Steeple	40	Shirley WEAVER	FR	<b>11:29.62c</b> (11:46.40A)	3/29/25	0.25	0.00	0.25
▶ SP	40	Christina PALMER	SR	13.05mA 42-9¾	3/29/25	0.25	0.00	0.25
DISC	33	Christina PALMER	SR	<b>44.41mA</b> <i>145-9</i>	3/29/25	0.55	0.00	0.55
DISC	45	Kaiya GRAVES	SO	<b>43.28mA</b> <i>142-0</i>	3/29/25	0.125	0.00	0.13
DISC	50	Kylie MAYER	FR	<b>43.02mA</b> 141-2	3/29/25	0.01	0.00	0.01
<b>▶</b> HT	20	Augustine HANCOCK	JR	<b>53.48mA</b> 175-6	3/29/25	3	0.33	3.33
		COL	LORA	ADO MESA TFRI T	eam Tot	al		9.74



# **National TFRI Team Summary**



as of 4/1/25 7:51 AM ET

LW:

LW:

8.52

LW:

LW:

denotes multiple-event rule in affect

#### WOMEN - 2025 Checkpoint #1, April 1

93		RMAC					LV	V:
Event	NQR	Athlete	Yr	Season Qual. Best	Date	Pl. Pts.	Bonus	TOTAL
cored be	ests co	me from CURRENT qualifyinք	g seasor	1				
10,000m	50	Lydia PETERS	JR	<b>37:58.82c</b> (39:09.76A)	3/22/25	0.01	0.00	0.01
TJ	12	Camila SALVUCCI		<b>11.92mA</b> 39-1¼ (0.0)	3/29/25	9	0.66	9.66
		С	HADR	ON STATE TFRI T	eam Tot	al		9.67
_	_	N authoricant a		Nel a la a sac	- 61-			
94	4	Northweste	rn C	Klanom	a Sta	ite		
		GAC					LV	V:
Event	NQR	Athlete	Yr	Season Qual. Best	Date	Pl. Pts.	Bonus	TOTAL
cored be	ests co	me from CURRENT qualifying	g seasor	1				
4x100	50	Harmonie Hughes, Diamond		47.76	3/22/25	0.01	0.00	0.01
		Hilton, Gabriella Hall, Dariann Thompson	ie					
· JAV	13	Hilton, Gabriella Hall, Dariann Thompson Ashley LOW		<b>46.42m</b> <i>152-4</i>	3/29/25	8	1.18	9.18
· JAV	13	Thompson Ashley LOW	FR		-, -, -			9.18 9.19
JAV	13	Thompson Ashley LOW NORTHWESTERN OK	FR		-, -, -			
	_	Thompson Ashley LOW	FR		-, -, -			
9.	_	Thompson Ashley LOW NORTHWESTERN OK	FR		-, -, -			9.19
	_	Thompson Ashley LOW NORTHWESTERN OK Limestone	FR		-, -, -		LV	9 <b>.19</b> √:
9!	5 NQR	Thompson Ashley LOW NORTHWESTERN OK Limestone SAC	FR (LAHO)	MA STATE TFRI T	eam Tot	al	LV	9 <b>.19</b> √:
9.	5 NQR	Thompson Ashley LOW  NORTHWESTERN OK  Limestone SAC  Athlete	FR (LAHO)  Yr g seasor	MA STATE TFRI T	eam Tot	al	LV	9 <b>.19</b> √:
<b>9</b> .  Event  Scored be	NQR ests co	Thompson Ashley LOW  NORTHWESTERN OK  Limestone SAC  Athlete me from CURRENT qualifying	FR (LAHO)  Yr g seasor SR SR	Season Qual. Best 11.90m 39-½ (0.7) 11.47mw 37-7¾ (2.1)	Date 3/22/25 3/22/25	Pl. Pts.   8   0.35	LV Bonus	9.19 √: TOTAL
<b>9</b> .  Event  Scored be	NQR ests con	Thompson Ashley LOW  NORTHWESTERN OK  Limestone SAC  Athlete me from CURRENT qualifying Leah DOTSON	FR (LAHO)  Yr g seasor SR SR	Season Qual. Best	Date 3/22/25 3/22/25	Pl. Pts.   8   0.35	LW Bonus 0.62 0.00	9.19 √: TOTAL 8.62
9!	NQR ests con	Thompson Ashley LOW  NORTHWESTERN OK  Limestone SAC  Athlete me from CURRENT qualifying Leah DOTSON Tyleah MOORER	FR (LAHO)  Yr g seasor SR SR	Season Qual. Best 11.90m 39-½ (0.7) 11.47mw 37-7¾ (2.1)	Date 3/22/25 3/22/25	Pl. Pts.   8   0.35	LW Bonus 0.62 0.00	9.19  √:  TOTAL  8.62  0.35  8.97
<b>Sevent</b> Scored beauty	NQR ests col 13 37	Thompson Ashley LOW  NORTHWESTERN OK  Limestone SAC  Athlete me from CURRENT qualifying Leah DOTSON	FR (LAHO)  Yr g seasor SR SR	Season Qual. Best 11.90m 39-½ (0.7) 11.47mw 37-7¾ (2.1)	Date 3/22/25 3/22/25	Pl. Pts.   8   0.35	LW Bonus 0.62 0.00	9.19  √:  TOTAL  8.62  0.35
<b>9</b> .  Event  Scored be	NQR ests col 13 37	Thompson Ashley LOW  NORTHWESTERN OK  Limestone SAC  Athlete me from CURRENT qualifying Leah DOTSON Tyleah MOORER	FR (LAHO)  Yr g seasor SR SR	Season Qual. Best 11.90m 39-½ (0.7) 11.47mw 37-7¾ (2.1)	Date 3/22/25 3/22/25	Pl. Pts.   8   0.35	LW Bonus 0.62 0.00	9.19 V: TOTAL 8.62 0.35 8.97
<b>9</b> .  Event  Goored be	NQR ests col 13 37	Thompson Ashley LOW  NORTHWESTERN OK  Limestone SAC  Athlete me from CURRENT qualifying Leah DOTSON Tyleah MOORER  Fort Lewis	FR (LAHO)  Yr g seasor SR SR	Season Qual. Best 11.90m 39-½ (0.7) 11.47mw 37-7¾ (2.1)	Date 3/22/25 3/22/25	Pl. Pts.   8   0.35	LW:	9.19 V: TOTAL 8.62 0.35 8.97 40

#### **Carson-Newman** SAC

Event NOR Athlete Yr Season Oual. Best Pl. Pts. Bonus TOTAL Scored bests come from CURRENT qualifying season ▶ LJ Sydney MCCARTY 3/22/25 7 0.80 SR **5.88m** 19-3½ (0.7) LJ **Brooke TAYLOR** JR **5.68m** 18-7¾ (0.4) 3/22/25 0.65 0.10 0.75 CARSON-NEWMAN TFRI Team Total 8.55

### **Cedarville G-MAC**

Yr Season Qual. Best Pl. Pts. Bonus TOTAL Athlete Scored bests come from CURRENT qualifying season 100m 17 Summer SWARTWOUT FR 11.65w (3.4) 3/30/25 0.57 5.07 4.5 ▶ 200m 22 Summer SWARTWOUT FR 24.15 3/30/25 0.30 2.30 ▶ 1500m 25 **Emily WALSH** SR 4:33.30 3/30/25 0.95 0.20 1.15

CEDARVILLE TFRI Team Total

#### **Belmont Abbey** 99

**Conference Carolinas** 

Event	NQR	Athlete	Yr	Season	Qual. Best	Date	Pl. Pts.	Bonus	TOTAL			
Scored bests come from CURRENT qualifying season												
▶ 100H	21	Isabelle FLORES	SR	14.28	(0.6)	3/29/25	2.5	0.36	2.86			
▶ 400H	17	Isabelle FLORES	SR	1:01.25		3/29/25	4.5	0.85	5.35			
HEPT	48	Haley KELLS	SR	3,638		3/22/25	0.05	0.00	0.05			
		BELMONT ABBEY TFRI Team Total							8.25			

#### **Bloomsburg** 100

Event	NQR	Athlete	Yr	Seasor	Qual. Best	Date	Pl. Pts.	Bonus	TOTAL		
Scored bests come from CURRENT qualifying season											
▶ 100H	49	Abby PARISE	FR	14.65w	(2.7)	3/29/25	0.025	0.00	0.03		
<b>JAV</b>	14	Kelly LESZCYNSKI	JR	46.27m	151-10	3/29/25	7	1.14	8.14		
JAV	50	Abbey` HENGST	SO	39.56m	129-10	3/29/25	0.01	0.00	0.01		



# **National TFRI Team Summary**



as of 4/1/25 7:51 AM ET Only those who score >0.01 pts are shown denotes multiple-event rule in affect

LW:

LW:

7.42

#### WOMEN - 2025 Checkpoint #1, April 1

LW:

Pl. Pts. Bonus TOTAL

Anderson (S.C.) 101

Event	NQR	Athlete	Yr	Season Qual. Best	Date	Pl. Pts.	Bonus	TOTAL				
Scored bests come from CURRENT qualifying season												
400m	20	Lacey BOOZER	SR	55.52	3/29/25	3	0.41	3.41				
10,000m	19	Kennedy ROUSH	SO	36:00.96	3/29/25	3.5	0.54	4.04				
PV	30	Avery MARSHALL	FR	<b>3.66m</b> 12-0	3/29/25	0.7	0.00	0.70				
D1/	40	D. I. LENIGNIC	-	5 F.C 11 O	2/22/25	0.005	0.00					

#### ANDERSON (S.C.) TFRI Team Total

8.17

**Truman** 

LW:

					TRUMAN TERI	al	<del>,</del>	7.92		
	1500m	20	Addie MATHIS	SR	4:30.97	3/28/25	3	0.44	3.44	
	1500m	18	Lexy HENRIKSON	SR	4:30.64	3/28/25	4	0.48	4.48	
Scored bests come from CURRENT qualifying season										
	Event	NQR	Athlete	Yr	Season Qual. Best	Date	Pl. Pts.	Bonus	TOTAL	

Lincoln (Pa.) 103

CIAA LW:

Yr Season Qual. Best

Scored b	ests con	ne from CURRENT qua	lifying season				
▶ 400m	14	Kamani JOHNS	SR <b>55.10</b>	3/29/25	7	0.76	7.70
			LINCOLN (PA.) T	FRI Team Total		7	7.76

**Southern Arkansas** 

**GAC** LW:

Event	NQR	Athlete	Yr	Seasor	n Qual. Best	Date	Pl. Pts.	Bonus	TOTAL			
Scored bests come from CURRENT qualifying season												
<b>▶</b> SP	16	Irieyanna WILSON	SR	13.82m	45-41/4	3/8/25	5	0.48	5.48			
<b>SP</b>	44	Kailyn THOMAS	SR	13.01m	42-81/4	3/1/25	0.15	0.00	0.15			
DISC	27	Kailyn THOMAS	SR	45.39m	148-11	3/20/25	0.85	0.05	0.90			
► HT	24	Kailyn THOMAS	SR	52.61m	172-7	3/8/25	1	0.12	1.12			
SOUTHERN ARKANSAS TFRI Team Total								7.65				

Florida Southern **105** 

	COI	Iuu	uci	
S	unsh	nine		

Event	NQR	Athlete	Yr	Season Qual. Best	Date	Pl. Pts.	Bonus	TOTAL
Scored bes	sts com	e from CURRENT qualifying se	asoı	n				
▶ 5000m	22	Emma MUSSANTE	SR	16:57.11	2/22/25	2	0.34	2.34
10,000m	18	Emma MUSSANTE	SR	36:00.69	3/28/25	4	0.54	4.54
10,000m	34	Mya STAM	SR	37:08.78	3/28/25	0.5	0.00	0.50
10,000m	42	Ellie FLUMAN	SR	37:31.64	3/28/25	0.2	0.00	0.20
FLORIDA SOUTHERN TFRI Team Total								7.58

**UPR Rio Piedras** 106

Independents

Event	NQR	Athlete	Yr	Seasoi	n Qual. Best	Date	Pl. Pts.	Bonus	TOTAL
Scored b	ests con	ne from CURRENT qualifying se	asor	1					
4x100	32	Enith Maysonet Rivera, Briannyx Maldonado, Claudia Fernandez, Estefania Rivera- gonzalez		47.08		2/22/25	0.6	0.00	0.60
▶ 4x400	27	Victoria Nieves Rios, Alondra Mas Net, Camila Ortiz Ruiz, Valeria Carrasquillo		3:52.13		2/22/25	0.85	0.00	0.85
HJ	27	Daniela ALEJANDO	SR	1.65m	5-5	2/22/25	0.85	0.10	0.95
LJ	17	Claudia FERNANDEZ	SR	5.80m	19-1/2 (-0.3)	2/22/25	4.5	0.52	5.02

#### **Findlay** 107

100 **G-MAC** LW: 7

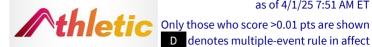
UPR RIO PIEDRAS TFRI Team Total

Event	NQR	Athlete	Yr	Seaso	n Qual. Best	Date	Pl. Pts.	Bonus	TOTAL			
Scored bests come from CURRENT qualifying season												
▶ 400H	40	Zanri BLACK	FR	1:03.46		3/30/25	0.25	0.00	0.25			
▶ PV	21	Colleen STEINMETZ	FR	3.79m	12-51/4	3/30/25	2.5	0.20	2.70			
▶ PV	21	Tru BUDDENBERG	SO	3.79m	12-51/4	3/30/25	2.5	0.20	2.70			
<b>S</b> P	25	Coulter BROOKE	SR	13.49m	44-31/4	3/30/25	0.95	0.07	1.02			
<b>▶</b> HT	35	Kelsey KENNON	SR	51.32m	168-5	3/30/25	0.45	0.00	0.45			
FINDLAY TERLET TO THE TANK									- 44			

FINDLAY TFRI Team Total



## **National TFRI Team Summary**



as of 4/1/25 7:51 AM ET

LW:

LW:

LW:

5 0.56 **5.56** 

5.56

3/29/25

ADELPHI TFRI Team Total

denotes multiple-event rule in affect

#### WOMEN - 2025 Checkpoint #1, April 1

#### **Central Oklahoma** 108

LW:

Event	NQR	Athlete	Yr	Season	Qual. Best	Date	Pl. Pts.	Bonus	TOTAL
Scored b	ests com	e from CURRENT qualifying se	aso	n					
▶ 100H	32	Deriayah LEE	SO	14.43w	(3.1)	3/22/25	0.6	0.08	0.68
▶ 400m	31	Treasure VALLERIE	SO	55.97		3/22/25	0.65	0.13	0.78
▶ 400m	35	Sai BROOKINS-FLEMING	SO	56.11		3/22/25	0.45	0.04	0.49
4x100	40	Kerrigan Huynh, Treasure Vallerie, Sai Brookins-Fleming, Genevieve Young		47.35		3/29/25	0.25	0.00	0.25
4x400	17	Sai Brookins-Fleming, Kerrigan Huynh, Deriayah Lee, Treasure Vallerie		3:47.61		3/29/25	4.5	0.04	4.54

#### CENTRAL OKLAHOMA TFRI Team Total 6.74

#### **Northern Michigan** 109

**GLIAC** LW:

Event	NQR	Athlete	Yr	Season Qual. Best	Date	Pl. Pts. E	Bonus 1	TOTAL				
Scored bests come from CURRENT qualifying season												
100H	15	Crystal WALKER	SR	<b>14.17w</b> (3.4)	3/29/25	6	0.56	6.56				
▶ 400H	48	Ahna LARSON	SR	1:04.15	3/29/25	0.05	0.00	0.05				
Steeple	48	Dani VANLENTE	SO	11:34.98	3/29/25	0.05	0.00	0.05				

#### NORTHERN MICHIGAN TFRI Team Total 6.66

#### **Dallas Baptist** 110

**Lone Star** LW:

Event	NQR	Athlete	Yr	Season Qual. Best	Date	Pl. Pts.	Bonus	TOTAL			
Scored bests come from CURRENT qualifying season											
▶ 800m	15	Ellie FRYE	JR	2:10.36	3/29/25	6	0.46	6.46			
▶ 1500m	43	Lesli SALAS	SO	4:35.66	3/29/25	0.175	0.00	0.18			
4x400	50	Ellie Frye, Jesse Swan, Addyson Hulett, Danielle Graham		3:58.13	3/29/25	0.01	0.00	0.01			
DALLAS BAPTIST TFRI Team Total 6											

# **Sioux Falls**

**NSIC** 

Event	NQR	Athlete	Yr	Seasor	n Qual. Best	Date	Pl. Pts.	Bonus	TOTAL	
Scored bests come from CURRENT qualifying season										
HJ	20	Dani MINSAAS	SO	1.66m	5-51/4	3/28/25	3	0.24	3.24	
▶ PV	32	Peyton HANSON	SO	3.65m	11-11¾	3/28/25	0.6	0.00	0.60	
₽V	32	McKenna COMSTOCK	SR	3.65m	11-11¾	3/28/25	0.6	0.00	0.60	
<b>▶</b> SP	47	Nicole FLYNN	SR	13.00m	42-8	3/28/25	0.075	0.00	0.08	
DISC	26	Delanie VANDRIEL	JR	45.50m	149-4	3/28/25	0.9	0.08	0.98	
DISC	34	Kamry LINDSEY	SR	44.27m	145-3	3/28/25	0.5	0.00	0.50	
DISC	41	Nicole FLYNN	SR	43.95m	144-3	3/28/25	0.225	0.00	0.23	
<b>▶</b> JAV	37	Olivia BAUMBERGER	SR	40.31m	132-3	3/28/25	0.35	0.00	0.35	
SIOUX FALLS TFRI Team Total									6.57	

Regis (Colo.)

Event	NQR	Athlete	Yr	Season	Qual. Best	Date	Pl. Pts.	Bonus	TOTAL
Scored be	ests com	e from CURRENT qualifying se	asor	1					
HJ	27	Bryn MCNAIR	FR	1.65mA	5-5	3/22/25	0.85	0.10	0.95
JAV	17	Lindsey CURE	FR	44.46mA	145-11	3/22/25	4.5	0.63	5.13

REGIS (COLO.) TFRI Team Total 6.07

**Adelphi** Northeast-10

Athlete Yr Season Oual. Best Pl. Pts. Bonus TOTAL

Scored bests come from CURRENT qualifying season Valencia BEAUBRUN JR **5.81mw** 19-3/4 (3.1)

114 SF State

		CCAA					LV	V:
Event	NQR	Athlete	Yr	Season Qual. B	est Date	Pl. Pts.	Bonus	TOTAL
Scored be	ests cor	ne from CURRENT qualifying	season	1				
Steeple	17	Daisy SALINAS	SR	11:04.65	3/8/25	4.5	0.58	5.08
<b>▶</b> TJ	42	Essence JACKSON	JR	<b>11.44m</b> 37-6½	(0.0) 3/22/25	0.2	0.00	0.20
SF STATE TFRI Team Total								5.28



# **National TFRI Team Summary**



as of 4/1/25 7:51 AM ET Only those who score >0.01 pts are shown denotes multiple-event rule in affect

LW:

LW:

#### WOMEN - 2025 Checkpoint #1, April 1

115	Cal	State	<b>East</b>	Bay
<b>_</b>	0000			

CCAA LW:

Event	NQR	Athlete	Yr	Seasoi	n Qual. Best	Date	Pl. Pts.	Bonus	TOTAL
Scored b	ests con	ne from CURRENT qualifying se	aso	n					
▶ 800m	18	Jenna RODRIGUEZ	JR	2:10.54		3/8/25	4	0.43	4.43
<b>▶</b> TJ	29	Julia CARMONA	FR	11.58m	38-0 (0.2)	3/22/25	0.75	0.06	0.81
CAL STATE EAST BAY TFRI Team Total									5.24

### **Western Colorado**

87

LW: 29

Event	NQR	Athlete	Yr	Season Qual. Best	Date	Pl. Pts.	Bonus	TOTAL				
Scored bests come from CURRENT qualifying season												
Steeple	23	Haley WOOD	SR	<b>11:14.14c</b> (11:30.54A)	3/29/25	1.5	0.26	1.76				
10,000m	27	Emma BERG	JR	<b>36:52.66c</b> (38:01.54A)	3/22/25	0.85	0.09	0.94				
10,000m	31	Gretchen SLATTUM	SR	<b>37:03.27c</b> (38:12.48A)	3/22/25	0.65	0.00	0.65				
▶ 10,000m	32	Lacey KUNZ	JR	<b>37:03.58c</b> (38:12.80A)	3/22/25	0.6	0.00	0.60				
HJ	50	Samantha BRETZ	SR	<b>1.62mA</b> 5-3¾	3/29/25	0.01	0.00	0.01				
LJ	37	Gabi HUGGINS	SO	<b>5.65mA</b> 18-6½ (0.2)	3/29/25	0.35	0.00	0.35				
<b>▶</b> HT	30	Rylee BLANTON	JR	<b>51.56mA</b> 169-2	3/29/25	0.7	0.00	0.70				

**WESTERN COLORADO TFRI Team Total** 5.02

# 117 Cal Poly Humboldt

LW:

CAL POLY HUMBOL DT TEPL Team Total													
HEPT	17	Grace KASBERGER	SR 4	4,410	3/6/25	4.5	0.38	4.88					
▶ 1500m	45	Artana NICE	FR 4	4:35.94	3/22/25	0.125	0.00	0.13					
Scored be	Scored bests come from CURRENT qualifying season												
Event	NQR	Atniete	Yr	Season Qual. Best	Date	Pl. Pts.   E	sonus   i	OTAL					

# **118 Drury**

LW:

Event	NQR	Athlete	Yr	Season Qual. Best	Date	Pl. Pts.	Bonus	TOTAL
Scored b	ests com	ne from CURRENT qualifying se	asoı	n				
100m	33	Lauren COLEMAN	FR	<b>11.85w</b> (2.4)	3/29/25	0.55	0.00	0.55
200m	19	Lauren COLEMAN	FR	<b>24.09w</b> (2.6)	3/29/25	3.5	0.37	3.87
JAV	36	Amelia WHITE	FR	<b>40.60m</b> 133-3	3/29/25	0.4	0.00	0.40
				DDIIDV TEDI 1	oam Tot	al		1 02

# **New Haven**

Northeast-10

LW:

Event	NQR	Athlete	Yr	Seasor	n Qual. Best	Date	Pl. Pts.	Bonus	TOTAL	
Scored bests come from CURRENT qualifying season										
▶ 100H	19	Jada KAMTHA	SO	14.21	(1.9)	3/29/25	3.5	0.49	3.99	
<b>▶</b> TJ	37	Gabrielle TEEL	SR	11.47m	37-7¾ (-2.4)	3/29/25	0.35	0.00	0.35	
NEW HAVEN TFRI Team Total								4.34		

#### **McKendree** 120

**GLVC** LW:

Event	NQR	Athlete	Yr	Seasoi	n Qual. Best	Date	Pl. Pts.	Bonus	TOTAL	
Scored bests come from CURRENT qualifying season										
▶ 400m	32	Mickayla SUTHERLAND	FR	56.01		3/22/25	0.6	0.10	0.70	
• 4x400	48	Adonya Taylor, Divine Ozomma, Iyanna Dear, Mickayla Sutherland		3:57.89		3/29/25	0.05	0.00	0.05	
LJ	20	Shinelle JHAGROO	FR	5.78m	18-11¾ (0.0)	3/22/25	3	0.45	3.45	
MCKENDREE TFRI Team Total								4.20		

#### **Fort Valley State** 121

SIAC

Event	NQR	Athlete	Yr	Season	Qual. Best	Date	Pl. Pts.	Bonus	TOTAL		
Scored bests come from CURRENT qualifying season											
<b>▶</b> SP	30	Diamond RICHARDSON	SR	13.17m	43-21/2	3/8/25	0.7	0.00	0.70		
DISC	20	Diamond RICHARDSON	SR	45.90m	150-7	3/22/25	3	0.20	3.20		
FORT VALLEY STATE TFRI Team Total									3.90		

# **Black Hills State**

Event	NQR	Athlete	Yr	Season Qual. Best	Date	Pl. Pts.	Bonus	TOTAL	
Scored be	sts con	ne from CURRENT qualifyi	ing season	1					
▶ 400H	20	Kendall TIETJEN	JR	1:01.48c (1:01.37A)	3/29/25	3	0.71	3.71	
10,000m	45	Abigail ROBBERSON	SO	<b>37:45.15c</b> (38:55.66A)	3/22/25	0.125	0.00	0.13	
BLACK HILLS STATE TFRI Team Total									



# **National TFRI Team Summary**



as of 4/1/25 7:51 AM ET Only those who score >0.01 pts are shown denotes multiple-event rule in affect

LW:

#### WOMEN - 2025 Checkpoint #1, April 1

#### **Northern State 123**

LW:

Event	NQR	Athlete	Yr	Seasor	Qual. Best	Date	Pl. Pts.	Bonus	TOTAL
Scored b	ests com	e from CURRENT qualify	ing seaso	1					
▶ 100m	40	Renea TAYLOR	SR	11.90w	(2.1)	3/22/25	0.25	0.00	0.25
▶ 100H	33	Renea TAYLOR	SR	14.49w	(2.2)	3/22/25	0.55	0.00	0.55
▶ 400H	32	Renea TAYLOR	SR	1:02.96		3/22/25	0.6	0.08	0.68
HJ	27	Tayla DOBRENSKI	SO	1.65m	5-5	3/22/25	0.85	0.10	0.95
<b>▶</b> HEPT	24	Morgan SHELDON	JR	4,268		3/22/25	1	0.09	1.09
							_		

#### NORTHERN STATE TFRI Team Total

3.51

# 124

### **Point Park (Pa.)**

**Mountain East** LW:

Event	NQR	Athlete	Yr	Season Qual. Best	Date	Pl. Pts.	Bonus	TOTAL				
Scored b	Scored bests come from CURRENT qualifying season											
HJ	20	Dunya VAN DEN TOOREN	FR	<b>1.66m</b> 5-51/4	3/22/25	3	0.24	3.24				
► HEPT	42	Dunya VAN DEN TOOREN	FR	3,754	3/29/25	0.2	0.00	0.20				
POINT PARK (PA.) TFRI Team Total												

#### Millersville 125

LW:

Event	NQR	Athlete	Yr	Seasor	n Qual. Best	Date	Pl. Pts.	Bonus	TOTAL
Scored b	ests com	e from CURRENT qualifying	seaso	n					
▶ 100H	50	Katelyn MURPHY	SO	14.66	(1.1)	3/29/25	0.01	0.00	0.01
4x400	49	Aubrey Sydnor, Jillian Sydnor, Miranda Jimenez, Brye Wojcik		3:58.07		3/29/25	0.025	0.00	0.03
SP	40	Sarah HESSLER	JR	13.05m	42-9¾	3/29/25	0.25	0.00	0.25
DISC	36	Sarah HESSLER	JR	44.05m	144-6	3/29/25	0.4	0.00	0.40
<b>▶</b> HT	21	Sarah HESSLER	JR	53.04m	174-0	3/29/25	2.5	0.22	2.72
	MILLERSVILLE TFRI Team Total							3	3.41

# 126 Newberry

SAC LW:

Event	NQR	Athlete	Yr	Seasoi	n Qual. Best	Date	Pl. Pts.	Bonus	TOTAL		
Scored	Scored bests come from CURRENT qualifying season										
HJ	27	Isabel FARUP	FR	1.65m	5-5	3/15/25	0.85	0.10	0.95		
► HT	22	Andrea PASCUAL RIVERA	SR	52.91m	173-7	3/29/25	2	0.19	2.19		
NEWBERRY TFRI Team Total									3.14		

# 127 Spring Hill (Ala.)

Event	NQR	Athlete	Yr	Season	Qual. Best	Date	Pl. Pts.	Bonus	TOTAL
Scored b	ests con	ne from CURRENT qualify	ing season	1					
▶ 100m	43	JaTerralyn HAMILTON	FR	11.92	(1.6)	3/29/25	0.175	0.00	0.18
<b>▶</b> TJ	32	Tiana SMITH	JR	11.52mv	37-9½ (3.3)	3/15/25	0.6	0.00	0.60
<b>JAV</b>	22	Zaniya RUSH	FR	42.90m	140-9	3/1/25	2	0.19	2.19

#### SPRING HILL (ALA.) TFRI Team Total

Kutztown **128** 

**PSAC** LW:

Event	NQR	Athlete	Yr	Season Qual. Best	Date	Pl. Pts.	Bonus	TOTAL				
Scored bests come from CURRENT qualifying season												
Steeple	31	Sophia KNERR	SR	11:22.61	3/29/25	0.65	0.00	0.65				
▶ 4x100	41	Kiana Young, Beth Schearer, Raechel Bonner, Brook Smith		47.37	3/29/25	0.225	0.00	0.23				
PV	32	Natalie HOLLAND	FR	3.65m 11-11¾	3/29/25	0.6	0.00	0.60				
<b>▶</b> TJ	24	Delaney BEARD	SR	<b>11.66m</b> 38-31/4 (0.5)	3/29/25	1	0.20	1.20				
			KI	ITTTOWN TEDI	Toam Tot	al		2 68				

#### **Nova Southeastern** 129

**Sunshine** LW:

Event	NQR	Athlete	Yr	Season Qual. Best	Date	Pl. Pts.	Bonus	TOTAL
Scored be	ests con	ne from CURRENT qualifying s	easor	1				
▶ 1500m	23	Jill THORNING	SO	4:31.80	2/28/25	1.5	0.35	1.85
▶ 5000m	32	Jill THORNING	SO	17:02.84	2/22/25	0.6	0.18	0.78
NOVA SOUTHEASTERN TERI Team Total								2 63



# **National TFRI Team Summary**



as of 4/1/25 7:51 AM ET

		Conference Carolina	as					LV	V:
	NQR		Yr		Qual. Best	Date	Pl. Pts.	Bonus	TOTAL
Scored be	ests co	me from CURRENT qualifying s	easor	1					
100m	36	Eseose OKODUWA		11.88w	(2.1)	3/22/25	0.4	0.00	0.40
200m	30	Eseose OKODUWA	SR	24.22w	(2.2)	3/29/25	0.7	0.23	0.93
4x100	28	Kamille Cunningham, Triniti Muldrow-Green, Jermyra Bethel, Eseose Okoduwa		46.84		3/29/25	0.8	0.00	0.80
HEPT	34	Kamille CUNNINGHAM	SO	3,900		3/22/25	0.5	0.00	0.50
			C	ONVER	SE TFRI 1	eam Tot	al		2.63
13	1	<b>MSU Denver</b>							
ТЭ	<b>T</b>	RMAC						L٧	V:
Event	NQR	Athlete	Yr	Seasor	Qual. Best	Date	Pl. Pts.	Bonus	TOTAL
Scored be	ests co	me from CURRENT qualifying s	easor	1					
Steeple	42	Marin SMITH	FR	11:31.10	<b>c</b> (11:47.91A)	3/22/25	0.2	0.00	0.20
10,000m	22	Marissa BRUNO	SO	36:30.33	<b>c</b> (37:38.51A)	3/22/25	2	0.28	2.28
			MSL	J DENV	ER TFRI 1	eam Tot	al		2.48
12	2	Winston-Sale	m	Sta	te				
13	Z								. ,
		CIAA						L۱	V:
		Athlete	Yr	•	Qual. Best	Date	Pl. Pts.	Bonus	TOTAL
Event	NQR			_					
		me from CURRENT qualifying s	easor	1					
		me from CURRENT qualifying s Kamauree Randolph, Asheika Smith, Lydia Chapple, Brianna Benloss	easor	46.60		3/29/25	1.5	0.07	1.57

		Coton IIII					•		10		
13	3	Seton Hill					•		<b>110</b>		
		PSAC						LW:	23		
Event	NOR	Athlete	Yr	Seasoi	n Qual. Best	Date	Pl. Pts.	Bonus	TOTAL		
		me from CURRENT qualifying se	asor	•	. (						
▶ 400H	29	Haley BRENNY	SR	1:02.87		3/29/25	0.75	0.11	0.86		
▶ 4x400	26	Haley Brenny, Nemani Moon,		3:51.88		3/29/25	0.9	0.00	0.90		
		Artemis Conaboy, Layla Robertson									
HEPT	33	Koschinya JEFFERSON	SR	3,928		3/29/25	0.55	0.00	0.55		
			SE	TON H	ILL TFRI 1	eam Tot	al		2.31		
12	Л	Tuskegee									
T2	4	SIAC							,		
								LW	l:		
	NQR		Yr		n Qual. Best	Date	Pl. Pts.	Bonus	TOTAL		
		me from CURRENT qualifying se			()		_				
200m	22	An'Janae LATCHINSON	_	24.15	(0.2)	3/29/25	2	0.30	2.30		
			1	USKE	GEE TFRI 1	eam Tot	al		2.30		
13	135 Northwood (Mich.)										
10		G-MAC						LW	<i>l</i> :		
Event	NQR	Athlete	Yr	Seasoi	n Qual. Best	Date	Pl. Pts.	Bonus	TOTAL		
Scored b	ests co	me from CURRENT qualifying se	asor	า							
SP	22	Kelsey HANSEN	SO	13.61m	44-8	3/22/25	2	0.22	2.22		
		NORTHW	<i>1</i> 00	D (MIC	H.) TFRI 1	Team Tot	al		2.22		
12	6	Claflin									
TO	O	CIAA						LW	1.		
		0		1							
Event	NQR	Athlete	Yr		n Qual. Best	Date	Pl. Pts.	Bonus	TOTAL		
100H	26	me from CURRENT qualifying se Obiageli AKUBUDE		14.37	(0.2)	2/22/25	0.9	0.19	1.09		
4x100	34	Jhourni Eason, Jadah Rasool,	30	47.14	(0.2)	3/22/25 3/22/25	0.9	0.19	0.50		
7 43100	34	Morgan Coverson-Springs, Brea Childs		71.14		3/22/23	0.5	0.00	0.50		
▶ 4x400	39	Jonnica Fuller, Obiageli Akubude, Morgan Coverson- Springs, Brea Childs		3:55.39		3/22/25	0.275	0.00	0.28		
TJ	39	Jhnyia KNUCKLES	SO	11.46m	37-7¼ (0.8)	3/22/25	0.275	0.00	0.28		
				CLAF	LIN TFRI 1	Team Tot	al		2.14		



## **National TFRI Team Summary**



as of 4/1/25 7:51 AM ET

denotes multiple-event rule in affect

#### WOMEN - 2025 Checkpoint #1, April 1

▶ 800m

▶ LJ

▶ 5000m

33

<b>137</b>	<b>UT Tyler</b>
<b></b>	<b>Lone Star</b>

92

LW: 45

Event	NQR	Athlete	Yr	Season	Qual. Best	Date	Pl. Pts.	Bonus	TOTAL				
Scored b	Scored bests come from CURRENT qualifying season												
▶ 100m	45	Brandi DRAKE	JR	11.93	(1.0)	3/29/25	0.125	0.00	0.13				
▶ 100H	23	Bracie VAUGHN	JR	14.31w	(2.6)	3/29/25	1.5	0.30	1.80				
▶ 100H	43	Isabel JAKOBSEN	SO	14.60w	(2.9)	3/22/25	0.175	0.00	0.18				

#### **UT TYLER TFRI Team Total**

2.10

# 138 Westmont (Calif.)

**PacWest** 

LW:

Event	NQR	Athlete	Yr	Season	Qual. Best	Date	Pl. Pts.	Bonus	TOTAL
Scored be	ests com	e from CURRENT qualifying s	easo	n					
Steeple	30	Abigail HUNDLEY	JR	11:21.27		3/28/25	0.7	0.03	0.73
• 4x100	48	Grace Soberanis, Kennah Shaffer, Jaiden Rodrigues, Charlotte Williams		47.60		3/22/25	0.05	0.00	0.05
<b>▶</b> LJ	33	Kennah SHAFFER	SR	5.66m	18-7 (-0.6)	3/28/25	0.55	0.03	0.58
► HEPT	35	Miranda IRWIN	SR	3,845		3/21/25	0.45	0.00	0.45
► HEPT	44	Sophia MORTON	SR	3,730		3/21/25	0.15	0.00	0.15

#### WESTMONT (CALIF.) TFRI Team Total

1.96

**Simon Fraser GNAC** 

122

3/29/25

3/22/25

Event NOR Yr Season Qual. Best Pl. Pts. Bonus TOTAL Athlete Scored bests come from CURRENT qualifying season 100m **Emma CANNAN** JR 11.94 (-1.2)3/29/25 0.00 1500m Selin TASDEMIR JR 4:35.56 3/23/25 0.00 0.20 ▶ Steeple Selin TASDEMIR JR 11:19.71 3/29/25 0.75 0.08

**Michigan Tech** 

A					
$^{-}$	_				

Event	NQR	Athlete	Yr	Season Qual. Best	Date	Pl. Pts.	Bonus	TOTAL
Scored bes	sts com	e from CURRENT qualifying se	asoı	n				
Steeple	39	Claire ENDRES	JR	11:27.02	3/28/25	0.275	0.00	0.28
▶ 5000m	42	Sophia RHEIN	SO	17:17.07	3/28/25	0.2	0.00	0.20
▶ 10,000m	33	Cedar GORDON	SR	37:06.07	3/28/25	0.55	0.00	0.55
MICHIGAN TECH TFRI Team Total								1.03

**Montevallo** 139

**GSC** 

LW:

			MON	TEVAL	I A TEDI	Team Tota			1 55
<b>JAV</b>	44	Elizabeth HAYHURST	JR	39.87m	130-10	3/9/25	0.15	0.00	0.15
DISC	32	Katie WILKERSON	FR	44.52m	146-1	3/15/25	0.6	0.00	0.60
DISC	28	Emily WOLF	SO	44.93m	147-5	3/15/25	0.8	0.00	0.80
Scored b	ests com	e from CURRENT qualify	ing seasor/	1					
Event	NQR	Athlete	Yr	Seasor	i Qual. Best	Date	Pl. Pts.	Bonus	IOIAL

140 Missouri S&T

LW:

Event	NQR	Athlete	Yr	Seasoi	n Qual. Best	Date	Pl. Pts.	Bonus	TOTAL		
Scored bests come from CURRENT qualifying season											
HJ	27	Olivia HENKEL	SR	1.65m	5-5	3/22/25	0.85	0.10	0.95		
PV	32	Elizabeth ROTHWEILER	JR	3.65m	11-11¾	3/29/25	0.6	0.00	0.60		
	MISSOURI S&T TFRI Team Total						al	1	L.55		

**Barton** 

**Conference Carolinas** 

Athlete

LW:

Event	NQR	Athlete	Yr	Seasoi	n Qual. Best	Date	Pl. Pts.	Bonus	TOTAL
Scored b	ests com	ne from CURRENT qualifying se	asoı	1					
▶ 200m	26	Aniya HECKSTALL	JR	24.20	(-2.2)	3/14/25	0.9	0.25	1.15
LJ	49	Aniya HECKSTALL	JR	5.60m	18-4½ (-0.4)	3/22/25	0.025	0.00	0.03
			BARTON TFRI Team Total						1.17

Yr Season Qual. Best

SR 5.60m 18-4½ (-1.5) 3/29/25

SIMON FRASER TFRI Team Total

**WALSH TFRI Team Total** 

JR 2:13.12

JR 17:03.06

Walsh

**G-MAC** 

Scored bests come from CURRENT qualifying season

Claire RETHMAN

Claire RETHMAN

Julie WHITE

LW: Pl. Pts. Bonus TOTAL

0.4 0.00

0.025 0.00

0.72

0.03 1.15

LW: 21

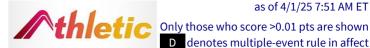
1.11

LW:

0.55 0.17

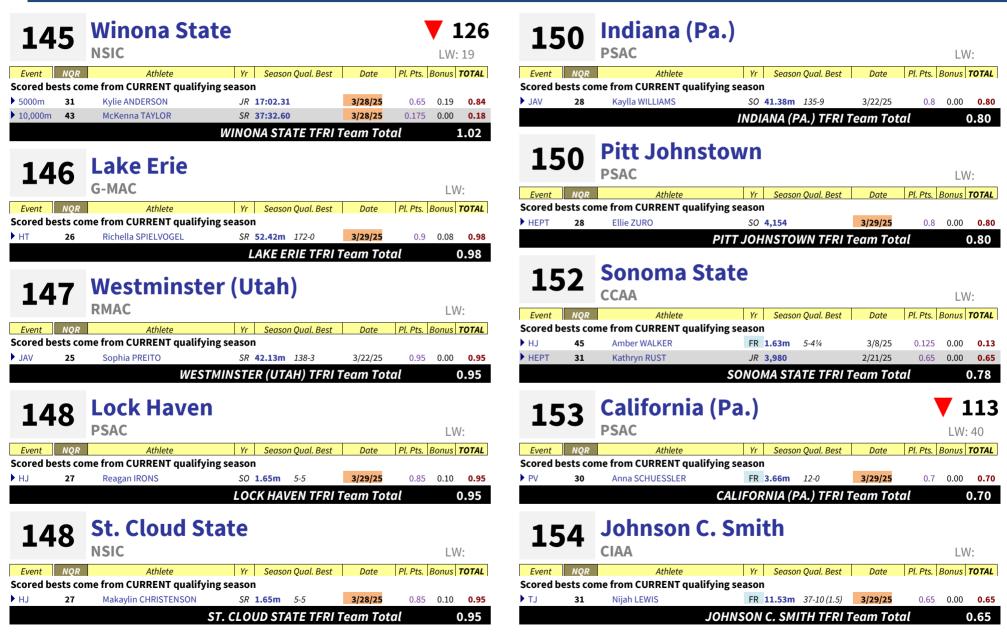


# **National TFRI Team Summary**



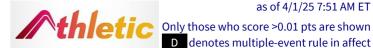
as of 4/1/25 7:51 AM ET

denotes multiple-event rule in affect





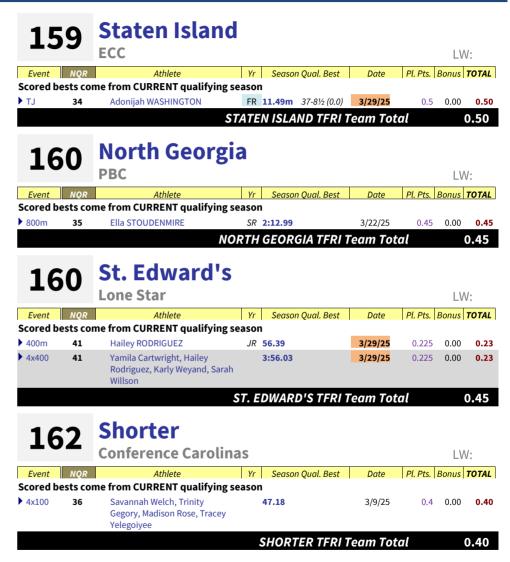
# **National TFRI Team Summary**



as of 4/1/25 7:51 AM ET

denotes multiple-event rule in affect

	_	GSC					LV	V:
Event	NQR	Athlete	Yr Se	ason Qual. Best	Date	Pl. Pts.	Bonus	TOTAL
Scored b	ests co	me from CURRENT qualifying s	eason					
100H	47	Madison FLUGENCE	SO 14.6	<b>4w</b> (2.5)	3/9/25	0.075	0.00	0.08
4x100	45	#Type!	47.5	8	3/9/25	0.125	0.00	0.13
4x400	38	Livia Fischer, Ann Cobb, Alana Green, Hilary Udechukwu	3:55	.32	3/29/25	0.3	0.00	0.30
LJ	44	Madison FLUGENCE	SO 5.62	m 18-51/4 (2.0)	3/9/25	0.15	0.00	0.15
		MISSISS	IPPI COL	LLEGE TFRI	Team Tot	tal		0.65
						,		
15	6	Ursuline						99
		G-MAC					LW:	: 57
Event	NQR			ason Qual. Best	Date	Pl. Pts.	Bonus	TOTAL
Scored b	ests co	ome from CURRENT qualifying s	eason					
800m	37	Alaysia BROOKS	SR 2:13	.19	3/29/25	0.35	0.00	0.35
800m	47	A'Zaria THOMAS	SR <b>2:14</b>	.30	3/29/25	0.075	0.00	0.08
TJ	42	Savahnna GYASI-NIMAKO		<b>4m</b> 37-6½ (-0.7)	3/29/25	0.2	0.00	0.20
			URS	ULINE TFRI	Team Tot	tal		0.63
		w cl						
15	7	<b>West Chester</b>						
<b></b> _	, ,	PSAC					LV	V:
Event	NOR	Athlete	Yr Se	ason Qual. Best	Date	Pl. Pts.	Bonus	TOTAL
		ome from CURRENT qualifying s		acon quan best	Juice	1 11 1 101	201140	
PV	32	Annika HUMMEL	JR <b>3.65</b>	m 11-11¾	3/29/25	0.6	0.00	0.60
		И	FST CH	ESTER TFRI	Team To	ral		0.60
								0.00
		Southwester	~ Old	laham	- C+-	.+.		
7 6	<b>58</b>	Southwester	n Uk	lanom	a Sta	ite		
		GAC					LV	V:
TS						2/ 2/		
Event	NQR	Athlete	Yr Se	ason Qual. Best	Date	Pl. Pts.	Bonus	TOTAL
Event		Athlete ome from CURRENT qualifying s		ason Qual. Best	Date	Pl. Pts.	Bonus	TOTAL



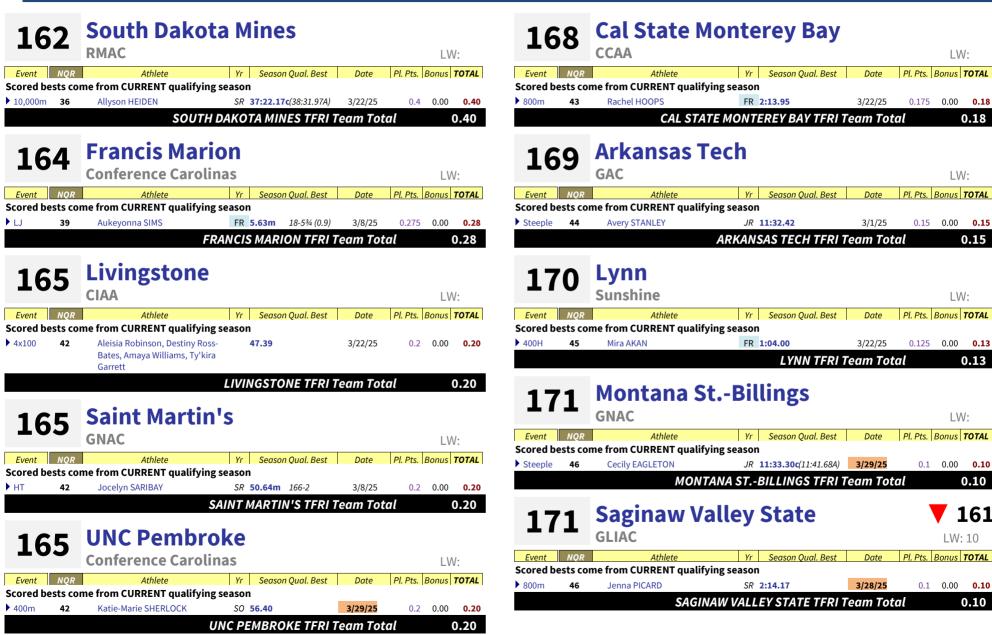


## **National TFRI Team Summary**



as of 4/1/25 7:51 AM ET

denotes multiple-event rule in affect





# **National TFRI Team Summary**



as of 4/1/25 7:51 AM ET denotes multiple-event rule in affect

